
Parks Recreation Master Plan





ACKNOWLEDGEMENTS

CITY ADMINISTRATION

Mary Casillas Salas, Mayor
John McCann, Councilmember District 1
Patricia Aguilar, Councilmember District 2
Steve Padilla, Councilmember District 3
Mike Diaz, Councilmember District 4
Gary Halbert, City Manager

PARKS & RECREATION COMMISSION

Hector Fernandez (Chair)
Thomas Doyle (Vice Chair)
Jan Buddingh
Maria Garcia-Lopez
G. Michael German
John Zarem
Rennsie Gregorio

DEVELOPMENT SERVICES DEPARTMENT

Kelly Broughton, FASLA, Director Tiffany Allen, Assistant Director Patricia Fermán, Principal Landscape Architect Paul Oberbauer, Senior Civil Engineer Connie Huynh Fife, Management Analyst Gabriel Innocenzi, Planning Technician II Beth McDonnell, Landscape Planner I Mark Caro, ASLA, Landscape Architect

COMMUNITY SERVICES DEPARTMENT

Tim Farmer, Parks and Recreation Administrator Gil Contreras, Senior Recreation Program Manager Hugo Martinez, Parks Supervisor Danny Schreck, Parks Supervisor

PUBLIC WORKS DEPARTMENT

Rick Hopkins, Director (former) Iracsema Quilantan, Director

INFORMATION TECHNOLOGY SERVICES

Rommel Reyes, GIS Specialist




TABLE OF CONTENTS

EXECUTIVE SUMMARY	
A. Background	ES-1
B. Overview	ES-1
C. Citywide Parks and Recreation System	ES-1
D. Conclusion	ES-3
CHAPTER 1- PARKS AND RECREATION RESOURCES	
A. Introduction to the Parks and Recreation Master Plan	1-1
B. Goals of the Document	1-2
C. Methodology	1-2
D. Historical Context	1-2
E. Regulatory and Policy Plan Context	1-4
F. Parks and Recreation General Plan Definitions	1-8
G. Definitions Pertinent to the City's Parks and Recreation System	1-10
H. Parks and Recreation Resources Locations	1-13
Summary	1-13
CHAPTER 2 – PARKS AND RECREATION FACILITY NEEDS	
Summary of Findings of the Needs Analysis	2-1
Year 2018 Chula Vista	2-1
Year 2030 Chula Vista	2-3
CHAPTER 3 – PARKS AND RECREATION SYSTEM GOALS AND PO	
Introduction	3-1
Goal 1 – Fulfilling the Comprehensive Park System Need	3-1
Goal 2 – Priorities for Allocation of Resources	3-21
Goal 3 – Implementation Program	3-23
Summary	3-24

CHAPTER 4- PARKS AND RECREATION FACILITIES DISTRIBUTION	
Introduction	4-1
A. Parks and Recreation Facilities Distribution – Current Demand (2018)	4-1
B. Parks and Recreation Facilities Distribution – Future Demand (2030)	4-2
C. Park Phasing Future Demand	4-9
D. Park Facilities 2030	4-15
CHAPTER 5 – WESTERN CHULA VISTA PARK DELIVERY	
A. Background	
B. Park Delivery Framework	5-3
C. Implementation of Western Chula Vista Strategies	5-5
D. Urban Park Models	5-6
CHAPTER 6 – FUNDING NEW PARK AND RECREATION FACILITIES	
A. Public Facilities Development Impact Fee – Recreation Component	
B. Park Acquisition and Development Fees	6-3
C. Recommended Parks Development Impact Fee	6-4
CHAPTER 7 – OPERATIONS AND MAINTENANCE	
A. Overview	
B. Staffing Needs	7-1
C. Programming	7-1
D. Funding	7-1
E. Cost Recovery, Resource Allocation and Revenue Enhancement Study	7-2
F. Turnover of Parks	7-3
C. Conglucion	7.2


LIST OF FIGURES

Figure ES-1: Acres by Park Type	. ES-1
Figure ES-2: Park Ratio Performances	.ES-2
Figure 1-1: Existing Public Park & Recreation Facilities	1-15
Figure 3-1: Potential Landmark Park Locations	3-19
Figure 4-1: Future Public Park & Recreation Facilities	4-5
Figure 4-2: Existing & Future Public School Locations	4-7
Figure 4-3: Public Park and Recreation System at Buildout 2030	4-11
Figure 4-4: Greenbelt/Open Space & Network Trails	4-13
LIST OF TABLES	
Table ES-1: Population Park Ratio Data Table	.ES-2
Table 1-1: Summary of Existing Citywide Public Parks and Major Recreation Facilities .	1-13
Table 1-2: Existing Recreation Facilities & Public Parks	1-14
Table 2-1: Recreation Facilities Demands (2018)	2-2
Table 2-2: Recreation Facilities Demands (2030)	2-4
Table 3-1: (Policy 1.11) Dedicated Parkland to be Developed	3-7
Table 3-2: (Policy 1.11) Planned Public and Special Purpose Park Acreage	3-8
Table 4-1: Recreation Facility Demand (2018)	4-2
Table 4-2: Future Recreation Facilities & Public Parks	4-4
Table 4-3: Recreation Facilities in Public Parks	4-17
Table 5-1: Existing Public Agency Lands/Future Park Sites	5-3
Table 5-2: Existing Underutilized and Vacant Parcels/Future Park Sites	5-4
Table 5-3: Future Urban Park Sites Western Chula Vista	5-5
Table 6-1: Existing and Future Recreational Facilities	6-3
APPENDICES	
A. Demand and Opinion of Needs Analysis	A-1
B. Recreation Needs Assessment (March 2006)	B-1
C. Recreation Needs Assessment – Survey Results (February 2016)	C-1

This page intentionally left blank

EXECUTIVE SUMMARY





EXECUTIVE SUMMARY

A. Background:

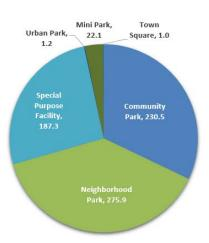
The Parks and Recreation Master Plan ("Master Plan") is the blueprint for the City's parks and recreation system. It defines service demands and establishes goals and policies for the delivery of parks and recreation resources. This Master Plan update reflects the expanded 2030 development forecast identified in the General Plan Update adopted by the City Council on December 13, 2005 and amended October 13, 2015.

The Master Plan update has been created by utilizing the 2002 Master Plan as a template, and by incorporating the General Plan Update, Otay Ranch Development Plan Amendments, Urban Core Specific Plan, and the Bayfront Master Plan parks and recreation related policies. In 2006, a citywide parks and recreation needs assessment ("Needs Assessment") was prepared to identify residents' recreational service demands, as well as, develop a forecast of recreational service demands in response to the 2030 development forecast. In Spring 2016, a survey was conducted that validated the highest priority needs of the 2006 Needs Assessment.

B. Overview:

The commitment for a quality parks and recreation system in Chula Vista is not a new commitment; in fact park planning has continuously been pursued in the context of land use planning efforts within the City since incorporation in 1911. In the early years parks were developed for residents as land opportunities became available. The first park built in the City of Chula Vista following incorporation was Eucalyptus Park in 1927. As the City continued to grow, additional parklands were acquired and developed and community recreation centers were also added. Since the 2002 Master Plan, the City has enjoyed one of the most active park development periods in the City's entire history with the addition of 18 park sites totaling over 171 acres. Parks and recreation facilities will continue to grow to meet the needs of the City's increasing population.

Figure ES-1
2018 Park Acres by Type



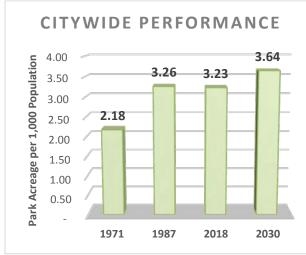
C. Citywide Parks and Recreation System

Park Acreage:

The citywide parks and recreation system currently contains approximately 693 acres of publicly-owned and developed community, neighborhood, mini, urban and special purpose parks, recreation facilities, and community center sites with an additional 157 acres dedicated to or owned by the City and will be developed at a future date. Additionally, there are 25 acres of privately-maintained parks that are generally open to the public for a total of 718 acres of developed parkland.

Historic park development in the City has been impacted by several factors: pre-existing park development standards that differ from current standards, the Quimby Act (state legislation that outlines park dedication requirements for new development), annexations of properties into the City without adequate parkland, and Proposition 13 (state legislation limiting property tax revenues). On January 1, 2018, with a population of 270,596, the City had an overall ratio of 3.23 acres of parkland (developed and dedicated, undeveloped parkland) per 1,000 residents.

Figure ES-2
Park Ratio Performances





Pursuant to the Quimby Act and as adopted by the City in 1987 and identified in the General Plan Update, the current city standard for park acreage is three acres of parkland per 1,000 population of new residential development. Based on the General Plan 2030 buildout forecast adjusted for the anticipated pace of development, the citywide park system will ultimately contain approximately 1,237 acres of developed parkland. With a 2030 forecast population of 340,215, the City will realize an overall parkland ratio of 3.64 acres of parkland per 1,000 residents. New development in the City from 1987 to 2018 created 3.21 acres of dedicated parkland per 1,000 additional residents. The average ratio for new development from 1987 to expected buildout in 2030 is 3.85 acres per 1,000 residents.

The majority of new parkland is concentrated on the more recently developed eastern half of the City. However, with the planned development of the Bayfront District and planned development of parkland in the Otay Valley area, the ratio in the western territories is anticipated to improve significantly (refer to Chapter 5 for park delivery strategies for the western territories).

Table ES-1
Population Park Ratio Data Table

					1987-	2018-	1987-
	1971	1987	2018	2030	2018	2030	2030
Population	83,028	124,253	270,596	340,215	+146,343	+69,619	+215,962
Pop. (1,000s)	83.03	124.25	270.60	340.22	+146.34	+69.62	+215.96
Acres	181	405.25	874.49	1,237.41	+469.24	+362.92	+832.16
Ratio acres/1,000)	2.18	3.26	3.23	3.64	3.21	5.21	3.85

Park Sites:

As of January 1, 2018, the citywide park system contains nine community parks, 38 neighborhood parks, 19 mini parks (including seven privately-maintained), 14 special purpose parks (including three Port of San Diego and seven privately-maintained), one urban park, one town square, and nine community centers. Based on the 2030 forecast, the citywide park system is projected to contain approximately 14 community parks, 58 neighborhood parks, 23 mini parks, 22 special purpose parks, eight urban parks, five town squares, and 14 community centers.

Park and Recreation Facilities:

Based on the conclusions and findings contained in the Needs Assessment, a majority of the January 2018 park and recreation facility needs are met through the utilization of both public parkland and quasi-public sources. A portion of existing demand for baseball fields, soccer fields, picnicking areas, tot lots/playgrounds, tennis courts, swimming pools, and indoor assembly space are currently unmet.

Under the General Plan forecast assumptions for 2030, the need for additional park and recreation facilities will continue. Future anticipated inventory of parkland (along with quasi-public sites) resulting from new residential development is anticipated to meet City facility needs.


In addition to the traditional categories of parks such as community, neighborhood, mini, and special purpose, the Master Plan now includes the "urban park" category. Urban parks represent a strategy for delivery of future parks in western Chula Vista (consistent with both the General Plan and Urban Core Specific Plan defined concept of urban parks, which can be found in Chapter 5). This approach is commensurate with the strategy of developing parks of varying sizes that demonstrably meet recreational service demand. Specialized and unique urban developments within green-field areas warrant consideration for urban parks as meeting a portion of recreation demand as well.


D. Conclusion:

Looking to the future (2030), Chula Vista's parks and recreation system will provide recreation services and programs that meet the expressed service demands of the community. The parks and recreation system will be composed of approximately 14 community parks, which will serve the whole City by providing recreation complexes, community centers, gymnasiums, sports fields and courts, aquatic facilities, and skateboard facilities as well as gathering areas, picnic facilities and restrooms.

Closer to home, approximately 58 neighborhood parks will provide areas for tot lot play equipment, sports facilities, and programmed and non-programmed activities allowing residents recreational activities within walking distance of their homes. Mini-parks, and urban parks will also provide recreational facilities that complement resources provided at adjacent parks. Parks will be further enhanced and connected to the community through a network of trails and bicycle ways. A greenbelt open space system will surround Chula Vista, making a unique setting within San Diego County focused on the recreational values of the City's populace (Figure 5). Ultimately the City's parks and recreation system is envisioned as an integrated system of recreation facilities, programs and services.

This page intentionally left blank





CHAPTER 1 PARKS AND RECREATION RESOURCES

A. Introduction to the Parks and Recreation Master Plan

Providing for well-planned leisure opportunities for socio-economically and culturally changing populations is one of the greatest challenges in the 21st century according to the National Recreation and Park Association and the American Academy for Parks and Recreation Administration. The challenge for public agencies is to commit to park planning practices that provide responsive, equitable, and high-quality park and recreation services. This Master Plan represents the City's commitment to comprehensively respond to the park and recreation facility demands of current and future residents. It is the guiding document for the City's parks and recreation system; acknowledges past park planning efforts through the identification of existing park and recreation facilities; serves as the blueprint for future park development; and identifies the locations of future park sites as well as the locations of specific types of recreational facilities.



This Master Plan represents a thorough park planning effort that recognizes the fact that a park system is more than simply a collection of individual recreational elements. It represents a comprehensive and interrelated package of Regional, Community, Neighborhood, Mini, Special Purpose, and Urban Parks that give residents the opportunity to have a complete recreational experience and provide a desirable addition to the environment and health of the community. Each park must be viewed within the context of the whole parks and recreation system to ensure that it functions properly in providing a balance of recreational opportunities.

A systematic approach has been utilized in this update of the Master Plan. This update was created using the 2002 Parks and Recreation Master Plan as a template and incorporates the General Plan Update, the Otay Ranch Development Plan Amendments, the Urban Core Specific Plan, and the Bayfront Master Plan documents' park and recreation policies. An updated citywide parks and recreation needs assessment, which was prepared in response to the 2030 development forecast identified in the General Plan Update, is also incorporated into this Parks and Recreation Master Plan Update.

This chapter provides a factual context for the overall Parks and Recreation Master Plan:

- A description of the overall goals of the Parks and Recreation Master Plan document.
- A brief history of Chula Vista including the identification of historic park planning milestones.
- A brief description of the existing regulatory programs that have influenced and will continue to influence park-planning activities in Chula Vista.
- Definitions and terms that apply to parks and recreation planning and development activities.

 An inventory of existing parks and recreation resources by planning area, accompanied by a detailed map.

B. Goals of the Document

The overall goals of the document are to:

- Prepare a comprehensive, detailed document to assist in the development of parks and recreation resources in the City.
- Describe the assessment of the community's desires for recreation services, the translation
 of these desires into physical and spatial parks and recreation facilities, and their application
 to locations within the comprehensive parks and recreation system.
- Outline a process that is planning-driven, that relies on sound data and information generated through community needs assessments.
- Create a rational planning guideline that will provide a procedure for addressing the City's concerns regarding the development of the City's parks and recreation resources.
- Outline the preferred vision, character, and direction of the comprehensive parks and recreation system for the City.
- Create parameters and guidelines that will allow for the incremental and orderly development of parks and recreation resources within the context of a comprehensive system.
- Assess the needs of the community (identify and involve the customer in the planning process).
- Establish goals and policies for the delivery of parks and recreation resources and periodic review of park and recreation needs.

C. Methodology

The following represents a description of the methodology employed to create this Master Plan. Although the process of developing this Master Plan has at times been very complex, the methodology is described simply below:

Step One: Prepare an inventory of current park sites, recreation facilities, and related

regulatory programs and policies.

Step Two: Prepare an update to the 2002 Parks and Recreation Needs Assessment.

Step Three: Identify current and future park and recreation needs based on the conclusions

and findings identified from Step Two.

Step Four: Review and edit as necessary goals, policies, and action items to address the

current and future park and recreation needs.

Step Five: Develop an inventory of park sites and recreation facilities within each park site

1-2

utilizing the directives identified in Step Four.

D. Historical Context

The commitment to deliver a quality parks and recreation system in Chula Vista is not a new commitment; in fact, park planning has continuously been pursued in the context of land use planning efforts within the City since incorporation in 1911. In the early years, as land opportunities became available, parks were developed for residents. The first park built in the City of Chula Vista following incorporation was Eucalyptus Park, in 1927. As the City continued to grow, additional parklands were acquired and developed.



Prompted by rapid increases in population in the late

1960's, the City Council accepted the recommendation of the Parks and Recreation Commission to commence a Parks and Recreation Master Plan. The development of this Master Plan occurred on the heels of California's State Legislature enactment of the Quimby Act in 1965. The Quimby Act essentially responded to the rapid increase in urbanization and the need to preserve open space in California's growing communities by allowing local communities to establish ordinances requiring the dedication and improvement of parkland, or payment of inlieu fees, in conjunction with the creation of new residential subdivisions.

The City Council adopted a Parks and Recreation Master Plan on July 20, 1971. This was followed on October 24, 1971 by the adoption of an ordinance requiring subdividers to provide park and recreation facilities that would directly benefit the residents of the subdivision.

The 1971 Master Plan included the identification of a twenty-year plan for addressing future City parks and recreation needs based on anticipated population forecasts. Between 1971 and 1986 the park acreage requirement was two acres of parkland per 1,000 residents.

In 1974, utilizing the 1971 Master Plan as a basis, the Parks and Recreation element of the General Plan was prepared and incorporated the recommendations of this Master Plan pertaining to the locations of future parks within the context of developing areas in the City. The 1974 Parks and Recreation Element identified the need to periodically review the Master Plan to keep the plan up-to-date with current needs.

The Parklands and Public Facilities Ordinance, Chapter 17.10 of the Chula Vista Municipal Code (CVMC 17.10), was updated in 1987, requiring new subdivisions to provide three acres of developed parkland for every 1,000 residents. The standard of three acres of parkland per 1,000 residents is the adopted standard for the entire City and is consistent with the NRPA standard.

In the early and mid-90's, the Parks and Recreation Department and Planning and Building Department began drafting the Master Plan scope of work and soon afterwards began preparation of the Master Plan. With the assistance of park planning consultants, staff embarked on one of the initial tasks associated with the preparing the document, namely the preparing the East and West Chula Vista Recreation Needs Assessment. In November 2002, the City Council approved the Chula Vista Parks and Recreation Master Plan.

The adoption of the City's comprehensive General Plan Update document in December 2005 necessitated corresponding updates to the Master Plan. Policy changes reflected in the General

Plan Update, pertaining to an expanded development vision for both the eastern and western portions of the city, have resulted in the need to introduce additional park and recreational facilities within the planning area to meet future demand.

In anticipation of the adoption of the General Plan Update, the City enlisted the help of a consultant to prepare an update to the needs assessment work previously prepared to create the 2002 Master Plan. The 2006 Needs Assessment is based on a citywide telephone survey conducted in early summer 2005. A subsequent survey was completed in February 2016 that confirmed the 2006 Needs Assessment. The findings and conclusions of the needs assessment and subsequent survey serve as the basis for the 2030 forecast of needs. Chapter 2 describes the conclusions and findings contained in the assessment report.

The City completed a draft Master Plan Update in December 2011 with a workshop presentation to the City Council. Direction received from the City Council necessitated further revisions to the draft document, particularly regarding the University Villages re-planning efforts within a portion of Otay Ranch. With City Council approval of land entitlements within Otay Ranch in 2013 and 2014, the future park sites are now known, thus permitting this update of the Master Plan to be completed.

E. Regulatory and Policy Plan Context

The existing regulatory programs and policy plans that were considered in the development of this Master Plan are summarized below, including their significant characteristics.

1. The Chula Vista General Plan identifies and describes goals for the future physical, social, and economic development of the City, as well as, public policies to attain those goals. The General Plan provides the framework for planning and development of the City's park system. Four of the six General Plan elements pertain to issues and policies impacting parks and recreation issues in the City. The Land Use and Transportation Element contains a broad issues, goals, and objectives statement with respect to open space and recreation, whereas the Environmental Element identifies existing and future park sites. The Public Facilities and Services Element provides policy direction for the continued maintenance and updating of the Parks and Recreation Master Plan. The Growth Management Element provides minimum "quality of life" threshold standards that must be adhered to by new residential development projects. This Master Plan is part of the General Plan and provides guidelines pertaining to the City's parks and recreation system as set forth in the General Plan policies.

Consistent with the vision identified in the General Plan, this Master Plan includes narrative policies and action items in Chapter 3 that have been developed to address the evaluation, design, and development of (a) "landmark park(s)" within the citywide park system. Many communities across the country have developed iconic public gathering spaces that rise to the level of being show places, truly unique in character. Chula Vista landmark parks would be designed to provide a strong sense of place where people could meet and greet and where they would feel a strong attachment to the community. As conceptually imagined, the landmark parks would be iconic City places of unique design and may possibly include museums, a cultural arts center, gardens, significant gathering spaces and performance areas along with traditional recreational features.

- 2. The California Legislature established the Quimby Act, California Government Code Section 66477, in 1965 in response to California's increased rate of urbanization and the need to preserve open space and provide parks for California's growing communities. SB 1785, Chapter 1467, and Statutes of 1982 substantially amended the act, allowing local agencies to establish ordinances requiring residential subdivision developers to provide land or in-lieu fees for park and recreation purposes and specifying acceptable uses or restrictions on the expenditure of such funds. In October 2013, Governor Jerry Brown signed Assembly Bill 1359 (AB 1359) into law, allowing cities and counties to use developer-paid Quimby Act fees to provide parks in neighborhoods other than the one in which the developer's subdivision is located, if certain conditions are met. Previously, a city or county could only use these fees to provide neighborhood or community parks that served the developer's proposed subdivision. Overall, AB 1359 provides cities and counties with opportunities to improve parks and create new parks in areas outside of the neighborhood for which subdivision fees are paid, if the statutorily-mandated criteria are met.
- 3. Parklands and Public Facilities Ordinance (CVMC 17.10) This ordinance provides for the dedication of developed parkland and establishes the number of recreation facilities that a residential development will be required to provide. The CVMC 17.10 also identifies the standard for the amount of parkland (three acres per 1,000 residents) to be dedicated for new residential development. The Quimby Act is the enabling legislation for the establishment of this standard. The referenced standard, as described in CVMC 17.10, includes the concept of the City permitting acceptance of a combination of dedication of parkland and the payment of in lieu fees when the City Council can make a determination that such a combination would better serve the public and the park and recreation needs of future residents of the project.
- 4. Growth Management Program (GMP) The GMP provides minimum "quality of life" threshold standards for new residential development projects. These threshold standards include the provision of a minimum level of developed park acres within new developments (three acres of parkland per 1,000 residents). The City Council appoints a Growth Management Oversight Commission (GMOC) to monitor the City's compliance with the threshold standards on an annual basis.
- 5. <u>Capital Improvement Program (CIP)</u> Through the City's CIP process, on a five-year plan, a series of continuing and planned improvements to parks and recreation facilities are identified. Funding sources for these improvements are typically a part of the CIP, and are reviewed and adopted annually by the City Council.
- 6. Multiple Species Conservation Program (MSCP) The MSCP is a comprehensive habitat conservation program for the preservation of more than 85 sensitive plant and animal species. This program includes lands from the City of Del Mar south to the Mexico border. Of the total 172,000 acres of planned preserve, over 10,000 acres of land and wetlands are contained in Chula Vista. Lands set aside as part of the MSCP will include both local and regional trail linkages. The City of Chula Vista MSCP Subarea Plan identifies the development of 246 acres for active recreation uses within the Chula Vista MSCP Subarea portion of Otay Valley Regional Park.
- 7. <u>Greenbelt Master Plan</u> The Greenbelt Master Plan defines a 28-mile open space trails system that encircles the City, linking many of the City's park sites. This system will

- allow easy access to all the parks and recreation programs provided by the City. The Greenbelt Master Plan was adopted in September 2003 and includes standards for future trails, as well as general trail and open space delineation. The Greenbelt Master Plan incorporates the Otay Valley Regional Park along its southern boundary.
- 8. Chula Vista Landscape Manual The City's Landscape Manual provides standards for site development, landscaping, and irrigation for both private development and public projects. The Landscape Manual includes development standards for parks, open space, and landscape areas within public rights-of-way and a description of the park planning process. The manual serves an important role in the physical planning of park sites and functions as an implementation tool for the Parks and Recreation Master Plan.
- 9. Americans with Disabilities Act (ADA) The ADA adopted in 1990 and subsequent ADA Amendments, including the 2010 standards, require that reasonable access to public facilities be provided.
- 10. <u>Gender Equity Legislation</u> The California Legislature declared the need to expand athletic opportunities for female youths in the context of community parks and recreation through passage of Assembly Bill (AB) 2404 in August, 2004. AB 2404 supports equal female participation in youth athletics programs to provide female youth sports programs equal access to facilities administered by cities, special districts, and counties. The Governor approved AB 2404 in September 2004.
- 11. <u>Joint Use Agreements / Memoranda of Understanding</u> In the past, the City had utilized Joint Use Agreements pertaining to recreational activities with school districts, non-profit organizations, and public and quasi-public agencies, to help achieve the City's goals in meeting the community's needs. Currently, there are no active Joint Use Agreements in place however, Memoranda of Understanding have been established or are in discussion with individual schools to serve the same purpose.
- 12. <u>Redevelopment Project Areas</u> Effective February 1, 2012, all redevelopment agencies in the State of California were dissolved pursuant to AB 1X 26; therefore, the City's former redevelopment areas that include the merged Bayfront/Town Centre I and the merged Town Centre II/ Otay Valley Road/Southwest Project areas no longer exist.
- 13. <u>Bikeway Master Plan</u> The Chula Vista Bikeway Master Plan, originally adopted in 1996 with updates in 2005 and 2011, identifies existing and proposed bikeway facilities throughout the City. Bicycle systems adjacent to the City are also identified to evaluate opportunities for connections to the regional network. The plan supports the integration of land use planning with transportation planning to consider future land use and population projections and to provide bicycle facilities to help decrease auto dependence. The plan also supports integrated planning efforts to promote opportunities for exercise and recreation, highlighting the interconnection of bikeways with area parks.
- 14. <u>Urban Core Specific Plan</u> The Urban Core Specific Plan (UCSP) follows the direction provided in the City's General Plan and establishes a vision, guidelines, and regulations for the future development in the traditional downtown area. The UCSP area is generally located east of I-5, west of Del Mar Avenue, north of L Street, and south of C Street and encompasses approximately 690 gross acres. The UCSP creates a framework that will attract investment and be a catalyst for revitalization. The overall goal is to create

- pedestrian-friendly environments, gathering places, parks, and public amenities through community development and reinvestment. This Master Plan honors the UCSP's concept of urban park amenities, particularly within infill development areas.
- 15. Chula Vista Bayfront Master Plan (CVBMP) The approved Bayfront Master Plan refers to the area generally located west of Interstate 5, south of the Sweetwater Marsh National Wildlife Refuge, and north of Palomar Street. The planning area encompasses approximately 550 acres, including approximately 490 acres of land area and 60 acres of water area. The San Diego Unified Port District controls the majority of the area. The Port and the City entered into a partnership to jointly plan Chula Vista's waterfront and, with significant input from the community, created a master plan with the goal of creating a world-class waterfront. The master plan includes over 200 acres of parks and open space. The CVBMP includes an environmental analysis in accordance with the California Environmental Quality Act.
- 16. Otay Ranch General Development Plan (GDP) The Otay Ranch GDP (adopted in 1993) is the planning-based document that identifies the land use, facility, environmental, economic and social goals, objectives and policies for the development of the Otay Ranch area of Chula Vista. It sets forth guiding principles for development of a series of villages in the context of the region at large while addressing open space and environmental protection, public facility needs, and the conservation of resources. Chapter 4 of the GDP pertains to Parks, Recreation, and Open Space in Otay Ranch. The document provides measures to address a variety of parks and recreation and open space amenities, allowing for a full range of passive and active recreational opportunities.
- 17. Chula Vista Pedestrian Master Plan The Chula Vista Pedestrian Master Plan was approved by City Council June 22, 2010. The Pedestrian Master Plan includes an assessment of pedestrian generators, attractions, and barriers along existing and proposed pedestrian networks within the City. Existing and future parks and recreation facilities are considered pedestrian attractions. The Pedestrian Master Plan documents an inventory of pedestrian-related infrastructure types (sidewalks, crosswalks, curb ramps, signage and traffic calming features). The Pedestrian Master Plan supports safe, convenient, and attractive pedestrian pathways, which in turn provides connectivity of the City's system of parks. The final Chula Vista Pedestrian Master Plan and the Chula Vista Parks and Recreation Master Plan, although separate documents, are complementary master plans.
- 18. Recreation Department Program Summary The Recreation Department's Program Summary is designed to focus on the priorities and current services of the department on a yearly basis. Four key functions in the Recreation Department that provide a management assessment of the current levels of service are Recreation Programs and Services, Operations, Customer Service, and Resource Management. These key functions establish what constitutes a quality experience; operational and cost recovery goals; and marketing and communications standards for users to access programs and services. The Recreation Department Program Summary is aligned with the City of Chula Vista Strategic Plan that collectively constitutes the Quality of Life in Chula Vista.
- 19. <u>Chula Vista Climate Adaptation Strategies</u> Since 2000, Chula Vista has been implementing a "Climate Action Plan" to address the threat of climate change impacts to

the local community. The most recent plan is the 2017 Climate Action Plan (CAP) which was adopted by City Council on September 26, 2017. It includes ambitious new goals and policies to strengthen the City's climate action efforts. Implementing the CAP facilitates achieving numerous community co-benefits such as utility savings, better air quality, reduced traffic congestion, local economic development, and improved quality of life. It brings together past City of Chula Vista climate plan efforts including the original Carbon Dioxide Reduction Plan (2000), the mitigation plan (2008) and the adaptation plan (2011). The City regularly conducts greenhouse gas (GHG) emission inventories to help guiding the execution of the Climate Action Plan as well as to monitor and evaluate the progress.

- 20. Asset Management Program The City of Chula Vista has developed an Asset Management Program that will provide the foundation for developing a fiscally sustainable infrastructure system/management strategy. Through community engagement, the City educated stakeholders regarding needs and built broad consensus around priorities. An Asset Management Program Advisory Committee was created; a public opinion survey was conducted; and, an engineering, architecture and environmental consulting firm hired to conduct an inventory and assessment of the City's infrastructure assets. The Asset Management Program includes an assessment of the current quality of vital infrastructure systems. A number of asset management reports related to parks and recreation were developed and include Parks, Buildings, Courts, Fields, and Urban Forestry. These reports provide the budgetary needs to safely sustain operations of the facilities.
- 21. The Mitigation Fee Act The State of California's enabling legislation for development impact fees is referred to as the Mitigation Fee Act. The authority for jurisdictions to establish and collect development impact fees for residential and non-residential development projects is found in the Mitigation Fee Act, also known as AB 1600, as codified in the California Government Code beginning with Section 66000. The Mitigation Fee Act permits local agencies to establish and collect a fee as a condition of approval of a development project to defray the cost of public facilities. Public facilities are defined in the statute as public improvements, public services and community amenities. The fee may include costs attributable to increased demand for public facilities by future development. The public facilities must be identified in a capital improvement plan, the General Plan, an applicable specific plan or other public documents.
- 22. City of Chula Vista Strategic Plan A comprehensive framework that ensures priorities set by the City Council are clear to all employees, goals are laid out that respond to priorities, objectives are achieved that meet the goals, and that city government is accountable to meeting community needs. The Strategic Plan centers on five core goals: Operational Excellence, Economic Vitality, Healthy Community, Strong and Secure Neighborhoods, and Connected Community. The goals are broad statements of what the City is striving for in delivering services to the community; they are both quantitative and qualitative in nature. The Plan identifies strategies and initiatives to support the core goals. Implementation of these strategies and initiatives is how the City achieves its shared vision of a vibrant and sustainable quality of life for Chula Vista residents and businesses.

1-8

F. Parks and Recreation General Plan Definitions

The Public Facilities and Services Element of the City of Chula Vista General Plan, approved in December 2005, describes park and recreation resources as follows:

- 1. <u>Regional Parks Regional parks</u> are large open space and recreational facilities, and include uses such as public golf courses, beaches, lakes, trails, campgrounds and wildlife refuges. The Otay Valley Regional Park (OVRP) crosses three agency jurisdictions including Chula Vista. Located along the southern city boundary, the OVRP provides significant open space and recreational opportunities for the region. Portions of regional parks developed with active recreation components consistent with community park standards may be eligible for public park credit.
- Community Parks Community parks are designed to serve more than one neighborhood, are ideally 30 or more acres, and provide a wide variety of facilities, including swimming pools, playing fields, recreation centers, cultural centers, and picnic areas. These parks, when developed in accordance with city standards, are eligible for public park credit.
- 3. Neighborhood Parks Neighborhood parks are intended to serve local residents, range in size from 5 to 15 acres and include open play space, playing fields, play equipment and picnic areas. Neighborhood parks typically do not include community centers. These parks, when developed in accordance with city standards, are eligible for public park credit.



- 4. Mini-parks Mini-parks consist of both public and private facilities, are typically less than four acres in size, serve a smaller number of homes, and contain very limited facilities such as a tot lot or play structure and some grass play area. Public mini-parks are typically located in the western portion of the city, but could be located in master planned communities in the east if listed within the development's parks agreement. Some mini-parks in the Eastlake community were given partial park credit and therefore are considered "public" but are privately owned and maintained. There are approximately seven acres of "public" mini-parks counted towards the City's park inventory. Private mini-parks (including common useable open space areas) unlike public mini-parks, are usually not considered for public park credit but may be provided to meet private open space and/or community purpose facility requirements. Private mini-parks are typically located east of Interstate 805, in master planned communities.
- 5. <u>Urban Parks</u> Urban parks are generally located in urban downtown areas, are typically 20,000 square feet to two acres in size, and may contain facilities such as public plazas, tot lots, play structures, public art features, sports courts (such as basketball or tennis), walking/jogging trails, dog walk areas, picnic or seating areas, some grass play area, trees, and other plant materials. Demands for parks within urban areas are different in that the urban environment contains more residential density. Urban parks will occur west of Interstate 805 where infill and redevelopment activity is anticipated and where available and affordable land is scarce. Urban park locations are generally listed as shown in the UCSP. These parks may be considered for public park credit as a necessary component of an overall park service solution or, as with mini-parks, urban

- parks may meet private open space or CPF obligations. Similar to mini parks, urban parks generally may serve a smaller number of homes than neighborhood parks, depending on the ultimate housing density within their service areas.
- 6. Special Purpose Parks Special purpose parks may vary largely in size from just a few acres to over 100, contain specialized facilities or themes, and serve the entire city. The 3.3-acre Living Coast Discovery Center, and the 133.5-acre Chula Vista Municipal Golf Course are examples of special purpose parks. A portion of the 150-acre Chula Vista Elite Athlete Training Center has the potential of becoming a special purpose park, pending an identification of uses available to Chula Vista residents.

G. Definitions Pertinent To The City's Parks And Recreation System

The following list of definitions will assist the reader to recognize the terms when they are used throughout the Master Plan. As set forth below, action items call for amendment to City plans and ordinances to conform all definitions.

- 1. <u>Active Recreation</u> Moderate to high intensity-level activities usually including the use of playgrounds, ball fields, sport courts, and recreation centers. Activities may be programmed when involving cooperative or team activity such as sports leagues.
- 2. <u>Community Centers</u> Multi-purpose facilities measuring not less than 16,000 square feet. These centers serve as the heart of the community and offer a wide range of recreation programs, learning opportunities, health and fitness classes, meeting rooms, recreation staff office space, and annex.
- 3. <u>Greenbelt</u> Connected open space ringing the city that includes the Sweetwater Valley and Otay Valley, connected by the Otay Lakes on the east and the San Diego Bay on the west. A primary trail system within the Greenbelt will consist of multi-use, rural and formal paths (depending upon the location) that, when connected will total approximately 28-miles in circumference surrounding the city. The Greenbelt Master Plan implements the open space and trails concept introduced in the City's adopted General Plan.
- 4. <u>Major Recreation Facility</u> Refers to recreation facilities such as buildings and pools/aquatics complex that are typically funded through the City's Public Facilities Development Impact Fee (PFDIF) Program.
- 5. <u>Landmark Park</u> Iconic City places of unique design and may possibly include museums, a cultural arts center, gardens, significant gathering spaces and performance areas along with traditional recreational features. Landmark parks would be designed to provide a strong sense of place where people could meet and greet and where they would feel a strong sense of attachment to the community.
- 6. Park For the purpose of calculating the ratio of park acreage to population, a "park" includes: a) Public recreation lands owned and operated by the City and open to the public free of charge or with a fee (e.g., municipal golf course); b) Public recreation areas owned and operated by a public agency other than the City, but within city jurisdiction (e.g. Port District operated parks); c) Some privately owned and operated recreation areas that have been given park "credit" because they are accessible to the public (e.g. Eastlake Community Lake).

- 7. Parkland Standard or Parkland Threshold Refers to the City's parkland standard of three park acres per 1,000 population as defined by the Parkland and Public Facilities Ordinance (CVMC 17.10). The standard includes the park acreage necessary for siting associated recreational facilities.
- 8. <u>Passive Recreation</u> Activities that are low-intensity and tranquil in nature such as picnicking, strolling along trails, observing nature; located in less formal and non-programmed sections of a park. Passive recreation emphasizes the open space aspect of a park whereby there is a lower level of development than active recreation areas.
- 9. Pedestrian Parks Refers to the Otay Ranch General Development Plan (updated May 2015) definition of a type of park that is necessary due to the small lot nature of the single-family neighborhoods. Since these parks do not meet public park size standards, they typically don't receive park dedication credit unless it is specified as such in a particular development's park agreement. However, pedestrian parks satisfy a recreation need in the neighborhoods and therefore are eligible for Community Purpose Facility (CPF) credit. If the development's park agreement allows park credit for a pedestrian park, the park shall not also receive CPF credit.
- 10. Private Recreation Resource A facility owned and operated by a private concern and is accessible to the public only through memberships and/or pay per visit opportunities. Examples of private resources are: some homeowner's association parks, water parks, roller rinks, and outdoor theaters. There are a number of private parks in the eastern part of the City that provide recreational services. These are used and maintained by members of the homeowners' associations, some have restricted access, while others are relatively open to the public. Those private resources that have been given public park credit and are open to the public are counted in the overall citywide parks inventory. Private resources have a variety of amenities, including: pool and spa facilities; tennis, volleyball, and basketball courts; play areas and picnic tables; open lawn areas and some may have restroom facilities. Private Recreation Resources with restricted access are not counted towards the public park inventory, nor are they given public park credit.
- 11. <u>Public Recreation Resource</u> A facility occupied, operated and maintained by the City and that accommodates recreational activities or programs that are accessible by the general public. A public recreation resource is generally located on City, County, or State owned land. The Chula Vista Woman's Club building is an example of a public recreation resource.
- 12. <u>Quasi-Public Resources</u> A facility that accommodates recreational activities or programs that are generally accessible by the general public through an agreement with the City or through membership and may be operated by an agency or entity other than the City. A quasi-public recreation resource may be located on City, public utility right-of-way (i.e. SDG+E), school district, or non-profit agency-owned land. Examples of quasi-public facilities are schools, non-profit agencies such as the Boys and Girls Club Centers and the YMCA.
- 13. <u>Recreation Complexes</u> Multi-purpose facility that incorporates more than one recreation component such as a community center, swimming pool and aquatics facility,

gymnasium, and annex. An example of this is Chula Vista Memorial Park since it includes a swimming pool and a gymnasium.

- 14. Recreation Facility Refers to both Building and Non-Building Recreation Facility.
- 15. <u>Recreation Facility Building</u> Refers to major structures built for recreational purposes such as community centers, gymnasiums, aquatics facilities, senior and teen centers, interior assembly space (conference center), and cultural centers.
- 16. Recreation Facility Non-Building These support various park-related recreational activities and include multi-purpose fields; roller blade and skateboard areas; play areas (tot lots, horseshoe pits, etc); courts (tennis, basketball, volleyball, etc); fitness courses; supporting amenities (picnic shelters, concessions, etc.) as well as restrooms and maintenance structures.



- 17. <u>Recreational Demands</u> Refers to Park Facility,
 Recreation Facility and recreational service and program demands derived from the Needs Assessment Report.
- 18. <u>Recreational Services and Programs</u> The City provides recreational opportunities to the public as either programmed or non-programmed activities.

Programmed recreation activities represent those recreation activities and programs that involve the formal reservation (by City staff) of a specific area of a public park or building for a specific activity. Examples of programmed recreation activities and programs include organized softball league games, group picnic shelter rental, learn to swim, and room rental within a community building.

Non-programmed recreation activities do not require scheduling or reserving the use of the facility. Examples of non-programmed recreation activities include tot lot play, an informal pick-up game of soccer, or a drop-in visit to a center.

In addition to City-sponsored recreation programs, non-profit organizations, commercial vendors, school districts, faith-based organizations, and/or volunteer groups also offer additional programs and services. Many of these programs are offered in cooperation with the City. There are a number of agencies and non-profit organizations that provide valuable recreation programming to the community and neighborhood areas.

19. <u>School Resources</u> - Joint use agreements or Memorandums of Understanding (MOU) with schools for the purpose of sharing their recreation facilities. Examples of this arrangement would be satellite recreation programs (e.g., ballet, art, martial arts, outreach classes, etc.) at schools that the City could facilitate. In the past, elementary schools have allowed joint use at the discretion of the individual schools' principals, but presently none allow direct allocation of facilities by the City. High schools and middle schools allow limited direct allocation of available recreation facilities such as athletic fields, courts, classrooms, restrooms, and performing arts facilities by the City.

- 20. <u>Support Facility</u> Refers to park components such as comfort stations, walkways, parking lots, and buffer zones that occur within park sites to support recreation facilities.
- 21. <u>Town Square</u> Refers to the Otay Ranch General Development Plan (updated May 2015) definition of a type of private park feature that serves as a focal point and is typically located centrally within some of the Otay Ranch Villages. These features are typically one acre in size. Town Square facilities may include tot lots, playground equipment, turf areas, picnic areas and similar active and passive recreation areas and improvements. While these sites are privately owned and maintained they remain publicly accessible. The Otay Ranch General Development Plan permits park dedication credit for town squares and as such the inventory of town squares contributes to the overall existing and future park inventories.
- 22. <u>Trails</u> The parks and recreation system is linked by a Citywide system of open space, trails and bikeways accessible to the public. Trails are often used for walking, running, hiking and cycling and provide another opportunity for recreational activity. The Public Works Department currently maintains approximately 69 miles of trails. The General Plan supports a parks system linked by a trail system.

H. Parks and Recreation Resources Locations

The City of Chula Vista's existing public park and recreational facility locations are depicted in Figure 1-1. Table 1-1 summarizes the number and size of park and recreation resources while Table 1-2 lists parks alphabetically and provides the acreage and type. The figure and table represent park and recreation sites as of January 2018.

SUMMARY

The City of Chula Vista has long provided for the varied recreational interests of the community, and in a continuing effort to do so, the Master Plan will be reviewed periodically, once every five years unless otherwise warranted, by staff and the Parks and Recreation Commission.

In order to provide for the changing recreation requirements and needs of the community the City has evaluated and analyzed these needs that are identified in the next chapter.

Table 1-1
Summary of Existing (January 2018) Citywide
Public Parks and Major Recreation Facilities

	Publ	ic Parks		Major Recreation Facilities	
Park Type			Recreation Facility Type		
	Quantity	Acres		Quantity	Square Feet
Community	9	230.5	Community Centers	10	71,652
Neighborhood	38	275.9	Gymnasiums	5	62,943
Mini	19	22.1	Aquatic Centers	2	58,748
Special Purpose	14	187.3	Senior Center	1	17,804
Urban	1	1.2			
Town Square	1	1.0			
Tota	l 82	717.9	Total		211,147

Table 1-2Existing Recreation Facilities & Public Parks

No.	Park Name	Park Type	Acres				
Pub	Public Parks - Publicly Maintained						
1	All Seasons Park	NP	7.6				
2	Bay Boulevard Park	MP	1.4				
3	Bayfront Park	SP	6.18				
4	Bayside Park	SP	11.06				
5	Bonita Long Canyon Park	NP	11.95				
6	Breezewood Park	MP	2.12				
7	Chula Vista Community Park	CP	13.99				
8	Chula Vista Memorial Park	NP	8.02				
9	Chula Vista Municipal Golf Course	SP	133.54				
10	Chula Vista Woman's Club	SP	0.34				
11	Circle Park	MP	0.69				
12	Connoley Park	MP	0.66				
13	Cottonwood Park	NP	6.71				
14	Discovery Park	СР	28.92				
15	Eucalyptus Park	СР	19.69				
16	Explorer Park	NP	5.55				
17	Gayle L. MacCandliss Park	MP	1.58				
18	Greg Rogers Park	СР	27.21				
19	Greg Rogers Skate Park	SP	7.60				
20	Harborside Park	NP	5.11				
21	Harvest Park	NP	6.71				
22	Heritage Park	NP	10.73				
23	Hilltop Park	NP	9.30				
24	Holiday Estates I	MP	0.25				
25	Holiday Estates II	MP	0.21				
26	Horizon Park	NP	5.63				
27	Independence Park	NP	12.83				
28	Lancerlot Park	MP	0.16				
29	Lauderbach Park	NP	3.79				
30	Living Coast Discovery Center	SP	3.33				
31	Loma Verde Park	NP	6.28				
32	Los Ninos Park	NP	5.01				
33	MacKenzie Creek Park	NP	6.82				
34	Marina View Park	SP	5.92				
35	Marisol Park	NP	5.01				
36	Montevalle Park	СР	27.44				
37	Mount San Miguel Park	СР	20.04				
38	Mountain Hawk Park	NP	12.86				
39	Norman Park	MP	1.41				
40	Orange Park	NP	3.72				
41	Otay Park	NP	4.25				
42	Otay Gym & Recreation Center	NP	1.32				
43	Palomar Park	MP	2.81				

No.	Park Name	Park Type	Acres				
Puk	Public Parks - Publicly Maintained						
44	Paseo Del Rey Park	NP	8.88				
45	Pedestrian Park	NP	2.45				
46	Plaza de Nacion	UP	1.20				
47	Rancho Del Rey Park	NP	9.93				
48	Reinstra Ball Fields	NP	13.26				
49	Rice Canyon Equestrian Staging Area	SP	1.96				
50	Rohr Park	CP	59.90				
51	Salt Creek Park	CP	23.24				
52	Santa Cora Park	NP	5.63				
53	Santa Venetia Park	NP	7.67				
54	SDG&E Park (East & West)	NP	19.81				
55	Sherwood Park	MP	0.30				
56	St. Germain Tennis Courts	MP	3.50				
57	Stylus Park Park ~	NP	2.62				
58	Sunbow Park	NP	3.71				
59	Sunridge Park	NP	6.58				
60	Sunset View Park	NP	11.77				
61	Terra Nova Park	NP	8.28				
62	Tiffany Park	NP	5.18				
63	Arroyo Place Open Space	NP	1.47				
64	Valle Lindo Park	NP	4.35				
65	Veterans Park	CP	10.03				
66	Voyager Park	NP	11.25				
67	Will T. Hyde Friendship Park	NP	4.38				
68	Windingwalk Park	NP	9.47				
		Total	692.57				

Puk	olic Parks - Privately Maintained *		
69	Alcala Park	MP	0.43
70	Ashbrook Park	MP	0.25
71	Augusta Park	MP	1.60
72	Cobblestone park	MP	0.25
73	Country Club Park	MP	1.90
74	Creekside Clubhouse	SP	2.90
75	Dolphin Beach Club	SP	1.50
76	Eastlake Beach Club	SP	1.95
77	Eastlake Community Lake	SP	8.75
78	Eastlake Golf Course Public Trails	SP	1.10
79	Eastlake Hills Swim & Tennis Club*	SP	1.20
80	Scobee Park	MP	2.28
81	Shorebird Park	MP	0.25
82	Windingwalk Town Square	TS	1.00
		Total	25.36

Park Type

Misc Amenities

Bayfront Park:	(1) Boat Dock and Ramp, (1) Fishing Pier
Eucalyptus Park:	(6) Horseshoe Courts
Norman Park:	(3) Horseshoe Courts
Rohr Park:	(1) Rohr Manor, (1) Park Ranger Offices, (1) Mini-Railroad,
	(1) Equestrian Ring and Buildings, (1) Adobe Building
Stylus Park	(2) Bocce Ball Courts
Sunset View Park:	(1) Roller Hockey Court

NOTES: Acres were determined by using actual GIS aerial parcel boundaries.

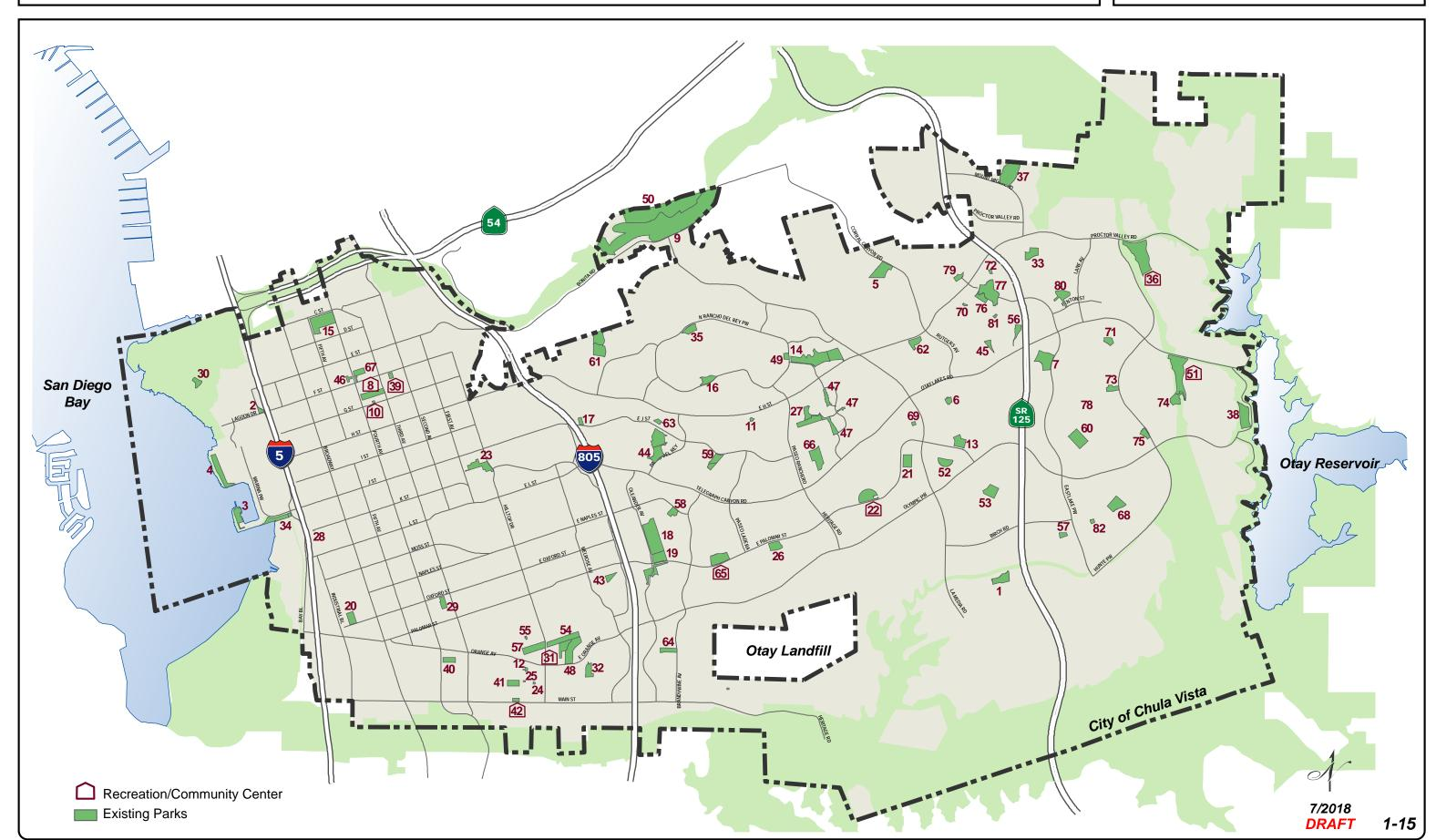
- Agreement allowed for parkland acreage credit to be given for additional investment in park amenities in the subdivision's dedicated park land. The value of said investment is equivalent to the amount of in-lieu fees that would be paid to the City.
- * Public Parks that are privately maintained and received all or a portion of public park credit. The acres listed are the acres that received public park credit.

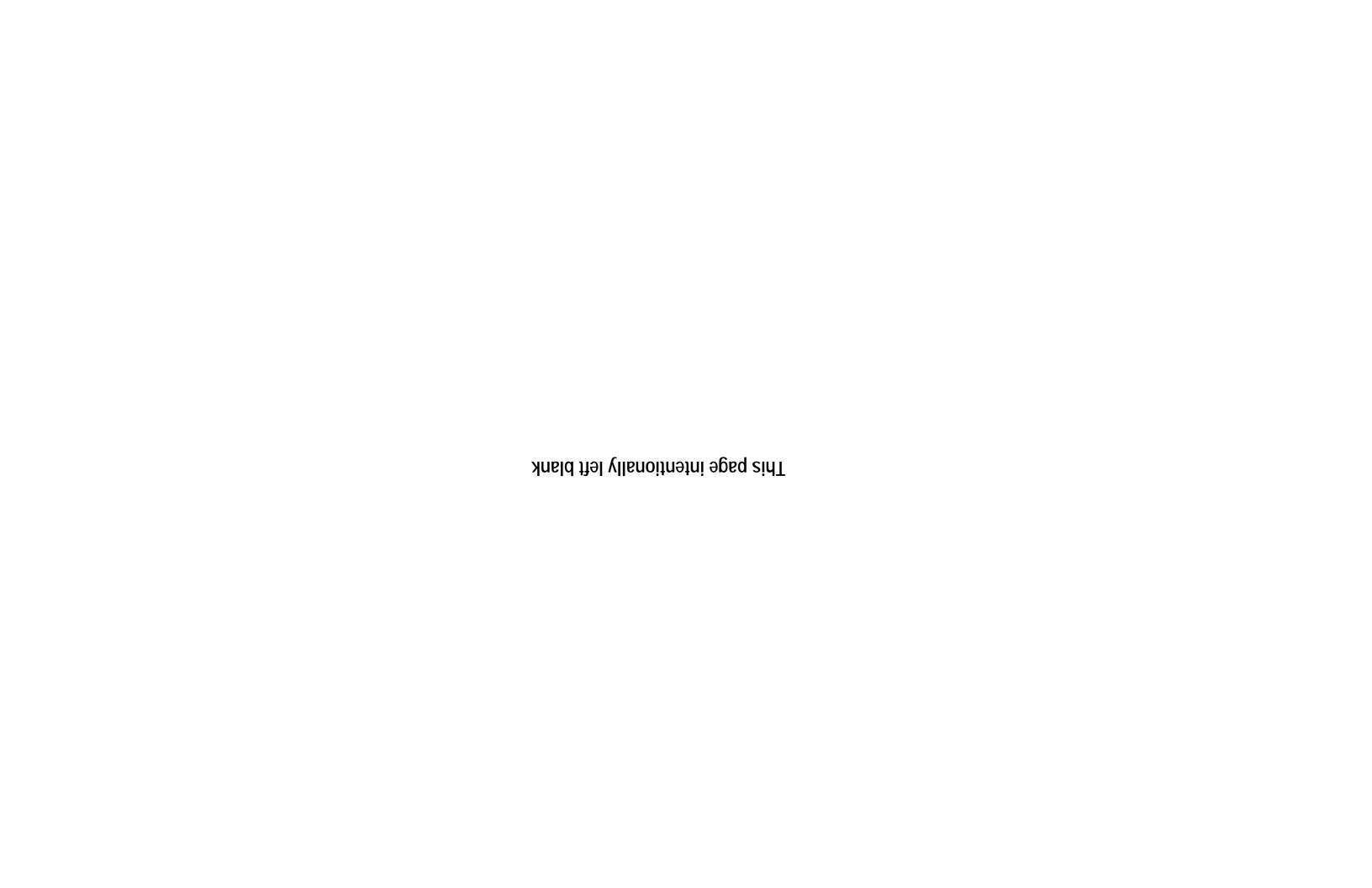





Existing Public Park & Recreation Facilities

Figure 1-1









CHAPTER 2 PARKS AND RECREATION FACILITY NEEDS

Chapter 2 identifies the type and number of recreation facilities as well as the amount of land required to meet the recreation needs of Chula Vista residents. Two benchmarks are established, related to the estimated population for January 1, 2018 and for 2030. This chapter also compares the amount of land required to meet recreation needs to the amount of parkland that the City is legally able to exact under the law.

The information contained in this chapter represents a summary of quantitative and qualitative findings and conclusions. These conclusions have been derived from the consultant-prepared "Recreational Needs Assessment Report" (quantitative), and surveys with key recreational stakeholders (qualitative). Key surveys included sport groups and community service providers. Appendix A contains tables that document the qualitative and quantitative findings presented in this chapter.

Summary of Findings of the Needs Analysis

Year 2018 Chula Vista

Chula Vista January 2018 population is estimated to be 270,596 (City of Chula Vista, Development Services Department). The citywide park system currently contains 693 acres of developed, publicly owned community, neighborhood, mini, urban, town square and special purpose parks as well as nine recreation facility and community center sites and two aquatic facilities. Additionally, there are 25 acres of privately maintained parks, open to the public (Table 1-2). The total developed park acreage available to the public is 718 acres.

Analysis shows that a majority of the current (year 2018) demand for parks and recreation resources is being met through the utilization of both public parkland and quasi-public land. Parks and recreation resources include park acreage and various types of recreational facilities.

Table 2-1 identifies the type and number of recreational facilities required to meet citywide recreation needs as of January 1, 2018. The need has been determined based on household and key stakeholder surveys, more fully described in Appendix A. A portion of existing demand for tot lots/playgrounds, tennis courts, soccer, baseball practice/informal fields and swimming pools are currently unmet within public park and quasi-public sites. To fulfill this demand, approximately 80 additional acres of parks would need to be developed. If recreation facilities contained on



existing public school lands are not included as part of the inventory calculation, approximately 337 acres of additional public parkland is required to accommodate existing (year 2018) overall service demand (Appendix A -Table A-3).

In February of 2016, a Recreation Needs Assessment was completed by CityPlace Planning, Inc. on behalf of the Recreation Department and funded by the REACH grant program with Community Health Improvement Partners (CHIP). The 2016 Recreation Needs Assessment findings were consistent with the 2006 report by Research Network Ltd. and confirmed the earlier report's results.

Table 2-1 Recreation Facilities Demands (2018)

Activity		City Demand at 2018 (rounded)	City Public Supply 2018	Quasi-Public Supply (half-actual)	Public & Quasi Public Supply	City Facility Need (Demand-Supply)
Softball	Organized Youth	13	21	13	34.0	0
	Organized Adult	11	21	6	27.0	0
	Practice/Informal	35	21	28	49.0	0
Baseball	Organized Youth	30	15	14	29.0	1
	Practice/Informal	60	26	14	40.0	20
Football (Informal)		4	29	7	36.0	0
Soccer	Organized Youth	42	29	14	43.0	0
	Organized Adult	20	11	8	19.0	1
	Practice/Informal	76	40	34	74.0	2
Picnicking		712	606	0	606.0	106
Tot Lots/Playground *	-2-2 11 AV2	146	100	38	138.0	8
Swimming (Public Pool)	Recreation	19	2	2.5	4.5	15
Tennis	Burner Session V	100	25	43.5	68.5	32
Basketball Indoor	Org Game A/Y	8	6	5.5	11.5	0
Indoor	Practice/Informal	20	14	11	25.0	0
Outdoor	Practice/Informal	27	35	73.5	108.0	0
Skateboarding	1 3	5	7	1	8.0	0
Open Green Space		263	165	89.4	254.7	8
Dog Parks		11	10	1	11.0	0
Indoor Assembly Space		282,178	166,600	80,025	246,625	36,553

- (a) 2018 Population: 270,596(b) Game fields count both as game and practice/informal inventories.
- (c) Quasi-public inventory includes public schools, YMCA, and Eastlake Little League fields. Quasi-public (schools) provides access on a limited basis therefore only half of inventory is recognized.
- (d) Based on Chula Vista Recreation Needs Assessment, March 2006.
- (e) Interior Assembly Space includes gymnasiums, recreation centers, classrooms, etc.
- (f) One pool equals 25 meters x 20 yards (0.11 Acre)

Year 2030 Chula Vista

Pursuant to the Quimby Act and as identified in the General Plan 2005 the current city standard for park acreage is three acres of parkland per 1,000 population for new residential development. Applied to the General Plan 2030 buildout forecast, this ratio equates to a target citywide park system of approximately 1,237 acres (existing parkland inventory plus future parkland inventory) of developed parkland.

With a 2030 forecast population of 340,215 and 1,237 acres of parkland, the City will realize an overall parkland ratio of 3.64 acres of parkland per 1,000 residents



Future increases (beyond year 2018) in population resulting from new development will result in demand for new facilities. New development projects containing residential dwelling units will contribute parkland and facilities to serve the population resulting from new development. Consistent with the application of the city standard of three acres of parkland per 1,000 persons for new residential development, future growth through the year 2030 is anticipated to result in the addition of approximately 363 acres of parkland (Table 3-2). Incorporating quasi-public facilities, the park and recreation facility


acreage required to accommodate the list of recreation facilities listed in column six of Table 2-2 (based on Chula Vista Recreation Needs Assessment, March 2006) is projected to be approximately 270 acres (Appendix A-Table A-4).


When comparing the two figures, it is important to recognize the distinction between the "infinite" demand for park acreage (related to the residential survey driven needs assessment) and the "finite" park acreage related to the amount of parkland the City can exact. Recreational facility needs unable to be accommodated at future public park sites will need to be sited at future quasi-public sites or remain unmet.

Table 2-2 Recreation Facilities Demands (2030)

Activity		City Demand at 2030 (rounded)	City Public Supply 2018	Quasi-Public Supply (half-actual)	Public & Quasi Public Supply	City Facility Need (Demand-Supply)
Softball	Organized Youth	16	21	13	34.0	0.0
	Organized Adult	12	21	. 6	27.0	0.0
	Practice/Informal	43	21	28	49.0	0.0
Baseball	Organized Youth	35	15	14	29.0	6.0
	Practice/Informal	71	26	14	40.0	31.0
Football (Informal)		5	29	7	36.0	0.0
Soccer	Organized Youth	50	29	14	43.0	7.0
	Organized Adult	26	11	8	19.0	7.0
	Practice/Informal	90	40	34	74.0	16.0
Picnicking		920	606	0	606.0	314.0
Tot Lots/Playground *		174	100	38	138.0	36.0
Swimming (Public Pool)	Recreation	25	2	2.5	4.5	20.5
Tennis		122	25	43.5	68.5	53.5
Basketball Indoor	Org Game A/Y	10	6	5.5	11.5	0.0
Indoor	Practice/Informal	26	14	11	25.0	1.0
Outdoor	Practice/Informal	33	35	73.5	108.0	0.0
Skateboarding		5	7	1	8.0	0.0
Open Green Space		309	165	89.4	254.7	54.3
Dog Parks		12	10	1	11.0	1.0
Indoor Assembly Space	1	354,776	166,600	80,025	246,625	108,151

- (a) 2030 Population: 340,215
 (b) Based on Chula Vista Recreation Needs Assessment, March 2006.
 (c) Interior Assembly Space includes gymnasiums, recreation centers, classrooms, etc.
 (d) One pool equals 25 meters x 20 yards (0.11 Acre).





CHAPTER 3 PARKS AND RECREATION SYSTEM GOALS AND POLICIES

INTRODUCTION

This chapter articulates the City's parks and recreation's aspirations through the identification of Goals and Policies which represents a synthesis of the preceding chapter's discussion pertaining to the history of the City, its current parks and recreation resources, and the demand and needs analysis.

The Goals and Policies serve as the blueprint for creating a quality parks and recreation system.

The Goals are:

 Create a comprehensive parks and recreation system that meets the needs of the general public of Chula Vista by effectively distributing park types and their associated recreation facilities and programs through the use of public and quasipublic resources.

 Establish priorities for allocation of existing and future public parkland resources that balance public priorities and needs with quality of parks and facilities.

 Provide a program for implementation of the City's Goals and Policies contained herein to ensure the continued development of a comprehensive parks and recreation system providing citywide resources for recreation services and programs that meet the needs of its citizens.



Under each of the three goals is a set of specific policies. These policies are the operating principles by which the goals will be met. Rationales are provided where appropriate and are intended to be objective. Action plans are established where appropriate.

GOAL #1 – Fulfilling the Comprehensive Park System Need

Create a comprehensive parks and recreation system that meets the needs of the general public of Chula Vista by effectively distributing park types and their associated recreation facilities and programs and by utilizing public and quasi-public resources.

<u>Policy 1.1</u> Continue to require new development to comply with the Parklands and Public Facilities Ordinances, Chapter 17.10 of the Chula Vista Municipal Code (CVMC17.10), requiring a level of service standard of a minimum ratio of three acres of public parkland per 1,000 population so that new development will meet the demands created by these projects.

Rationale: The City presently maintains a parkland ratio of 3.26 AC/1,000 population. The master planned development projects in eastern Chula Vista will be required to meet parkland obligation through a combination of the dedication of land and/or payment of in lieu fees and/or credits for construction of facilities consistent with CVMC 17.10.

Strategies for future western Chula Vista parkland development include developing parks on public agency controlled lands; developing parks on underutilized and vacant lands and excess public rights-of-way suitable for parks; and developing parks of varying sizes that demonstrably meet defined recreational needs. Future recreational needs in western Chula Vista can be addressed by individually and or collectively applying these strategies. Land suitable for park development that is currently under the control of public agencies affords an opportunity to expand future parkland inventories to support existing residents and future residential growth.

Action Item: Staff will periodically review and update, if necessary, CVMC 17.10 to ensure that the amount and location of future parkland and park facilities, credits for construction of park facilities, and/or payment of in lieu fees, or combination thereof, provide for recreational needs of Chula Vista.

Action Item: Staff will periodically review and update, if necessary, the City's Public Facilities DIF, Recreation Component, and Chapter 3.50 of the Municipal Code, to ensure that Public Facility Fees are adequate to meet the demand created by new development for major recreation facilities.

Action Item: Staff will periodically review, and update, if necessary, the Parks & Recreation Master Plan document to ensure programs and services are being developed that meet the community's needs as new resources become available.

Action Item: Staff will provide the Growth Management Oversight Commission with sufficient data to periodically evaluate park threshold compliance in accordance with the City's Growth Management Program and in conjunction with CVMC 17.10.

<u>Policy 1.2</u> Pursue opportunities to develop new parks and recreation facilities, in previously developed portions of the City that were not subject to the requirements of new subdivision development.

Action Item: City staff will analyze the opportunities to develop vacant land sites already in City ownership and use its best efforts to develop strategies to fund and implement park development of these sites such as State or Federal grant. City staff will further look at recreational alternatives such as walking or jogging trails in City right-of-way during the review of future development as a means to provide equitable access to physical activity opportunities.

Action Item: City staff will pursue opportunities to acquire land suitable for parks and recreation facilities in the western part of the City that are not currently in City ownership, particularly in underserved areas. City staff activities shall include the scheduled periodic review of for sale real estate property listings and review of parcels, right-of-ways, and lots adjacent to proposed development sites during early project proposal review to evaluate potential candidate park sites or opportunities for

enhancement of public spaces by project applicants that provide equivalent outdoor uses in lieu of park sites.

<u>Policy 1.3</u> The City will only allow the developer to receive credit towards their public parkland obligation for new development when the parkland they provide to the City meets the criteria established in the Master Plan for Community, Neighborhood, Mini, and Urban, Parks.

Rationale: The City's General Plan description for several types of parks is an overall concept when used to apply standards for parkland credit. More precise criteria would benefit the ability to apply standards consistently and equitably. Experience has shown that the size, unrestricted access, the ability to control the recreational use, and low maintenance expense (or an identifiable maintenance budget source other than the City's general fund) are all critical components to the definition of successful parkland that meets the demands of its residents. Therefore, the components contained in the policies referenced in the preceding paragraph have become the criteria for which parkland qualifies for developer's credit.

Action item: Utilize criteria identified in this Master Plan when evaluating public park designs.

Policy 1.4 Pursue the recreational opportunities associated with public agency-owned lands and utility rights-of-way.

Action Item: Continue to meet with public agencies (including the Port District), utility companies, and other agencies to identify, develop, and to establish potential recreational opportunities.

Action Item: The City will work with SDG&E in good faith to develop parks in utility rights-of-way in Chula Vista, per franchise agreements.

Action Item: The City will meet with the City of San Diego to review the potential opportunities that would result from relocating City of San Diego waterline and associated rights-of-ways within planned future parks.

Policy 1.5 Encourage the development of quasi-public recreational facilities.

Action Item: Implement provisions in the City Zoning Code that allow for a variety of quasi-public recreational facilities.

<u>Policy 1.6</u> Encourage organized youth leagues to seek land opportunities in addition to public park sites to accommodate their recreational needs.

Rationale: Organized youth leagues represent a significant portion of recreation facility users. The league activities require significant land acreage to meet each sport facility's requirements. As explained in Chapter 2, the amount of parkland the City will be able to

exact through future residential development will be unlikely to accommodate the demand for some specific sports facilities (see Table 2-2).

Action Item: Through the organized youth leagues, encourage school districts to provide space on school property for joint use by the schools and youth leagues.

Action Item: Support the development of community purpose facility (CPF) sites as sport specific venues consistent with the CPF regulations contained in the Municipal Code.

<u>Policy 1.7</u> Use periodic recreational needs assessments to identify and update the recreational service demand of the citizens of Chula Vista.

Rationale: Conducting periodic recreational needs assessments enables staff to monitor current recreational trends and changing demands and informs the need to adjust programming of park facilities.

Action Item: Staff will evaluate existing recreational programs through the use of customer surveys and will assess customer requests for new programs and services.

Policy 1.8 Strive to maintain and hire professional recreational staff.

Rationale: Adequate staffing levels are imperative to developing and maintaining quality recreational programs and facilities. Employing personnel who are dedicated to their work improves the likelihood of successful programs.

Action Item: Maintain a measuring and monitoring system that evaluates customer satisfaction and interest levels for recreational programs that support the needs of the public.

Action Item: Maintain a staffing strategy that supports staffing levels commensurate with recreation program demands and adequate supervision of facilities.

Action Item: Staff will implement a performance measurement program, for evaluating recreation programs and services.

Action Item: Enhance recreational staff training and development.

<u>Policy 1.9</u> The City will maintain public recreation facilities and grounds to the highest degree possible.

Rationale: City park facilities represent an investment in the quality of life for Chula Vista residents. Proper care and maintenance of city parks protects that investment. Resources available include the City's general fund as well as the generosity and dedication of volunteers offering their labor toward the goal of keeping city parks clean and fit for play. Numerous organized community and sports groups make significant contributions of time.

Design of city facilities includes careful selection of construction materials (to promote longevity and hardiness of facilities) and implementation of physical designs that support efficiencies in on-going maintenance practices and protocols. Implementing these strategies can result in cost savings as well.

Action Item: Utilize park maintenance practices and procedures that maximize the life of the facility and maintain all required ADA compliance and safety standards.

Action Item: Maintain a list of construction materials, methods, and standards suitable for use in the design of public parks that are durable, economical to install and maintain, ecologically responsible, and does not limit design quality or integrity.

Action Item: Strive to maintain a staffing strategy that supports staffing levels commensurate with parkland maintenance needs.

Action Item: All community and neighborhood public parks, seven acres or more, shall be designed to include an on-site maintenance and storage building capable of accommodating equipment, supplies, and other support materials for use by park maintenance personnel and recreation personnel, where appropriate.

Action Item: Evaluate playground safety requirements and make necessary adjustments

Action Item: Periodically review user fees in comparison to the need to offset the cost of maintaining park and recreation facilities.

Action Item: Ensure that recreation facilities are designed with adequate program, office, and storage space and include appropriate construction materials, consideration for safety and maintenance, and provisions for natural light sources, ventilation, and vandal resistant features.

Action Item: Ensure that Park staff storage and maintenance needs are assessed to meet any additional staff equipment and personnel needs demographically.

<u>Policy 1.10</u> Strive to ensure that public parks and recreation facilities complement one another and are distributed appropriately throughout the City.

Rationale: An even distribution of recreation facilities provides equitable access for all residents and minimizes the concentration of any one facility type in a certain region of the city.

Action Item: Utilize the list of facilities identified for each respective park type for individual park designs to provide a complementary distribution of facilities in the City's future parks.

Action Item: Develop options for utilizing park acquisition and parkland development in-lieu fees for the development of parks outside the service radius for new development.

Action Item: Because the oldest area of the city, between I-5 and I-805, is virtually fully developed and has significantly fewer acres of parkland per capita than other, newer areas, the city will look for innovative and site specific ways to increase the quantity/quality of parks in the area between I-5 and I-805.

<u>Policy 1.11</u> Strive to ensure new Community Parks, Neighborhood Parks, Mini-parks, Urban Parks, Town Squares, and Special Purpose Parks are distributed and sized in general accordance with Table 3-1 to maintain a balanced system of public parks.

Rationale: Future community park, neighborhood park, mini-park, urban park, town square, and special purpose park site locations evaluated include those sites that are not identified on an approved tentative map. Table 3-1 (Policy 1.11) has been developed utilizing existing General Development Plan, Specific Plan Area (SPA) and Urban Core Specific Plan documents that address proposed park types and general locations and sizes, and by applying policies pertaining to park site facilities and design. Park acreage obligation requirements, as specified in CVMC 17.10 have been utilized to calculate Bayfront Master Plan area parkland obligation, 53.4 acres (as identified in the Final Environmental Impact Report (State Clearinghouse No. 2005081077). The obligation represents only a portion of the overall approximately 368 acres identified in Table 3-2 (bottom of table).

Action Item: Evaluate proposed public parks for their conformance with Policy 1.11, Table 3-1.

Table 3-1 (Policy 1.11)Dedicated Parkland to be Developed

Dedicated Public Park Acreage to be Developed

Acres

PA-12/Freeway Commercial North	4.69
Unnamed Freeway Commercial Neighborhood Park	2.00
Neighborhood Park Equivalency ^a	2.69
Millenia (Eastern Urban Center)	17.31
Civic Park (P-2) Neighborhood Park	1.62
Millenia P-2 Amenity Equivalency ^a	0.54
Town Square Park (P-3) Neighborhood Park	2.29
Millenia P-3 Amenity Equivalency ^a	0.74
Orion Park (P-4) Neighborhood Park	1.51
Millenia P-4 Amenity Equivalency ^a	0.5
Strata Park (P-5) Neighborhood Park	1.93
Millenia P-5 Amenity Equivalency ^a	0.64
Millenia Park (P-6) Neighborhood Park	3.60
Millenia P-6 Amenity Equivalency ^a	1.19
Trails & Plazas	2.75
Village 2	
Unnamed Town Square Park (P-1)	1.4
Unnamed Neighborhood Park (P-2)	7.1
Montecito Park Phase 1 (P-3) Neighborhood Park	3.9
Montecito Park Phase 2 (P-3) Neighborhood Park	3.7
Unnamed Community Park (P-4) ^b	40.4
Unnamed Neighborhood Park (P-5)	5.1
Unnamed Neighborhood Park (P-6)	2.7
Neighborhood Park (P-6) Expansion Space	0.3 14.10
Village 3	
Escaya Park (P-1) Neighborhood Park	7.50
Unnamed Community Park P-2 ["Unnamed Community Park in Village 4"]b	6.60 20.0
Unnamed Lower Sweetwater Community Park	
OVRP Active Recreation Area 11 (East of SR-125)	
PAD Parkland Acquisition Funds ^c	

TOTAL Acres Dedicated (January 2018)

156.55

OVRP = Otay Valley Regional Park

NOTES

- a. Equivalency acreage was determined by a subdivision's Development Agreement. The agreement allowed for parkland acreage credit to be given for additional investment in park amenities in the subdivision's dedicated park land. The value of said investment is equivalent to the amount of in-lieu fees that would be paid to the City.
- b. The "Village 4 Park" is an aggregation of P-4 in Village 2, the 6.6 acres dedicated for P-2 in Village 3, a remaining 11.2 acres for P-2 in Village 3, and 16.6 acres in Village 8 West that have not been dedicated.
- c. Approximate park acreage that could be acquired at current costs with PAD Acquisition funds that the City currently holds.

3-7

Table 3-2 (Policy 1.11)

Planned Public and Special Purpose Park Acreage

Planned Potential Public Park Acreage

Est. Acresc

Village 3 Community Park P-2 (undedicated "Unnamed Community Park in Village 4") b 11.20 Village 8 West 27.1 Unnamed Neighborhood Park [Lot T] 7.5 Unnamed Town Square Park [Lot G] 3.0 Village 8 West 44.8 Unnamed Neighborhood Park P-1 6.8 Unnamed Community Park P-2 (OVRP Area 11) 38.0 Village 9 23.0 Unnamed Neighborhood Park 13.4 Unnamed Town Square Parks 3.4 Unnamed Mini Parks 6.2 Village 10 6.6 Unnamed Neighborhood Park P-1 6.6 Unnamed Neighborhood Park (West Landfill Site) 44.7 University Innovation District 30.2 Common Open Space 0-2 14.5 Pedestrian Walks 0-3 35.0 Bayfront District ° 57.2 Bayfront Expansion 12.2 Harbor Park Expansion 2.2 Harbor Park Expansion 12.9 Bayfront - Otay Park 23.9 Western Territories 85.37 D St. Park [Woodlawn & D] 0.67 Unnamed Plaza 3 [Stn & H] 0.5	Village 4 Subdivision In-Lieu Payment	2.94
Unnamed Community Park ["Unnamed Community Park in Village 4"] ▶ 16.6 Unnamed Neighborhood Park [Lot T] 7.5 Unnamed Town Square Park [Lot G] 3.0 Village 8 West 44.8 Unnamed Neighborhood Park P-1 6.8 Unnamed Community Park P-2 (OVRP Area 11) 38.0 Village 9 23.0 Unnamed Neighborhood Park 13.4 Unnamed Town Square Parks 13.4 Unnamed Town Square Parks 13.4 Unnamed Mini Parks 6.2 Village 10 6.6 Unnamed Neighborhood Park P-1 6.6 Unnamed Neighborhood Park P-1 6.6 Unnamed Neighborhood Park P-1 6.6 Unnamed Ommunity Park (West Landfill Site) 44.7 University Innovation District 30.2 Pedestrian Walks O-3 35.0 Bayfront District □ 57.2 Bayfront District □ 57.2 Bayfront - Signature Park 18.2 Marina View Park Expansion 2.2.2 Harbor Park Expansion 12.9 Bayfront - Otay Park 23.9 Western Territories 35.37 D St. Park [Woodlawn & D] 1.7 Unnamed Plaza 3 - Courthouse [3rd & H] 1.7 Unnamed Plaza 4 [Chula Vista Center] 0.5 Unnamed Plaza 5 [Sth & H] 0.5 Unnamed Plaza 7 [Woodlawn & B] 0.5 Unnamed Neighborhood Park [Palomar Gateway] 5.0 Unnamed Neighborhood Park [Palomar Gateway] 5.0 Unnamed Neighborhood Park [Harbor View] 10.0 Unnamed Neighborhood Park [Harbor View] 10.0 Unnamed Neighborhood Park [Harbor View] 10.0	Village 3 Community Park P-2 (undedicated "Unnamed Community Park in Village 4") b	11.20
Unnamed Neighborhood Park [Lot T] 7.5 Unnamed Town Square Park [Lot G] 3.0 Village 8 West 44.8 Unnamed Neighborhood Park P-1 6.8 Unnamed Community Park P-2 (OVRP Area 11) 38.0 Village 9 23.0 Unnamed Neighborhood Park 113.4 Unnamed Town Square Parks 13.4 Unnamed Town Square Parks 6.2 Village 10 6.6 Unnamed Neighborhood Park P-1 6.6 Unnamed Neighborhood Park P-1 6.6 Unnamed Community Park (West Landfill Site) 44.7 University Innovation District 30.2 Common Open Space O-2 14.5 Pedestrian Walks O-3 35.0 Bayfront District 57.2 Bayfront Signature Park 18.2 Marina View Park Expansion 2.2 Harbor Park Expansion 12.9 Bayfront - Otay Park 23.9 Western Territories 35.37 D St. Park [Woodlawn & D] 0.67 Unnamed Plaza 3 - Courthouse [3rd & H] 1.7 Unnamed Plaza 5 [Sth & H] 0.5 Unnamed Plaza 7 [Woodlawn & F] 0.5 Unnamed Plaza 7 [Woodlawn & F] 0.5 Woodlawn Park [Spruce Rd & Orange Dr] 0.7 Unnamed Neighborhood Park [Palomar Gateway] 5.0 Unnamed Neighborhood Park [Palomar Gateway] 5.0 Unnamed Neighborhood Park [Palomar Gateway] 5.0 Unnamed Neighborhood Park [Harbor View] 10.0	Village 8 West	27.1
Unnamed Town Square Park [Lot G] Village 8 West Unnamed Neighborhood Park P-1 Unnamed Neighborhood Park P-2 (OVRP Area 11) Unnamed Neighborhood Park Unnamed Neighborhood Park Unnamed Neighborhood Park Unnamed Town Square Parks Unnamed Mini Parks 6.2 Village 10 Unnamed Neighborhood Park P-1 Unnamed Community Park (West Landfill Site) Unnamed Community Park (West Landfill Site) University Innovation District Common Open Space O-2 Pedestrian Walks O-3 Bayfront District Bayfront Signature Park Marina View Park Expansion Bayfront - Otay Park Western Territories Both Straft (Woodlawn & D) Unnamed Plaza 3 - Courthouse [3rd & H] Unnamed Plaza 4 (Chula Vista Center) Unnamed Plaza 5 [Sth & H] Unnamed Plaza 7 [Woodlawn & H] Unnamed Plaza 8 [Broadway & F] Woodlawn Park [Spruce Rd & Orange Dr] Unnamed Neighborhood Park [Palomar Gateway] Unnamed Neighborhood Park [Rarbor View] Unnamed Neighborhood Park [Rarbor View] Unnamed Neighborhood Park [Rarbor View] Unnamed Neighborhood Park [Introview]	Unnamed Community Park ["Unnamed Community Park in Village 4"]*	16.6
Village 8 West 44.8 Unnamed Neighborhood Park P-1 6.8 Unnamed Community Park P-2 (OVRP Area 11) 38.0 Village 9 23.0 Unnamed Neighborhood Park 13.4 Unnamed Town Square Parks 3.4 Unnamed Mini Parks 6.2 Village 10 6.6 Unnamed Neighborhood Park P-1 6.6 Unnamed Community Park (West Landfill Site) 44.7 University Innovation District 30.2 Common Open Space O-2 14.5 Pedestrian Walks O-3 35.0 Bayfront - Signature Park 18.2 Marina View Park Expansion 2.2 Bayfront - Otay Park 23.9 Western Territories 85.37 D St. Park [Woodlawn & D] 0.67 Unnamed Plaza 3 - Courthouse [3rd & H] 1.7 Unnamed Plaza 4 [Chula Vista Center] 0.5 Unnamed Plaza 7 [Woodlawn & H] 0.5 Unnamed Neighborhood Park [A Grange Dr] 0.7 Unnamed Neighborhood Park [Palomar Gateway] 5.0 Unnamed Neighborhood Park [Civic Center Vicinity] 5.0 Unnamed Neighborhood Park [Civic Center Vi	Unnamed Neighborhood Park [Lot T]	7.5
Unnamed Neighborhood Park P-1 6.8 Unnamed Community Park P-2 (OVRP Area 11) 38.0 Village 9 23.0 Unnamed Neighborhood Park 13.4 Unnamed Town Square Parks 6.2 Unnamed Mini Parks 6.2 Village 10 6.6 Unnamed Neighborhood Park P-1 6.6 Unnamed Community Park (West Landfill Site) 44.7 University Innovation District 30.2 Common Open Space O-2 14.5 Pedestrian Walks O-3 35.0 Bayfront - Signature Park 18.2 Marina View Park Expansion 2.2 Bayfront - Otay Park Expansion 2.2 Bayfront - Otay Park 23.9 Western Territories 85.37 D St. Park [Woodlawn & D] 0.67 Unnamed Plaza 3 - Courthouse [3rd & H] 1.7 Unnamed Plaza 4 [Chula Vista Center] 0.5 Unnamed Plaza 7 [Woodlawn & H] 0.5 Unnamed Neighborhood Park [Guice Center Wj 0.5 Unnamed Neighborhood Park [Palomar Gateway] 5.0 Unnamed Neighborhood Park [Civic Center Vic	Unnamed Town Square Park [Lot G]	3.0
Unnamed Community Park P-2 (OVRP Area 11) 38.0 Village 9 23.0 Unnamed Neighborhood Park 13.4 Unnamed Town Square Parks 3.4 Unnamed Mini Parks 6.2 Village 10 6.6 Unnamed Community Park (West Landfill Site) 44.7 University Innovation District 30.2 Common Open Space O-2 14.5 Pedestrian Walks O-3 35.0 Bayfront District O 57.2 Bayfront Vising Expansion 18.2 Marina View Park Expansion 2.2 Harbor Park Expansion 12.9 Bayfront - Otay Park 23.9 Western Territories 85.37 D St. Park (Woodlawn & D) 0.67 Unnamed Plaza 3 - Courthouse [3rd & H] 0.5 Unnamed Plaza 4 (Chula Vista Center) 0.5 Unnamed Plaza 7 (Woodlawn & H] 0.5 Unnamed Neighborhood Park (Palomar Gateway) 0.7 Unnamed Neighborhood Park (Palomar Gateway) 5.0 Unnamed Neighborhood Park (Palomar Gateway) 5.0 Unnamed Neighborhood Park (Palomar Gateway) </td <td>Village 8 West</td> <td>44.8</td>	Village 8 West	44.8
Village 9 23.0 Unnamed Neighborhood Park 13.4 Unnamed Town Square Parks 3.4 Unnamed Mini Parks 6.2 Village 10 6.6 Unnamed Neighborhood Park P-1 6.6 Unnamed Community Park (West Landfill Site) 44.7 University Innovation District 30.2 Common Open Space O-2 14.5 Pedestrian Walks O-3 35.0 Bayfront District** 57.2 Bayfront Signature Park 18.2 Marina View Park Expansion 2.2 Harbor Park Expansion 12.9 Bayfront - Otay Park 23.9 Western Territories 85.37 D St. Park (Woodlawn & D) 0.67 Unnamed Plaza 3 - Courthouse [3rd & H] 1.7 Unnamed Plaza 5 [5th & H] 0.5 Unnamed Plaza 7 (Woodlawn & H] 0.5 Unnamed Plaza 7 (Woodlawn & F) 0.5 Unnamed Neighborhood Park (Palomar Gateway) 0.7 Unnamed Neighborhood Park (Palomar Gateway) 5.0 Unnamed Neighborhood Park (Palomar Gateway) 5.0 Unnamed Neighborhood Park (Palomar Gateway) 5.0	Unnamed Neighborhood Park P-1	6.8
Unnamed Neighborhood Park Unnamed Town Square Parks Unnamed Mini Parks 6.2 Village 10 Unnamed Community Park (West Landfill Site) Unnamed Community Park (West Landfill Site) University Innovation District 20.2 Expedestrian Walks O-3 Bayfront District 83.2 Bayfront - Signature Park Marina View Park Expansion Bayfront - Otay Park Western Territories 85.37 D St. Park [Woodlawn & D] Unnamed Plaza 3 - Courthouse [3rd & H] Unnamed Plaza 4 [Chula Vista Center] Unnamed Plaza 7 [Woodlawn & H] Unnamed Urban Plaza 8 [Broadway & F] Woodlawn Park [Spruce Rd & Orage Dr] Unnamed Neighborhood Park [Palomar Gateway] Unnamed Neighborhood Park [Palomar Gateway] Unnamed Neighborhood Park [Civic Center Vicinity] Unnamed Neighborhood Park [Covre Area 6/Rios Ave] 3.4 3.4 3.4 3.4 3.4 3.4 3.4 3.	Unnamed Community Park P-2 (OVRP Area 11)	38.0
Unnamed Town Square Parks Unnamed Mini Parks 6.2 Village 10 Cunnamed Neighborhood Park P-1 6.6 Unnamed Community Park (West Landfill Site) 44.7 University Innovation District 30.2 Common Open Space O-2 Pedestrian Walks O-3 35.0 Bayfront District 57.2 Bayfront - Signature Park Marina View Park Expansion 2.2 Harbor Park Expansion 2.2 Harbor Park Expansion 2.3 Western Territories 85.37 D St. Park [Woodlawn & D] Unnamed Plaza 3 - Courthouse [3rd & H] Unnamed Plaza 4 [Chula Vista Center] Unnamed Plaza 7 [Woodlawn & H] Unnamed Plaza 7 [Woodlawn & F] Unnamed Urban Plaza 8 [Broadway & F] Unnamed Ommunity Park OVRP Area 4 [Beyer Wy] Unnamed Neighborhood Park [Civic Center Vicinity] Unnamed Neighborhood Park [Harbor View] Unnamed Neighborhood Park [Covre Area 6/Rios Ave] 36.4	Village 9	23.0
Unnamed Mini Parks 6.2 Village 10 6.6 Unnamed Neighborhood Park P-1 6.6 Unnamed Community Park (West Landfill Site) 44.7 University Innovation District Common Open Space O-2 Pedestrian Walks O-3 35.0 Bayfront District Bayfront - Signature Park Marina View Park Expansion 12.9 Bayfront - Otay Park 23.9 Western Territories 85.37 D St. Park [Woodlawn & D] Unnamed Plaza 3 - Courthouse [3rd & H] Unnamed Plaza 4 [Chula Vista Center] Unnamed Plaza 7 [Woodlawn & H] Unnamed Urban Plaza 8 [Broadway & F] Unnamed Community Park OVRP Area 4 [Beyer Wy] Unnamed Neighborhood Park [Palomar Gateway] Unnamed Neighborhood Park [Civic Center Vicinity] Unnamed Neighborhood Park [Givic Center Vicinity] Unnamed Neighborhood Park [Harbor View] Unnamed Neighborhood Park [Givic Center Vicinity] 10.0 Unnamed Neighborhood Park [Harbor View] 10.0 Unnamed Neighborhood Park [Harbor View] 10.0 Unnamed Neighborhood Park [Harbor View] 10.0 Unnamed Neighborhood Park [OVRP Area 6/Rios Ave]	Unnamed Neighborhood Park	13.4
Village 10 Unnamed Neighborhood Park P-1 Oniversity Innovation District Common Open Space O-2 Pedestrian Walks O-3 Bayfront District Bayfront - Signature Park Marina View Park Expansion Harbor Park Expansion Bayfront - Otay Park DS. Park [Woodlawn & D] Unnamed Plaza 3 - Courthouse [3rd & H] Unnamed Plaza 4 [Chula Vista Center] Unnamed Plaza 7 [Woodlawn & H] Unnamed Plaza 8 [Broadway & F] Woodlawn Park [Spruce Rd & Orange Dr] Unnamed Neighborhood Park [Palomar Gateway] Unnamed Neighborhood Park [Harbor View] Unnamed Neighborhood Park [Harbor View] Unnamed Neighborhood Park [Harbor View] Unnamed Neighborhood Park [Covic Center Vicinity] Unnamed Neighborhood Park [Covic Center Vicinity] Unnamed Neighborhood Park [Harbor View] Unnamed Neighborhood Park [Covic Center Vicinity] Unnamed Neighborhood Park [Harbor View] Unnamed Neighborhood Park [Covic Center Vicinity]	Unnamed Town Square Parks	3.4
Unnamed Neighborhood Park P-1 Unnamed Community Park (West Landfill Site) University Innovation District Common Open Space O-2 Pedestrian Walks O-3 Bayfront District Bayfront - Signature Park Marina View Park Expansion Harbor Park Expansion Bayfront - Otay Park DS. Park [Woodlawn & D] Unnamed Plaza 3 - Courthouse [3rd & H] Unnamed Plaza 4 [Chula Vista Center] Unnamed Plaza 7 [Woodlawn & H] Unnamed Urban Plaza B [Broadway & F] Woodlawn Park [Spruce Rd & Orange Dr] Unnamed Neighborhood Park [Palomar Gateway] Unnamed Neighborhood Park [Harbor View] Unnamed Neighborhood Park [Harbor View] Unnamed Neighborhood Park [Harbor View] Unnamed Neighborhood Park [OVRP Area 6/Rios Ave] 36.4	Unnamed Mini Parks	6.2
Unnamed Neighborhood Park P-1 University Innovation District Common Open Space O-2 Pedestrian Walks O-3 Bayfront District Bayfront - Signature Park Marina View Park Expansion Bayfront - Otay Park Western Territories Dinnamed Plaza 3 - Courthouse [3rd & H] Unnamed Plaza 4 [Chula Vista Center] Unnamed Plaza 7 [Woodlawn & H] Unnamed Urban Plaza B [Broadway & F] Woodlawn Park [Spruce Rd & Orange Dr] Unnamed Neighborhood Park [Cairc Center Vicinity] Unnamed Neighborhood Park [Harbor View] Unnamed Neighborhood Park [Harbor View] Unnamed Neighborhood Park [COVRP Area 6/Rios Ave] 44.7 44.7 44.7 44.7 44.7 44.7 44.7 44.7 45.7 46.	Village 10	6.6
University Innovation District Common Open Space O-2 Pedestrian Walks O-3 Bayfront District P Bayfront - Signature Park Marina View Park Expansion 12.9 Bayfront - Otay Park 23.9 Western Territories DSt. Park [Woodlawn & D] Unnamed Plaza 3 - Courthouse [3rd & H] Unnamed Plaza 5 [5th & H] Unnamed Plaza 4 [Chula Vista Center] Unnamed Plaza 7 [Woodlawn & H] Unnamed Urban Plaza B [Broadway & F] Woodlawn Park [Spruce Rd & Orange Dr] Unnamed Neighborhood Park [Civic Center Vicinity] Unnamed Neighborhood Park [Harbor View] Unnamed Neighborhood Park [Cover Area 6/Rios Ave] 30.2 30.2 30.2 30.2 30.2 30.2 30.2 30.2 44.5 30.2 44.5 35.0 35.0 35.0 36.4		6.6
Common Open Space O-2 14.5 Pedestrian Walks O-3 35.0 Bayfront District [©] 57.2 Bayfront - Signature Park 18.2 Marina View Park Expansion 2.2 Harbor Park Expansion 12.9 Bayfront - Otay Park 23.9 Western Territories 85.37 D St. Park [Woodlawn & D] 0.67 Unnamed Plaza 3 - Courthouse [3rd & H] 1.7 Unnamed Plaza 5 [5th & H] 0.5 Unnamed Plaza 4 [Chula Vista Center] 0.5 Unnamed Plaza 7 [Woodlawn & H] 0.5 Unnamed Urban Plaza B [Broadway & F] 0.5 Woodlawn Park [Spruce Rd & Orange Dr] 0.7 Unnamed Neighborhood Park [Palomar Gateway] 5.0 Unnamed Neighborhood Park [Civic Center Vicinity] 5.0 Unnamed Neighborhood Park [Harbor View] 10.0 Unnamed Neighborhood Park [OVRP Area 6/Rios Ave] 36.4	Unnamed Community Park (West Landfill Site)	44.7
Pedestrian Walks O-3 Bayfront District® Bayfront - Signature Park Marina View Park Expansion 12.9 Bayfront - Otay Park Bayfront - Otay Park Western Territories D St. Park [Woodlawn & D] Unnamed Plaza 3 - Courthouse [3rd & H] Unnamed Plaza 5 [5th & H] Unnamed Plaza 4 [Chula Vista Center] Unnamed Plaza 7 [Woodlawn & H] Unnamed Urban Plaza 8 [Broadway & F] Woodlawn Park [Spruce Rd & Orange Dr] Unnamed Community Park OVRP Area 4 [Beyer Wy] Unnamed Neighborhood Park [Civic Center Vicinity] Unnamed Neighborhood Park [Harbor View] Unnamed Neighborhood Park [Harbor View] Unnamed Neighborhood Park [OVRP Area 6/Rios Ave] 35.0 35.0 35.0 35.0 35.0 35.0 36.4	University Innovation District	30.2
Bayfront District 5 Bayfront - Signature Park 18.2 Marina View Park Expansion 2.2 Harbor Park Expansion 12.9 Bayfront - Otay Park 23.9 Western Territories 25.37 D St. Park [Woodlawn & D] 0.67 Unnamed Plaza 3 - Courthouse [3rd & H] 1.7 Unnamed Plaza 5 [5th & H] 0.5 Unnamed Plaza 4 [Chula Vista Center] 0.5 Unnamed Plaza 7 [Woodlawn & H] 0.5 Unnamed Urban Plaza 8 [Broadway & F] 0.5 Woodlawn Park [Spruce Rd & Orange Dr] 0.7 Unnamed Community Park OVRP Area 4 [Beyer Wy] 13.9 Unnamed Neighborhood Park [Palomar Gateway] 5.0 Unnamed Neighborhood Park [Harbor View] 10.0 Unnamed Neighborhood Park [Harbor View] 10.0 Unnamed Neighborhood Park [Harbor View] 36.4	Common Open Space O-2	14.5
Bayfront - Signature Park Marina View Park Expansion 2.2 Harbor Park Expansion 12.9 Bayfront - Otay Park 23.9 Western Territories 25.37 D St. Park [Woodlawn & D] Unnamed Plaza 3 - Courthouse [3rd & H] Unnamed Plaza 5 [Sth & H] Unnamed Plaza 4 [Chula Vista Center] Unnamed Plaza 7 [Woodlawn & H] Unnamed Plaza 7 [Woodlawn & H] Unnamed Urban Plaza 8 [Broadway & F] Woodlawn Park [Spruce Rd & Orange Dr] Unnamed Community Park OVRP Area 4 [Beyer Wy] Unnamed Neighborhood Park [Palomar Gateway] Unnamed Neighborhood Park [Harbor View] Unnamed Neighborhood Park [Harbor View] Unnamed Neighborhood Park [Harbor View] Unnamed Neighborhood Park [OVRP Area 6/Rios Ave] 36.4		35.0
Marina View Park Expansion 2.2 Harbor Park Expansion 12.9 Bayfront - Otay Park 23.9 Western Territories 85.37 D St. Park [Woodlawn & D] 0.67 Unnamed Plaza 3 - Courthouse [3rd & H] 1.7 Unnamed Plaza 5 [5th & H] 0.5 Unnamed Plaza 4 [Chula Vista Center] 0.5 Unnamed Plaza 7 [Woodlawn & H] 0.5 Unnamed Urban Plaza 8 [Broadway & F] 0.5 Woodlawn Park [Spruce Rd & Orange Dr] 0.7 Unnamed Community Park OVRP Area 4 [Beyer Wy] 13.9 Unnamed Neighborhood Park [Palomar Gateway] 5.0 Unnamed Neighborhood Park [Harbor View] 10.0 Unnamed Neighborhood Park [Harbor View] 10.0 Unnamed Neighborhood Park [OVRP Area 6/Rios Ave] 36.4	Bayfront District a	57.2
Harbor Park Expansion 12.9 Bayfront - Otay Park 23.9 Western Territories 85.37 D St. Park [Woodlawn & D] 0.67 Unnamed Plaza 3 - Courthouse [3rd & H] 1.7 Unnamed Plaza 5 [5th & H] 0.5 Unnamed Plaza 4 [Chula Vista Center] 0.5 Unnamed Plaza 7 [Woodlawn & H] 0.5 Unnamed Urban Plaza 8 [Broadway & F] 0.5 Woodlawn Park [Spruce Rd & Orange Dr] 0.7 Unnamed Community Park OVRP Area 4 [Beyer Wy] 13.9 Unnamed Neighborhood Park [Palomar Gateway] 5.0 Unnamed Neighborhood Park [Harbor View] 10.0 Unnamed Neighborhood Park [Harbor View] 36.4	Bayfront - Signature Park	18.2
Bayfront - Otay Park 23.9 Western Territories 85.37 D St. Park [Woodlawn & D] 0.67 Unnamed Plaza 3 - Courthouse [3rd & H] 1.7 Unnamed Plaza 5 [5th & H] 0.5 Unnamed Plaza 4 [Chula Vista Center] 0.5 Unnamed Plaza 7 [Woodlawn & H] 0.5 Unnamed Urban Plaza B [Broadway & F] 0.5 Woodlawn Park [Spruce Rd & Orange Dr] 0.7 Unnamed Community Park OVRP Area 4 [Beyer Wy] 13.9 Unnamed Neighborhood Park [Civic Center Vicinity] 5.0 Unnamed Neighborhood Park [Harbor View] 10.0 Unnamed Neighborhood Park [Harbor View] 36.4	Marina View Park Expansion	2.2
Western Territories 85.37 D St. Park [Woodlawn & D] 0.67 Unnamed Plaza 3 - Courthouse [3rd & H] 1.7 Unnamed Plaza 5 [5th & H] 0.5 Unnamed Plaza 4 [Chula Vista Center] 0.5 Unnamed Plaza 7 [Woodlawn & H] 0.5 Unnamed Urban Plaza B [Broadway & F] 0.5 Woodlawn Park [Spruce Rd & Orange Dr] 0.7 Unnamed Community Park OVRP Area 4 [Beyer Wy] 13.9 Unnamed Neighborhood Park [Palomar Gateway] 5.0 Unnamed Neighborhood Park [Civic Center Vicinity] 5.0 Unnamed Neighborhood Park [Harbor View] 10.0 Unnamed Neighborhood Park [OVRP Area 6/Rios Ave] 36.4		12.9
D St. Park [Woodlawn & D] 0.67 Unnamed Plaza 3 - Courthouse [3rd & H] 1.7 Unnamed Plaza 5 [5th & H] 0.5 Unnamed Plaza 4 [Chula Vista Center] 0.5 Unnamed Plaza 7 [Woodlawn & H] 0.5 Unnamed Urban Plaza B [Broadway & F] 0.5 Woodlawn Park [Spruce Rd & Orange Dr] 0.7 Unnamed Community Park OVRP Area 4 [Beyer Wy] 13.9 Unnamed Neighborhood Park [Palomar Gateway] 5.0 Unnamed Neighborhood Park [Civic Center Vicinity] 5.0 Unnamed Neighborhood Park [Harbor View] 10.0 Unnamed Neighborhood Park [OVRP Area 6/Rios Ave] 36.4	Bayfront - Otay Park	23.9
Unnamed Plaza 3 - Courthouse [3rd & H] 1.7 Unnamed Plaza 5 [5th & H] 0.5 Unnamed Plaza 4 [Chula Vista Center] 0.5 Unnamed Plaza 7 [Woodlawn & H] 0.5 Unnamed Urban Plaza B [Broadway & F] 0.5 Woodlawn Park [Spruce Rd & Orange Dr] 0.7 Unnamed Community Park OVRP Area 4 [Beyer Wy] 13.9 Unnamed Neighborhood Park [Palomar Gateway] 5.0 Unnamed Neighborhood Park [Civic Center Vicinity] 5.0 Unnamed Neighborhood Park [Harbor View] 10.0 Unnamed Neighborhood Park [OVRP Area 6/Rios Ave] 36.4	Western Territories	85.37
Unnamed Plaza 5 [5th & H] 0.5 Unnamed Plaza 4 [Chula Vista Center] 0.5 Unnamed Plaza 7 [Woodlawn & H] 0.5 Unnamed Urban Plaza B [Broadway & F] 0.5 Woodlawn Park [Spruce Rd & Orange Dr] 0.7 Unnamed Community Park OVRP Area 4 [Beyer Wy] 13.9 Unnamed Neighborhood Park [Palomar Gateway] 5.0 Unnamed Neighborhood Park [Civic Center Vicinity] 5.0 Unnamed Neighborhood Park [Harbor View] 10.0 Unnamed Neighborhood Park [OVRP Area 6/Rios Ave] 36.4	D St. Park [Woodlawn & D]	0.67
Unnamed Plaza 4 [Chula Vista Center] 0.5 Unnamed Plaza 7 [Woodlawn & H] 0.5 Unnamed Urban Plaza B [Broadway & F] 0.5 Woodlawn Park [Spruce Rd & Orange Dr] 0.7 Unnamed Community Park OVRP Area 4 [Beyer Wy] 13.9 Unnamed Neighborhood Park [Palomar Gateway] 5.0 Unnamed Neighborhood Park [Civic Center Vicinity] 5.0 Unnamed Neighborhood Park [Harbor View] 10.0 Unnamed Neighborhood Park [OVRP Area 6/Rios Ave] 36.4	Unnamed Plaza 3 - Courthouse [3rd & H]	1.7
Unnamed Plaza 7 [Woodlawn & H] 0.5 Unnamed Urban Plaza B [Broadway & F] 0.5 Woodlawn Park [Spruce Rd & Orange Dr] 0.7 Unnamed Community Park OVRP Area 4 [Beyer Wy] 13.9 Unnamed Neighborhood Park [Palomar Gateway] 5.0 Unnamed Neighborhood Park [Civic Center Vicinity] 5.0 Unnamed Neighborhood Park [Harbor View] 10.0 Unnamed Neighborhood Park [OVRP Area 6/Rios Ave] 36.4	Unnamed Plaza 5 [5th & H]	0.5
Unnamed Urban Plaza B [Broadway & F] 0.5 Woodlawn Park [Spruce Rd & Orange Dr] 0.7 Unnamed Community Park OVRP Area 4 [Beyer Wy] 13.9 Unnamed Neighborhood Park [Palomar Gateway] 5.0 Unnamed Neighborhood Park [Civic Center Vicinity] 5.0 Unnamed Neighborhood Park [Harbor View] 10.0 Unnamed Neighborhood Park [OVRP Area 6/Rios Ave] 36.4	Unnamed Plaza 4 [Chula Vista Center]	0.5
Woodlawn Park [Spruce Rd & Orange Dr] 0.7 Unnamed Community Park OVRP Area 4 [Beyer Wy] 13.9 Unnamed Neighborhood Park [Palomar Gateway] 5.0 Unnamed Neighborhood Park [Civic Center Vicinity] 5.0 Unnamed Neighborhood Park [Harbor View] 10.0 Unnamed Neighborhood Park [OVRP Area 6/Rios Ave] 36.4	Unnamed Plaza 7 [Woodlawn & H]	0.5
Unnamed Community Park OVRP Area 4 [Beyer Wy] 13.9 Unnamed Neighborhood Park [Palomar Gateway] 5.0 Unnamed Neighborhood Park [Civic Center Vicinity] 5.0 Unnamed Neighborhood Park [Harbor View] 10.0 Unnamed Neighborhood Park [OVRP Area 6/Rios Ave] 36.4	Unnamed Urban Plaza B [Broadway & F]	0.5
Unnamed Neighborhood Park [Palomar Gateway] 5.0 Unnamed Neighborhood Park [Civic Center Vicinity] 5.0 Unnamed Neighborhood Park [Harbor View] 10.0 Unnamed Neighborhood Park [OVRP Area 6/Rios Ave] 36.4	Woodlawn Park [Spruce Rd & Orange Dr]	0.7
Unnamed Neighborhood Park [Civic Center Vicinity] 5.0 Unnamed Neighborhood Park [Harbor View] 10.0 Unnamed Neighborhood Park [OVRP Area 6/Rios Ave] 36.4	Unnamed Community Park OVRP Area 4 [Beyer Wy]	13.9
Unnamed Neighborhood Park [Harbor View] 10.0 Unnamed Neighborhood Park [OVRP Area 6/Rios Ave] 36.4	Unnamed Neighborhood Park [Palomar Gateway]	5.0
Unnamed Neighborhood Park [OVRP Area 6/Rios Ave] 36.4	Unnamed Neighborhood Park [Civic Center Vicinity]	5.0
•	Unnamed Neighborhood Park [Harbor View]	10.0
Unnamed Neighborhood Park [Oxford Town] 5.0	Unnamed Neighborhood Park [OVRP Area 6/Rios Ave]	36.4
TOTAL Planted Bublic Book Assessed		5.0

TOTAL Planned Public Park Acreage

332.92

Planned Special Purpose Park Acreage

Chula Vista Elite Athlete Training Center	
TOTAL Planned Special Purpose Park Acreage	30.00

TOTAL Planned Public and Special Purpose Park Acreage

362,92

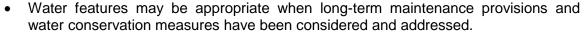
OVRP = Otay Valley Regional Park

NOTES

- a. Acreage represents the net additional acreage provided in the Bayfront Master Plan. Some parks include reconfiguration of Bayfront, Marina View, and Bay Blvd Parks.
- b. The "Village 4 Park" is an aggregation of P-4 in Village 2, the 6.6 acres dedicated for P-2 in Village 3, a remaining 11.2 acres for P-2 in Village 3, and 16.6 acres in Village 8 West that have not been dedicated.
- c. Park areas shown are gross acreage per the Specific Plans and are subject to change. Land has not yet been dedicated.

<u>Policy 1.12</u> The following criteria apply to the City's evaluation, selection and acceptance of land and expansion of parkland for future Community Parks.

- A net-useable area of 30 acres or more, which is designed to serve more than one neighborhood. The minimum acreage for future community parks, that already have an approved GDP/SPA or are in the western part of the City, may be waived if the City determines that existing land use constraints prevent development of a 30-acre park.
- The field areas provided shall be designed so they can be scheduled for competition games and practice games but also for non-programmed use. In addition, community parks include facilities that are also found in neighborhood parks, such as picnic facilities, informal fields, and children's play areas.
- Community park sites shall provide rough graded useable area, to a maximum gradient of two percent, and configured to accommodate the facility requirements of the specific park site as approved by the City.
- Average slope of the site will not exceed five percent.
- Slopes greater than 4:1 (25%) are ineligible for park credit.
- Soils, soil stability, drainage, and location of land in the subdivision will be suitable for the development of a park site.
- Community Park sites are to include a pad area for a community center/gymnasium, pool, or related recreational facility.
- Community Park sites are to be located within a 1-2 mile radius of the neighborhoods they are intended to serve and adjacent to a major collector street with access to public transportation.
- Community Park sites are to have a direct connection to the Citywide trail, open space, and greenbelt network.
- Areas with easements, encumbrances, deed restrictions, or other restrictions to park facility development are ineligible for park credit and shall be removed prior to providing the City with an irrevocable offer of dedication for the park site.
- Greenbelts, adjoining school land, streets, permanent storm drain or utility easements that impede park function or
 - design, non-park site related monument signage or other non-park related improvements, required of the development project within the confines of the park, are excluded from receiving park credit.



• Other criteria may be considered on a case-by-case basis.

Rationale: The criteria listed above clarify the land attributes that are considered eligible and ineligible for developers to receive park credit by the City. The objective of this clarification is to maximize the useable acreage of park space efficiently so that the recreation needs of the City are met.

Historically, the presence of easements, underground utilities and the like impacted park sites. Impacts include the need to adjust the locations of park facilities and features

3-9



during the development of the park's site - specific master plan, which can result in increased design cost and place more limits on superior functional park design. Once developed, a park that contains easements, encumbrances, and underground utilities often experiences ongoing service interruptions due to periodic or scheduled maintenance of underground utilities. Heavy vehicles and associated equipment use in the maintenance of underground utilities can result in premature wear and tear of park facilities resulting in increased cost to park maintenance. Although rare, aging underground facilities that require replacement due to failure or extreme wear have the potential to cause long-term service interruptions to park sites and result in unanticipated capital cost in the event park facilities are damaged due to underground utility failures.

Action Item: Evaluate proposed community public parks' conformance to Policy 1.12.

<u>Policy 1.13</u> Primary facilities and support facilities to be located in future Community Parks include those listed below. Support Features are recommended elements to be incorporated in future Community Parks.

Primary Facilities:

Athletic field(s) w/ lighting Hard Court(s) w/ lighting Picnic Shelters

Picnic Tables

Play Area with play equipment

Restrooms

Maintenance and Recreation Storage Area Building

Community Center Building with multi-purpose rooms, craft rooms, game

rooms, dance rooms and at least two recreation components from the following:

Gymnasium, Aquatic facility, Rental Annex, or Fitness Center.

Open Lawn Areas

Support Facilities:

Paved Walkways w/lighting

Parking Areas (minimum of 50 spaces) w/ lighting

Decomposed Granite (DG) walkways/jogging paths

Fitness equipment/stations

Trailheads, signage and other trail supporting facilities

Interpretive/educational signage

Support Features:

Public Art

Seating Walls

Decorative Paving

Action Item: Evaluate proposed community public parks' conformance to Policy 1.13.

Policy 1.14 The following criteria apply to the City's evaluation, selection and acceptance of land and expansion of parkland for future Neighborhood Parks.

- A five-acre (net-useable area) to fifteen acre (net-useable area) sized park that primarily provides for the daily recreation needs of residents within walking distance (approximately 1/2 to 3/4 mile) of the park.
- Neighborhood park sites shall provide rough-graded useable area to a maximum gradient of two percent, and configured to accommodate the facility requirements of the specific park site as approved by the City.
- Average slope of the site shall not exceed five percent.
- Slope areas, within park boundaries, greater than 4:1 (25%) are ineligible for park credit.
- Soils, soil stability, drainage, and location of land in the subdivision shall be suitable for the development of a park site.
- Neighborhood Park sites are to be connected to the pedestrian circulation routes (including trails when feasible) and open spaces within their community and adjacent communities, to ensure accessibility to the residents of the neighborhoods they serve.
- The field areas provided shall be designed so they can be scheduled for informal use, and practice games. Where possible a neighborhood park site should adjoin an elementary school.
- Areas with easements, encumbrances, deed restrictions, or other restrictions to park facility development are ineligible for park credit.
- Greenbelts, adjoining school land, streets, permanent storm drain or utility easements that impede park function or design, non-park site related monument signage or other non-park related improvements, required of the development project within the confines of the park, are excluded from receiving park credit.
- Water features may be appropriate when long-term maintenance provisions and water conservation measures have been considered and addressed.
- Site location will allow for lighting of sports facilities, other than fields, with no adverse effect on surrounding neighborhoods.
- Other criteria may be considered on a case-by-case basis.

Rationale: The criteria listed above clarify in more detail the land attributes that are considered when determining whether developer is eligible for park credit by the City. The criteria expand on the existing criteria for acceptance of parkland already included in the CVMC 17.10. The objective of this clarification is to maximize the useable acreage for park facilities and to use the City's allocation of park space efficiently.

Action Item: Evaluate proposed neighborhood public parks' conformance to Policy 1.14.

<u>Policy 1.15</u> Primary facilities and support facilities to be in future Neighborhood Parks are listed below. Support Features are recommended elements to be incorporated in future Neighborhood Parks.

Primary Facilities:

Athletic field(s)

Picnic Shelters

Hard Court(s)

Picnic Tables

Play Area w/play equipment

Restrooms

Open Lawn Areas

Support Facilities:

Paved Walkways w/ lighting

Maintenance and Storage Building

DG walkways/jogging paths

Parking Lot (minimum 25 spaces) w/ lighting

Fitness equipment/stations

Trailheads, signage and other trail supporting facilities

Interpretive/educational signage

Support Features:

Public Art

Seating Walls

Decorative Paving

Action Item: Evaluate proposed neighborhood public parks' conformance to Policy 1.15.

<u>Policy 1.16</u> Neighborhood Parks may be sited adjacent to elementary schools where feasible.

Action Item: Evaluate proposed neighborhood public parks' conformance to Policy 1.16.

<u>Policy 1.17</u> The City will consider, as determined by the individual park design process for community and neighborhood parks and facility priorities, the incorporation of as many other recreation facilities as realistically possible. Some examples include:

Other Facilities:

Amphitheater/Performance Space

Bike Tracks/Parks

Rock Climbing

Climbing Wall

Speed Soccer

Speed Soccer

Skate Elements

Parking Areas for Neighborhood Parks

Multi-use Pathways

Dog Parks

Water Playground

Public Art

Action Item: Evaluate proposed community and neighborhood public parks' conformance to Policy 1.17.

Policy 1.18 The following criteria apply to the City's evaluation, selection and acceptance of land and expansion of parkland for future Mini-parks. Mini-parks eligible

for public park credit shall be consistent with the design criteria contained herein and be included in a new planned community's park agreement. If given public park credit, Miniparks shall not also receive community purpose facility (CPF) credit and vice versa.

- A net one-acre to four-acre sized park that primarily provides for the daily recreation needs of a small number of homes within walking distance (approximately 1/4 mile) of the park. Any open turf areas provided shall be of a flexible design so they can be utilized for informal and formal use.
- Shall provide rough-graded useable area to a maximum gradient of two percent, and configured to accommodate the facility requirements of the specific park site as approved by the City.
- Average slope of the site shall not exceed five percent.
- Slope areas, within park boundaries, greater than 4:1 (25%) are ineligible for park credit.
- Soils, soil stability, drainage, and location of land shall be suitable for the development of a park site.
- Shall be connected to the pedestrian circulation routes and open spaces within their community and adjacent communities to ensure accessibility to the residents of the neighborhoods they serve.
- Areas with easements, encumbrances, deed restrictions, or other restrictions to park facility development are ineligible for park credit.
- Greenbelts, adjoining school land, streets, permanent storm drain or utility easements that impede park function or design, non-park site related monument signage or other non-park related improvements, required of the development project within the confines of the park, are excluded from receiving park credit.
- Water features may be appropriate when long-term maintenance provisions and water conservation measures have been considered and addressed.
- Site location will allow for lighting with no adverse effect on surrounding neighborhoods.
- Other criteria may be considered on a case-by-case basis.

Action Item: Evaluate proposed public urban parks' conformance to Policy 1.18.

Policy 1.19 Primary facilities and support facilities to be located in future Mini-parks are listed below. Support Features are recommended elements to be incorporated in future Urban Parks.

Primary Facilities
Tot Lot / Play Area
Hard Court(s)
Picnic Facilities
Open Lawn Area

Support Facilities
Paved Walkways w/ lighting
Off-leash Dog Area
Seating Area

Rationale: Mini-parks provide an opportunity to deliver needs assessment-defined park facilities in proximity to new infill housing within existing development areas, such as western Chula Vista, where parkland opportunities are limited as well as in new planned communities in eastern Chula Vista where large variations in existing gradient or landforms warrant smaller park sizes and where General Plan and/or Otay Ranch General Development Plan policies support this park type for a project area.

Action Item: Evaluate proposed public Mini-parks' conformance to Policy 1.19.

<u>Policy 1.20</u> The following criteria apply to the City's evaluation, selection and acceptance of land and expansion of parkland for future Urban Parks.

- Net-useable area from 20,000 square-foot to four-acre sized park. Urban Park
 primarily provides for the daily recreation needs of residents within walking distance
 (approximately 1/4 to 1/2 mile) of the park. Any open turf areas provided shall be of
 a flexible design so they can be utilized for informal and formal use.
- Urban park sites shall provide rough-graded useable area to a maximum gradient of two percent, and configured to accommodate the facility requirements of the specific park site as approved by the City.
- Average slope of the site shall not exceed five percent.
- Slope areas, within park boundaries, greater than 4:1 (25%) are ineligible for park credit.
- Soils, soil stability, drainage, and location of land shall be suitable for the development of a park site.
- Urban Park sites are to be connected to the pedestrian circulation routes and open spaces within their community and adjacent communities to ensure accessibility to the residents of the neighborhoods they serve.
- Areas with easements, encumbrances, deed restrictions, or other restrictions to park facility development are ineligible for park credit.
- Greenbelts, adjoining school land, streets, permanent storm drain or utility easements that impede park function or design, non-park site related monument signage or other non-park related improvements, required of the development project within the confines of the park, are excluded from receiving park credit.
- Water features may be appropriate when long-term maintenance provisions and water conservation measures have been considered and addressed.
- Site location will allow for lighting with no adverse effect on surrounding neighborhoods.
- Other criteria may be considered on a case-by-case basis.

Action Item: Evaluate proposed public urban parks' conformance to Policy 1.20.

<u>Policy 1.21</u> Primary facilities and support facilities to be located in future Urban Parks are listed below. Support Features are recommended elements to be incorporated in future Urban Parks.

Urban Parks shall contain at least the following "minimum components" based on a minimum site size of 20,000 square feet. "Minimum components" includes two of the following primary facilities (which may include two of the same), at least two of the

following support facilities (not including two of the same), and at least <u>one</u> of the following support features. A "Primary Facility" may be substituted for a required "Support Facility". Urban parks larger than 20,000 square feet shall contain more than the minimum components with final selection of components being subject to the approval of the City.

Primary Facilities:

Hard Court (basketball, volleyball, tennis, skateboard, bike and other)

Play Area w/play equipment

Open Lawn Area (Minimum of 6,000 Square Feet)

Support Facilities:

Open Lawn Area (Minimum of 4,000 Square Feet)

Off-leash Dog Area

Seating Area

Picnic Tables

Picnic Shelter

Band Shell

Pergola

Community Garden

Support Feature:

Public Art

Water Feature (when long-term maintenance provisions have been considered and addressed)

Kiosk

Community Garden

Seating Walls

Decorative Paving

Rationale: Urban parks provide an opportunity to deliver needs assessment-defined park facilities in proximity to new infill housing within existing development areas, such as northwest and southwest Chula Vista, where parkland opportunities are limited. Challenges in land availability within existing development areas not experienced in green-field development areas such as east Chula Vista warrant the use of urban parks in west Chula Vista. In east Chula Vista, urban parks may be appropriate when General Plan and/or Otay Ranch General Development Plan policies support an urban character for a project area. The requirement to provide specific types of primary and support facilities, and support features in urban parks, will ensure that definable park and recreation needs are being met in urban parks sites.

Action Item: Evaluate proposed public urban parks' conformance to Policy 1.21.

<u>Policy 1.22</u> Promote and facilitate the integration of public art in Chula Vista parks consistent with City policy.

Action Item: Identify locations for public art within public park sites during the preparation of individual park master plans.

Action Item: Establish guidelines for the integration of public art in public spaces

Action Item: Develop long-term guidelines for each artwork to establish maintenance practices that do not require artist approval.

<u>Policy 1.23</u> Park design shall support the principles of Crime Prevention Through Environmental Design (CPTED)

Action Item: City to evaluate future park design proposals with consideration of CPTED principles.

Policy 1.24 Develop (a) Landmark Park(s) in Chula Vista that considers the following general criteria:

- Incorporate design features that acknowledge and honor the City's historic presence in the region;
- Consider and enhance views into and from the park;
- Integrate public art and cultural features and elements in the park's design that are emblematic of Chula Vista's accomplishments and leadership in ingenuity, industry, innovation and instruction; and
- Create (a) park(s) that will serve as a model for environmental sustainable design and operation.

Rationale/Background: Consistent with the vision identified in the General Plan, Policy 1.24 has been included in the Master Plan to provide for the evaluation, design and development of (a) landmark park(s) in the City. Many communities across the country have developed iconic multi-event public gathering spaces that rise to the level of being show places of unique and memorable character. Sometimes a park may be of landmark caliber due to its geographic or chronological place in a city's history. For instance, a special event had occurred on a site in the past, or the site was developed at a notable time in a city's history. An example of this would be San Diego's historic Balboa Park. In another example, a park may be of a landmark caliber due its prominent size, unique function, location, and/or design. Examples of this would be Chicago's Millennium Park, and Orange County's Great Park. These park examples represent newer creations that pay homage to a city's history, yet in an updated "great placemaking" context.

Chula Vista landmark parks would be designed to provide a strong sense of place where people could meet and greet and where they would feel a strong sense of attachment to the community. As conceptually imagined in the City's General Plan, landmark parks in Chula Vista would be iconic City places of unique design and may possibly include museums, a cultural arts center, gardens, significant gathering spaces and performance areas along with traditional recreational features.



The General Plan identifies four potential landmark park sites, namely the Bayfront, central west Chula Vista, Rohr Park, and Otay Ranch. Staff will seek opportunities to

incorporate Landmark Park elements and design quality into planned parks in one or more future parks in these four geographic sites.

60-acre Rohr Park has the potential to meet the characteristics of a Landmark Park as it is located off major collector roads and is immediately adjacent to another 133.5 acres of City-owned parkland, the Chula Vista Municipal Golf Course. Considering golf is a sport that seems to be declining in popularity nation-wide, and the City is barely breaking even with its operation, these parks could be combined to form a total of almost 200 acres of public land that could accommodate the vision described in the General Plan.

A preliminary review finds that Rohr Park already contains some ball fields, playgrounds, picnic shelters, an equestrian riding area, some cultural facilities (Bonita library, community room and museum), and a historic resource (Rohr Manor). An expanded Rohr Park to improve on these facilities by including some or all of the golf course could develop the site into a Landmark Park.

While the attributes of a combined Rohr Park with the golf course is appealing as a Landmark Park, a further detailed analysis is necessary for this site as well as the other three potential sites identified in the General Plan (Bayfront, West Chula Vista, and Otay Ranch) (Figure 3-1) to determine the ultimate location of (a) Landmark Park(s). Realization of a project like this would require that a bond (or some other) measure be passed by the voters at some time in the future. Formation of a conservancy to assist in funding of ongoing maintenance of the Landmark Park would probably also be necessary.

Action Item: Facilitate acquisition and funding for (a) Landmark Park(s) in Chula Vista.

Action Item: Prepare a feasibility study of the various potential sites to determine the most suitable location of (a) Landmark Park(s).

Policy 1.25 Continue to support the development of Special Purpose Parks as a part of the overall citywide park system.

Action Item: Evaluate proposed special purpose parks' conformance to its definition in CVMC 17.10.

<u>Policy 1.26</u> In support of the Healthy Chula Vista Initiative, the City will continue to develop, maintain and implement public park sites and recreation programs that support healthy lifestyles.

Action Item: Develop and implement recreation programs that support healthy life styles.

Action Item: Continue to develop and maintain public park sites that provide opportunities for regular physical activity as a means for maintaining healthy body and enhancing psychological well-being.

Action Item: Collaborate with recreational service providers in providing a diverse range of recreational programming opportunities for the community to support

healthy lifestyles, to the extent possible, in a manner that benefits all segments of the community.

Action Item: Evaluate updates to the Community Garden Policy No. 2010-043 to allow community garden uses in city parks.

<u>Policy 1.27</u> Continue to support opportunities for the integration of universally accessible designed playgrounds into the City's park system in compliance with Titles II and III of the ADA.

Action Item: Evaluate proposed parks' playground/tot lot features for conformance to Policy 1.16 and ASTM F1487, F1292, F1951 and the U.S. CPSC Public Playground Safety Handbook, as may be amended.

<u>Policy 1.28</u> Encourage opportunities for the temporary closures of streets to automobile traffic for the benefit of creating temporary public spaces for pedestrian use expanding the public realm.

Action Item: Support community events that call for the temporary closure of streets to automobile traffic, allowing pedestrian uses such as, but not limited to, farmers markets, art shows, dancing, bicycling, playing and socializing.

Policy 1.29 Explore the development of bike skills facilities including single track trails and bike skills parks to accommodate the growing popularity of mountain biking.

Action Item: Form a working group and meet with members of the mountain bike community to learn more about their desires/needs.

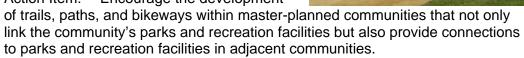
Action Item: Identify potential locations for bike skills parks and trails distributed around the city.

Action Item: Provide connections from the city's neighborhoods to these facilities and regional facilities to enhance access by way of bike routes and trails.

<u>Policy 1.30</u> Enhance access to the parks and recreation system by continuing to grow the citywide network of open space, trails, paths, and bikeways linking park and recreation facility locations.

Action Item: Develop a comprehensive trails master plan that identifies existing & planned facilities citywide.

Action Item: Encourage the development



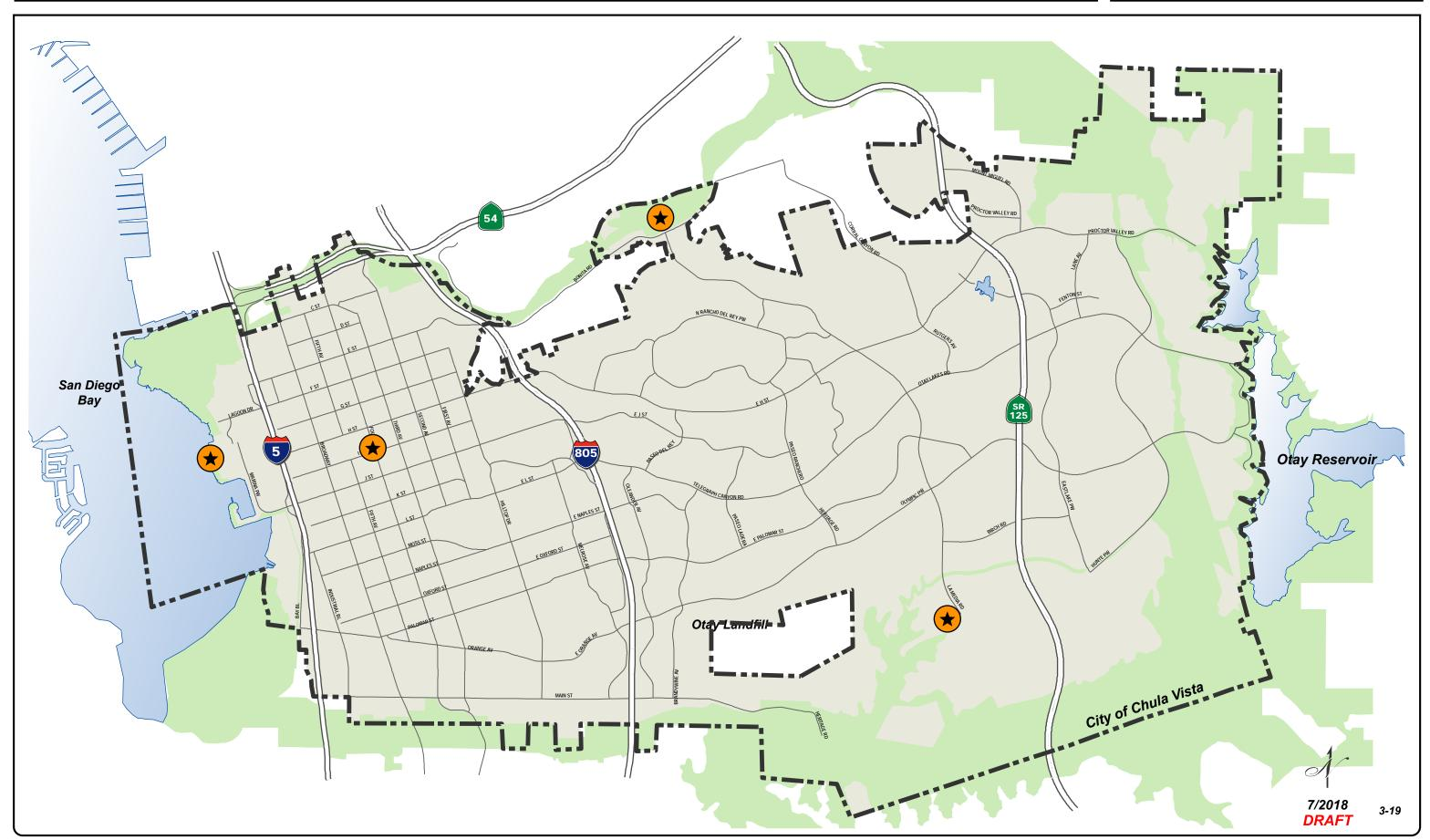
Action Item: Pursue opportunities within the public right-of-way to develop trails, paths, and bikeways especially in underserved areas.






Potential Landmark Park Locations

Figure 3-1





GOAL #2 - Priorities for Allocation of Resources

Establish priorities for allocation of existing and future public parkland resources that balance public priorities and needs with quality of parks and facilities.

<u>Policy 2.1</u> Provide for the maximum sustainable number of planned recreational activities, within available public parkland, without diminishing the quality of the overall park experience.

Action Item: Maintain an inventory of existing, planned, and needed park acreage and recreational facilities to meet citywide parks and recreational facility inventory goals.

Action Item: Analyze constrained parkland for innovative and new programming strategies.

Action Item: Consider non-traditional ways to meet park and recreation facility demand for new development as appropriate such as siting facilities above subterranean parking, conducting programs and recreational activities in a variety of locations, and expansion of parkland to park adjacent properties and right-of-ways.

<u>Policy 2.2</u> Utilize Table 4-3, "Recreation Facilities in Public Parks" as the goal for the distribution of recreational facilities in public parks.

Action Item: Evaluate proposed parks' conformance to Policy 2.2.

<u>Policy 2.3</u> Design parks with field space to provide ample room for each programmed facility as described in the Master Plan without the need for sharing said field space with multiple sport activities.

Action Item: Evaluate proposed parks' conformance to Policy 2.3.

<u>Policy 2.4</u> Provide fair and equitable access to recreation fields and programs for all residents.

Rationale: The City's recreational programs ensure program availability at sport fields, gymnasiums and other recreational facilities for both youth and adult leagues and other recreational programs throughout the City's park system. The goal is to ensure that all Chula Vista residents have fair and equitable access, including gender equity, to all citywide facilities and programs. In the provision of fair and equitable access to City facilities it is the City's desire to provide non-programmed access to the public, particularly for fields.



Action Item: Periodically evaluate access to both youth and adult programs at City recreational facilities. Ensure that City operated programs have priority access to all City recreation facilities.

<u>Policy 2.5</u> Evaluate opportunities for special purpose facilities on a case-by-case basis. The City may grant park credit to special purpose facilities when it can be demonstrated that it meets a new development need.

Rationale: Lands could become available for use for a specialized facility versus a variety of recreational facilities due to its limited size or use restrictions (i.e. a BMX or skate park, nature park, model airplane facility, etc.)

Action Item: Evaluate proposed parks' conformance to Policy 2.5 as consideration for a special purpose facility.

GOAL #3 – Implementation Program

Provide a program for implementation of the City's Goals and Policies contained herein to ensure the continued development of a comprehensive parks and recreation system providing citywide resources for recreation services and programs that meet the needs of its citizens.

<u>Policy 3.2</u> Require that all public parks be developed in accordance with the goals and policies contained in the Master Plan.

Action Item: City staff will continue to evaluate public park proposals based on the Master Plan, CVMC 17.10, and other related City policy and standards documents.

<u>Policy 3.3</u> Pursue joint use agreements with other agencies and organizations that will improve and expand the City's ability to provide recreational facilities and programs for

the community (e.g., school districts, the Chula Vista Elite Athlete Training Center, Southwestern College, etc).

Action Item: Consult with public agencies, utility companies, and City staff to identify potential recreational opportunities, establish agreement criteria, and develop agreements for public use. Recommendations would be provided to the Parks and Recreation Commission outlining results of collaboration.



<u>Policy 3.4</u> Plan recreation facilities to enhance revenue generation through creative programming as a way to offset general fund facility maintenance and operating costs. The City will continue to include no-fee services as part of the total recreation offerings at all public park sites.

Action Item: Continue to evaluate the City's recreation programs to ensure there is a mix of fee based and no-fee programs.

Action Item: Continue to review scholarship program opportunities for fee-based programs to ensure accessibility for all.

<u>Policy 3.5</u> Conduct public forums to encourage citizen involvement in the development of recreational services.

Action Item: Request, periodically, that the Parks & Recreation Commission solicits opinions from the community.

Action Item: Maintain the non-profit, Friends of Chula Vista Parks & Recreation as a means of emphasizing community awareness of parks while promoting recreational projects and programs.

Policy 3.6 Develop a process for modification of existing parks when recommended by a member(s) of the community or Staff.

<u>Action Item:</u> Staff will review proposed improvements to existing parks for conformance with the park's master plan, however, if said park master plan is 15 years old or older, the master plan could be revisited to consider additional facilities not previously contemplated.

<u>Policy 3.7</u> Consistent with the City practice of implementing environmental sustainability initiatives, practices, and policies; park and recreational facility development shall continue to implement environmental sustainability protocols in the realm of park design, construction, maintenance and operations.

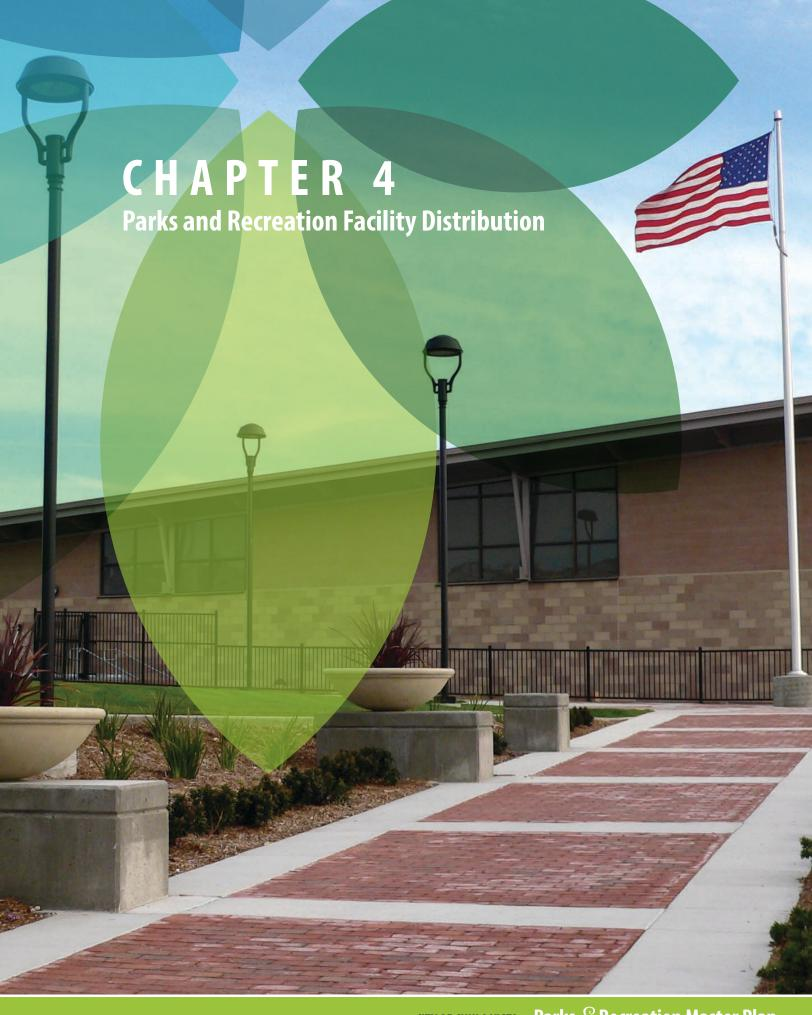
Rationale: Implementation of Green Building Practices and other environmental sustainability protocols in the design, construction, maintenance and operation of park and recreation facilities can help to reduce the consumption of resources, create a more comfortable and livable environment and provide significant savings in maintenance costs.


A number of implementation strategies can be employed to make a park more environmentally sustainable.

Action Item: Continue to implement City policy and code requirements pertaining to environmental sustainability practices and protocols including, but not limited to landscape water conservation, green building, shade tree policies, cool paving, cool roof, storm water management, water quality, resource conservation, and recycling.

SUMMARY

When these goals and policies are translated into actions, the Chula Vista Parks and Recreation system will meet its intended mission: *To enrich our community through recreational opportunities and services*.





CHAPTER 4 PARKS AND RECREATION FACILITY DISTRIBUTION

INTRODUCTION

The Parks and Recreation Facility Distribution section identifies in both tabular and graphic form the distribution of recreation facilities through the year 2030 (buildout). The distribution of recreation facilities needed to meet current demand is identified in Table 4-1 – Recreation Facility Demand (2018). Figure 4 – Public Park and Recreation System 2030 (Page 4-11), projects what the Chula Vista Parks System could look like at buildout, if all proposed facilities are realized. A full list of parks is provided along with park acreage and primary and support facilities at the end of this chapter.

Facilities needed to meet current (2018) and future (2030) demand have been distributed using the number and type of recreation facilities identified in Chapter 2 as a total distribution goal. Factors influencing facility distribution include park type (community, neighborhood, mini-, urban, or town square), park size (total acreage available), park site configuration, park location (proximity to neighborhood served and adjacency to other parks), and in the case of existing sites, consideration has been given for existing park facilities. Facility assignment also takes into account the established goals and policies contained in Chapter 3.



If needed, additional parkland resources capable of accommodating additional demanded recreation facilities include: existing park sites with space to accommodate additional facilities; new parkland acquired through developer obligations or expense of Parkland Acquisition funds; use of public utility agency lands; and existing quasi-public school sites. Future school sites are considered in the context of future demand.

However, it is anticipated that with the passage of time, demand for recreation facilities will evolve slightly due to anticipated demographic shifts. For instance, the demand ratio for youth soccer is anticipated to decrease slightly as 2030 nears. Conversely, the demand for dog parks is expected to increase slightly between 2018 and 2030. The evaluation of the 2018 park inventory and current and future facility demand ratios represents snapshots in time with the intent to guide planning and management of existing and future parks.

A. Parks and Recreation Facility Distribution – Current Demand (2018)

Based on an estimated January 2018 population of 270,596 persons, 1 812 acres of parkland would be required to meet the three acres per 1,000 persons threshold standard. Current inventory of parkland is 875 acres. This includes developed publicly owned and maintained

4-1 Chapter 4

¹ City of Chula Vista

parks and recreation facilities, developed privately owned and maintained parks (having received park credit), and undeveloped dedicated parkland (Refer to Table ES-2 and Table 3-1).

As identified in Appendix A, Table A-3, and summarized in Table 4-1 Recreation Facility Demand (2018) below, while the majority of current demand is being met using both public parkland and quasi-public land (primarily schools), up to 79.6 acres of additional parkland would be required to accommodate remaining recreation facility demand. Accounting for the 156.6 acres of existing undeveloped parkland that has been dedicated to the City (Refer to Table 3-1), the City holds sufficient parkland to accommodate the additional acreage needed to meet current demands with and excess of 77 acres, and would meet the demand once such parkland is developed. Facility demands currently not being met include practice baseball fields, tot lots, swimming pools, picnic areas, tennis courts, and dog parks. Where feasible, these facilities will be prioritized when designing future parks.

	Rec	Tab reation Faci	ole 4-1 lity Demand	(2018)	
Activity		City Facility Need (Need - QP)	Minimum Acreage Required Per Facility	Acreage Multiplier	Total City Acreage Needed
Baseball	Organized Youth Practice/Informal	1 20	1.2 1.2	1.5 1.5	1.8 36.0
Soccer	Organized Adult Practice/Informal	1 2	2.1 2.1	1.5 1.5	3.2 6.3
Tot Lots/Playground		8	0.15	1.5	1.8
Swimming	g (Public Pool) Recreation	15	0.11	4	6.4
Tennis		32	0.2	1.5	9.5
Open Green Space		8	1	1	8.3
Indoor As	sembly Space	0.82	1	4	3.26

B. Parks and Recreation Facility Distribution – Future Demand (2030)

Based on a projected January 2030 population of 340,215 persons,² 1,020.65 acres of parkland would be required to meet the three acres per 1,000 persons threshold standard. Adding 362.9 planned public park acres to the current inventory of 875 acres results in a total buildout park acreage of 1,237 acres (Refer to Table ES-2, Table 3-1, and Table 3-2), not accounting for planned future Special Purpose Facilities.

Table 4-3 Recreation Facilities in Public Parks is intended to assist the planning of future park sites by establishing the palette of facilities to be located in each future development obligated park. The table identifies future park sites and the most desired recreation facilities scheme to be placed in a park site. Ultimate field type and quantity in a park may vary due to

4-2

_

² City of Chula Vista

transfer/exchange of fields between other park sites. Each future park listed in the table represents either a site with *defined* configuration and topography or *undefined* configuration and topography. Park sites that have been identified on a tentative map or on a final map represent *defined* park sites. *Defined* park sites that are characterized by odd shaped lots or severe topographic constraints can present facility assignment challenges and may preclude the siting of certain types of recreation facilities. When the palette of recreation facilities can be identified prior to establishing site configuration and topography a more efficient use of parkland can generally be achieved. *Undefined* sites can generally be configured to accommodate the proposed palette of facilities.

Based on the conclusions contained in Chapter 2, the land area required to accommodate the complete list of needed facilities is less than the total amount of parkland obligation associated with planned future development. Approximately 269.5 acres (Table A-4) are required to accommodate all the future needed recreation facilities (inclusive of the current shortfall of 79.6 acres in 2018). The planned acreage of 362.9 acres plus the undeveloped 156.6 acres dedicated to the City allows for an excess of 206.2 acres beyond the needed acreage needed to accommodate demanded facilities. Additional acreage may also be required to support additional facilities due to insufficient park parcel size, parcel configuration, facility distribution throughout the City, or other compatibility issues. For example, the ability to provide large venues for tournament play can be challenging, although the planned community park in Otay Ranch Village 4 and/or potential development of the Heritage Road active recreation site (OVRP Active Recreation Area 10), a privately-owned 96.7 acre parcel south of the Otay River, could be candidates for tournament venues as part of their development. Further analysis is recommended.

If needed, recreation accommodating land, other than developer obligated public parks, may be available and includes land acquired by the City for public park purposes, future school sites (see Figure 3), community purpose facility sites, and potentially, utility and water agency owned lands. Since the City has limited control of recreation facilities located on quasi-public parkland sites, the palette of facilities is undefined. Furthermore, existing and future inventories of quasi-public recreational facilities are calculated at a 50 percent reduction to address reduced availability. Assignment of facilities to non-public park sites includes consideration of the existing practice of quasi-public sites meeting demand. As discussed in Chapter 2, Parks and Recreation Facility Needs, quasi-public sites are currently providing for a percentage of the demand associated with sport field practice and informal play.



To maintain a balance, an equitable approach has been taken in the assigning of facilities, in terms of the numeric goal for each type of recreation facility. For instance, 100 percent of the defined "organized youth" and "organized adult" demand has been met for softball. Future demand for baseball may need to be met on quasi-public park sites and / or multipurpose ballfields in public parks. Tot lots/playgrounds are another example of existing patterns of use influencing future facility assignment. Currently, and in the future, public park sites and quasi-public sites will contribute to meeting the demand for tot lots/playgrounds.

4-3 Chapter 4

Table 4-2 Future Recreation Facilities & Public Parks

No.	Park Name	Park Type	Acres
Pub	olic Parks - Publicly Maintained		
83	Active Recreation Area 11	SP	22.60
	Bayfront - Otay Park	SP	23.89
	Bayfront - Signature Park	SP	18.16
	Chula Vista Elite Athlete Training Center	SP	30.00
87	Civic Park ~	NP	2.16
88	D St. Park	UP	0.81
89	Escaya Park	NP	7.50
90	Harbor Park Expansion	SP	12.94
91	Marina View Park Expansion	SP	2.22
92	Millenia Park ~	NP	4.79
93	Montecito Park	NP	7.55
94	Orion Park ~	NP	2.01
95	Strata Park ~	NP	2.57
96	Town Square Park ~	NP	3.03
97		SP	30.20
98		SP	14.50
99	Unnamed Community Park in Village 4	CP	74.80
100	Unnamed Community Park - Lower Sweetwater	CP	20.00
	Unnamed Community Park - OVRP Area 4/Beyer Way	CP	13.90
	Unnamed Community Park - OVRP8 East/OVRP Area 11	CP	38.00
103		CP	35.00
104	Unnamed Mini Park (GG) - OR Village 9	MP	1.60
105		MP	1.30
106	Unnamed Mini Park (II) - OR Village 9	MP	3.30
	Unnamed Neighborhood Park - OR Village 2, P-2	NP	7.10
	Unnamed Neighborhood Park - OR Village 2, P-5	NP	5.10
	Unnamed Neighborhood Park - OR Village 2, P-6	NP	3.00
	Unnamed Neighborhood Park - Harbor View	NP	10.00
	Unnamed Neighborhood Park - Palomar Gateway	NP	5.00
112		NP	36.40
113		NP	5.00
114	Unnamed Neighborhood Park - OR Village 10	NP	6.60
115	Unnamed Neighborhood Park (Civic Center Vicinity)	NP	5.00
116	Unnamed Neighborhood Park (L) - OR Village 9	NP	13.40
117	Unnamed Neighborhood Park (Lot G) - OR Village 8 West	TS	3.00
	Unnamed Neighborhood Park (Lot T) - OR Village 8 West	NP	7.50
119		NP	6.80
	Unnamed Neighborhood Park ~ - PA12/FC-2	NP	4.69
121	Unnamed Plaza 3 - Courthouse, H & Third Avenue	UP	1.70
122	Unnamed Plaza 4 - H Street, South of Scripps Hospital	UP	0.50
123	Unnamed Plaza 5 - H Street & 5th Avenue	UP	0.50
124	Unnamed Plaza 7 - H Street & Woodlawn	UP	0.50
125	Unnamed Plaza 8 - Broadway & F Street	UP	0.50
126	Unnamed Town Square Park - OR Village 2, P-1	TS	1.40
127	Unnamed Town Square Park - OR Village 9, (C)	TS	2.80
128	Unnamed Town Square Park - OR Village 9, (I)	TS	0.60
129		UP	2.75
130	Woodlawn Park - 194 Orange Drive & Spruce Road	MP	0.70
	PAD Parkland Acquisition Funds		16.24
D	rk Tupo	Total	519.47

Dar	レコ	Γ\ /r	20
Parl	N	y,	JE

Park Type
CP = Community Park
NP = Neighborhood Park
SP = Special Purpose Park
UP = Urban Park
MP = Mini Park
TS = Town Square

NOTES: Acres were determined by land dedication requirements for parkland based upon anticipate population growth residential construction

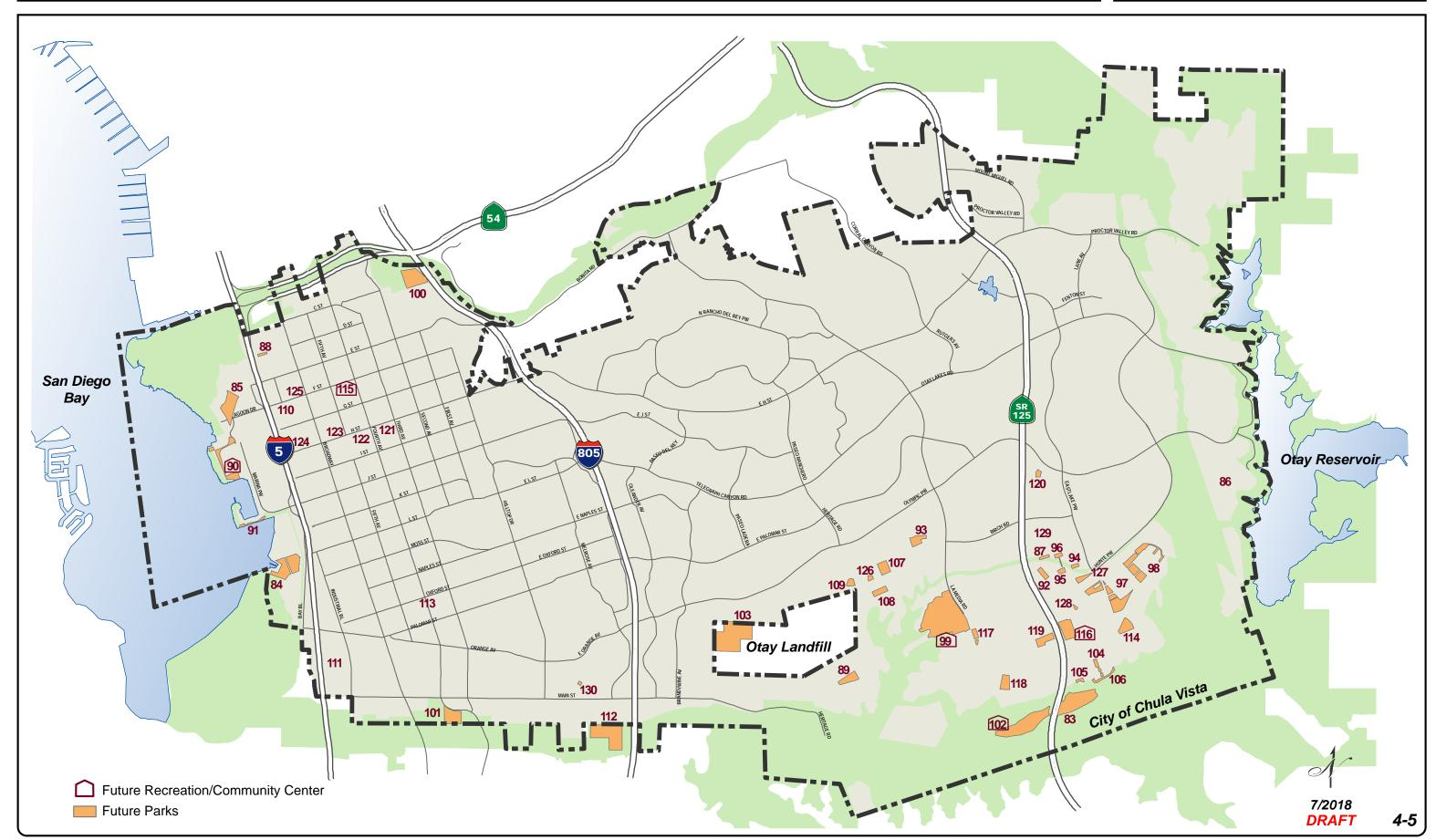
~ Agreement allowed for parkland acreage credit to be given for additional investment in park amenities in the subdivision's dedicated park land. The value of said investment is equivalent to the amount of in-lieu fees that would be paid to the City.






Future Public Park & Recreation Facilities

Figure 4-1

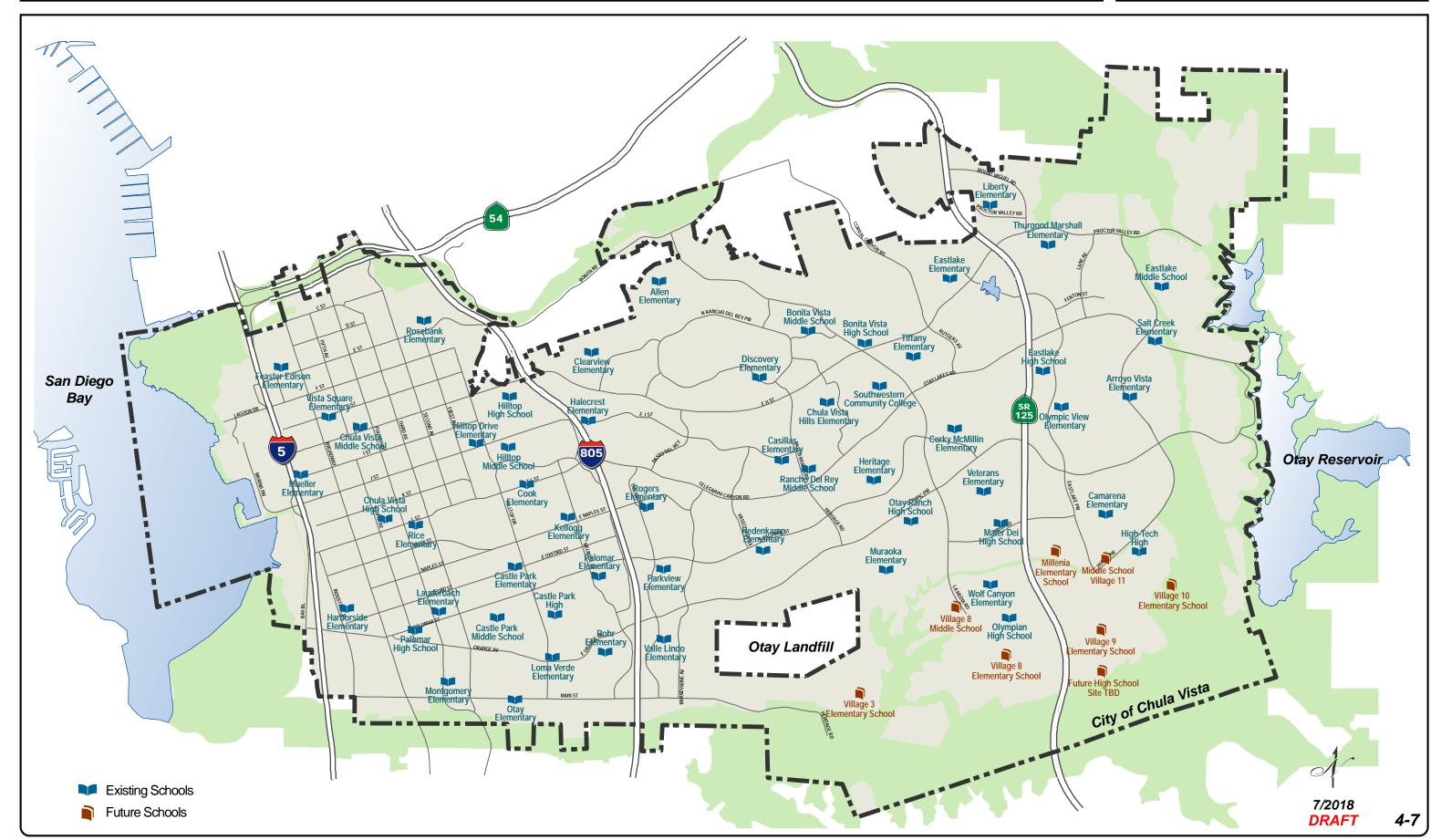







Existing & Future Public School Locations

Figure 4-2





C. Park Phasing Future Demand

Phasing of parks occurs at three basic levels. The first level of phasing is in the context of the entire inventory of future public parks, irrespective of which development entity is responsible for development of the park. The second level of phasing is in the context of all parks required of a particular development. The third level of phasing pertains to the phasing of recreation facilities within a particular park site.

Phasing of parks, first level, refers to the sequence of all sites to be developed. Residential development creates the need for parks and therefore it is the pace and sequence of new development that dictates the phasing of parks at the first level. Market forces are a primary factor that affects the pace and sequence of development.

The second level of park phasing comes into effect when a project containing residential development is submitted to the City. In accordance with the City's Growth Management Element of the General Plan and its related Growth Management Program, the efficient and timely provision of public facilities such, as parks, concurrent with need, assures compliance with threshold standards (level of service). Therefore the second level of phasing is to be considered during project review to ensure that compliance to the three acres of parkland per 1,000 population, with appropriate facilities, will be provided for. Adherence to the City's park processing procedure will ensure that applicable park development milestones are achieved and that park sites will be available to meet the needs of residents in a timely manner.

The third level of phasing pertains to the phasing of individual recreation facilities within a specific park. To ensure that needed facilities are available and to minimize the occurrence of active construction zones locating within portions of parks open to the public, it is desirable to develop the entire park site at the same time. In some instances special recreation facilities such as recreation center buildings, may not be constructed concurrently with other park site facilities due to financing challenges. Limited budgets for operations and maintenance may require the phasing in of planned facilities to ensure those functions are sustainable. Under those circumstances alternative phasing within an individual park site when improvement and maintenance funding is unavailable will be considered.

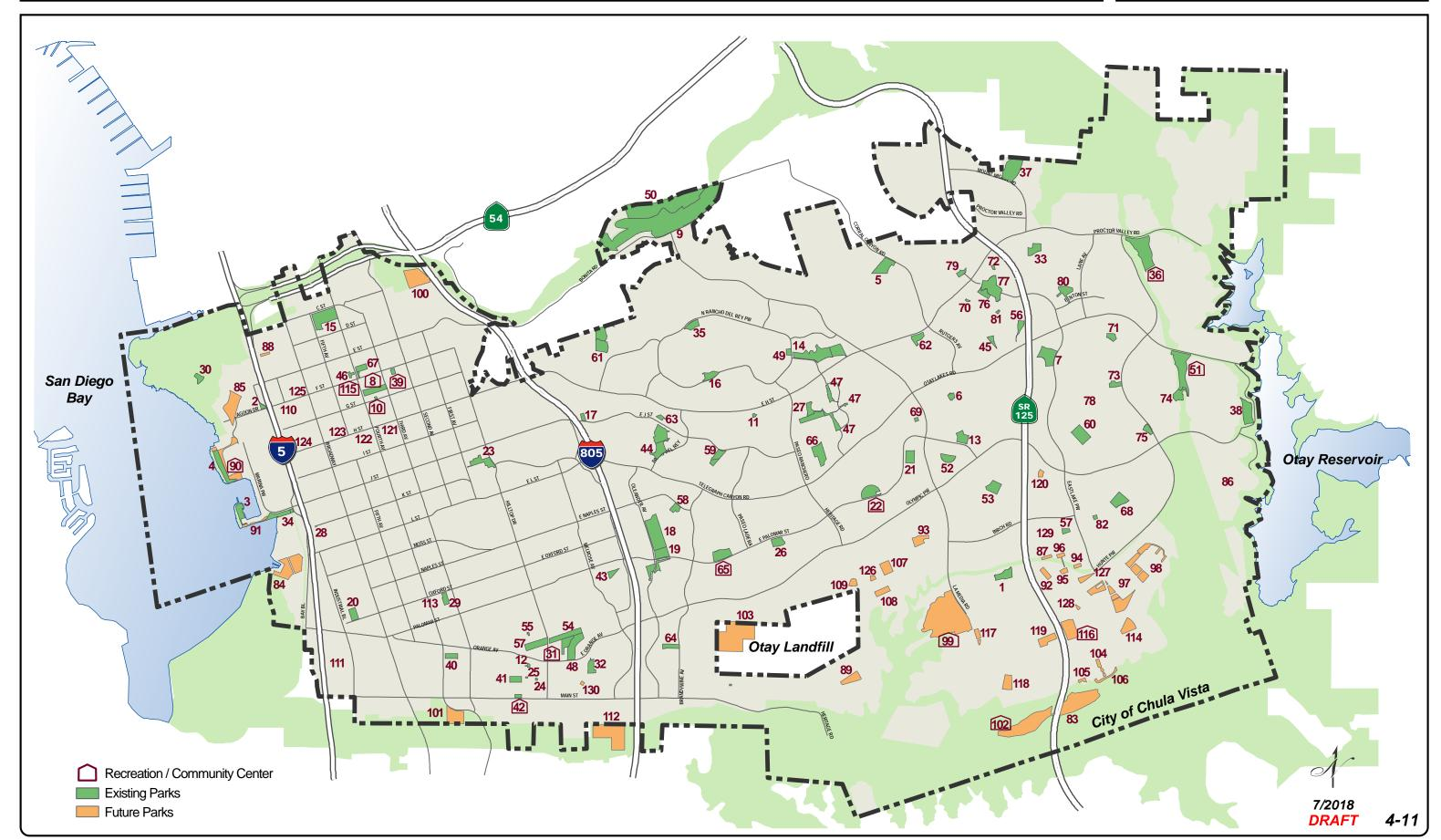
4-9


This page intentionally left blank



Public Park and Recreation System at Buildout 2030

Figure 4-3

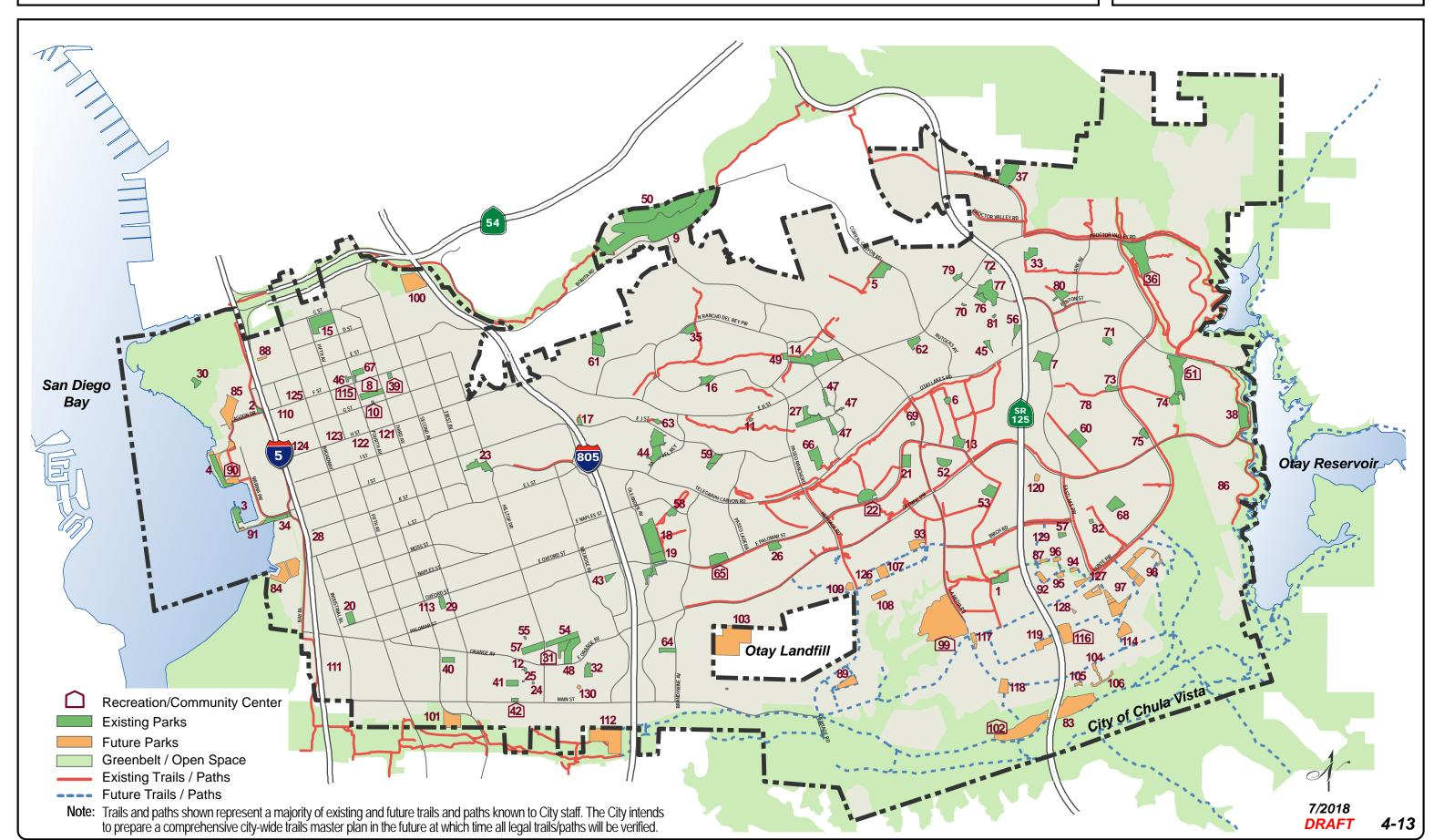







Greenbelt / Open Space & Network Trails / Paths

Figure 4-4





D. PARK FACILITIES 2030

Overview

Looking into the future (2030) with the implementation of the goals and policies discussed in Chapter 3, the City will have 1,237 acres of parkland available for recreational use (see Figure 4-3). The parks and recreation system will provide citywide resources for recreation services and programs that meet the expressed needs of the community.

The Public Facilities and Services Element (Chapter 8) of the City of Chula Vista General Plan identifies and defines six park types that comprise the city's parks and recreation system. They are:

- 1. Regional Parks;
- 2. Community Parks;
- 3. Neighborhood Parks;
- 4. Mini-parks;
- 5. Urban Parks; and
- 6. Special Purpose Parks.

The 2030 parks and recreation system will be composed of approximately 14 community parks, which will serve the City as a whole by providing recreation complexes, community centers, gymnasiums, aquatic facilities, and skateboard facilities as well as gathering areas, picnic facilities and restrooms. Closer to home, approximately 58 neighborhood parks will provide areas for tot lot play equipment, sports facilities, and programmed and non-programmed activities allowing residents recreational activities within walking distance of their homes. Neighborhood parks will also provide recreational facilities that complement resources provided at adjacent community parks. Today's regional parks will be further enhanced and connected to the community through a system of trails and bicycle ways. A greenbelt open space system with trails will surround Chula Vista, making a unique setting within San Diego County focused on the recreational values of the City's populace, (See Figure 5). Ultimately the City's parks and recreation system is envisioned as an integrated system of recreation programs and services interwoven throughout its parklands and recreation facilities.

The following is a comprehensive list of the City's goals for existing and future parks and recreation facilities. The name of the park or facility is followed by the type of park of park or facility, in parenthesis. The distribution of parks and recreation facilities is based on conclusions from the demands and opinion of needs analysis, and the City's goals, policies and implementation strategies. The listed facilities for existing park sites may not be currently located at the park site since the list represents the ultimate build-out condition with implementation being phase over time (between 2018 and 2030).



This page intentionally left blank

4-16

Table 4-3Recreation Facilities in Public Parks

						Primary Facilities Sup										Supp	ort	Faci	litie	S										
No.	Park Name	Park Type*	Address	Acres	Year	Soccer	Softball	Outdoor Basketball	Volleyball	Tennis	Play Structure (Ages 2-5) Play Structure (Ages 5-12)	Fitness Course	Open Green Space	Skate Facility	Swim Facility/Center	Gymnasium	Recreation (Gym)/ Community Center (SF)	Concessions	Maintenance	Restrooms	Dog Park Nature Trails	Interactive Water Feature	Public Art	Misc Amenities (See NOTE below for amenity)	Ampitheater	Shade Structure (Small)	Shade Structure (Medium)	Shade Structure (Large)	Picnic lables	Parking Spaces
	EXISTING Public Parks - Publicly Maintained																													
	All Seasons Park	NP	1825 Magdalena Ave.	7.6	2010	1		1.0)		1 1		Υ							1								1 '	18	19
	Bay Boulevard Park	MP	F St. & Bay Blvd	1.4	1982								Υ										1						4	25
	Bayfront Park	SP	800 Marina Pkwy	6.18	1981							1	Υ											2						277
	Bayside Park	SP	Bayside Pkwy	11.06	1981				1		1 1		Y					1	1	2			1							110
	Bonita Long Canyon Park	NP	1745 Coltridge Ln.	11.95	1988	1					1 1		Υ							1									7	22
	Breezewood Park	MP	1091 Breezewood Dr.	2.12	2002						1 1	_	Υ																8	
	Chula Vista Community Park	CP	1060 Eastlake Pkwy	13.99	1994	2	1 1		1	1	1 1		Υ						1							2			12	27
	Chula Vista Memorial Park	NP	373 Park Wy.	8.02	1939						1		Y		1	1	46,373		1	3					1				1	Υ
	Chula Vista Municipal Golf Course	SP	4475 Bonita Rd.	133.54	1965																									
	Chula Vista Woman's Club	SP	390 Garrett Ave.	0.34	1926								Y				3,900			1										
	Circle Park	MP	9999 Camino Del Sol	0.69	1997																									
	Connoley Park	MP	1559 Connoley Ave.	0.66	1969			0.5			1		Y																	
	Cottonwood Park	NP	1778 E. Palomar St.	6.71	2001	1		1.0)		1		Y						1	1							3		10	29
	Discovery Park	CP	700 Buena Vista Wy.	28.92	1991	1	4				1 1	_	Υ					1	1	1			1							148
15	Eucalyptus Park	CP	4th Ave & C St.	19.69	1927		1 2			4			Y					2	2	2	1			6		2			12	78
	Explorer Park	NP	Rancho Del Rey Pkwy	5.55	1996	1		1.0)		2 2		Y													1			7	
	Gayle L. MacCandliss Park	MP	415 E J St.	1.58	1974						1	_	Υ															_	3	6
	Greg Rogers Park	CP	1189 Oleander Ave	27.21	1962		5	5			1 1		Y					1	1	1								1	5	105
	Greg Rogers Skate Park	SP	1189 Oleander Ave	7.60	1962									1																
	Harborside Park	NP	670 Oxford St.	5.11	2006	1		2.0)		1 1	_	Y	1						1	Y	_					1		12	26
-	Harvest Park	NP	1550 E Palomar St.	6.71	2003	1					1 1	_	Y							1	Y						2		9	26
22	Heritage Park	NP	1381 E Palomar St.	10.73	2002	1		2.0)		1		Y	1			5,900		1	1	Y				1		1		17	46
23	Hilltop Park	NP	780 Hilltop Dr.	9.30	1968						1		Y							1						4			8	22
	Holiday Estates I	MP	383 Connoley Cir.	0.25	1975						1		Y																1	
	Holiday Estates II		368 Connoley Cir.	0.21	1975					+			Y	\sqcup															_	
	Horizon Park	NP	970 E Palomar St	5.63	2006	1	1	1.0)	+	1 1	_	Y	-						1	Y	_					1		7	25
	Independence Park	NP MP	1248 Calle Santiago	12.83	1972				+	+	 .	_	Х	+								-	+ -						\perp	
	Lancerlot Park	MP	750 K St.	0.16	1974			1.		+	1	_		\vdash			0.000					_	+						_	
	Lauderbach Park	NP CD	333 Oxford St.	3.79	1986	1		1.0	<u> </u>	+	1 1	_	Y				8,300			1		, —							3	47
	Living Coast Discovery Center	SP	1000 Gunpowder Pt.	3.33	1987					+		-	1				40.004		1		Y		1							60
	Loma Verde Park	NP ND	1420 Loma Ln.	6.28	1974			1.0		+	1 1	_	Y		1		48,234		1	1			+ -						4	14
	Los Ninos Park	NP	150 Teal St.	5.01	1973	1 1		1.0	_	+	1 1		Y							1		,				1			1	
	MacKenzie Creek Park	NP CD	2775 MacKenzie Creek Rd.	6.82	2001	1		2.0	'	2	2 2	_	Y						1	1	Y					2				21
	Marina View Park		800 Marina Pkwy	5.92	1981					+ . +	1 1	_	Y							1	Y	,	+						15	Y
	Marisol Park		916 Ranco Del Rey Pkwy	5.01	2000	3	1	2.0	,	2	1 1		Y	1		4	21 000	1	1	2					1	5			9	100
	Montevalle Park	CP	840 Duncan Ranch Rd.	27.44 20.04	2006 2010	3	3	3.0 1.0			1 1 1 1		Y			1	21,000	1	1			, —			1	2				188 152
	Mount San Miguel Park	CP	2335 Paseo Veracruz				3			-									1	1		, 1			4					
	Mountain Hawk Park	NP MD	1475 Lake Crest Dr.	12.86	2006	2		1.0	<u>' </u>	+ +	1 1	-	Y			4	17.004		1		_ Y	+1		2	1					27
	Norman Park		270 F St.	1.41	1961				.	+	1 1	+	Y			1	17,804			1	2 1	,		3		_			X	18
	Orange Park	NP	1475 4th Ave.	3.72	2016	1		0.5	-		1 1		Y						1		2 Y		+			2				Y 70
41	Otay Park	NP	1613 Albany Ave.	4.25	1974	1	1				2 2	\perp	Υ						1	1									9	79

^{*} CP = Community Park NP = Neighborhood Park SP = Special Purpose Park RP = Regional Park UP = Urban Park MP = Mini Park TS = Town Square

NOTE Misc Amenities

Bayfront Park: (1) Boat Dock and Ramp, (1) Fishing Pier Eucalyptus Park: (6) Horseshoe Courts Norman Park: (3) Horseshoe Courts Rohr Park: (1) Rohr Manor, (1) Park Ranger Offices, (1) Mini-Railroad, (1) Equestrian Ring and Buildings, (1) Adobe Buildings Stylus Park: (2) Bocce Ball Courts Sunset View Park: Roller Hockey Court (1)

[~] Agreement allowed for parkland acreage credit to be given for additional investment in park amenities in the subdivision's dedicated park land. The value of said investment is equivalent to the amount of in-lieu fees that would be paid to the City.

^{**} Parks that are privately owned and maintained and received a portion of public park credit. Acres shown are public park acres credited, for actual park acreage refer to Table 3-1.

Table 4-3Recreation Facilities in Public Parks

				Primary Facilities Sup										Supp	ort F	aci	lities	6											
No.	Park Name	Park Type*	Address	Acres	Year	Soccer	Softball Ballfields	Outdoor Basketball	Volleyball	Tennis Play Structure (Ages 2-5)	Play Structure (Ages 5-12)	Fitness Course	Open Green Space	Skate Facility	SWIIII raciiii ly center	Gymnasium	Recreation (Gym)/ Community Center (SF)	Concessions	Maintenance	Restrooms	Dog Park Nature Trails	Interactive Water Feature	Public Art	Misc Amenities (See NOTE below for amenity)	Ampitheater	Shade Structure (Small)	Shade Structure (Medium)	Shade Structure (Large) Picnic Tables	Parking Spaces
	EXISTING Public Parks - Publicly Maintained																												
	Otay Gym & Recreation Center	NP	3554 Main St.	1.32	1998											1	14,964			1									
	Palomar Park	MP	1350 Park Dr.	2.81	1974								Υ															1	17
	Paseo Del Rey Park	NP	750 Paseo Del Rey	8.88	1977						1		Υ															4	
	Pedestrian Park	NP	900 St. Claire Dr.	2.45	1996		-	0.5		1	1		Y			_					\perp							3	
	Plaza de Nacion	UP	276 4th Ave.	1.20	2007		+	-	+	2 2	-		Y		_						+	-				2	-+		
	Rancho Del Rey Park Reinstra Ball Fields	NP NP	1311 Buena Vista Wy. 1500 Max Ave.	9.25 13.26	1972 1974		7			2 2	2		Y						4	1	-					3		3	107
							- 1						Y					2	1	1	_	+		Υ			-		
	Rice Canyon Equestrian Staging Area Rohr Park	SP CP	Rancho Del Rey 4548 Sweetwater Rd.	1.96 59.90	1991 1966	3	4 0	2.0	+ +	1	2	1	Υ				4,972	,	2	3	+			У 5		4	+	3 8	
	Salt Creek Park	CP CP	2710 Otay Lakes Rd.	23.24	2006	3	4 0	2.0		2 2				1		1	20,000		2	3	+	-		5	1	3		3 12	
	Santa Cora Park	NP	1365 Santa Cora Ave.	5.63	2003	3		1.0		1 2	1		Y	'		-	20,000	1	ı	3					'	3		20	
	Santa Venetia Park	NP	1500 Magdalena Ave.	7.67	2006	2	1	2.0		1	1		Ÿ							1	Y						2	7	_
	SDG&E Park (East & West)	NP	1420 Loma Ln.	19.81	1974	1	•	0.5		1	1		Y							-	<u> </u>					3	-	3	
	Sherwood Park	MP	69 Sherwood St.	0.30	1970			0.0			<u> </u>		Ÿ													Ŭ			
	St. Germain Tennis Courts	MP	900 St. Germain Rd.	3.50	1996					2																			8
	Stylus Park ~	NP	2025 Stylus St.	2.62	2017						1		Υ						1	1	2	1		2		1		3	
	Sunbow Park	NP	500 E Nales St.	3.71	1990	1				3	1		Υ															7	
59	Sunridge Park	NP	952 Beechglen Dr.	6.58	1989	1		1.0		2	2	1	Υ															6	_
	Sunset View Park	NP	1390 S. Greensview Dr.	11.77	2005	2		2.0		1			Υ							1	Y	_		1				1 2	
	Terra Nova Park	NP	450 Hidden Vista Dr.	8.28	1981	1	1	1.0		2 1			Υ							1						3		1 1:	
	Tiffany Park	NP	1713 Elmhurst Ave.	5.18	1976					1	1		Υ													1		6	
1	Arroyo Place Open Space	NP	811 Arroyo Pl.	1.47	1976																								
	Valle Lindo Park	NP	545 Sequoia Dr.	4.35	1977			1.0		1	1		Υ							_						3		4	
	Veterans Park		785 E Palomar St.	10.03	2006	+ ' +	1	1.5			1			1		1	19,700			2	1 Y								72
	Voyager Park	NP	1178 E J St.	11.25	1999	2				2	2		Y					1	1	1			1		1		1	1 10	94
	Will T. Hyde Friendship Park	NP	4th Ave & F St.	4.38	1978		4	1.0		4 4	1		Y	_									1					- 4	. 05
68	Windingwalk Park	NP	1675 Explorations Falls Dr.	9.47	2006		1 45	1.0		1 1			Y	1	_		044 44	. 40		1	Y		+ .	- 10		40	2	1;	
	Sub Total			692.57		40 2	21 15	34.5		25 44	56	6	58	7 2	2	6 2	211,147	10	23	49 1	10 1	2	4	19	6	42	16	∠ວ 51	8 2627
	Private Parks - Limited Public Access **																												
69	Alcala Park	MP	Otay Ranch Village 1	0.43				0.5			1		Υ															3	
70	Ashbrook Park	MP	Eastlake Shores - Ashbrook	0.25							1		Υ															1	
	Augusta Park	MP	N Greensview Dr.	1.60				1.0	1	1	1		Υ		1				Υ	Υ						2		1 5	
	Cobblestone Park	MP	Eastlake Shores - Lakeshore Dr.	0.25				0.5					Υ																
	Country Club Park	MP	Eastlake Greens	1.90						5			Υ		2		Υ	Υ	Υ									3	
	Creekside Clubhouse	SP	Eastlake Trails	2.90									Υ		2		Y	Y	Υ	Υ	\perp			Υ					48
	Dolphin Beach Club	SP	Eastlake Greens Shoreacres Dr.	1.50			\perp	0.5		\perp	1		Υ		1			Y	Υ	Υ	\perp					2		15	
	Eastlake Beach Club	SP	Eastlake Shores	1.95		\perp			2						1		Υ	Y	Υ	Υ	\perp			Y			1	9	39
	Eastlake Community Lake	SP	Eastlake Shores	8.75			_	-		_		-	Y								Y		+	Y					
	Eastlake Golf Course Public Trails	SP	Eastlake Greens	1.10									Υ		_			+			Y		1						
	Eastlake Hills Swim & Tennis Club	SP	Eastlake Hills	1.20			_	4.0		2	1	_	Y		1				Υ		+	+	+			4	-+	8	_
	Scobee Park		Eastlake Business	2.28			1	1.0	1	2		_	Y		_			V	Y	Υ	+	+	+					6	
	Shorebird Park	MP	Eastlake Shores - Lakeshore Dr.	0.25				1					Y		1		Y	Y			\perp	-	+ -				1	2 5	
82	Windingwalk Town Square Sub Total	TS	Otay Ranch Village 11	1.00 25.36		0	1 0	A	F	9 1		1	Y 13	0 9	-	0		F	7	7		-	0	_	0	1	2	3 5 4 5 0	3 125
															9	-	-				_	_		3	-	9			
	Existing Total		pecial Purpose Park RP = Regiona	717.93			22 15						71	1 1	1	0 2	211,147	15	30	50 7	10 1	2	4	22	О	51	18	29 5/	4 2752

CP = Community Park NP = Neighborhood Park SP = Special Purpose Park RP = Regional Park UP = Urban Park MP = Mini Park TS = Town Square


Table 4-3 Recreation Facilities in Public Parks


			Primary Facilities Support Facilities																						
No.	Park Name	Park Type*	Address	Acres	Year	Soccer	Softball Balfields	Outdoor Basketball	Volleyball	Tennis Plav Structure (Anex 2.5)		Fitness Course	Skate Facility	Swim Facility/Center	Gymnasium Recreation (Gym)/	Concessions	Maintenance	Restrooms Dog Park	Nature Trails Interactive Water Feature Public Art	Misc Amenities (See NOTE below for amenity)	Ampitheater Shade Structure (Small)	Shade Structure (Medium)	Structure	Picnic Tables	Parking Spaces
	FUTURE																								
83	Active Recreation Area 11	SP	Village 8 East	22.60	Future																				
	Bayfront - Otay Park		Bayfront	23.89	Future					1	1	\	/				1	1	1					10	Υ
85	Bayfront - Signature Park		Bayfront	18.16	Future					1	1	١	/				1	1	1					10	Υ
86	Chula Vista Elite Athlete Training Center	SP	Chula Vista Elite Athlete Training Center	30.00	Future																				
87	Civic Park ~	NP	Millenia, P-2	2.16	2018-2021					 		\\\\\\\\\\\\\\\\\\\\\\\\\\\\\\\\\\\\\\\	_						2 2		1	2		1	
88	D St. Park	UP	D St. & Woodlawn	0.67	2018-2020	1	_	1 1 2			1		/	1		+	- 1		-+	-	1			1	30
89	Escaya Park	NP SP	Village 3	7.50	2020 Future	1	-	1.0)		1 1	\	/	1	5.5	20	1 1	1	1	-	1			14	20 V
90	Harbor Park Expansion Marina View Park Expansion	SP	Bayfront Bayfront	12.94 2.22	Future	++	_	+	-	+ + 1	+ ' +	+ '	-	+ 1	5,5	וטו			+ + 1	+	+ +			8	<u> </u>
92	Millenia Park ~	NP	Millenia, P-6	4.79	2018-2021	1		1.0	1	2 1	1		+				1	1						++	
93	Montecito Park	NP	Village 2, P-3	7.55	2016-2021	2	+	1.0			2	١,	, —	+	+ + -		1	1 1		+				8	
94	Orion Park ~	NP	Millenia, P-4	2.01	2018-2019	-		1			2				1 1		. 1	1 1							
95	Strata Park ~	NP	Millenia, P-5	2.57	2018-2020					 		1 \	/									1		14	
96	Town Square Park ~	NP	Millenia, P-3	3.03	2018-2021														1 1						
97	University Common Open Space O-2	SP	University Innovation District	30.20	Future																				
98	University Pedestrian Walks O-3	SP	University Innovation District	14.50	Future																				
99	Unnamed Community Park in Village 4	CP	Village 4	74.80	Future	6	6			10 4		١	/	1	103,7	10 1	1	1			2			48	Υ
100	Unnamed Community Park	CP	Lower Sweetwater	20.00	Future	3		1.0	_		1						1	1 1			2	2	2	20	Υ
101	Unnamed Community Park		OVRP Area 4/Beyer Way	13.90	Future	3		2.0	_		2		<i>!</i>		1			1		-				10	<u> </u>
102	Unnamed Community Park	CP	Village 8 East/ OVRP Area 11	38.00	Future		2	2.0)		2		/		21,0	00		1			2		3	24	Y
103	Unnamed Community Park Unnamed Mini Park (GG)	CP MP	West Landfill Site Village 9	35.00 1.60	Future Future	3					1 1	1	/ 1				1	I			1	1	2	15 2	Y
104	Unnamed Mini Park (HH)	MP	Village 9	1.30	Future					+ + '	+ ' +	1	1											2	
106	Unnamed Mini Park (II)	MP	Village 9	3.30	Future					1 1	1													2	
107	Unnamed Neighborhood Park	NP	Village 2, P-2	7.10	Future	1 1		2.0)		1 1	١	/				1	1						8	Y
108	Unnamed Neighborhood Park	NP	Village 2, P-5	5.10	Future	1		2.0			1	1					1	1						8	Y
109	Unnamed Neighborhood Park	NP	Village 2, P-6	3.00	Future						1		/											4	
110	Unnamed Neighborhood Park	NP	Harbor View	10.00	Future	1		1.0)	3 1	1	١	/					1			1	1	1	10	Υ
	Unnamed Neighborhood Park	NP	Palomar Gateway	5.00	Future	1		1.0)	2 1	1													6	Υ
	Unnamed Neighborhood Park	1	OVRP Area 6/Rios Ave	36.40	Future	2				1	1	1												8	
113	Unnamed Neighborhood Park	1	Oxford Town b/w FS#5 & Lauderbach Pk	5.00	Future	1		1.0		2 1	1		/											6	Υ
114	Unnamed Neighborhood Park	NP	Village 10	6.60	Future	1	1	1.0		2 1	1	_	/				1	1						8	Υ
115	Unnamed Neighborhood Park (Civic Center Vicinity)		Ken Lee Bldg, South to Park Wy.	5.00	Future	1		1.0)		1		/	1	3,0				1	1				6	
116	Unnamed Neighborhood Park (L)	NP	Village 9	13.40	Future	2	\perp				1	\ \		1	21,0	טט	1	1 1						8	Υ
117	Unnamed Neighborhood Park (Lot G) Unnamed Neighborhood Park (Lot T)	TS NP	Village 8 West - Lot G Village 8 West - Lot T	3.00 7.50	Future	1	1	1.0	,	1 1			/	-	 		1	1	+	1				4	
118 119	Unnamed Neighborhood Park (Lot 1) Unnamed Neighborhood Park (P-1)	NP NP	Village 8 East	6.80	Future Future	1 1	+ 1	1.0	_	2 1	1 1		1		+ + -		1 1	1 1						8	Y
<u> </u>	Unnamed Neighborhood Park ~	NP NP	Freeway Commercial 2	4.69	2021	+ ' +	+	1.0		-	1	\ \ \ \ \ \ \ \ \ \ \ \ \ \ \ \ \ \ \	_	+	+ +		1	1 1	1	+	1 1	1		+ +	
120 121	Unnamed Plaza 3	UP	H St. Court House & 3rd Ave.	1.70	Future	+ +				1 1					+ +		I	1			+			21	13
122	Unnamed Plaza 4	UP	S. of H St. & Across from Scripps Hospital	0.50	Future	+ +					1 1	_	7		+ + -					+	+ +			2	
123	Unnamed Plaza 5	UP	H St. & 5th Ave	0.50	Future	+ +				+ + -	1 1		/	+	1 1									2	
124	Unnamed Plaza 7	UP	H St.& Woodlawn	0.50	Future						1	1		1	1 1									2	
125	Unnamed Plaza 8	UP	Broadway/F St.	0.50	Future					1 1		1		1				1						2	
126	Unnamed Town Square Park	TS	Village 2, P-1	1.40	Future	1																		2	Y
127	Unnamed Town Square Park (C)	TS	Village 9	2.80	Future					1	1	١	/											4	
128	Unnamed Town Square Park (I)	TS	Village 9	0.60	Future																			$oxed{\Box}$]
129	Unnamed Urban Plazas	UP	Millenia	2.75	2018-2021																			Щ	
130	Woodlawn Park	MP	194 Orange Dr.& Spruce Rd.	0.70	Future	\perp				$\perp \perp$	\perp	١	/		1 1			1						2	
L	PAD Parkland Acquisition Funds		Unspecified East Chula Vista	16.24		\perp				\perp	\perp			1					\perp	1				$\perp \perp \downarrow$	
	Sub Total			519.47		36	2 8	20	0	53 4	1 41	1 () 1	2	0 154,2	10 1	17	18 9	0 5 6		3 9	9	14	317	50
	Grand Total			1237.40		76 2	25 23	58	7	88 88	8 102	8 7	1 8	13	6 365,3	57 16	47	74 18	17 7 9	22	9 60	0 30	43	887	2802
± 00	- Community Park NP - Naighborhood Park Si			111 5 1	14D 14: 1			+																	


CP = Community Park NP = Neighborhood Park SP = Special Purpose Park RP = Regional Park UP = Urban Park MP = Mini Park TS = Town Square

NOTE Future misc. amenities to be determined but could include amenities such as bike skill parks, community gardens, pickle ball courts, outdoor game tables, bocce ball courts, trail heads / staging areas, interpretive signage, etc.

4-19







CHAPTER 5 WESTERN CHULA VISTA PARK DELIVERY

A. Background

As identified in the General Plan, historic park development in western Chula Vista has been impacted by several factors: pre-existing park development standards that differ from current City standards; the Montgomery annexation, the Quimby Act (State legislation that applies only to new development); and Proposition 13 (state legislation limiting property tax revenues). The current citywide standard for new park development adopted in 1987 (based on the Quimby Act) provides for the dedication and development of three acres of parkland for every 1,000 residents, or the payment of in-lieu fees.

Pre-existing Park Development Standards:

In contrast to today's current park standard (three acres of parkland per 1,000 persons), early Chula Vista park development occurred without benefit of an identified park acreage standard. Park development was somewhat happenstance in nature. The idea of a formalized park acreage standard was described in what is believed to be the City's first Parks and Recreation Master Plan document (July 1971). The 1971 master plan described a general goal of two acres of parkland per 1,000 persons. At that point in history, the overall park acreage ratio approximately 2.18 acres per 1,000 persons.



Between 1971 and 1987 the Chula Vista Municipal Code referenced the requirement for the dedication of two acres of parkland per 1,000 persons. In 1987, the City's overall park acreage ratio was approximately 3.46 acres per 1,000 persons.

In December 1987, the City Council adopted a new ordinance (No. 2243) that established the requirement for three acres of parkland per 1,000 persons (CVMC 17.10). That standard is still in place today. Development occurring prior to establishment of the three acres per 1,000 persons standard complied, albeit at a lower standard, when compared to today.

Montgomery Annexation:

The 1986 annexation of the Montgomery area resulted in an immediate and dramatic increase in the City's population (approximately 23,000 persons) without a corresponding proportionate increase in park acreage inventory. The annexation resulted in a reduction in the City's park acres to persons ratio. The reduction continues to impact western Chula Vista today. The City Council position paper dated September 24, 1985 (Council Resolution No. 12177) identified a Montgomery area park ratio of 0.2 acres per 1,000 Montgomery residents.

Progress to Date:

Progress toward increasing park acreage inventory in western Chula Vista, not directly related to new residential development, has been and will continue to be an ongoing process. Policy statements contained in both the 2002 and 2018 Parks and Recreation Master Plan support the pursuit of expanding park acreage inventories, particularly in west Chula Vista. Successes to date include the addition of Harborside Neighborhood Park (2006), Plaza de Nacion Urban Park (2007), and Orange Park (2016) adjacent to the South Chula Vista library. Although these additional resources were not specifically identified in the 2002 Parks and Recreation Master Plan, their acquisition and development is supported by Chapter 3, Policy 1.4 (*Pursue the recreational opportunities associated with public agency owned lands and utility rights-of-way*).



It should be noted that Haborside Park is a challenge to law enforcement in part because it is surrounded by institutional and big box commercial land uses. To assure safety and security in this park, thereby making the park more attractive to families, the city should consider redevelopment of the area surrounding this park in ways that enable "eyes" on the park.

Additionally, the City has acquired 20 acres of undeveloped land (Lower Sweetwater) east of the KOA campground, south of SR-54 and west of I-805 for the development of a future community

park. Suitable access to the site will need to be studied. A key challenge to developing this park, however, is acquiring funding for its development.

Future Growth:

While future residential growth will result in the demand for additional parklands and recreational facilities, there will be increased challenges in securing appropriate park and recreation sites in western Chula Vista, where land is primarily built out. Unlike east Chula Vista, the lack of vacant and under-utilized parcels of land and/or competing demands and uses for land in the west represent obstacles to expanding park and recreation facility inventory.

The current design and development of D Street Park takes advantage of one opportunity to expand the public realm by transforming the west end of D Street at Woodlawn Avenue into a mini-park, providing a play structure, picnic table and shelter, and open lawn area for nearby residents to enjoy.

Developing creative strategies for delivering park and recreation facilities is essential to implementing the citywide standard for new park development. The future expansion of park acreage inventories in west Chula Vista will be the result of both new parks related to new residential growth (the Quimby Act State legislation that applies only to new development) and new parks related to continued success in finding park development opportunities similar to those discussed in the above paragraph titled "Progress to Date."

5-2 Chapter 5

B. Park Delivery Framework

Citywide parkland inventory will need to expand in order to support new residential development. Increasing park inventory necessitates the acquisition of land suitable to support park development. New parkland development within the eastern territories (areas east of I-805) will continue to be acquired primarily through developer dedication of parkland. In the western portions of the City, new parkland development will be achieved through a combination of parkland dedication and the payment of parkland in-lieu fees. The collection of in-lieu fees will facilitate the purchase and development of parkland by the City. Concern exists regarding the challenge of acquiring new parkland and the cost associated with acquiring parkland in developed areas of the City, particularly western Chula Vista.

Future recreational needs in western Chula Vista can be addressed by identifying and utilizing suitable land for park development and other innovative strategies outlined below.

Public Agency Lands:

Future park sites in western Chula Vista, as identified in the General Plan Update 2005, include the introduction of park sites on vacant or underutilized lands currently under public agency control (Policy 1.4). Public agencies control lands include parcels in the Lower Sweetwater, Rios Avenue, and Unified Port of San Diego Bayfront areas. Land suitable for park development that is currently under the control of public agencies affords an opportunity to utilize them as future parkland inventories. Table 5-1 summarizes the anticipated contribution of publicly controlled lands towards new residential growth in western Chula Vista.

Table 5-1
Existing Public Agency Lands / Future Park Sites

Public Agency	Location	Acres						
City	Lower Sweetwater Site	20.0						
City	Rios Site	36.4						
Port District	Bayfront	57.2*						
Total		113.6						
*Planned Bayfront park acreage not related to Bayfront park development obligation. (Source: CV Bayfront Master Plan FEIR)								

Note: Refer to Table 5-3 for future urban park sites that are also public agency land, specifically, "Civic Center Library" and "Court House" sites.

Public agencies have the ability to utilize the publicly controlled land inventories as an inducement for redevelopment. This is a potential strategy to reduce overall parkland acquisition costs within western Chula Vista where challenges of parkland acquisition exist. Public agency lands suitable for future park development account for approximately half of the future parkland inventory envisioned in the General Plan Update 2005 plus Bayfront Master Plan, thereby affording an opportunity to the City to deliver parkland at a cost basis that supports redevelopment efforts.

Chapter 5

Underutilized and Vacant Lands:

5-3

The update to the General Plan (2005) focused primarily on the revitalization and redevelopment within the older, developed areas in the western portion of the City. Future redevelopment efforts will include reconstruction on underutilized parcels of land as well as infill development of vacant parcels. Future development of residential dwelling units will necessitate delivery of additional park and recreation facilities to serve residents. While some of the future parkland obligation will be met in the context of public agency lands (as discussed above) a portion of future park sites will represent parkland offered for dedication by developers of residential development. Additionally, residential projects of a smaller scale (typically less than 50 dwelling units), as permitted by ordinance, may meet parkland obligation through the payment of in-lieu fees. When aggregated together, the in-lieu fees provide the City with the opportunity to acquire land suitable for park purposes. Table 5-2 summarizes the anticipated contribution of future parkland resulting from the introduction of new residential units in western Chula Vista not related to public agency lands. Park acreages indicated represent goals; actual park sizes implemented are expected to vary. The sites contained in the table are also identified in the General Plan Update 2005.

Table 5-2
Existing Underutilized and Vacant Parcels / Future Park Sites

Site	Park	Acres
	Category	(Estimate)
Beyer Way	Neighborhood	13.9
Harbor View	Neighborhood	10.0
Civic Center Vicinity	Neighborhood	5.0
Oxford Town	Neighborhood	5.0
Palomar Gateway	Neighborhood	5.0
Total		38.9

Underutilized Public Rights of Way:

Developing linear parks, small plazas or neighborhood trails by utilizing excess public rights of way will improve the public realm and provide safe pedestrian connections to parks and open space throughout the City.

<u>Urban Parks:</u>

Another strategy for delivery of future parks in western Chula Vista includes the implementation of the General Plan and Urban Core Specific Plan defined concept of urban parks. This approach is consistent with the strategy of developing parks of varying sizes that demonstrably meet defined recreational needs.

As described in Chapter 3 of this document, smaller than traditional parks, urban parks provide an opportunity to deliver park facilities in proximity to new infill housing within existing development areas such as northwest and southwest Chula Vista where parkland opportunities are limited. Urban infill development typically results in recreational needs that differ from more traditional suburban development based recreational demands. While similar recreational

5-4 Chapter 5

activities are desired by both suburban and urban infill project dwellers, the incidence of participation differs. For instance, based on the 2006 Parks and Recreation Needs Assessment survey, 90 percent of urban dwellers are users of open green turf areas as opposed to 80 percent of suburban dwellers. Conversely, fewer urban dwellers (30 percent) utilize tot lots as compared to suburban dwellers (41 percent). These differing needs can translate into differing park site sizes and characteristics. Challenges in land availability within existing development areas, not experienced in green-field development areas such as east Chula Vista, warrant the use of urban parks in west Chula Vista. In east Chula Vista, mini-parks and town squares may be appropriate when General Plan and/or Otay Ranch General Development Plan policies support an urban character for a project area.

Table 5-3 summarizes the anticipated contribution of urban parks toward future parkland inventory resulting from the introduction of new residential units in western Chula Vista. Park acreages indicated represent goals; actual park sizes implemented are expected to vary. The sites contained in the table are also identified in the Urban Core Specific Plan. As development progresses in the west, additional urban park sites are anticipated.

Table 5-3
Future Urban Park Sites Western Chula Vista

Site	Park	Acres
	Category	(Estimate)
Civic Center Library	Urban	0.6
Court House	Urban	1.7
D St. / Woodlawn	Urban	0.7
H St. / 5 th St.	Urban	0.5
H St. / Woodlawn	Urban	0.5
Broadway/F St.	Urban	0.5
H St. / CV Mall	Urban	0.5
Total		5.0

C. Implementation of Western Chula Vista Strategies

Combining these three key strategies (use of public agency land inventories, directing future park development to underutilized and vacant lands, and developing a portion of future parks as urban parks) will result in approximately 157.5 acres of additional developed parkland in western Chula Vista. Additional opportunities exist for further park expansion within utility corridors, such as the Orange Park within the SDG&E right-of-way. Potential future parkland inventories within utility right-of-ways are estimated at up to 80 acres. When added all together, implementing the three key strategies along with utility right-of-way use, park acreage inventories could increase by as much as 242 acres within west Chula Vista. This amount of acreage is suitable to accommodate future residential growth anticipated under the General Plan and Bayfront Master Plan. Actual total future parkland acreage, however, is dependent on total future number of residential dwelling units realized.

5-5 Chapter 5

In addition to the three strategies outlined above designed to increase the amount of park space and the level of park amenities between I-5 and I-805, more innovative strategies may also be employed. Each infill project in this area will be analyzed on a case-by-case basis to see if there are any ways to improve recreational opportunities within the immediate environs or the immediate neighborhood of the project. Working directly with each individual developer in these cases, staff will have flexibility to use PAD fees generated by the project for enhancing recreational opportunities for residents of the immediate environs. An alternative, where an infill development is within walking distance of an existing park, PAD fees from that development could be used to amenitize the existing park (adding picnic tables or a jogging trail, for example). This level of flexibility will add more opportunities to create more and enhanced recreational spaces in western Chula Vista, at the same time enhancing older neighborhoods in general.

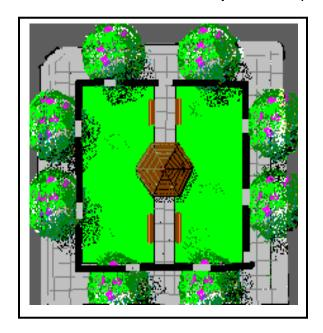
D. Urban Park Models

The graphics and photographic images contained on the following pages provide conceptual examples of urban park designs. Urban parks, when designed and amenitized to address identified recreation needs, can meet a portion of the overall park and recreation need.

While the Urban Park sites described in Table 5-3 and the conceptual examples on the following pages are less than two acres in size, an urban park, could be larger if the opportunity arises for the development of a greater area of land. Due to the challenges of acquiring land in western Chula Vista as well as possible future amendments to the General Plan there may be a need for additional urban parks in western Chula Vista beyond those identified in this Plan. Specialized and unique urban development within green-field areas may warrant consideration for urban parks as meeting a portion of recreation demand. The Otay Ranch General Development Plan identifies town squares, a type of public urban park space, for many of its villages. Given the possibility of a variety of urban park sizes, the urban park models contained on the following pages range in size from one half acre to two acres.

5-6 Chapter 5

Urban Park Example A - (0.5 Acres)





Primary Facilities (Minimum of two)

- Hard Court (Tennis, Basketball, Skate)
- Play Area w/Play Equipment
- Open Lawn Area (6,000 SF Minimum) (2X)

Support Facilities (Minimum of two)

- Open Lawn Area (4,000 SF Minimum)
- Off-leash Dog Area
- Seating Area
- Picnic Tables
- Picnic Shelter
- Band Shell
- Pergola
- Community Garden

Support Feature (Minimum of one)

- Public Art
- Water Feature
- Kiosk
- Community Garden
- Seating Wall

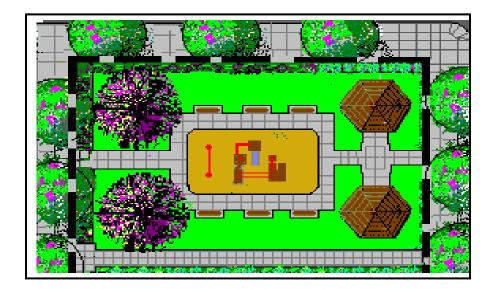







Note: Highlighted text denotes features contained in example park.

Urban Park Example B - (1.0 Acre)





Primary Facilities (Minimum of two)

- Hard Court (Tennis, Basketball, Skate)
- Play Area w/Play Equipment
- Open Lawn Area (6,000 SF Minimum)

Support Facilities (Minimum of two)

- Open Lawn Area (4,000 SF Minimum)
- Off-leash Dog Area
- Seating Area
- Picnic Tables
- Picnic Shelter
- Band Shell
- Pergola
- Community Garden

Support Feature (Minimum of one)

- Public Art
- Water Feature
- Kiosk
- Community Garden
- Seating Walls
- Decorative Paving





Note: Highlighted text denotes features contained in example park.

Urban Park Example C - (1.5 Acres)



Primary Facilities (Minimum of two)

- Hard Court (Tennis, Basketball, Skate)
- Play Area w/Play Equipment
- Open Lawn Area (6,000 SF Minimum)

Support Facilities (Minimum of two)

- Open Lawn Area (4,000 SF Minimum)
- Off-leash Dog Area
- Seating Area
- Picnic Tables
- Picnic Shelter
- Band Shell
- Pergola
- Community Garden

Support Feature (Minimum of one)

- Public Art
- Water Feature
- Kiosk
- Community Garden
- · Seating Walls









Note: Highlighted text denotes features contained in example park.

Urban Park Example D - (2.0 Acres)



Primary Facilities (Minimum of two)

- Hard Court (Tennis, Basketball, Skate)
- Play Area w/Play Equipment
- Open Lawn Area (6,000 SF Minimum)

Support Facilities (Minimum of two)

- Open Lawn Area (4,000 SF Minimum)
- Off-leash Dog Area
- Seating Area
- Picnic Tables
- Picnic Shelter
- Band Shell
- Pergola
- Community Garden

Support Feature (Minimum of one)

- Public Art
- Water Feature
- Kiosk
- Community Garden
- Seating Wall
- Decorative Paving

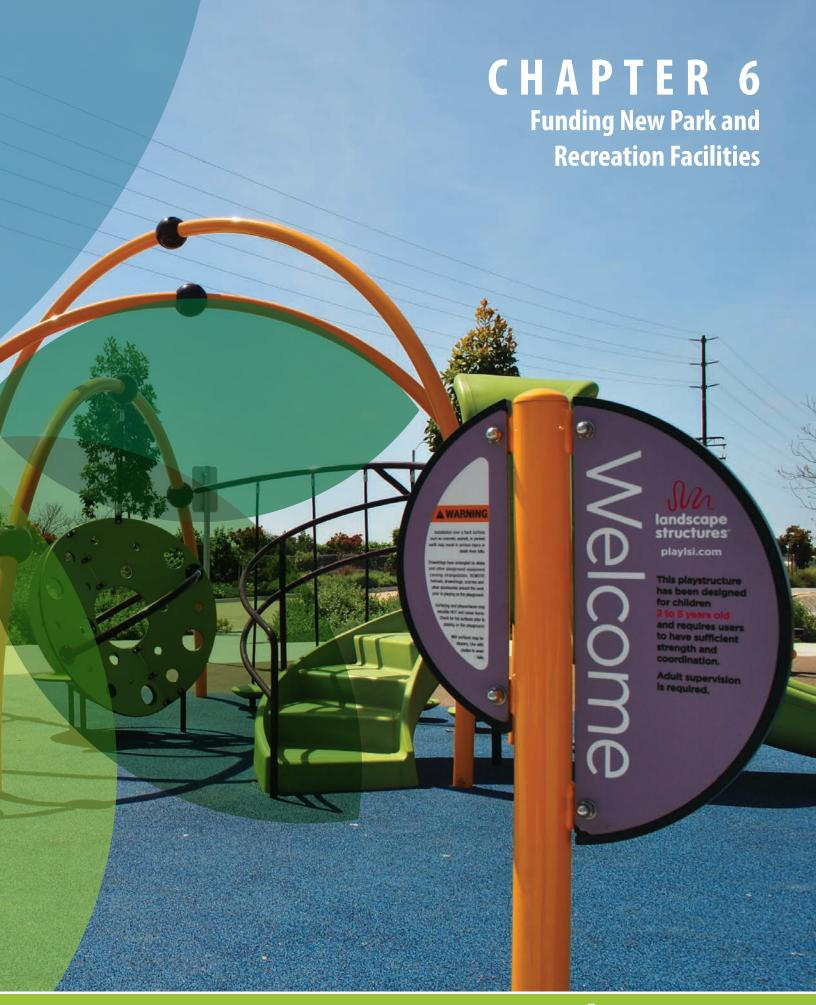









Note: Highlighted text denotes features contained in example park.





CHAPTER 6 FUNDING NEW PARK AND RECREATION FACILITIES

Currently, new park and recreation facilities required to serve new development are funded through two development impact fee based programs, the recreation component of the Public Facilities Development Impact Fee program and the Parkland Acquisition and Development (PAD) Fee program. Implementation of the two fee programs has resulted in a successful park system that adds to the quality of life of Chula Vista residents. The narrative below provides a description of the two programs.

With the recent mandate to include prevailing wage bid prices for park construction, staff is comparing recent park bids to the current park development fees with the aim of quantifying cost increases attributed to prevailing wage requirements and proposing a Park Development Impact Fee for City Council to approve (see Part "C" of this chapter).

Furthermore, while the traditional means by which funding for park development as described below has enabled the City to provide recreational opportunities for its residents, the City should be flexible so that it can take advantage of new funding opportunities as they become available or as circumstances change in the future. Any strategy to fund capital projects will depend on economic conditions at that time. Grants, philanthropic donations and public-private partnerships are some strategies that could be pursued as alternate funding sources.

A. Public Facilities Development Impact Fee - Recreation Component

In 1987, CVMC 17.10 was revised to include major recreation facilities in community parks. Historically, however, park development fees have not been sufficient to construct these additional, large capital improvements.



As part of the 2002 Parks & Recreation Master Plan study, the City determined that the Public Facilities Development Impact Fee (PFDIF) should be a mechanism to collect funds needed to build major recreation facilities. These facilities include community centers, gymnasiums, special population centers and swimming pools.

To facilitate the construction of facilities in a timely manner and to keep developer fees within reasonable levels, a recreation component was added to the City's Public Facilities Development Impact Fee (PFDIF) program.

6-1 Chapter 6

As detailed in the Public Facilities DIF, November 2002 Amendment, a new baseline recreation standard for the City was established with the introduction of the recreation component of the PFDIF.

A baseline recreation service standard (1.32 square feet per person) was established based on methodologies described in the 2002 PFDIF Amendment. Based on the established service standard, the 2002 PFDIF Amendment stated, "...pending an "extraordinary" increase in dwelling unit totals, the total square footage required from developers will not exceed 140,595 SF". An "extraordinary" DU increase is defined as an increase in excess of 2,000 residential dwelling units above and beyond what was anticipated in the previously forecasted growth projections under the General Plan in effect in 2002. The General Plan Update adopted in December 2005 and subsequent General Plan Amendments collectively represent an "extraordinary" dwelling unit increase. The increase in dwelling units represents square footage of major recreation facilities in addition to the 140,595 square feet identified in the 2002 PFDIF Amendment.

The 2002 recreation service standard of 1.32 square feet per capita will continue to be applied. A preliminary application of this standard to the projected buildout population results in the need to construct approximately 83,720 additional square feet of major recreation facilities. A subsequent PFDIF Amendment will update and revise this calculation using current population and dwelling unit projections, as appropriate. Note that population and dwelling unit projections are approximated based on the anticipated pace of development in the City and are subject to change.

In addition to future park sites, a portion of the recreation facilities may be accommodated within private and quasi-public facilities venues.

Table 6-1Existing and Future Recreational Facilites

	Facility Area (Square Feet)												
Facility Name/Park Location	Community Center	Gymnasium	Aquatic Center	Senior Center	Total								
EXISTING ^a													
Chula Vista Woman's Club	3,900	2	12	2	3,900								
Heritage Community Center	5,900	18			5,900								
Lauderbach Center	8,300	2		-	8,300								
Loma Verde Complex	10,348	12	37,886	R	48,234								
Montevalle Recreation Center	9,700	11,300	-	-	21,000								
Norman Senior Center		2	<u>~</u>	17,804	17,804								
Otay Gym & Recreation Center	5,684	9,280	-	E	14,964								
Parkway Center/Memorial Park b	5,248	20,263	20,862	-	46,373								
Rohr Manor	4,972	2	2	2	4,972								
Salt Creek Recreation Center	7,600	12,400			20,000								
Veterans Recreation Center	10,000	9,700	<u>-</u>		19,700								
Subtotal Existing	71,652	62,943	58,748	17,104	211,14								
FUTURE ^c													
Unnamed Bayfront - Harbor District	5,500	12	14	23	5,500								
Unnamed Memorial Park Annex	3,000	15		5.	3,000								
Unnamed Village 4 Recreation Center	15,200	24,800	63,710	-	103,710								
Unnamed Village 8E Recreation Center	9,700	11,300	1_1	2	21,000								
Unnamed Village 9 Recreation Center	9,700	11,300	-	Ψ.	21,000								
Unnamed Recreation Center East of I-805	TBD	TBD	TBD	2	83,720								
Subtotal Future	43,100	47,400	63,710		237,930								
Total	114,752	110,343	122,458	17,804	449,007								

Recreation Area Standard	1.32	SF per Capita			
	Estimated Population	SF Needed	Existing SF (2018)	Future SF	Shortfall
2018	270,596	357,187	211,147		146,040
Buildout	340,215	449,084	211,147	237,930	7

NOTES

- a. Existing facility areas for Chula Vista Woman's Club, Lauderbach Center, Loma Verde Complex, Norman Senior Center, Otay Gym & Recreation Center, Parkway Center, and Rohr Manor were obtained from the Public Facilities Development Impact Fee Report. The areas of the remaining facilities were estimated from aerial imagery.
- b. Parkway Center is a combination of the Parkway Community Center consisting of a 5,684 SF Community Center, a 4,752 SF Gymnatorium, and a 15.511 SF Gymnasium in addition to the Aquatic Center.
- c. Area split between Community Center and Gymnasium square footage where shown is estimated and subject to change.

B. Park Acquisition and Development Fees

The primary funding mechanism of new parks related to new development is established in CVMC 17.10. The code requires developers of residential subdivisions and residential developments not requiring a subdivision of land, to dedicate, improve, or make payment of fees in lieu thereof or a combination thereof, of parkland as required by the City. Developer dedication of parkland to the City, when deemed suitable for park purposes by the City, results in a credit toward the parkland obligation related to new residential development.

The cost of delivering park facilities changes over the years based on market conditions, sound engineering, financing, and planning information related to land cost and construction costs. CVMC 17.10 identifies how the parkland development and parkland acquisition fees are periodically reviewed and amended to reflect the true cost of parkland delivery. The City of Chula Vista Master Fee Schedule outlines PAD Fee requirements for each residential unit type.

It is important to emphasize that park development costs do not include costs for construction of major recreation facilities, as these are included in the PFDIF program.

The development portion of the fee is subject to adjustment on each October 1, based on the one-year change (from July to July) in the 20-City Construction Cost Index, as published monthly in the Engineering News Record. These fees provide the funds necessary to construct the planned parks in the City. Neighborhood parks and smaller, within a particular development will typically be constructed by the community's developer by way of a "turnkey" method or as specified in the community's park agreement. Community parks, however, are anticipated to be constructed by the City as part of the design-build development process unless otherwise noted in a park agreement.

C. Recommended Parks Development Impact Fee

AB 1191, also known as the Quimby Act, forms the legal basis for the City's existing PAD fee program, which defined the three acres per 1,000 residents ratio that was adopted by the PAD fee. The Quimby Act mandates that the funds collected can only be spent in the subdivision in which they were collected. As such, restrictions on PAD funds may limit the amount of park development that can occur in a specific subdivision. This constraint may also limit the acquisition and development of parks that can provide services to the broader community outside the subdivision.

In contrast, the Mitigation Fee Act (GC 66000), allows for a system-wide management of the funding and construction of public facilities. A Parks DIF program would identify anticipated parkland Citywide and include their estimated costs when calculating the Parks DIF rate. The Parks DIF fee would be assessed on new dwelling units Citywide, applying only to residential development as the PAD fee does.


Therefore, replacing the PAD fee program with a Parks DIF would allow for more flexible management of funding the expansion of the City's Parks system and provide for a clearer,



more defined plan for spending DIF/PAD funds than currently exists. Any unexpended funds from the closed PAD fee program would remain with their originating subdivision and would supplement the Parks DIF for funding new parks in that subdivision.

6-4 Chapter 6





CHAPTER 7 OPERATIONS AND MAINTENANCE

A. Overview

Of the overall 718 developed acres within the City of Chula Vista parks and recreation system, City staff operates and maintains 498 acres which is currently comprised of 65 parks and open spaces and 9 recreation facilities. The Parks & Recreation division of the Community Services Department manages programs offered to the community within the Recreation Centers and the park grounds. Parks and Recreation maintain the grounds while the Public Works Department maintains the buildings and other park-related structures, such as picnic shelters.

The FY16/17 budget for Parks maintenance and administration for 498 acres was approximately \$14,050 per acre. The cost per acre has been incrementally rising each year since a major staff downsizing occurred in 2008.

B. Staffing Needs

The "Great Recession" of the late 2000's reduced staff levels by approximately 25 percent, drastically affecting level of service in the parks. Restrooms are cleaned and stocked once a day rather than twice daily, trash and weed abatement have been reduced in priority. Although, these aesthetic items do not affect the long-term service life of the parks, the overall quality of the park users' experience is degraded. Preventative maintenance such as painting bleachers, gazebos, tables, and benches has also been impacted. Routine maintenance such as tree



trimming, parking lot surfacing and striping, and signage have all been deferred.

High use of the parks, coupled with rising costs of utilities, increased park acreage, and fixedfunding, challenges the staff's ability to maintain the park resources at current levels, while seeing an increased demand for higher quality. As further development and expansion of the park system is anticipated, acceptable service levels will need to be developed and park amenities balanced against available resources.

C. Programming

Recreation classes and activities are programmed in nine Recreation facilities and 2 Aquatic facilities. Over 3,000 programs are provided by these facilities, serving over 29,000 participants annually.

D. Funding

The build out of the citywide park system, as envisioned in the Master Plan would result in approximately 1,237 acres of parkland, 972 acres of which are estimated to be publicly maintained. At an average cost of \$14,050 per acre per year to maintain and operate parkland, the estimated annual cost to maintain the city park acreage inventory (at build out, in 2018 dollars) is \$13.7 million. The operation and maintenance of park and recreation facilities in the City is primarily funded through general fund revenues. This estimated amount does not include costs for facilitating recreational programs. Recreational programs are funded through a combination of user fees, grants, and general fund revenues. The cost to implement, operate and maintain the system contemplated in the Master Plan will be dependent upon future budget capacity.

General fund expenses are presented annually as a part of Parks and Recreation's division of the Community Services departmental budget for consideration by Council. User fees are collected for various park amenities, but only covers a portion of the overall Park Maintenance costs. However, in recent years, certain development projects have established park agreements whereby funding is provided either partially or in whole by a Community Facilities District (CFD). The parks within the Millenia development are examples where funding operations and maintenance funding is provided by 50 percent General Fund and 50 percent CFD. The future Freeway Commercial North (FC-2) park will be 100 percent funded by the CFD established for that neighborhood.

As park acreage, tied to new development, is constructed and added to the system, commensurate increases in maintenance resources should be considered. These new parks may initially need fewer amenities to ensure they are sustainable. Alternative funding sources may be necessary to support park maintenance resources until general fund revenues catch up to demand and are sustainable.

E. Cost Recovery, Resource Allocation and Revenue Enhancement Study

The Recreation Department has been working with consultants preparing a study with recommendations on this topic. Community meetings were held on the pricing philosophy for



programs and their cost recovery percentage. Those recommendations were then presented at the Parks and Recreation Commission on May 21, 2015. The Commission approved the recommendations. The consultant has been working with the Recreation Department and Public Works Department/Park Operations regarding facility use fees (community centers and picnic shelters). The Cost Recovery, Resource Allocation and Revenue Enhancement Study was approved by the Parks and Recreation

Commission on September 5, 2017. Community meetings will be held prior to forwarding the recommendations and Master Fee Schedule update to the City Council for approval. The Cost Recovery, Resource Allocation and Revenue Enhancement Study with PROS Consulting, Inc. will include fee recommendations for facility use, as well as a pricing philosophy for programs with associated tools to evaluate true cost of programs and their cost recovery percentage.

F. Turnover of Parks

City staff typically begins operating and maintaining parks one year from a date established during the final walkthrough meeting. A lesser time period could be negotiated but would need to be stipulated within each park's development agreement. The planting of sod turf versus seed is one method by which turnover of parks could be reduced to less than one year. This approach would shift the focus to outcomes in determining acceptability, rather than timelines. In either case, the contractor would have to demonstrate plant materials are well established (healthy, in a favorable growing environment and roots have anchored into the surrounding soil).


G. Conclusion

At buildout, it is projected that the City could have approximately 1,237 acres and 130 parks and recreation facilities in its inventory. To successfully operate and maintain such an expanded system of community, neighborhood, mini, and urban parks, the Community Services and Public Works departments will depend upon adequate budgets and personnel if they are to keep pace with the recreational demand of Chula Vista residents. As the City continues to grow,




those budgets and staffing levels will need to be periodically evaluated and adjusted to ensure the parks and recreation system of facilities, programs, and services are able to meet the recreational demand of Chula Vista's residents.

7-3



APPENDIX A

Demand and Opinion of Needs Analysis



APPENDIX A DEMAND AND OPINION OF NEEDS ANALYSIS

Appendix A identifies the type and number of recreation facilities and the amount of land required to meet the city-wide recreation demand as of January 1, 2018. The January 2018 defined demands represent the "current demand." Appendix A also identifies the type and number of recreation facilities required to meet the recreation demands of future residents (future demand) resulting from population increases due to the addition of residential units in Chula Vista.

The information contained in this appendix represents a summary of quantitative and qualitative findings and conclusions. These conclusions have been derived from the consultant-prepared "Recreational Needs Assessment Report (2006)" (quantitative), and surveys with key recreational stakeholders (qualitative). Key surveys included sport groups and community service providers.

A. Summary of Findings of the Needs Analysis

Year 2018 Chula Vista

Analysis shows that a majority of the current (year 2018) demand for parks and recreation resources is being met through the utilization of both public parkland and quasi-public land. Parks and recreation resources include park acreage and various types of recreational facilities.

Utilizing existing public parkland and existing quasi-public land, approximately 52 additional acres has been identified to meet the parks and recreation resource demand. If existing quasi-public lands are not included, approximately 337 acres of public parkland would be necessary to accommodate existing (year 2018) overall demand (Table A-3). Section E, "Outcome of Facilities Demand and Needs Analysis," details the type and number of recreational facilities required to meet the total citywide demand as of the year 2018.

Year 2030 Chula Vista

Future increases in population resulting from new development in the City will result in demand for new facilities. Projects containing residential dwelling units will contribute parkland and facilities to serve the population resulting from new development. Based upon projected population growth and residential production, parkland development, along with quasi-public facilities should be able to accommodate the recreation facility needs of the City.

B. Methodology and Process Used to Determine Demand

Demand for recreational facilities has been determined quantitatively by performing a statistically reliable random sample resident telephone survey. Qualitative information pertaining to residents' recreational practices and desires has been collected from questionnaire responses obtained from sports group participants and recreational program participants.

Table A-3 identifies the number of facilities needed to meet population (2018) demand. The number of facilities required to meet population resulting from new development (beyond 2018) is identified in Table A-4.

C. Demographics and Population Projections

Chula Vista is a growing City with a January 2018 population of approximately 270,596 (City of Chula Vista Development Services Department). By the year 2030 the City is expected to reach a population level of 340,215 based on adopted General Plan land uses. Increases in Chula Vista population, between 2010 and 2017, represent an annual average of 1.4 percent, as compared to the San Diego Countywide average of 1.0 percent. The average annual population increase for Chula Vista, between 2000 and 2010, is estimated at 3.2 percent, or about 9,000 persons per year, as compared to the San Diego Countywide average of 1.6 percent. Between 2010 and 2015, the city experienced a 1.7 average annual increase in population and an average annual increase of 1.5 percent in housing units.

A slightly above-average proportion (23.1 percent) of the City population is represented by children under 15 years of age (2010) as compared to the County as a whole (19.8 percent). The proportion of the City population represented by persons 65 and over is on par with the County as a whole, 10.9 percent and 11.7 percent respectively. SANDAG projections by age category for the City and County indicate a slight-below average growth in the age group less than 15 years of age, for the City population (17.1 percent) and for the County (18.4 percent). For the 65 years of age and over category, SANDAG projections indicate that the City will represent a slightly more than average proportion (21.8 percent) as compared to the County as a whole (19.6 percent). The segment of the population that is expected to grow at above average rates in San Diego County (approximately three and one-half times the rate of the total county population) includes those over 65 years of age. For Chula Vista, the over 65 segment of the population is expected to grow four times the rate of the total city population between 2010 and 2050 and will represent approximately 21.8 percent of the total City population. This segment's future recreation needs will need to be considered (i.e. senior centers, etc.).

As identified in the Public Facilities and Services chapter of the General Plan Update 2005, demand for school facilities will continue to increase as the City's

population grows. Both the Chula Vista Elementary School District (grades K through 6) and the Sweetwater Union High School District (junior and senior high schools) actively plan for modernization and expansion of campuses to accommodate anticipated increases in enrollment. Eastern Chula Vista's residential growth since 2000 has been high, with continued high growth expected. In addition, population growth in western Chula Vista may place demands on existing facilities.

D. Demands

1. Quantitative – Telephone Survey

Research Network, Ltd. was retained by the City to design and implement a resident telephone survey among current households of the City of Chula Vista as well as residents of housing deemed exemplary of anticipated development within Chula Vista's future. A statistically valid number of interviews were completed in 2005 with adult household heads living in the City of Chula Vista (both east and west). Interviews were also conducted with adult heads of households among residents of residential properties within the Little Italy and surrounding areas of downtown San Diego deemed exemplary of future development anticipated in western Chula Vista. Respondents were contacted through the use of a random digit dial sample as well as through a list of telephone numbers referenced to known addresses in the sample areas. The sample telephone survey of residents was utilized to assess their recreation needs and preferences and the current patterns of recreation activity. The survey contained lines of questioning regarding specific participation rates for a variety of recreational facilities.

Results of the telephone survey have been tabulated and cross-tabulated to provide a basis for determining current recreational patterns, recreational preferences and potential future demand for specific recreational facilities.

The telephone survey results have been used to develop "Facility Demand Ratios" for 2018 (Table A-3) and 2030 (Table A-4) for each recreation facility. The Chula Vista Recreation Needs Assessment (2006) prepared by Research Network, Ltd. contains a detailed explanation of how the Facility Demand Ratios were derived. Research Network, Ltd. utilized assessment methods recognized and supported by the National Parks and Recreation Association (NPRA). The ratio represents the number of persons served by each facility. For example, the demand ratio (2018) for tennis is one tennis court for every 2,710 persons. The total number of recreation facilities required can be determined by applying the current and forecasted population estimates to the ratios.

Results of the survey work completed in 2005 were utilized to initially create a year 2006 baseline need for park facilities within the city as well as a park

facility needs projection for 2030. The baseline data collected is useful in calculating park facility needs for any given year between 2006 and 2030.



A key survey finding indicated that 91 percent of City households are park users. There were 71,115 households Citywide in 2005; 91 percent represents 64,715 households. Survey respondents were also asked to identify the one facility their household most desired to be added in Chula Vista. 13 percent of the respondent households indicated a desire for recreation pools. Seven percent of respondent households indicated a desire for picnic facilities and another seven percent identified

playgrounds and tot lots. Biking and jogging paths, dog parks, soccer fields and tennis courts garnered six, five, four and four percent of the responses respectively. Respondents' results are illustrated in Figure A-1. These responses play an important role in the prioritization of future recreation facility development because they can be used to determine facilities required of future development to meet needs of increases in population resulting from new development.

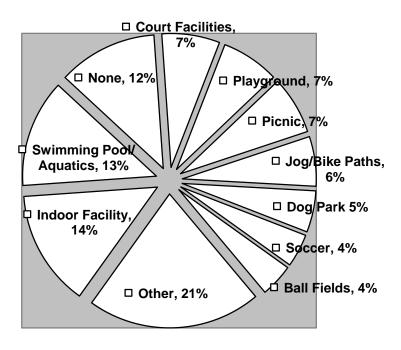


Figure A-1
Percentage of Interest

Note: Category "Other" includes: Golf Course/Driving Range, Band Shell/Outdoor Concert Stage, Roller Hockey, Skateboard Park, Archery Range, Water Park, Fishing Facility, more parks, Open Space, Open Green Space, and Walking Trails.

2. Qualitative

Qualitative information pertaining to resident's recreational practices and desires has been collected from questionnaire responses obtained from sports group participants.

Information obtained from the 2005 sports organization survey was used to adjust the participation rates to reflect the number of players in baseball, softball, soccer, football and basketball. Other information obtained from the sports organization survey, such as team sizes, turnovers and seasonality, was used in calculating the number of facilities needed to meet existing population (2018). Since current participation rates are a reliable basis for determining future needs, information collected from the organized sports survey has also been used as a basis (combined with future population projections resulting from future development) for determining future needs.

The Chula Vista Organized Sports Survey results contained in the Needs Assessment's appendix reveal that both public park and public school sites currently serve in meeting only a portion of the current demand for organized game and practice game sport fields. While adult organized sport groups rely predominately on public park sites for meeting their recreational organized game needs, youth groups use both public park sites



and public school sites to meet their organized game needs. The practice of programming field sports in both public park and school sites warrants consideration as an approach to meeting future recreation demands for field sport activities. Quasi-public sites provide access on a limited basis therefore only half of actual inventory will be considered in addressing recreation demands for field sport activities.

As part of the General Plan Update public participation process, the City conducted community forums to solicit public comments on a variety of topics including parks and recreation resources. Major themes that emerged from the process included preservation of existing parks and recreation resources, providing more parks and recreation facilities in the City as well as in specific neighborhoods, and the importance of parks and recreational resources as desirable features of neighborhoods. Issues identified through the public outreach process are identified in Table A-1.

As identified in the Methodology and Process Used to Determine Needs section of this chapter, using the qualitative information obtained from the 2005

sports organization survey has further refined the quantitative results of the telephone survey. The qualitative information discussion is stated below.

Table A-1
General Plan Update Forum Identified Park and Recreation Issues

Issues Identified	Preservation of Existing	Increase In Quantity	Facilities Within Specific Neighborhoods	Facilities as Desirable Features of Neighborhoods
Parks	X		X	Х
Recreation Centers	X		X	Х
Open Space	X			Х
Trails	Х	Х		
Golf Courses	Х	Х		
Beaches	Х			
Skateboard Parks	Х	Х		
Small Parks		Х		
Big Parks		Х		
Off-leash Dog Parks		Х		
Regional Parks & Open Space		Х		
Tennis Courts		Х		
Joint Parks and School Facilities		Х		
Ball Fields		Х		
Football Fields		Х		
"Balboa Park South" on Bayfront			Х	
Create Otay Lakes Greenbelt			Х	
Develop site adjacent to Harborside Elementary as park			Х	
Lighted Soccer Fields				Х

Table A-2, Percent Demand Met By Activity – 2018, identifies the percentage of current demand that is being met through public park inventory and quasi-public sites. The table's final column identifies the percentage of demand not met after considering both public and quasi-public inventories. Understanding current patterns of meeting demand can be useful in providing options for meeting future demand. Chapter 4, Parks Facility Distribution, utilizes the results contained in Table A-2 as a guide for determining what percentages of future facility needs should be met within public parks and what percentages of future facility needs can reasonably be expected to be met within quasi-public sites.

The total number of recreation facilities currently demanded (as of year 2018 city-wide) has been determined based on the need ratios contained in the Consultant prepared Recreation Needs Assessment. The percentage of demand met through public parks was determined by dividing the number of recreational facilities currently available (as of year 2018) at public park sites by the total number of recreation facilities currently demanded (as of year 2018) as determined by the Consultant prepared Recreation Needs Assessment. Likewise, the percentage of demand met through quasi-public sites was determined by dividing the number of recreation facilities currently available at quasi-public sites by the total number of recreation facilities currently needed as determined by the Consultant prepared Recreational Needs Assessment.

Percentiles for demand not met were determined by dividing the sum of the number of recreation facilities met at public park sites and the number of recreation facilities available at quasi-public sites by the total number of recreation facilities currently needed as determined by the Consultant prepared Recreational Needs Assessment.

As shown in the table, quasi-public sites are currently providing a percentage of the demand associated with sport field practice and informal play. Due to the inconsistent availability of school property, the potential use of school sites is at risk.

Both public park sites and public school sites meet about three-quarters of tot lot demand. A portion of current recreational pool demand is met through existing City facilities (Parkway Pool and Loma Verde Pool sites). Part of the demand is met through Quasi-public inventory (YMCA).

Of the overall demand for tennis courts, half of demand is met through quasipublic sites and approximately a third of the current tennis court need is met at public park sites. While the number of public park indoor basketball courts currently meet about the overall demand, outdoor public park inventories are considered more than adequate.

The "Demand and Needs Assessment Report," prepared by Research Network Ltd., generically characterized interior assembly space as "classrooms." To avoid confusion, this document re-titles "classrooms" as "interior assembly space." Interior assembly space demand is considered to include a range of building facilities that are capable of accommodating "students" or program participants in recreational programs and/or classes. Interior assembly space can be found in community centers, gymnasiums, weight rooms, recreation complexes, annex centers, as well as traditional school classrooms.

E. Outcome of Facility Demand and Needs Analysis

As a result of the analysis of the quantitative and qualitative needs assessment, the following outcomes are projected:

1. Need for Facilities

Quantitative and qualitative information has been synthesized and the number of facilities needed to meet current needs (January 2018) is presented in Table A-3.

a. Meeting Current Demand

Table A-3 identifies the facility demand ratio for each recreational activity, the type and total number of facilities required, the minimum amount of acreage required to accommodate needed facilities, and the number of facilities (over and above the existing supply of available facilities) needed to meet current demand.

Table A-2 Percent Demand Met By Activity – 2018

	CIIC DCIII	aria mici	by Activity	- 2010		
Facility	2018 Facility Demand	2018 Facility Inventory Public Park	Percentage Of Demand Met Through Public Parks	2018 Facility Inventory Quasi Public	Percentage Of Demand Met Through Quasi Public (a)	Percentage Of Demand Not Met
Softball Fields Organized Youth Organized Adult Practice/Informal Play	13 11 35	21 21 21	162% 191% 60%	14 7 28	108% 64% 80%	
Baseball Fields Organized Youth Practice/Informal Play Football Fields	30 60 4	15 26 29	50% 43% 725%	13 13 7	43% 22% 175%	3% 35%
Soccer Fields Organized Youth Organized Adult Practice/Informal Play	42 20 76	29 11 40	69% 55% 53%	14 8 32	33% 40% 42%	- 5% 5%
Picnic Tables	712 146	606 100	85% 68%	0 39	0% 27%	15%
Playgrounds\Tot Lots Tennis Courts	100	25	25%	44	44%	30% 22%
Basketball Courts Indoor Game Indoor Practice Outdoors	8 20 27	6 14 35	75% 70% 130%	3.5 5 73	44% 25% 270%	- 5% -
Skate Boarding	5	7	140%	0	0%	-
Dog Parks Open Green Space (Acres)	11 263	10 165	91% 63%	89	9% 34%	3%
Interior Assembly Space	282,178	166,600	59%	80,025	28%	13%
Swimming Pools Recreational	19	2	11%	2.5	13%	76%

(a) Quasi-Public term defined on Page 1-11

Table A-3
Recreation Facility Needs (2018)*

Activity	Facility Demand Ratio (a)	2018 Facility Needs	2018 Facility Inventory (b)	2018 Facility Needs (less existing supply)	Minimum Area Required Per Facility (Acres)	2018 Minimum Acreage Need (c)	2018 Quasi-Public Supply (half actual) (f)	2018 Facility Needs (less existing & quasipublic supply)	2018 Minimum Acreage Need (Non-multiplier) (g)	2018 Minimum Acreage Need (multiplier) (g)
Softball: Organized Youth Organized Adult Practice/Informal	1/21,100 1/25,000 1/7,800	13 11 35	21 21 21	-8 -10 14	2.00 2.00 2.00	0 0 28.0	13 6 28	0 0 0	0 0 0	0 0 0
Baseball: Organized Youth Practice/Informal	1/8980 1/4,490	30 60	15 26	15 34	1.20 1.20	18.0 40.80	14 14	1 20	1.2 24	1.8 36
Organized Youth Football	1/63,100	4	29	-25	1.50	0	7	0	0	0
Soccer Organized Youth Organized Adult Practice/Informal	1/6,390 1/13,300 1/3,560	42 20 76	29 11 40	13 9 36	2.10 2.10 2.10	27.3 18.9 75.6	43 19 74	0 1 2	0 2.1 4.2	0 3.15 6.3
Picnicking	1/380	712	606	106	0.02	2.12	0	106	2.12	3.18
Playgrounds /Tot Lots	1/1,850	146	100	46	0.15	6.9	38	8	1.2	1.8
Tennis	1/2,710	100	25	75	0.20	15.0	43.5	32	6.3	9.45
Basketball Indoor Organized Game Youth/Adult Practice/Informal Outdoor	1/33,000 1/13,200	8 20	6 14	2 6	0.20 0.20	.40 1.2	5.5 11	0	0	0
Practice/Informal	1/9,960	27	35	-8	0.20	0	73.5	0	0	0
Skateboarding Facility	1/54,200	5	7	-2	0.20	0	1	0	0	0
Open Green Space (Acres)	1/1,030	263	165	98	1.00	97.7	89.4	8	8.3	8.3
Dog Parks	1/25,600	11	10	1	0.50	0.5	1	0	0	0
Interior Assembly Space (Sq.Ft.) (d)	n/a	282,178	166,600	115,578	-	3	80,025	35,553	0.82	3.26
Swimming (Public Pools) (e)	1/14,200	19	2	17	0.11	1.87	2.5	15	1.6	6.38
Total Acres						336.94			51.83	79.62

^{*}Needs Assessment under separate cover. Negative values represent overages.

- (a) Based on Chula Vista Recreation Needs Assessment, March 2006.
- (b) As of January 1, 2018.
- (c) Minimum acreage need refers to the amount of land required to accommodate the dimensions of the facility.
- (d) Interior assembly space includes buildings such as community centers, annexes, gymnasiums, weight rooms, etc.
- (e) One pool equals 25 meters x 20 yards (0.11 Acres).
- (f) Quasi Public (Schools) provide access on a limited basis therefore only half of inventory is recognized.

⁽g) With exception of open green space (turf) additional land area may be necessary to accommodate required support facilities such as walkways, buffer zones, parking, and restrooms. Additional land area may require approximately one and one-half times more than the minimum acreage stated, however, indoor basketball, pools and interior assembly space require four times more than the minimum stated.

Column 3 of Table A-3 identifies the number of facilities demanded in 2018. Column four identifies 2018 inventories available at public park sites. For softball, baseball, and soccer fields, the number of facilities identified in Column 5 assumes that separate fields would be required for organized game play and practice game play. In actual practice, an "organized game field" also counts as a "practice game field". This "sharing" eliminates double counting of fields that meet more than one need. Although game fields can be used as practice fields, all practice fields do not necessarily count as game fields. Therefore, practice fields do not count toward game field inventory. The sharing of fields has the net effect of reducing the overall acreage needs to accommodate facilities. Minimum area required for each facility is contained in Column 6. Column 7 identifies the minimum acreage totals for each type of facility.

Column 8 identifies the number of facilities currently demanded less existing supply of public park sites and quasi-public recreation facilities. An example of a quasi-public facility would be a school. Quasi-public sites provide access on a limited basis therefore only half of actual inventory is included in the column. The counting of "quasi-public" recreation facilities is a current practice. It increases the inventory of facilities that can be counted toward meeting current demand and therefore reduces the overall net needs. Column 9 identifies the minimum acreage totals for each type of facility after quasi-public inventory has been subtracted.

The last row of Table A-3 identifies the total amount of acreage necessary to accommodate existing needs. These needs are not the obligation of future development. The actual amount of acreage required could vary depending on where an individual facility is located, and based on space and facility standards considered reasonably related to the specific facility. One and one half times the minimum acreage is considered necessary to accommodate the specific facility. The additional half acre per minimum is needed to accommodate additional land area to provide for supporting features such as walkways to the facility, buffer zones around the facility (space between adjacent facilities), parking lot, and other related features. For example, a recreation facility with a minimum area requirement of two acres will generally necessitate an additional one-acre, or a total of three acres of land. Therefore, the actual amount of acreage required is one and one-half times the minimum acreage identified.

Methodology

The following paragraph describes how the values in the columns of Table A-3 have been calculated.

Using, for example, organized adult soccer; the facility demand ratio is one facility for every 13,300 persons. With a 2018 population of 270,596, there is a need for 20 organized adult soccer fields (270,596 divided by 13,300 equals 20.3). 20 fields minus 12 (number of existing facilities in parks capable of serving the organized adult soccer demand) equals eight fields. Multiplying eight fields by amount of land area required to accommodate one field (2.1 acres) results in a need for 16.8 acres of land area needed (8 x 2.1 acres = 16.8 acres). The number of fields and associated land area needed to accommodate fields can be further reduced when existing quasipublic organized soccer field inventory is considered. Eight existing quasipublic organized soccer fields currently exist. By subtracting eight fields (quasi-public) from eight fields (demand), the result is a net zero, meaning the demand is met.

As revealed in Table A-3, the demand for some recreational facilities currently exceeds available supply. Current shortages are due to the combined result of population increases resulting from the Montgomery annexation, new development both east and west of I-805, regulatory limitations on the ability of the City to exact parkland and improvements, and changing trends in demand for park and recreation facilities. Approximately 52 acres of land is needed to accommodate current facility demands if recreation facilities located in schools can be considered as part of the inventory available to meet demand. If available inventory excludes school recreation facilities, up to 337 additional acres of parkland would be required to meet existing recreational needs. Meeting this demand for land could include the acquisition of additional parkland, renovation of existing park sites, and the use of quasi-public lands.

F. Future Demand (2030)

Information from the needs analysis was also used to determine future recreation facility needs based on population increases between 2018 and 2030. Acreage needs as well as facility needs have been analyzed.

Table A-4 identifies the type and number of recreational facilities (non-building, building, and pools) required to meet the future demand. Similar to Table A-3, Table A-4 identifies the total number of facilities required to meet future demand.

Future quasi-public recreation facility inventory (school sites) has not been included in Table A-4. Inclusion of future school recreation facilities could be considered as an approach to reducing the future demand for public parkland. By evaluating existing patterns of use, it is logical and reasonable to assume that future school sites will meet some of the future recreation facility demand.

Based on growth forecast estimates, approximately 270 acres of land will be needed to accommodate future demand for recreation facilities when taking into

account the quasi-public facilities (Table A-4). Based on the inventory of future parks identified in Table 4-2new developments will provide approximately 508 acres of park land by 2030. Therefore adequate parkland acreage is available to accommodate the facility needs of the City at buildout. While a majority of the future demand for facilities can be met within planned public park sites, there will continue to be a need to rely on quasi-public facilities to augment recreation facility inventory since the maximum amount of parkland obligation of future development permitted under the Quimby Act is less than what is needed to accommodate the projected recreation facility needs.

G. Common Usable Open Spaces



In planned communities, developers have provided "common usable open space" usually maintained by HOAs and may contain the following: tot lots, pools, picnic shelters, etc. These recreation facilities aid in reducing the demand for public recreation facilities. Developers do not receive parkland credit for common useable open spaces but the City acknowledges that these areas do enhance the quality of life for the residents of these communities. Some projects do receive

Community Purpose Facilities (CPF) credit for these sites as part of the Development Services Department requirements related to new development.

Table A-4
Recreation Facility Demand (2030)*


Activity	Facility Demand Ratio (a)	2030 Facility Needs	2018 Facility Inventory	2030 Facilities Needs (less existing supply)	Minimum Area Required Per Facility (Acres)	2030 Minimum Acreage Need (b)	2018 Quasi-Public Supply (half actual) (c)	2030 Facility Needs (less existing & quasi- public supply)	2030 Acreage Need (Non-Multiplier)	2030 Acreage Need (Multiplier) (d)
Softball: Organized Youth Organized Adult Practice/Informal	1/21,600 1/27,800 1/8,000	16 12 43	21 21 21	-5 -9 22	2.00 2.00 2.00	0 0 0	13 6 28	0 0 0	0 0 0	0 0 0
Baseball: Organized Youth Practice/Informal	1/9,600 1/4,800	35 71	15 26	20 45	1.20 1.20	7.2 37.2 (f)	14 14	6 31	7.2 37.2	10.8 55.8
Organized Youth Football	1/66,650	5	29	-24	1.50	0	7	0	0	0
Soccer Organized Youth Organized Adult Practice/Informal	1/6,800 1/13,200 1/3,800	50 26 90	29 11 40	21 15 50	2.10 2.10 2.10	14.7 14.7 14.7 (f)	43 19 74	7 7 16	14.7 14.7 33.6	22.1 22.1 50.4
Picnicking	1/370	920	606	314	0.02	6.28	0	314	6.3	9.4
Playgrounds/ Tot Lots	1/1,950	174	100	74	0.15	5.4	38	36	5.4	8.1
Tennis	1/2,800	122	25	97	0.20	10.7	43.5	21	10.7	16
Basketball Indoor Game Indoor Practice Outdoor Informal	1/32,600 1/13,100 1/10,350	10 26 33	6 14 35	4 12 -2	0.20 0.20 0.20	0 0.2 0	5.5 11 73.5	0 1 0	0 0.2 0	0 0.8 0
Skateboarding	1/62,500	5	7	-2	0.20	0	1	0	0	0
Open Green Space (Acres) Dog parks	1/1,100 1/27,500	309 12	165 10	144	1.00 0.5	54.3 (f) 0.5	89.4 1	54 1	54.3 0.5	54.3 0.75
Interior Assembly Space (e)	n/a	354,776	166,600	188,176	N/A	2.48	80,02 5	108,151	2.5	9.93
Swimming (Public Pools) Recreation (f)	1/13,350	25	2	23	0.11	2.25	2.5	15	2.3	9
Total	at under cener					518.23			189.5	269.5

^{*}Needs Assessment under separate cover. Negative values represent overages.

- (a) Based on Chula Vista Recreation Needs Assessment, March 2006.
- (b) Minimum acreage need refers to the amount of land required to accommodate the dimensions of the facility.
- c) Quasi Public (Schools) provide access on a limited basis therefore only half of inventory is recognized.
- (d) With exception of open green space (turf) additional land area may be necessary to accommodate required support facilities such as walkways, buffer zones, parking, and restrooms. Additional land area may require approximately one and one-half times more than the minimum acreage stated, however, indoor basketball, pools and interior assembly space require four times more than the minimum stated.
- (e) Interior assembly space includes buildings such as community centers, annexes, gymnasiums, weight rooms, etc.
- (f) One pool equals 25 meters x 20 yards (0.11 Acres).

APPENDIX B

Recreation Needs Assessment 2006



Research Network Ltd.

Facts for Business Decisions

RECREATION NEEDS ASSESSMENT CHULA VISTA, CALIFORNIA

MARCH 2006

Prepared for:

The City of Chula Vista

Prepared by:
Research Network Ltd.
27001 La Paz Road, Suite 446
Mission Viejo, California 92691
Telephone: (949) 951-0120
FAX: (949) 951-0160

TABLE OF CONTENTS

<u>SECTIO</u>	N/SUBJECT - PAGE
ŀ.	INTRODUCTION
ΙΙ.	EXECUTIVE SUMMARY3
[]].	DEMOGRAPHIC ANALYSIS
	Historical Population Growth
	Historical Household Growth
	Historical Demographic Trends
	Forecast Population Growth
	Forecast Household Growth
	Forecast Demographic Trends
IV.	RANDOM SAMPLE TELEPHONE SURVEY
	Parks and Recreation Information Sources Used42
	Recreation Benefits
	Frequency of Recreation Facility Usage
	Reasons for Seldom Using Parks and Recreation Facilities
	Most Often Used Recreation Facility or Park
	Recreation Activities Participation
	Frequency of Recreation Program Usage
	Probable Use of Dog Park
	Rating the Priority for Ten Suggested Recreation Facilities
	One Recreation Facility Respondents Want
	Rating the Priority for Three Suggested Recreation Program Types 61
,	One Program, Class or Activity Wanted
	Household Description
	Age Distribution of Population
	Tenure in Chula Vista
٧.	SPORTS ORGANIZATIONS SURVEY
V1.	PUBLIC RECREATION FACILITIES INVENTORY
VII.	DEMAND AND NEEDS ANALYSIS

TABLE OF CONTENTS

<u>SE</u>	CTIO	N/SUBJECT		- <u>PAGE</u>
	1.	INTRODUCTION		, , , , 1
	11.	EXECUTIVE SUMMARY		3
	HL.	DEMOGRAPHIC ANALYSIS		6
		Historical Population Growth		9
		Historical Household Growth		11
		Historical Demographic Trends		13
		Forecast Population Growth		25
		Forecast Household Growth		28
		Forecast Demographic Trends		30
	IV.	RANDOM SAMPLE TELEPHONE SURVEY		42
•		Parks and Recreation Information Sources Used		42
		Recreation Benefits		44
		Frequency of Recreation Facility Usage		45
		Reasons for Seldom Using Parks and Recreation Facilities		47
		Most Often Used Recreation Facility or Park		48
		Recreation Activities Participation		49
		Frequency of Recreation Program Usage		54
		Probable Use of Dog Park		57
		Rating the Priority for Ten Suggested Recreation Facilities		58
		One Recreation Facility Respondents Want		60
		Rating the Priority for Three Suggested Recreation Program Types		61
		One Program, Class or Activity Wanted		62
		Household Description	. , ,	64
		Age Distribution of Population		65
		Tenure in Chula Vista		66
	٧.	SPORTS ORGANIZATIONS SURVEY		, . , 68
	VI.	PUBLIC RECREATION FACILITIES INVENTORY	,	72
	VII.	DEMAND AND NEEDS ANALYSIS	<i>.</i>	, 74

Input to the Demand and Needs Analysis	74
Recreation Demand and Needs Analysis	
APPENDIX	
Exhibits	

I. Introduction

Research Network Ltd. offers for your review the results of a parks and recreation needs assessment conducted for the City of Chula Vista, California.

The primary objectives of this work effort included the estimation of current and forecast recreation needs among residents of the City as well six subareas¹. Development of a foundation of information to enable the preparation of such estimates required a multi-task approach. Tasks included in this approach included:

- An analysis of historical (1990, 2000, 2005) and forecast (2030) population and household volumes for the City, the six subareas, the South Suburban Subregion,² and San Diego County.
- II An analysis of historical (2000) and forecast (2030) demography for residents of the City, the six subareas, the and San Diego County.
- II A random sample telephone survey current (2005) households of the City of Chula Vista as well as residents of housing deemed exemplary of anticipated development within Northwest Chula Vista.
- II A self-administered survey of representatives of thirty sports organizations active in the City of Chula Vista.
- II Compilation of existing and forecast public recreation facilities by type facility, by provider (City, School, or Other) as well as for the six subareas of the City has been prepared by City Staff for inclusion in this analysis.
- If An analysis of the demand and needs for a menu of twenty types of recreation facilities by the current and future residents of Chula Vista and the six subareas.

This document is presented in the following sections. Each section discussion includes analysis and graphics for each of the following subject areas.

¹ Northwest Chula Vista, Southwest Chula Vista, West Chula Vista (Total), East Chula Vista (Non-Otay Ranch), East Chula Vista (Otay Ranch) and East Chula Vista (Total),

² The South Suburban Subregion includes SANDAG Subregional Areas 20, 21 and 22 which encompass the City of Chula Vista, Sweetwater, and South Bay.

Section III, Demographic Analysis
Section IV, Random Sample Telephone Survey
Section V, Sports Organizations Survey
Section VI, Public Recreation Facility Inventory
Section VII, Demand and Needs Analysis

Appendix

II. Executive Summary

Highlights

After a careful review, Research Network Ltd. has gleaned the following highlights of the Recreation Needs Assessment:

Resident Population Growth - Historical and Forecast Population growth in Chula Vista during the 1990's occurred at a 2.5% rate per year, with 72% of this growth in the City located in the Non-Otay Ranch area of East Chula Vista. During the 2000 to 2005 period, the growth rate increased to a 4.8% annual rate, with 88% of this growth in the City located in East Chula Vista.

Growth in Chula Vista's resident population during the last half of the current decade is expected to occur at a lower rate than estimated in the first half of this decade and greater than the rate evidenced during the decade of the 1990's. This forecast growth in the City is expected to primarily occur in the Otay Ranch area of East Chula Vista. Examining the forecast from 2010 to 2030, Chula Vista is forecast to experience a significant slowing in its rate of population growth.

Resident Population Age Profile - Historical and Forecast The number of Chula Vista residents by age group grew between 1990 and 2000 in all age categories except residents aged 20 to 24 years of age, with the greatest growth evidenced among City residents 45 to 54 years, those 10 to 14 years of age, residents 35 to 44 years, and among residents 5 to 9 years of age.

Examining the 2000 population of the City by age, 16.4% of residents were 5 to 14 years of age (the primary youth sports population group), while adult recreation consumers aged 20 to 54 years constituted 50.0% of City residents and seniors 55 and over comprised 18.4% of City residents.

A review of the forecast 2030 population of the City by age, seniors 55 and over are forecast to increase in volume by 178.7% while adult recreation consumers aged 20 to 54 years are forecast to grow 59%, and children age 5 to 14 years is expected to grow 30.5% between 2000 and 2030.

Resident Race/Ethnicity Profile - Historical and Forecast The City of Chula Vista population was 49.7% Hispanic as of 2000 with the second largest racial/ethnic group being White (at 31.9%.) Other significant population groups in the City in The tested recreation activities cited as being undertaken by the largest portion of Chula Vista residents surveyed were Passive Use of Open Green Space or Lawn Areas in Parks or Recreation Facilities (80%), Picnicking in Public Parks (78%), Use of Play Equipment/Tot Lots (41%), and Swimming in Public Pools for Recreation, Exercise or Lessons (37%).

"Frequent Users" (patrons of programs at least 3 times per month) comprised 37% of the entire sample of households polled regarding usage of Indoor Programs for Children Less than 18 Years of Age; 23% of the sample interviewed regarding Outdoor Recreation Programs; and 20% of those polled about participation in Indoor Programs for Adults 18 Years or Older.

"Moderate Users" (patrons of programs 2 to 24 times annually) constituted an additional 14% to 21% of the households interviewed and the remainder (46% to 66%) was labeled "Light/Non Users" (patrons of programs once per year and non-users). Between 36% and 60% of Chula Vista residents polled reported not using the types of programs tested at all in the past year.

Three of every four residents (76%) stated they would likely not use a dog park. An additional 15% stated they would likely be "frequent users" of such a facility (patrons of the dog park at least 3 times per month.)

Suggested recreation facilities garnering the largest "high need" responses included Playgrounds/ Tot Lots, New Open Grass/Lawn Areas in Parks and Recreation Facilities and Fields for Outdoor Team Sports: Baseball, Softball, Football, Soccer as well as Aquatic Facilities, Roller Skating or Skate Boarding Facilities, Picnic Facilities, Off-Leash Dog Areas or Dog Park, Indoor Sport Courts: Volleyball, Badminton, Soccer, Table Tennis, and Basketball Courts.

When asked what one recreation facility respondents would like to see added in the City, answers garnering the largest number of responses included a Recreation Pool, a desire for No New or Improved Facilities, Picnic Facilities, Playgrounds/Tot Lots, Bike/Jog Paths, and Dog Park.

The share of Chula Vista respondents rating suggested recreation programs as a "high need" ranged from 28% for Classes or Programs for Adults 18 Years of age or Older to 59% for Classes or Programs for Children Under 18 Years of Age.

2000 included Asian/Pacific Islander (12.3%) and Black (4.6%) descriptions.

Population growth during 1990 to 2000 in both the City and the County was focused in the groups other than White. For instance, the Hispanic group grew 82.1% in the City from 1990 to 2000, the Asian/Pacific Islander group grew 107.6%, the Black population group grew 48.8%, while the White population declined 12.5%.

Analyzing the volume of City population in each racial/ethnic group in 2030, all groups are expected to grow with the exception of the White population (expected to decline by 46.5% between 2000 and 2030).

Random Sample Telephone Survey

The sources of recreation information cited most often as used by respondents included "Internet" (17%), "City of Chula Vista" or "Newspaper" (each 11%), "Phone Book," "City of Chula Vista Website," and "Information Postings at Recreation Sites" (each 10%). Together, these six response groups were volunteered by nearly seven of every ten residents interviewed (69%.)

When asked about the recreation benefits they seek, half of the Chula Vista households polled (50%) stated that they seek "physical fitness, health and well-being" benefits from their recreation choices. An additional three in ten Chula Vista respondents (27%) replied that "opportunities to gather and socialize with others" is the primary benefit they seek from recreation. The benefit of "learning opportunities for hobby, self-improvement or career development" was a priority for 15% of the Chula Vista's responding residents while 8% cited benefitting from recreational opportunities to "give back to the community through volunteer work."

Half (50%) of the sample of Chula Vista respondents described themselves as a "Frequent User" of parks and recreation facilities (patrons of facilities at least 3 times per month.) More than one of every three Chula Vista residents polled (36%) was "Moderate Users" (patrons of facilities at least 2 to 24 times annually) of recreation facilities, while 14% was labeled "Light/Non Users" (patrons of facilities once per year and non-users.)

City respondents asked to identify the park or recreation facility they most often use frequently identified Heritage Park, J Street Marina, None, Balboa Park, Rohr Park, Cottonwood Park, Chula Vista Community Park, Marina View/Bayfront Park, and Parkway Community Center.

When queried regarding what one program, class or activity their household would most like to see added in Chula Vista, respondents most often volunteered a Desire for No New Programs, Before or After School Day Care, Swimming Lessons, Soccer Classes, and Aerobics, Spinning, or Fitness Instruction or Classes, Music Instruction or Classes, Pre-School Care, Baseball or Softball, and Dance Instruction or Classes.

Sports Organizations Representative Survey

Sports organizations surveyed reported serving the recreation interests of more than 10,000 members living in Chula Vista, 85% of whom participate in youth sports. Responses regarding facility maintenance revealed that 50% of the organizations rated maintenance as "good" while another 29% rated maintenance as "excellent." Nearly three of every four organizations paying fees identified the amount to be "about right." Without exception, each of the organizations surveyed identified facility or amenity needs.

Recreation Facility Demand and Needs Analysis - Historical and Forecast

On a City-wide basis, there is a need for baseball fields for youth practice, soccer fields for organized youth and adult games, picnic tables, playgrounds or tot lots, swimming pools for recreation, tennis courts, skating/skate boarding facility, open green space, and dog parks. In contrast, facility surpluses were found in softball fields, baseball fields for youth organized games, football fields for youth, soccer fields for youth practice, indoor basketball courts, outdoor basketball courts, and indoor classroom space.

The City-wide need for soccer fields, picnic tables, tennis courts, skating/skate boarding facility, and open green space is exclusively a reflection of deficits located in the West Chula Vista area. There is a shortage of baseball practice fields, playgrounds/tot lots, and swimming pools for recreation in both the Western and Eastern areas of the City. In contrast, facility surpluses in the Western and Eastern areas of the City were found in softball fields for organized youth games and practice, baseball fields for youth organized games, indoor basketball courts, and outdoor basketball courts.

Forecasting to 2030, it is projected that there will be a continuing shortage of baseball fields for youth practice, playgrounds or tot lots, and swimming pools for recreation in the City. There is a greater projected need for facilities in the West Chula Vista area, where estimates show a need for softball fields for organized adult games, baseball fields for youth organized games and practice, football fields for youth, soccer fields for

youth and adult organized games, picnic tables, playgrounds/tot lots, swimming pools for recreation, tennis courts, indoor basketball courts, skating/skate boarding facility, and dog parks. In the Eastern area of the City, shortages are projected for baseball fields for youth practice, playgrounds/tot lots, and swimming pools for recreation.

7

III. DEMOGRAPHIC ANALYSIS

Understanding the demographic context of the City can create a valuable perspective for understanding current parks and recreation facility and program requirements and, moreover, for anticipating parks and recreation facility and program needs in the future. Demographic characteristics such as age, presence of children, ethnicity and income have been demonstrated in past research to have a relationship to recreating patterns and needs. For those reasons, historical change and emerging directions of the resident population demography of Chula Vista are important considerations as the community plans for and moves forward into its preferred future. Three demographic analyses have been prepared as a foundation for understanding Chula Vista residents' recreation needs and preferences now and in the future.

- A historical review of population and household growth as well as demographic trends for residents of the City, six subareas of the City,³ the South Suburban Subregion,⁴ and the County as a whole for perspective, examining data from the Federal Census as of 1990 and 2000. The Census data describes the size and make-up of a community and how it is changing over time, using many demographic factors, such as total population and households, age, presence of children, household size, ethnicity, and income. The review of the City demography is also analyzed for six subareas all of which is put in context by examining the regional South Suburban Subregion and County figures as perspective.
- An updated review of growth for residents of the City and its six subareas based on population
 and household estimates provided by the California Department of Finance and San Diego
 Association of Governments (SANDAG) for the City, its six subareas, the South Suburban
 Subregion and the County.
- A forecast of population and household growth as well as demography (age and ethnicity) for the City, its six subareas, the South Suburban Subregion, and the County, relying upon the State Department of Finance and San Diego Association of Governments (SANDAG) estimates and forecasts.

³ Northwest Chula Vista, Southwest Chula Vista, West Chula Vista (Total), East Chula Vista (Non-Otay Ranch), East Chula Vista (Otay Ranch) and East Chula Vista (Total).

⁴ The South Suburban Subregion Includes SANDAG Subregional Areas 20, 21 and 22 which encompass the City of Chula Vista, Sweetwater, and South Bay.

HISTORICAL POPULATION GROWTH

Table 1, Historical Population Growth, presents a fifteen-year history of population growth within Chula Vista, its subareas, the referenced South Suburban Subregion and San Diego County. As Table 1 illustrates, population growth in Chula Vista during the 1990's occurred at a 2.5% rate per year, with approximately 3,800 new City residents documented each year on average. This growth in the City primarily occurred in the Non-Otay Ranch area of East Chula Vista, which posted a growth rate of 5.9%, with nearly 2,800 new residents documented each year on average; 72% of the City's average number of new residents.

The City growth rate of 2.5% annually between 1990 and 2000 compares with a 1.6% rate of growth within the South Suburban Subregion and a 1.2% rate for the County as a whole. Thus, the City of Chula Vista's population growth during the decade of the 1990's was above the rate in both the Subregion and the County overall. Further, the nominal average annual growth in residents of Chula Vista (at 3,800) represented 84% of the growth documented in the South Suburban Region (at 4,600 per year) and 12% of the County's growth (at 31,600 annually).

Table 1 further details population figures for the six subareas of the City of Chula Vista, including subareas referred to as East Chula Vista and West Chula Vista (east or west of the 805 Freeway). As Table 1 reveals, population growth trends during the decade of the 1990's varied significantly when comparing the two major subareas of the City.

While the growth rate in the predominately developed West Chula Vista subarea stood at 0.9% annually during the 1990 to 2000 period, the comparable figure for East Chula Vista was 6.2%. The actual average number of residents added in each area per year revealed a similar discrepancy during that time frame (900 in the West vs. 2,900 in the East). Further investigation of growth documented in East Chula Vista reveals that 94% of the growth in this region of the City was located in the Non-Otay Ranch area of East Chula Vista during the decade prior to 2000.

Examining the first five years of the current decade, Chula Vista has experienced an increase in its rate of population growth, to a 4.8% annual rate, representing 9,000 new residents each year, more than double (137%) the average number of residents added each year during the 1990's. Chula Vista's rate of population growth during the 2000 to 2005 time frame (at 4.8%) is also above that reflected for the South Suburban Subregion (3.3%) and the County (1.6%).

iable I HISTORICAL POPULATION GROWTH CITY OF CHULA VISTA, SOUTH SUBURBAN SUBREGION AND SAN DIEGO COUNTY 1990 - 2005	Table 1 ORICAL POPULATIO TH SUBURBAN SUI 1990 - 2005	Table 1 HISTORICAL POPULATION GROWTH SOUTH SUBURBAN SUBREGIÓN AN 1990 - 2005	TH ND SAN DIEG	SO COUNTY	
	1990	1995	2000	2004	2005
Northwest Chula Vista	45,944	49,689	50,403	53,252	53,433
Southwest Chula Vista	53,601	57,443	58,236	61,566	61,643
West Chula Vista Subtotal	99,545	107,132	108,639	114,818	115,076
Otay Ranch Area of East Chula Vista	0	0	1,689	18,596	24,245
Non-Otay Ranch Area of East Chula Vista	35,617	42,391	63,228	76,022	79,627
East Chula Vista Subtotal	35,617	42,391	64,917	94,618	103,872
Chula Vista	135,162	149,523	173,556	209,436	218,948
South Suburban Subregion	261,694	280,423	307,469	351,400	361,183
San Diego County (000)	2,498,016	2,658,584	2,813,833	3,017,204	3,049,624
			Average A	Average Annual Change	
		1990	- 2000	2000	-2005
	·	#	%	#	%
Northwest Chula Vista		446	0.9%	909	1.2%
Southwest Chula Vista		464	0.8%	681	1.1%
West Chula Vista Subtotal		606	%6.0	1,287	1.2%
Otay Ranch Area of East Chula Vista	_	169	NA	4,511	70.4%
Non-Otay Ranch Area of East Chula Vista		2,761	2.9%	3,280	4.7%
East Chula Vista Subtotal		2,930	6.2%	7,791	%6.6
Chula Vista		3,839	2.5%	9,078	4.8%
South Suburban Region		4,578	1.6%	10,743	3.3%
San Diego County (000)		31,582	1.2%	47,158	1.6%
Source: US Bureau of the Census; SANDAG; Department of Finance; City of Chula Vista; Research Network Ltd.,	oartment of Fina	ince; City of Chu	ıla Vista; Rese	arch Network Lt	d., 6/05

Focusing upon the subareas of the City of Chula Vista, population growth in each subarea was faster during the 2000 to 2005 time frame than during the decade of the 1990's, except for the Non-Otay Ranch area of East Chula Vista, which experienced a decline from a 5.9% annual growth rate to 4.7%. Of the 9,000 new residents documented in the City each of the past five years, 86% were residents of East Chula Vista (7,800 per year on average). These new East Chula Vista residents were slightly more often found in Otay Ranch (58%) than in the Non-Otay Ranch subarea (42%).

HISTORICAL HOUSEHOLD GROWTH

Table 2, Historical Household Growth, presents a fifteen-year history of household growth within Chula Vista, its subareas, the referenced South Suburban Subregion and San Diego County. As Table 2 illustrates, household growth in Chula Vista during the 1990's occurred at a 1.9% rate per year, with approximately 1,000 new City households documented each year on average. The 1.9% household growth rate during the decade preceding 2000 compares with a 2.5% population growth rate discussed in the previous section of this analysis. Moreover, while the household growth average annually stood at 1,000, the population growth was documented at 3,800 residents, inferring a population per household average of 3.8 persons for these new households.

However, such an inference is a less likely explanation than the potential that existing Chula Vista households were growing and contributing to the population growth along with population accruing from new households. Consider the comparison of 1990's average population (900) and household (100) growth annually in West Chula Vista which resulted in a population per household average of 8.7 persons for new households as evidence that population growth must be occurring in existing households as well as in new households.

The annual growth in the City households during the 1990's primarily occurred in the Non-Otay Ranch area of East Chula Vista, which posted a growth rate of 5.7%, with approximately 800 new households documented each year on average; 84% of the City's average number of new households. The comparison of 1990's population and household growth within the Non-Otay Ranch area of East Chula Vista infers a population per household average of 3.31 persons for these new households. The City household growth rate of 1.9% annually between 1990 and 2000 compares with a 1.3% rate of growth within the South Suburban Subregion and a 1.1% rate for the County as a whole.

Table 2 HISTORICAL HOUSEHOLD GROWTH CITY OF CHULA VISTA, SOUTH SUBURBAN SUBREGION AND SAN DIEGO COUNTY 1990 - 2005	Table 2 HISTORICAL HOUSEHOLD GROWTH SOUTH SUBURBAN SUBREGION AN 1990 - 2005	2 HOLD GROWT SUBREGION A 305	H ND SAN DIEG	SO COUNTY	
	1990	1995	2000	2004	2005
Northwest Chula Vista	18,587	18,174	19,244	19,574	19,906
Southwest Chula Vista	17,992	17,563	18,377	18,737	18,914
West Chula Vista Subtotal	36,579	35,737	37,621	38,311	38,820
Otay Ranch Area of East Chula Vista	0	0	200	5,708	7,883
Non-Otay Ranch Area of East Chula Vista	11,245	16,111	19,584	25,682	28,237
East Chula Vista Subtotal	11,245	16,111	20,084	31,390	36,120
Chula Vista	47,824	51,848	57,705	69,701	74,940
South Suburban Subregion	83,009	86,994	94,080	108,083	110,367
San Diego County (000)	887,403	931,362	994,677	1,045,812	1,057,564
			Average A	Average Annual Change	
	٠	1990 -	2000	2000	- 2005
		#	%	#	%
Northwest Chula Vista		99	0.3%	132	%2'0
Southwest Chula Vista		39	0.2%	107	%9'0
West Chula Vista Subtotal		104	0.3%	240	%9'0
Otay Ranch Area of East Chula Vista		20	N A	1,477	73.6%
Non-Otay Ranch Area of East Chula Vista		834	2.7%	1,731	7.6%
East Chula Vista Subtotal		884	8.0%	3,207	12.5%
Chula Vista		988	1.9%	3,447	5.4%
South Suburban Region		1,107	1.3%	3,257	3.2%
San Diego County (000)		10,727	1.1%	12,577	1.2%
Source: US Bureau of the Census; SANDAG; Department of Finance; City of Chula Vista; Research Network Ltd.,	oartment of Fina	nce; City of Chu	la Vista; Rese	arch Network Lt	d., 6/05

Thus, the City of Chula Vista's household growth during the decade of the 1990's was above the rate in both the Subregion and the County overall. Further, the nominal average annual growth in households of Chula Vista (at 1,000) represented 89% of the growth documented in the South Suburban Region (at 1,100 per year) and 9% of the County's growth (at 10,700 annually).

Table 2 further details household figures for the six subareas of the City of Chula Vista, including subareas referred to as East Chula Vista and West Chula Vista (east or west of the 805 Freeway). As Table 2 reveals, household growth trends during the decade of the 1990's varied significantly when comparing the two major subareas of the City.

While the growth rate in the predominately developed West Chula Vista subarea stood at 0.3% annually during the 1990 to 2000 period, the comparable figure for East Chula Vista was 6.0%. The actual average number of new households in each area per year revealed a similar discrepancy during that time frame (100 in the West vs. 900 in the East). Further investigation of growth documented in East Chula Vista reveals that 94% of the growth in this region of the City was located in the Non-Otay Ranch area of East Chula Vista during the decade prior to 2000.

Examining the first five years of the current decade, Chula Vista has experienced an increase in its rate of household growth, to a 5.4% annual rate, representing 3,400 new households each year, more than triple (249%) the average number of households added each year during the 1990's. Chula Vista's rate of household growth during the 2000 to 2005 time frame (at 5.4%) is also above that reflected for the South Suburban Subregion (3.2%) and the County (1.2%).

Focusing upon the subareas of the City of Chula Vista, household growth in each subarea was faster during the 2000 to 2005 time frame than during the decade of the 1990's. Of the 3,400 new households documented in the City each of the past five years, 93% were residents of East Chula Vista (3,200 per year on average). These new East Chula Vista residents were slightly more often found in Non-Otay Ranch (54%) than in the Otay Ranch subarea (46%).

HISTORICAL DEMOGRAPHIC TRENDS

To enhance the analysis of population and household growth previously provided, a collection of demographic characteristics for the resident population was compiled from the Federal Census of

1990 and, for comparison 2000. This collection of characteristics has been prepared for the County, City, and six City subareas and is presented in Tables 3 through 6.

Chula Vista City and San Diego County Demographic Trends

Table 3 presents a comparison of demographic characteristics in 1990 and 2000 for the City of Chula Vista and San Diego County. Table 3 highlights the following demographic trends.

- Average household size⁵ has grown 7.2% in the City; from 2.79 persons per household in 1990 to 2.99 persons per household in 2000, a larger growth trend than that observed in the County (from 2.69 in 1990 to 2.73 in 2000, up 1.5%).
- The median household income in the City was 4.7% below the median figure for San Diego County in 2000. Further, the median income figure in the City grew faster during the 1990 to 2000 period (40.1% vs. 34.4% in the County.)
- The number of Chula Vista residents by age group grew between 1990 and 2000 in all age categories except residents aged 20 to 24 years of age (down 3.2%). The greatest growth was evidenced among City residents 45 to 54 years (60.4%), those 10 to 14 years of age (57.2%), residents 35 to 44 years (49.9%) and among residents 5 to 9 years of age (49.2%). This pattern of growth in the City's population by age group was mirrored by a comparable pattern among County residents. The distinguishing trends noted in the County resident demography comparison included a decline in residents age 25 to 34 years (down 11.2% compared with modest growth in this age group for the City), and modest growth in residents under 5 years of age (1.7% compared with a 20.6% growth in this age group for the City).
- Examining the 2000 population of the City by age, 16.4% of residents were 5 to 14 years of age (the primary youth sports population group) compared with 14.7% of the County residents. Adult recreation consumers aged 20 to 54 years constituted 50.0% of City residents in contrast with 52.8% of County residents. Seniors 55 and over comprised 18.4% of City residents and 18.5% of County residents. As a result of the distribution by age, the median age in Chula Vista stood at 33 years in 2000 (up from 31.5 years in 1990) compared to a 2000 County median of 33.2 years (up from 30.7 years in 1990.)
- The City of Chula Vista population was 49.7% Hispanic as of 2000 with the second largest racial/ethnic group being White (at 31.9%.) Significant population groups in the City in 2000

Research Network Ltd.

⁵ The average number of people per household.

Table 3
DEMOGRAPHIC TRENDS IN THE CITY OF CHULA VISTA

	1990	2000	Change	1990	2000	Change
	Chula	Vista		Cou	nty	
Total Population	135,162	173,556	28.4%	2,498,016	2,813,833	12.6%
Occupied Housing Units	47,824	57,705	20.7%	887,403	994,677	12.1%
Persons Per Household	2.79	2.99	7.2%	2.69	2.73	1.5%
Median Household Income (\$)	32,012	44,861	40.1%	35,022	47,067	34.4%
Percent of Population by Age:						
Under 5 years	8.3%	7 8%	20.6%	7.8%	7.1%	1.7%
5 to 9 years	7.2%	8.4%	49.2%	7.0%	7.6%	21.5%
10 to 14 years	6.5%	8.0%	57.2%	6.1%	7.1%	31.2%
15 to 19 years	6.9%	7.4%	37.0%	6.9%	7.1%	15.2%
20 to 24 years	8.7%	6.6%	-3.2%	10,1%	8.2%	-8.2%
25 to 34 years	18.9%	15.2%	3.1%	20.0%	15.8%	-11.2%
35 to 44 years	14.0%	16.4%	49.9%	15.2%	16.3%	20.4%
45 to 54 years	9.5%	11.8%	60.4%	8.8%	12.5%	59.8%
55 to 64 years	8.3%	7.4%	15.9%	7.1%	7.3%	15.4%
65 years and over	11.7%	11.0%	21.3%	10.9%	11.2%	14.9%
Median Age	31.5	33.0	4.8%	30.7	33.2	8.1%
Percent of Population by Race:						
Non-Hispanic White	49.8%	31.9%	-12.5%	65.4%	54.6%	-1.29
Non-Hispanic Black	4.2%	4.6%	48.8%	6.0%	5.9%	16.4%
Non-Hispanic Asian/Pac Island	8.1%	12.3%	107.6%	7.4%	10.3%	64.5%
Non-Hispanic Other*	0.7%	1.5%	208.4%	0.8%	2.0%	205,7%
Hispanic	37,3%	49.7%	82.1%	20.4%	27.2%	57.6%
Percent of Households That Are:						
Families	72.7%	75.5%	11.6%	67,5%	66.7%	10.6%
Families with Children <18 years	39.0%	45.0%	24.1%	35.2%	36.8%	17.09
Non-families	27.3%	24.5%	1.5%	32.5%	33.3%	15.19
One-person households	21.8%	19.5%	1.5%	22.9%	24.2%	18,4%
All households with children <18	39.5%	45.3%	23.5%	35.8%	37.2%	16.4%
Percent of Households that are:						
Owners	47.3%	57.5%	53.1%	48.6%	55.4%	44.29
Renters	52.7%	42.5%	9.5%	51.4%	44.6%	9.5%
Median Housing Value (\$)	164,000	187,100	14.1%	186,700	212,000	13.6%
Median Rent (\$)	540	664	23.0%	564	710	25.9%

Source: U.S. Bureau of the Census; Research Network Ltd., 8/05

included Asian/Pacific Islander (12.3%) and Black (4.6%) descriptions. The largest population group in the County was White (54.6%) and the second largest group (Hispanic) was 27.2% in 2000. Other significant County population groups included Asian/Pacific Islander (10.3%) and Black (5.9%) descriptions.

- Population growth during 1990 to 2000 in both the City and the County was focused in the groups other than White. For instance, the Hispanic group grew 82.1% in the City from 1990 to 2000 and 57.6% in the County. The Asian/Pacific Islander group grew 107.6% in the City from 1990 to 2000 and 64.5% in the County. The Black population group grew 48.8% in the City during the 1990's and 16.4% in the County. The White population declined 12.5% in the City and 1.2% in the County.
- More than four in ten City households (45.3%) in 2000 were households with children less than 18 years, having grown 23.5% from 1990. In contrast, the County share of households with children stood at 37.2% in 2000, growing 16.4% since 1990. The fastest growing household type in the City from 1990 to 2000 was families with children (up 24.1%.) By comparison, the fastest growing household type in the County was one-person households (up 18.4%.)
- The City's proportion of homeowners has grown dramatically over the ten-year period between Censuses (53.1%), comparable to the County trend (up 44.2%). A majority of 2000 households are homeowners in the City (57.5%) and the County (55.4%).
- The median housing value of \$187,100 in Chula Vista in 2000 is 11.7% below the median value of \$212,000 in the County as a whole.
- Rental rates in the City are also 6.5% below those in San Diego County in 2000.

East and West Chula Vista Demographic Trends

Table 4 presents a comparison of demographic characteristics in 1990 and 2000 for East and West Chula Vista (east and west of 805 Freeway). Table 4 highlights the following demographic trends.

- Average household size⁶ has grown 6.3% in the Western share of the City; from 2.72 persons
 per household in 1990 to 2.89 persons per household in 2000, a much larger growth trend than
 that observed in East Chula Vista (from 3.18 in 1990 to 3.23 in 2000, up 1.6%).
- The median household income in West Chula Vista evidenced 27.3% growth between 1990 and 2000, similar to the growth in income documented in the East (27.2%). Further, the 2000

⁶ The average number of people per household.

Table 4
DEMOGRAPHIC TRENDS IN EAST AND WEST CHULA VISTA

	1990	2000	Change	1990	2000	Change
	West	of 805		East of	805	
Total Population	99,545	108,639	9.1%	35,792	64,917	81.4%
Occupied Housing Units	36,579	37,621	2.8%	11,245	20,084	78.6%
Persons Per Household	2.72	2.89	6.3%	3.18	3.23	1.6%
Median Household Income (\$)	27,414	34,911	27.3%	53,747	68,371	27.2%
Percent of Population by Age:						
Under 5 years	8.4%	7.7%	-1.4%	7.7%	8.0%	35.19
5 to 9 years	7.0%	8.2%	25.8%	7.9%	8.7%	42.5%
10 to 14 years	6.1%	7.7%	34.8%	8.0%	8.6%	40.49
15 to 19 years	6.5%	7.4%	21.4%	7.9%	7.4%	20.89
20 to 24 years	9.4%	7.4%	-15.5%	6.3%	5.1%	5.0%
25 to 34 years	19.4%	15.2%	-16.2%	16.6%	15.2%	19.19
35 to 44 years	12.6%	15.0%	27.7%	18.2%	18.8%	34.3%
45 to 54 years	8.7%	10.8%	33.2%	12.4%	13.6%	42.49
55 to 64 years	8.5%	7.4%	-7.1%	8.1%	7.5%	19.7%
65 years and over	13.5%	13.4%	6.4%	6.8%	7.0%	33.3%
Median Age	31.5	32.6	3.5%	32,3	33.0	2.2%
Percent of Population by Race:						
Non-Hispanic White	48.7%	30.0%	-29.7%	58.7%	35.2%	-17.7%
Non-Hispanic Black	4.6%	4.6%	15.6%	2.9%	4.6%	121.59
Non-Hispanic Asian/Pac Island	5.7%	6.6%	32.6%	12.1%	21.8%	148.29
Non-Hispanic Other*	0.8%	1.6%	140.9%	0.5%	2.3%	524.5%
Hispanic	40.3%	57.2%	61.9%	25.9%	36.0%	90.79
Percent of Households That Are:						
Families	69.3%	70.4%	2.6%	84,0%	85.0%	29.1%
Families with Children <18 years	36.1%	41.2%	15.3%	47.4%	52.0%	40.09
Non-families	30.7%	29.6%	-2.5%	16.0%	15.0%	19.89
One-person households	24.7%	23.9%	-2.2%	11.8%	11.1%	20,29
All households with children <18	36.7%	41.6%	14.7%	47.8%	52.3%	39.69
Percent of Households that are:						
Owners	38.2%	45.3%	41.5%	76.8%	80.6%	66,19
Renters	61.8%	54.7%	5.6%	23.2%	19.4%	33,09
Median Housing Value (\$)	147,488	157,106	6.5%	224,117	373,099	66.59
Median Rent (\$)	524	635	21,2%	748	1,048	40.19

Source: U.S. Bureau of the Census; Research Network Ltd., 8/05

median income figure in the West was approximately half of the figure reported for the East (\$34,911 vs. \$68,371).

- The number of West Chula Vista residents by age group grew between 1990 and 2000 in age categories for residents aged 5 to 19 years of age, 35 to 54 years of age, and 65 years or over. The greatest growth was evidenced among residents 10 to 14 years of age (34.8%), those 45 to 54 years (33.2%), residents 35 to 44 years (27.7%) and among residents 5 to 9 years of age (25.8%). The most significant declines in West Chula Vista residents by age were documented in the 20 to 34 years group. The number of East Chula Vista residents by age group grew between 1990 and 2000 in all age categories. The greatest growth was evidenced among residents 5 to 14 years of age, those 45 to 54 years, residents less than 5 years, 35 to 44 years and among residents 65 years or over.
- Examining the 2000 population of the West by age, 15.9% of residents were 5 to 14 years of age (the primary youth sports population group) compared with 17.3% of East Chula Vista residents. Adult recreation consumers aged 20 to 54 years constituted 48.4% of West residents in contrast with 52.7% of East residents. Seniors 55 and over comprised 20.8% of West residents and 14.5% of East residents. As a result of the distribution by age, the median age in West Chula Vista stood at 32.6 years in 2000 (up from 31.5 years in 1990) compared to a 2000 East median of 33 years (up from 32.3 years in 1990.)
- The West Chula Vista population was 57.2% Hispanic as of 2000 with the second largest racial/ethnic group being White (at 30.0%.) Significant population groups in the West in 2000 included Asian/Pacific Islander (6.6%) and Black (4.6%) descriptions. The largest population group in the East was Hispanic (36.0%) and the second largest group (White) was 35.2% in 2000. Other significant East Chula Vista population groups included Asian/Pacific Islander (21.8%) and Black (4.6%) descriptions.
- Population growth in both the West and the East was focused in the groups other than White. For instance, the Hispanic group grew 61.9% in the West from 1990 to 2000 and 90.7% in the East. The Asian/Pacific Islander group grew 32.6% in the West from 1990 to 2000 and 148.2% in the East. The Black population group grew 15.6% in the West during the 1990's and 121.5% in the East. The White population declined 29.7% in the West and 17.7% in the East.
- More than four in ten West Chula Vista households (41.6%) in 2000 were households with children less than 18 years having grown 14.7% from 1990. In contrast, the East share of households with children stood at 52.3% in 2000, growing 39.6% since 1990. The fastest growing household type in the West from 1990 to 2000 was families with children (up 15.3%.)

By comparison, the fastest growing household type in the East was also families with children (up 40.0%.)

- The West's proportion of homeowners has grown dramatically over the ten-year period between Censuses (41.5%), comparable to the East trend (up 66.1%). A majority of 2000 households are renters in the West (54.7%) compared with the majority in the East being homeowners (80.6%).
- The median housing value of \$157,106 in West Chula Vista in 2000 is less than half the median value of \$373,099 in the East.
- Rental rates in the West are also 39.4% below those in the East in 2000.

Northwest and Southwest Chula Vista Demographic Trends

Table 5 presents a comparison of demographic characteristics in 1990 and 2000 for Northwest and Southwest Chula Vista (west of 805 Freeway, north or south of L Street). Table 5 highlights the following demographic trends.

- Average household size⁷ has grown 6.1% in the Northwestern share of the City; from 2.47 persons per household in 1990 to 2.62 persons per household in 2000, a comparable growth trend to that observed in Southwest Chula Vista (from 2.98 in 1990 to 3.17 in 2000, up 6.4%).
- The median household income in Northwest Chula Vista evidenced 30.3% growth between 1990 and 2000, higher than the growth in income documented in the Southwest (23.2%). Further, the 2000 median income figure in the Northwest was comparable to the figure reported for the Southwest (\$34,345 vs. \$35,462).
- The number of Northwest Chula Vista residents by age group grew between 1990 and 2000 in age categories for residents less than 20 years of age and 35 to 54 years of age. The greatest growth was evidenced among residents 45 to 54 years (43.5%), 10 to 14 years of age (38.5%), and those residents 5 to 9 years (38.1%). The most significant declines in Northwest Chula Vista residents by age were documented in the 20 to 34 years group. The number of Southwest Chula Vista residents by age group grew between 1990 and 2000 in age categories for residents 5 to 19 years, 35 to 54 years, and 65 years or older. The greatest growth was evidenced among residents 10 to 14 years of age (32.5%), those 35 to 44 years (27.3%), and

⁷ The average number of people per household.

Table 5
DEMOGRAPHIC TRENDS IN WEST CHULA VISTA

	1990	2000	Change	1990	2000	Change
. 1. 1	North	west		Southy	vest	
Total Population	45,944	50,403	9.7%	53,601	58,236	8.6%
Occupied Housing Units	18,587	19,244	3.5%	17,992	18,377	2.1%
Persons Per Household	2.47	2.62	6.1%	2.98	3.17	6.4%
Median Household Income (\$)	26,353	34,345	30.3%	28,774	35,462	23.2%
Percent of Population by Age:						
Under 5 years	7.7%	7.5%	6.4%	8.9%	7.9%	-7.0%
5 to 9 years	5.9%	7.5%	38.1%	7.8%	8.7%	17.9%
10 to 14 years	5.3%	6.7%	38.5%	6.8%	8.5%	32.5%
15 to 19 years	5.7%	6.6%	25.0%	7. 1 %	8.0%	19.0%
20 to 24 years	9.4%	7.6%	-12.2%	9.4%	7.3%	-18.2%
25 to 34 years	19.4%	15.5%	-12.8%	19.4%	14.8%	-19.2%
35 to 44 years	12.5%	14.7%	28.2%	12.6%	15.2%	27.3%
45 to 54 years	8.5%	11.2%	43.5%	8.8%	10.4%	24.9%
55 to 64 years	8,5%	7.4%	-4.7%	8.6%	7.4%	-9.2%
65 years and over	17.0%	15.3%	-2.1%	10.6%	11.8%	17.8%
Median Age	33.1	33.3	0.3%	30.2	31.5	4.39
Percent of Population by Race:						
Non-Hispanic White	56.5%	35.9%	-26.0%	42.1%	24.8%	-33.89
Non-Hispanic Black	4.7%	4.7%	17.7%	4.5%	4.5%	13.7%
Non-Hispanic Asian/Pac Island	4.6%	6.5%	63.5%	6.6%	6.8%	14.5%
Non-Hispanic Other*	0.8%	1.9%	191.8%	0.7%	1.3%	96.8%
Hispanic	33,4%	51.0%	77.9%	46.1%	62.6%	52.29
Percent of Households That Are:						
Families	63.4%	64.8%	5.4%	75.3%	76.3%	0.3%
Families with Children <18 years	30.2%	32.5%	22.6%	42.1%	46.8%	10.0%
Non-families	36.6%	35.2%	-0.8%	24.7%	23.7%	-5.1%
One-person households	30.1%	28.9%	-0.7%	19.3%	18.6%	-4.5%
All households with children <18	30.8%	36.3%	21.6%	42.6%	47.2%	9.79
Percent of Households that are:						
Owners	33.8%	39.8%	35.9%	42.9%	50.8%	46.49
Renters	66.2%	60.2%	4.9%	57.1%	49.2%	6.5%
Median Housing Value (\$)	157,784	168,313	6.7%	139,451	150,100	7.69
Median Rent (\$)	507	626	23.5%	539	649	2 0.49

Source: U.S. Bureau of the Census; Research Network Ltd., 8/05

- among residents 45 to 54 years (24.9%). The greatest declines in Southwest Chula Vista residents by age group occurred for the same age group as in Northwest (20 to 34 years).
- Examining the 2000 population of the Northwest by age, 14.2% of residents were 5 to 14 years of age (the primary youth sports population group) compared with 17.2% of Southwest Chula Vista residents. Adult recreation consumers aged 20 to 54 years constituted 49.0% of Northwest residents in contrast with 47.7% of Southwest residents. Seniors 55 and over comprised 22.7% of Northwest residents and 19.2% of Southwest residents. As a result of the distribution by age, the median age in Northwest Chula Vista stood at 33.3 years in 2000 (up from 33.1 years in 1990) compared to a 2000 Southwest median of 31.5 years (up from 30.2 years in 1990.)
- The Northwest Chula Vista population was 51.0% Hispanic as of 2000 with the second largest racial/ethnic group being White (at 35.9%.) Significant population groups in the Northwest in 2000 included Asian/Pacific Islander (6.5%) and Black (4.7%) descriptions. The largest population group in the Southwest was Hispanic (62.6%) and the second largest group (White) was 24.8% in 2000. Other significant Southwest population groups included Asian/Pacific Islander (6.8%) and Black (4.5%) descriptions.
- Population growth in both the Northwest and the Southwest focused in the groups other than White. For instance, the Hispanic group grew 77.9% in the Northwest from 1990 to 2000 and 52.2% in the Southwest. The Asian/Pacific Islander group grew 63.5% in the Northwest from 1990 to 2000 and 14.5% in the Southwest. The Black population group grew 17.7% in the Northwest during the 1990's and 13.7% in the Southwest. The White population declined 26.0% in Northwest and 33.8% in Southwest.
- More than one in three Northwest Chula Vista households (36.3%) in 2000 were households with children less than 18 years having grown 21.6% from 1990. In contrast, the Southwest share of households with children stood at 47.2% in 2000, growing 9.7% since 1990. The fastest growing household type in the Northwest from 1990 to 2000 was families with children (up 22.6%.) By comparison, the fastest growing household type in the Southwest was also families with children (up 10.0%.)
- The Northwest's proportion of homeowners has grown dramatically over the ten-year period between Censuses (35.9%), comparable to the Southwest trend (up 46.4%). A majority of 2000 households are renters in the Northwest (60.2%) compared with the scant majority in the Southwest being homeowners (50.8%).

- The median housing value of \$168,313 in Northwest Chula Vista in 2000 is 12.1% above the median value of \$150,100 in the Southwest.
- Rental rates in the Northwest were 3.5% below those in the Southwest in 2000.

East: Non-Otay Ranch and Otay Ranch Demographic Trends

Table 6 presents a comparison of demographic characteristics in 1990 and 2000 for Non-Otay Ranch and the 2000 demography for the Otay Ranch⁸ portion of East Chula Vista (east of 805 Freeway). Table 6 highlights the following demographic trends.

- Average household size⁹ has grown 1.6% in the Non-Otay Ranch portion of East Chula Vista; from 3.18 persons per household in 1990 to 3.23 persons per household in 2000, a comparable 2000 figure to that observed in Otay Ranch (3.38 in 2000).
- The median household income in the Non-Otay Ranch portion of East Chula Vista evidenced 24.1% growth between 1990 and 2000. However, the 2000 median income figure in Otay Ranch was 3.6% higher than the figure reported for Otay Ranch (\$69,101 vs. \$66,718).
- The number of Non-Otay Ranch area of East Chula Vista residents by age group grew between 1990 and 2000 in all age categories. The greatest growth was evidenced among residents 45 to 54 years (38.3%), 5 to 9 years (36.0%), and those residents 10 to 14 years of age (34.9%).
- Examining the 2000 population of the Non-Otay Ranch portion of East Chula Vista by age, 17.2% of residents were 5 to14 years of age (the primary youth sports population group) compared with 19.3% of Otay Ranch residents. Adult recreation consumers aged 20 to 54 years constituted 52.7% of Non-Otay Ranch residents in contrast with 54.2% of Otay Ranch residents. Seniors 55 and over comprised 14.7% of Non-Otay Ranch portion of East Chula Vista residents and 9.3% of Otay Ranch residents. As a result of the distribution by age, the median age in the Non-Otay Ranch portion of East Chula Vista stood at 33.2 years in 2000 (up from 32.3 years in 1990) compared to a 2000 Otay Ranch median of 29.5 years.
- The Non-Otay Ranch portion of East Chula Vista population was 37.3% Hispanic as of 2000 with the second largest racial/ethnic group being White (at 35.4%.) Significant population

⁸ Otay Ranch had no housing/population in 1990.

⁹ The average number of people per household,

Table 6
DEMOGRAPHIC TRENDS IN EAST CHULA VISTA

	1990	2000	Change	1990	2000	Change
	Otay F	Ranch		Non-Otay	Ranch	
Total Population	0	1,689	NA	35,792	63,228	76.7%
Occupied Housing Units	0	500	NA	11,245	19,584	74.2%
Persons Per Household	0.00	3.38	NA	3.18	3.23	1.6%
Median Household Income (\$)	0	69,101	NA	53,747	66,718	24.1%
Percent of Population by Age:						
Under 5 years	0.0%	10.7%	NA	7.7%	7.9%	28.3%
5 to 9 years	0.0%	10.4%	NA	7.9%	8.6%	36.0%
10 to 14 years	0.0%	8.9%	NA	8.0%	8.6%	34.9%
15 to 19 years	0.0%	6.5%	NA	7.9%	7.4%	16.8%
20 to 24 years	0.0%	4.4%	NA	6.3%	5.2%	1.5%
25 to 34 years	0.0%	20.2%	NA	16.6%	15.0%	13.19
35 to 44 years	0.0%	19.3%	NA	18.2%	18.8%	29.19
45 to 54 years	0.0%	10.3%	NA	12.4%	13.7%	38.39
55 to 64 years	0.0%	5.9%	NA	8.1%	7.6%	16,19
65 years and over	0.0%	3.4%	NA	6.8%	7.1%	30.8%
Median Age	0.0	29.5	NA	32.3	33.2	2.89
Percent of Population by Race:						
Non-Hispanic WKite	0.0%	27.9%	NA	58.7%	35.4%	-36.99
Non-Hispanic Black	0.0%	7.2%	NA	2.9%	4.5%	108.29
Non-Hispanic Asian/Pac Island	0.0%	28.4%	NA	12.1%	21.5%	135.79
Non-Hispanic Other*	0.0%	1.4%	NA	0.5%	1.3%	229.29
Hispanic	0.0%	35.0%	NA	25.9%	37.3%	90.49
Percent of Households That Are:						
Families	0.0%	89.0%	NA	84.0%	84.9%	24.49
Families with Children <18 years	0.0%	61.2%	NA	47.4%	51.7%	34,39
Non-families	0.0%	11.0%	NA	16.0%	15.1%	16.89
One-person households	0.0%	7.7%	NA	1 1.8%	11.3%	17.39
All households with children <18	0.0%	61.6%	NA	47,8%	51.9%	34.09
Percent of Households that are:						
Owners	0.0%	85.4%	ŊA	73.7%	80,1%	51.49
Renters	0.0%	14,6%	NA	26.3%	19.9%	24.69
Medfan Housing Value (\$)	0	242,140	NA	224,117	228,341	1.99
Median Rent (\$)	0	1,044	NA	748	1,048	40.19

Source: U.S. Bureau of the Census; Research Network Ltd., 8/05

groups in Non-Otay Ranch in 2000 included Asian/Pacific Islander (21.5%) and Black (4.5%) descriptions. The largest population group in Otay Ranch was Hispanic (35.0%) and the second largest group (Asian/Pacific Islander) was 28.4% in 2000. Other significant Otay Ranch population groups included White (27.9%) and Black (7.2%) descriptions.

- Population growth in the Non-Otay Ranch portion of East Chula Vista focused in the groups other than White. For instance, the Asian/Pacific Islander group grew 135.7% in Non-Otay Ranch from 1990 to 2000. The Black group grew 108.2% in Non-Otay Ranch from 1990 to 2000. The Hispanic population group grew 90.4% in Non-Otay Ranch during the 1990's. The White population declined 36.9%.
- More than half of households living in the Non-Otay Ranch portion of East Chula Vista (51.9%) in 2000 were households with children less than 18 years having grown 34.0% from 1990. In contrast, the Otay Ranch share of households with children stood at 61.6% in 2000. The fastest growing household type in Non-Otay Ranch from 1990 to 2000 was families with children (up 34.3%.)
- The Non-Otay Ranch portion of East Chula Vista proportion of homeowners has grown dramatically over the ten-year period between Censuses (51.4%). A majority of 2000 households are homeowners in Non-Otay Ranch (80.1%) and Otay Ranch (85.4%).
- The Census 2000 median housing value of \$228,341 in Non-Otay Ranch is 5.7% below the median value of \$242,140 in Otay Ranch.
- Rental rates in the Otay Ranch are 0.4% below those in Non-Otay Ranch in 2000.

In conclusion, a review of the historical demography for the City and its six subareas reveals the following trends:

- Household size evidenced growth during the 1990 to 2000 time frame in all subareas of the City
 with the largest persons per household figure as of 2000 reported in Otay Ranch (3.38) and the
 smallest reported in Northwest Chula Vista (2.62).
- Median household income grew in all subareas during the 1990's with the greatest growth occurring in Northwest Chula Vista (30.3%) and the smallest growth evidenced in Southwest Chula Vista (23.2%).
- Examining population in 2000 by age group, consistent growth patterns were evidenced in multiple subareas for residents 5 to 14 years of age and 35 to 54 years of age. The subarea with the greatest share of population 5 to 14 years of age (19.3%) was Otay Ranch while the

subarea with the smallest share of residents in this age group was Northwest Chula Vista (14.2%). Otay Ranch also reported the largest share of population 20 to 54 years of age (54.2%) while the smallest share of residents in this age group was documented in Southwest Chula Vista (47.7%). Seniors 55 and over represented 22.7% of Northwest Chula Vista residents (the largest share of any subarea) and 9.3% of Otay Ranch residents (the smallest share).

- The largest ethnic group documented in 2000 in the City is Hispanic. The share of Hispanic population in 2000 was greatest in Southwest Chula Vista (62.6%) and smallest in Otay Ranch (35.0%). The share of White population was greatest in Northwest Chula Vista (35.9%) and smallest in Southwest Chula Vista (24.8%). The subarea with the greatest share of Asian/Pacific Islander population was Otay Ranch (28.4%) while the smallest share was found in Northwest Chula Vista (6.5%).
- Population growth by ethnic group during the 1990's in the City evidenced the greatest increase among Asian/Pacific Islander (107.6%) and Hispanic (82.1%) residents. The subarea documenting the greatest increase in Asian/Pacific Islander population (135.7%) was Non-Otay Ranch while the smallest growth was reported in Southwest Chula Vista (14.5%). The Hispanic population reportedly grew fastest in Non-Otay Ranch (90.4%) and slowest in Southwest Chula Vista (52.2%). Declines among the White population during the 1990's were ubiquitous with the greatest drop noted in Non-Otay Ranch (down 36.9%) and the smallest decline found in Northwest Chula Vista (26.0%).
- Households with children less than 18 years represented nearly half of the City's households in 2000 (45.3%). The subarea with the largest share of households with children (61.6%) was Otay Ranch while the smallest share was reported in Northwest Chula Vista (36.3%).

FORECAST POPULATION GROWTH

Table 7, Forecast Population Growth, presents a twenty-five-year forecast of population growth within Chula Vista, its subareas, the referenced South Suburban Subregion and San Diego County. As Table 7 illustrates, population growth in Chula Vista during the last half of the current decade is expected to occur at a 3.0% rate per year, with approximately 7,000 new City residents documented each year on average. This rate and volume of new residents anticipated between 2005 and 2010 is less than the rate estimated in the first half of this decade (4.8%, 9,100 people annually) and greater than the rate evidenced during the decade of the 1990's (2.5%, 3,800 people annually).

Table 7 FORECAST POPULATION GROWTH CITY OF CHULA VISTA, SOUTH SUBURBAN SUBRÉGION AND SAN DIEGO COUNTY 2005 - 2030	Table 7 FORECAST POPULATION GROWTH SOUTH SUBURBAN SUBREGION AN 2005 - 2030	Table 7 pPULATION GR RBAN SUBRÉGI 05 - 2030	OWTH ION AND SA	N DIEGO CO	\LN∩	
	2005	2010	2015	2020	2025	2030
Northwest Chula Vista	53,433	57,586	62,120	66,653	71,186	76,844
Southwest Chula Vista	61,643	62,534	63,505	64,476	65,448	66,224
West Chula Vista Subtotal	115,076	120,120	125,625	131,129	136,634	143,068
Otay Ranch Area of East Chula Vista	24,245	48,470	66,790	71,305	71,305	71,305
Non-Otay Ranch Area of East Chula Vista	79,627	85,527	85,527	85,527	85,527	85,527
East Chula Vista Subtotal	103,872	133,997	152,317	156,832	156,832	156,832
Chula Vista	218,948	254,117	277,941	287,961	293,465	299,900
South Suburban Subregion	361,183	410,096	440,511	470,926	481,623	492,319
San Diego County (000)	3,049,624	3,211,721	3,370,163	3,528,605	3,691,845	3,855,085
			Average Annual Change	านal Change		
	2005 -	2010	2010 -	2020	2020	- 2030
	#	%	#	%	#	%
Northwest Chula Vista	831	1.5%	206	1.5%	1,019	1.4%
Southwest Chula Vista	178	0.3%	194	0.3%	175	0.3%
West Chula Vista Subtotal	1,009	0.9%	1,101	0.9%	1,194	0.9%
Otay Ranch Area of East Chula Vista	4,845	14.9%	2,284	3.9%	0	%0.0
Non-Otay Ranch Area of East Chula Vista	1,180	1.4%	0	%0.0	0	0.0%
East Chula Vista Subtotal	6,025	5.2%	2,284	1.6%	0	%0.0
Chula Vista	7,034	3.0%	3,384	1.3%	1,194	0.4%
South Suburban Region	9,783	2.6%	6,083	1.4%	2,139	0.4%
San Diego County (000)	32,419	1.0%	31,688	%6:0	32,648	%6.0
Source: SANDAG; City of Chula Vista; Research Network Ltd., 6/05	h Network Ltd.,	9/05				

This forecast growth in the City is expected to primarily occur in the Otay Ranch area of East Chula Vista, which is forecast to post a growth rate of 14.9%, with 4,800 new residents to be added each year on average; 69% of the City's forecast average number of new residents.

The City growth rate of 3.0% annually between 2005 and 2010 compares with a 2.6% rate of growth within the South Suburban Subregion and a 1.0% rate for the County as a whole. Thus, the City of Chula Vista's forecast population growth during the second half of the current decade is anticipated to be above the rate in both the Subregion and the County overall. Further, the forecast nominal average annual growth in residents of Chula Vista (at 7,000) represents 72% of the growth expected in the South Suburban Region (at 9,800 per year) and 22% of the County's growth (at 32,400 annually).

Table 7 further details forecast population figures for the six subareas of the City of Chula Vista, including subareas referred to as East Chula Vista and West Chula Vista (east or west of the 805 Freeway). As Table 7 reveals, forecast population growth trends during the last half of the current decade vary significantly when comparing the two major subareas of the City.

While the forecast growth rate in the predominately developed West Chula Vista subarea is 0.9% annually during the 2005 to 2010 period, the comparable figure for East Chula Vista is 5.2%. The forecast average number of residents added in each area per year reveals a similar discrepancy during that time frame (1,000 in the West vs. 6,000 in the East). Further investigation of growth forecast in East Chula Vista reveals that 80% of the growth anticipated in this region of the City will be located in the Otay Ranch area of East Chula Vista during the latter half of the current decade.

Examining the decade following 2010, Chula Vista is forecast to experience a significant slowing in its rate of population growth, to a 1.3% annual rate, representing 3,400 new residents each year, less than half (48%) the average number of residents added each year from 2005 to 2010. Chula Vista's forecast rate of population growth during the 2010 to 2020 time frame (at 1.3%) is somewhat less than that reflected for the South Suburban Subregion (1.4%) and above the forecast rate of growth for the County (0.9%).

Focusing upon the subareas of the City of Chula Vista, the forecast population growth rate in the West during the 2010 to 2020 time frame is identical to that forecast between 2005 and 2010

(0.9%). The forecast growth in the East, however, is expected to decline from a 5.2% annual rate between 2005 and 2010 to a 1.6% annual rate between 2010 and 2020. All of this growth in the decade following 2010 is anticipated to occur in Otay Ranch. Thus, the Non-Otay Ranch population forecast for this period is for zero population growth.

The extended forecast for the 2020 to 2030 period reveals a continuation of population growth in the West Chula Vista subarea at rates virtually identical to the forecast from 2005 to 2020. The East Chula Vista population forecast for 2020 to 2030 is for zero population growth.

FORECAST HOUSEHOLD GROWTH

Table 8, Forecast Household Growth, presents a twenty-five-year forecast of household growth within Chula Vista, its subareas, the referenced South Suburban Subregion and San Diego County. As Table 8 illustrates, household growth in Chula Vista during the last half of the current decade is expected to occur at a 2.6% rate per year, with approximately 2,000 new City households documented each year on average. This rate and volume of new residents anticipated between 2005 and 2010 is less than half the rate estimated in the first half of this decade (5.4%, 3,500 households annually) and greater than the rate evidenced during the decade of the 1990's (1.9%, 1,000 households annually).

This forecast growth in the City is expected to primarily occur in the Otay Ranch area of East Chula Vista, which is anticipated to post a growth rate of 14.9%, with 1,600 new residents to be added each year on average; 78% of the City's forecast average number of new residents.

The City forecast growth rate of 2.6% annually between 2005 and 2010 compares with a 2.0% rate of growth within the South Suburban Subregion and a 1.1% rate for the County as a whole. Thus, the City of Chula Vista's forecast household growth during the second half of the current decade is anticipated to be above the rate in both the Subregion and the County overall. Further, the forecast nominal average annual growth in households of Chula Vista (at 2,000) represents 89% of the growth expected in the South Suburban Region (at 2,300 per year) and 17% of the County's growth (at 11,800 annually).

Table 8 further details forecast household figures for the six subareas of the City of Chula Vista, including subareas referred to as East Chula Vista and West Chula Vista (east or west of the 805)

Table 8 FORECAST HOUSEHOLD GROWTH CITY OF CHULA VISTA, SOUTH SUBURBAN SUBREGION AND SAN DIEGO COUNTY 2005 - 2030	Table 8 FORECAST HOUSEHOLD GROWTH SOUTH SUBURBAN SUBREGION AN 2005 - 2030	Table 8 HOUŠEHOLD GR URBAN SUBREG 2005 - 2030	OWTH ION AND SAI	N DIEGO CO	YTNU	
	2005	2010	2015	2020	2025	2030
Northwest Chula Vista	19,906	20,871	22,575	24,279	25,983	28,026
Southwest Chula Vista	18,914	19,016	19,746	20,477	21,207	22,082
West Chula Vista Subtotal	38,820	39,886	42,321	44,756	47,191	50,108
Otay Ranch Area of East Chula Vista	7,883	15,765	22,682	24,338	24,338	24,338
Non-Otay Ranch Area of East Chula Vista	28,237	29,402	29,402	29,402	29,402	29,402
East Chula Vista Subtotal	36,120	45,167	52,084	53,740	53,740	53,740
Chula Vista	74,940	85,053	94,405	98,496	100,930	103,848
South Suburban Subregion	110,367	121,787	128,582	135,377	137,450	139,522
San Diego County (000)	1,057,564	1,116,323	1,154,899	1,193,475	1,244,986	1,296,496
	ï		Average Annual Change	ıual Change	ļ	
	2005 -	2010	2010-	2020	2020	- 2030
	#	%	*	%	#	%
Northwest Chula Vista	193	1.0%	341	1.5%	375	1.4%
Southwest Chula Vista	20	0.1%	146	%2.0	161	%8.0
West Chula Vista Subtotal	213	0.5%	487	1.2%	535	1.1%
Otay Ranch Area of East Chula Vista	1,576	14.9%	857	4.4%	0	%0.0
Non-Otay Ranch Area of East Chula Vista	233	%8.0	0	%0.0	0	%0.0
East Chula Vista Subtotal	1,809	4.6%	857	1.8%	0	%p:0
Chula Vista	2,023	2.6%	1,344	1.5%	535	0.5%
South Suburban Region	2,284	2.0%	1,359	1.1%	415	0.3%
San Diego County (000)	11,752	1.1%	7,715	0.7%	10,302	0.8%
Source: SANDAG; City of Chula Vista; Research Network Ltd.,	h Network Ltd.,	, 6/05			:	

Freeway). As Table 8 reveals, forecast household growth trends during the last half of the current decade vary significantly when comparing the two major subareas of the City.

While the forecast growth rate in the predominately developed West Chula Vista subarea is 0.5% annually during the 2005 to 2010 period, the comparable figure for East Chula Vista is 4.6%. The forecast average number of households added in each area per year reveals a similar discrepancy during that time frame (200 in the West vs. 1,800 in the East). Further investigation of growth forecast in East Chula Vista reveals that 87% of the growth anticipated in this region of the City will be located in the Otay Ranch area of East Chula Vista during the latter half of the current decade.

Examining the decade following 2010, Chula Vista is forecast to experience a significant slowing in its rate of household growth, to a 1.5% annual rate, representing 1,300 new households each year, one-third less than the average number of households added each year from 2005 to 2010. Chula Vista's forecast rate of household growth during the 2010 to 2020 time frame (at 1.5%) is greater than that reflected for the South Suburban Subregion (1.1%) and above the forecast rate for the County (0.7%).

Focusing upon the subareas of the City of Chula Vista, the forecast household growth rate in the West during the 2010 to 2020 time frame is expected to more than double the rate forecast between 2005 and 2010 from a 0.5% annual rate to a 1.2% annual rate. The forecast growth in the East, however, is expected to decline from a 4.6% annual rate between 2005 and 2010 to a 1.8% annual rate between 2010 and 2020. All of this East subarea growth in the decade following 2010 is anticipated to occur in Otay Ranch. Thus, the Non-Otay Ranch household forecast for this period is for zero household growth.

The extended forecast for the 2020 to 2030 period reveals a continuation of household growth in the West Chula Vista subarea at rates virtually identical to the forecast from 2010 to 2020. The East Chula Vista household forecast for 2020 to 2030 is for zero household growth.

FORECAST DEMOGRAPHIC TRENDS

To enhance the analysis of forecast population and household growth previously provided, a collection of demographic characteristics for the resident population was compiled from the Federal Census of 2000 and, for comparison, a forecast for the year 2030 was developed through the

resources of the San Diego Area Association of Governments (SANDAG). This collection of characteristics has been prepared for the County, City, and six City subareas and is presented in Tables 9 through 12.

Forecast Chula Vista City and San Diego County Demographic Trends

Table 9 presents a comparison of demographic characteristics in 2000 and 2030 for the City of Chula Vista and San Diego County. Table 9 highlights the following anticipated demographic trends.

- Average household size¹⁰ is forecast to decline 3.3% in the City; from 2.99 persons per household in 2000 to 2.89 persons per household in 2030, in contrast with the growth trend that can be observed in the County forecast (from 2.73 in 2000 to 2.88 in 2030, up 5.5%).
- The median household income in the City is anticipated to eclipse the median figure for San Diego County in 2030 (9.6% above). Further, the median income figure in the City will grow faster during the 2000 to 2030 period (57.9% vs. 37.3% in the County.)
- The number of Chula Vista residents by age group is projected to grow between 2000 and 2030 in all age categories. The greatest growth will be evidenced among City residents 45 and older (100.3% increase among those 45 to 54 years; 197.8% increase among those 55 to 64 years; 165.8% increase among those 65 years or older). This pattern of growth in the City's population by age group is similar to that forecast among County residents.
- Examining the forecast 2030 population of the City by age, 12.4% of residents are projected to be age 5 to 14 years (compared with 16.4% of residents in 2000). Thus, the key age group for organized sports participation is forecast to comprise a somewhat smaller share of the City's population in 2030 than in 2000. The nominal volume of children in this age group, however, is expected to grow 30.5% between 2000 and 2030. Adult recreation consumers aged 20 to 54 years are forecast in 2030 to constitute 45.9% of City residents (compared with 50.0% of residents in 2000). Similar to the organized sports peak age group, adult recreation consumers are forecast to comprise a somewhat smaller share of the City's population in 2030 than in 2000, while the nominal volume of adult recreation consumers will grow 59%. Seniors 55 and over are forecast to comprise 29.7% of City residents in 2030 (compared with 18.4% of residents in 2000). In contrast to younger age groups, the seniors are anticipated to grow as

¹⁰ The average number of people per household.

Table 9
FORECAST DEMOGRAPHIC TRENDS IN THE CITY OF CHULA VISTA

	2000	2030	Change	2000	2030	Change
	Chula	Vista		Cou	nty	
Total Population	173,556	299,900	72.8%	2,813,833	3,855,085	37.0%
Occupied Housing Units	57,705	103,848	80.0%	994,677	1,296,496	30.3%
Persons Per Household	2.99	2.89	-3.3%	2.73	2.88	5.5%
Median Household Income (\$)	44,861	70,841	57.9%	47,067	64,644	37.3%
Percent of Population by Age;						
Under 5 years	7 8%	5.7%	27.0%	7.1%	5.9%	13.9%
5 to 9 years	8.4%	5,9%	21.9%	7.6%	5.8%	5.7%
10 to 14 years	8.0%	6.5%	39.5%	7.1%	5.9%	13.5%
15 to 19 years	7.4%	6.1%	43.8%	7.1%	6.2%	20.4%
20 to 24 years	6.6%	5.0%	32.8%	8.2%	7.1%	18.89
25 to 34 years	15.2%	12.3%	39.6%	15.8%	13.5%	17.79
35 to 44 years	16.4%	14.9%	57.5%	16.3%	13.4%	13.29
45 to 54 years	11.8%	13.7%	100.3%	12.5%	11.8%	28.89
55 to 64 years	7.4%	12.8%	197.8%	7.3%	11.1%	108.89
65 years and over	11.0%	16.9%	165.8%	11.2%	19.2%	136.29
Median Age	33.0	40.5	22.7%	33.2	38,9	17.29
Percent of Population by Race:						
Non-Hispanic White	31.9%	10.5%	-46.5%	54.6%	39.7%	-0.59
Non-Hispanic Black	4.6%	5.8%	105.3%	5.9%	5.1%	18.99
Non-Hispanic Asian/Pac Island	12.3%	16.4%	118.0%	10.3%	11.6%	53.89
Non-Hispanic Other*	1.5%	7.3%	711.1%	2.0%	6.7%	370.59
Hispanic	49.7%	59.9%	95.9%	27.2%	36.9%	85.79
Percent of Households That Are:						
Families	75.5%	NA	NA	66.7%	NA	N.
Families with Children <18 years	45.0%	NΑ	NA	36.8%	NA	N.
Non-families	24.5%	NA	NA	33.3%	NA	N.
One-person households	19.5%	NΑ	NA	24.2%	NA	N.
All households with children <18	45.3%	NA	NA	37.2%	NA	N
Percent of Households that are:						
Owners	57.5%	NA	NA	55.4%	NA	N
Renters	42.5%	NA	NA	44.6%	NA	N
Median Housing Value (\$)	187,100	NA	NA	212,000	NA	N
Median Rent (\$)	664	NA	NA	710	NA	N

Source: U.S. Bureau of the Census; SANDAG; Research Network Ltd., 10/05

- a share of the population and, nominally, are forecast to increase in volume by 178.7% between 2000 and 2030.
- The City of Chula Vista population is projected to continue to be primarily comprised of Hispanic residents in 2030 (59.9% vs. 49.7% Hispanic as of 2000). The next largest racial/ethnic groups in 2030 are forecast to be Asian/Pacific Islander (16.4% in 2030 vs. 12.3% in 2000) and White (10.5% in 2030 vs. 31.9% in 2000) descriptions. Examining the nominal volume of City population in each racial/ethnic group in 2030, all groups are expected to grow with the exception of the White population (expected to decline by 46.5% between 2000 and 2030). The largest population group in the County at 2030 is anticipated to be White (39.7% in 2030 vs. 54.6% in 2000) and the second largest group (Hispanic) is projected to comprise 36.9% of the County in 2030 vs. 27.2% in 2000. Other significant County population groups will likely include Asian/Pacific Islander (11.6% in 2030 vs. 10.3% in 2000) and Black (5.1% in 2030 vs. 5.9% in 2000) descriptions. Similar to the City forecast for 2030, racial/ethnic group population volumes in the County are expected to grow in all cases except for White residents (forecast to decline 0.5% between 2000 and 2030).

Forecast East and West Chula Vista Demographic Trends

Table 10 presents a comparison of demographic characteristics in 2000 and forecast for 2030 for East and West Chula Vista (east and west of 805 Freeway). Table 10 highlights the following demographic trends.

- Average household size¹¹ is anticipated to decline 1.1% in the Western share of the City; from 2.89 persons per household in 2000 to 2.86 persons per household in 2030, while a much larger decline is forecast in East Chula Vista (from 3.23 in 2000 to 2.92 in 2030, down 9.7%).
- The number of West Chula Vista residents by age group is projected to grow between 2000 and 2030 in all age categories except residents less than 10 years of age. The greatest growth in West Chula Vista is anticipated among residents 55 to 64 years of age (128.1%), those 65 years or older (108.8%), and among residents 45 to 54 years (50.9%). The number of East Chula Vista residents by age group is forecast to grow between 2000 and

^{. &}lt;sup>11</sup> The average number of people per household.

Table 10
FORECAST DEMOGRAPHIC TRENDS IN EAST AND WEST CHULA VISTA

	2000	2030	Change	2000	2030	Change
	West	of 805		East of	805	·
Total Population	108,639	143,068	31.7%	64,917	156,832	141.6%
Occupied Housing Units	37,621	50,108	33.2%	20,084	53,740	167,6%
Persons Per Household	2.89	2.86	-1.1%	3.23	2,92	-9.7%
Median Household Income (\$)	34,911	NA	NA	68,371	NA	NA
Percent of Population by Age:						
Under 5 years	7.7%	5.4%	-7.3%	8.0%	5.5%	66.4%
5 to 9 years	8.2%	√.∮ /5.5%	-10.7%	8.7%	5.7%	59.2%
10 to 14 years	7.7%	6.0%	2.2%	8.6%	6.2%	75.3%
15 to 19 years	7.4%	6.0%	7.4%	7.4%	6.2%	104.7%
20 to 24 years	7.4%	5.8%	3.1%	5.1%	5.4%	157.5%
25 to 34 years	15.2%	12.2%	5.6%	15.2%	13.6%	116.4%
35 to 44 years	15.0%	12.7%	11.8%	18.8%	17.0%	118.4%
45 to 54 years	10.8%	12.3%	50.9%	13,6%	14.8%	164.3%
55 to 64 years	7.4% ²	⁴ / ¹ 12.8%	128,1%	7.5%	12.7%	310.29
65 years and over	13.4%	21.3%	108.8%	7.0%	12.9%	347.49
Median Age	32.6	42.2	29.1%	33.0	39.3	19.19
Percent of Population by Race:						
Non-Hispanic White	30.0%	8.9%	-63.2%	35,2%	13.2%	-13.79
Non-Hispanic Black	4.6%	4.8%	29.1%	4.6%	8.6%	327.19
Non-Hispanic Asian/Pac Island	6.6%	7.6%	42.2%	21.8%	21.1%	121.8%
Non-Hispanic Other*	1.6%	4.9%	279.3%	2.3%	8.3%	723.6%
Hispanic	57.2%	73,8%	59.5%	36.0%	48.8%	211.19
Percent of Households That Are:	Y					
Families	70.4%	NA	NA	85.0%	NA	N/
Families with Children <18 years	41.2%	NA	NA	52.0%	NA	N
Non-families	29.6%	NA	NA	15.0%	NA	N/
One-person households	23.9%	NA	NA	11. 1 %	NA	N
All households with children <18	41.6%	NA	NA	52.3%	NA	N/
Percent of Households that are:						
Owners	45.3%	NA	NA	80.6%	NA	N
Renters	54.7%	NA	NA	19.4%	NA	N/
Median Housing Value (\$)	157,106	NA	NA	373,099	NA	N/
Median Rent (\$)	635	NA	NA	1,048	NA	N/

Source: U.S. Bureau of the Census; SANDAG; Research Network Ltd., 8/05

Forecast Northwest and Southwest Chula Vista Demographic Trends

Table 11 presents a comparison of demographic characteristics in 2000 and 2030 for Northwest and Southwest Chula Vista (west of 805 Freeway, north or south of L Street). Table 11 highlights the following demographic trends.

- Average household size¹² is forecast to grow 4.7% in the Northwestern share of the City; from 2.62 persons per household in 2000 to 2.74 persons per household in 2030, a growth trend contrary to that observed in Southwest Chula Vista (from 3.17 in 2000 to 3.00 in 2030, down 5.4%).
- The number of Northwest Chula Vista residents by age group is projected to grow between 2000 and 2030 in <u>all</u> age categories. The greatest growth is expected among residents 55 to 64 years (153.3%) and among those 65 years or older (122.2%). The number of Southwest Chula Vista residents by age group is forecast to grow between 2000 and 2030 <u>only</u> in age categories for residents 45 years and older. The greatest growth is expected among residents 55 to 64 years (106.3%) and among those 65 years or older (93.8%). The greatest declines in Southwest Chula Vista residents by age group are forecast to occur for residents less than 10 years of age (declining 25%).
- Examining the forecast 2030 population of the Northwest by age, 10.6% are expected to be residents 5 to 14 years of age (compared with 14.2% in 2000). Thus, the key age group for organized sports participation is forecast to comprise a somewhat smaller share of the Northwest's population in 2030 than in 2000. The nominal volume of children in this age group is, however, expected to grow 13.5% between 2000 and 2030. By comparison, 12.5% of Southwest Chula Vista residents are forecast to be 5 to 14 years in 2030 (in contrast with 17.2% in 2000). Thus, the share of residents in the Southwest who are 5 to 14 years is expected to be smaller in 2030 than 2000, and the volume of children in this age group is also anticipated to decline (17.3%). Adult recreation consumers aged 20 to 54 years are projected in 2030 to constitute 43.6% of Northwest residents (compared to 49.0% in 2000), while nominally growing 35.5%. Similarly, adult recreation consumers in the Southwest subarea are projected to comprise 42.4% of the 2030 population (compared with 47.7% in 2000) while experiencing nominal growth of 1%. Seniors 55 and over are forecast

¹² The average number of people per household.

- 2030 in <u>all</u> age categories. The greatest growth is projected among residents 65 years or older (347.4%) and those 55 to 64 years (310.2%).
- Examining the forecast 2030 population of the West by age, 11.5% of residents are expected to be age 5 to 14 years (compared with 15.9% of residents in 2000). Thus, the key age group for organized sports participation is forecast to comprise a somewhat smaller share of the West's population in 2030 than in 2000. The nominal volume of children in this age group is expected to decline as well (4.5%) between 2000 and 2030. By comparison, 11.9% of East Chula Vista residents are forecast to be 5 to 14 years in 2030 (in contrast with 17.3% in 2000). While the share of residents in the East who are 5 to 14 years is expected to be smaller in 2030 than 2000, the volume of children in this age group is anticipated to grow 67.2%. Adult recreation consumers aged 20 to 54 years are projected to constitute 43.0% of the 2030 population in the West (compared to 48.4% in 2000), while documenting growth in the volume of residents in this age group of 17.2%. Similarly, the share of East residents aged 20 to 54 years is forecast in 2030 to be 50.8% (compared with 52.7% in 2000), while the nominal volume of residents is expected to grow 133.4%. Seniors 55 and over are forecast to comprise 34.1% of West residents in 2030 (compared with 20.8% in 2000) and to nominally grow 115.7%. Similarly, the share of East residents 55 and over is forecast in 2030 to be 25.6% (compared with 14.5% in 2000) and to nominally grow 328.1%.
- The West Chula Vista population is forecast to continue to be primarily Hispanic in 2030 (73.8% vs. 57.2% in 2000) with the second largest racial/ethnic group anticipated to continue to be White (at 8.9% in 2030 vs. 30.0% in 2000.) The largest population group in the East is projected in 2030 to also be Hispanic (48.8% vs. 36.0% in 2000) and the second largest group in 2030 is expected to be Asian/Pacific Islander (21.1% vs. 21.8% in 2000).
- Forecast population growth between 2000 and 2030 in both the West and the East is focused in the racial/ethnic groups other than White. For instance, the Hispanic group is projected to grow 59.5% in the West from 2000 to 2030 and 211.1% in the East. The Asian/Pacific Islander group is projected to grow 42.2% in the West from 2000 to 2030 and 121.8% in the East. The Black population group is expected to grow 29.1% in the West during the 2000 to 2030 period and 327.1% in the East. The White population is forecast to decline 63.2% in the West and 13.7% in the East.

Table 11
FORECAST DEMOGRAPHIC TRENDS IN WEST CHULA VISTA

	2000	2030	Change	2000	2030	Change
	North	west		South	vest	N. 20.00
Total Population	50,403	76,844	52.5%	58,236	66,224	13.7%
Occupied Housing Units	19,244	28,026	45.6%	18,377	22,082	20.2%
Persons Per Household	2.62	2.74	4.7%	3,17	3.00	-5.4%
Median Household Income (\$)	34,345	NA	NA	35,462	NA	NA
Percent of Population by Age:						
Under 5 years	7.5%	5.6%	14.3%	7.9%	5.2%	-25.2%
5 to 9 years	7.5%	5.3%	7.7%	8.7%	5.8%	-24.5%
10 to 14 years	6.7%	5.3%	20.0%	8.5%	6.7%	-9.9%
15 to 19 years	6.6%	5.6%	31.1%	8.0%	6.4%	-9.3%
20 to 24 years	7.6%	6.1%	22.9%	7.3%	5.5%	-14.8%
25 to 34 years	15.5%	12.9%	26.6%	14.8%	11.3%	-13.4%
35 to 44 years	14.7%	12.7%	31.0%	15.2%	12.8%	-4.3%
45 to 54 years	11.2%	11.9%	62.1%	10.4%	12.8%	40.5%
55 to 64 years	7.4%	12.3%	153.3%	7.4%	13.4%	106.3%
65 years and over	15.3%	22.3%	122.2%	11.8%	20.1%	93.8%
Median Age	33.3		26.7%	31.5		33.7%
Percent of Population by Race:						
Non-Hispanic White	35.9%	11.6%	-53.8%	24.8%	5.8%	-74,9%
Non-Hispanic Black	4.7%	5.3%	61.0%	4.5%	4.2%	0.1%
Non-Hispanic Asian/Pac Island	6.5%	7.0%	54.8%	6.8%	8.3%	31,7%
Non-Hispanic Other*	1.9%	5.5%	311.3%	1.3%	4.1%	238.1%
Hispanic	51.0%	70.5%	97.3%	62.6%	77.5%	32.8%
Percent of Households That Are:						
Families	64.8%	NA	NA	76.3%	NA	N/
Families with Children <18 years	32.5%	NA	NA	46.8%	NA	N/
Non-families	35.2%	NA	NA	23.7%	NA	N/A
One-person households	28.9%	NA	NA	18.6%	NA	N/
All households with children <18	36.3%	NA	NA	47.2%	NA	N/
Percent of Households that are;						
Owners	39.8%	NA	NA	50.8%	NA	N/
Renters	60.2%	NA	NA	49.2%	NA	NA.
Median Housing Value (\$)	168,313	NA	NA	150,100	NA	N/
Median Rent (\$)	626	NA	NA	649	. NA	N/

Source: U.S. Bureau of the Census; SANDAG; Research Network Ltd., 8/05

- to comprise 34.6% of Northwest residents in 2030 (compared with 22.7% in 2000) and 33.5% of Southwest residents (vs. 19.2% in 2000).
- The Northwest Chula Vista population is forecast to continue to be predominately Hispanic in 2030 (70.5% vs. 51.0% in 2000) with the second largest racial/ethnic group being White (at 11.6% in 2030 vs. 35.9% in 2000). The largest population group in the Southwest in 2030 is also forecast to be Hispanic (77.5% vs. 62.6% in 2000) and the second largest group is expected to be Asian/Pacific Islander (8.3% vs. 6.8% in 2000).
- Population growth in both the Northwest and the Southwest is forecast to be focused in the racial/ethnic groups other than White. For instance, the Hispanic share of the population is expected to grow 97.3% in the Northwest from 2000 to 2030 and 32.8% in the Southwest. The Asian/Pacific Islander group is projected to grow 54.8% in the Northwest from 2000 to 2030 and 31.7% in the Southwest. The White population is anticipated to decline 53.8% in Northwest and 74.9% in Southwest.

Forecast East: Non-Otay Ranch and Otay Ranch Demographic Trends

Table 12 presents a comparison of demographic characteristics in 2000 compared with a forecast for 2030 for Non-Otay Ranch and Otay Ranch portion of East Chula Vista (east of 805 Freeway). Table 12 highlights the following forecast demographic trends.

- Average household size¹⁸ is projected to decline 13.3% in the Otay Ranch portion of East Chula Vista; from 3.38 persons per household in 2000 to 2.93 persons per household in 2030. A similar decline is forecast for Non-Otay Ranch (9.9%), changing from 3.23 persons per household in 2000 to 2.91 in 2030.
- The number of Otay Ranch area of East Chula Vista residents by age group is forecast to grow dramatically between 2000 and 2030 in <u>all</u> age categories. The greatest growth is anticipated among residents 55 years or older as well as residents 20 to 24 years. Examining the projection for the Non-Otay Ranch portion of East Chula Vista, growth is expected in all age groupings between 2000 and 2030 except residents less than 10 years of age. The largest increases can be noted among residents 55 years or older.
- Examining the 2030 population of Otay Ranch by age, 10.8% of residents are forecast to
 be 5 to14 years of age (the primary youth sports population group) compared with 19.3%

¹³ The average number of people per household.

Table 12
FORECAST DEMOGRAPHIC TRENDS IN EAST CHULA VISTA

-	2000	2030	Change	2000	2030	Change
	Otay R	anch		Non-Otay	/ Ranch	
Total Population	1,689	71,305	4121.7%	63,228	85,527	. 35.3%
Occupied Housing Units	500	24338	4767.6%	19,584	24,902	50.1%
Persons Per Household	3.38	2.93	-13.3%	3.23	2.91	-9.9%
Median Household Income (\$)	69,101	NA	NA	66,718	NA	NA
Percent of Population by Age:						
Under 5 years	10.7%	5.3%	1326.8%	7.9%	5.7%	-0.7%
5 to 9 years	10,4%	5.2%	1367.0%	8.6%	6.1%	-3.1%
10 to 14 years	8.9%	5.6%	1731,8%	8.6%	6.7%	7.7%
15 to 19 years	6.5%	6.1%	2653.9%	7.4%	6.3%	16.8%
20 to 24 years	4.4%	6.8%	4368.1%	5.2%	4.3%	14.4%
25 to 34 years	20.2%	15.9%	2188.4%	15.0%	11.6%	6.3%
35 to 44 years	19.3%	18.0%	2614.3%	18.8%	16.1%	17.5%
45 to 54 years	10.3%	14.4%	3963.4%	13.7%	15.2%	51.9%
55 to 64 years	5.9%	11.9%	5694.4%	7.6%	13.3%	142.8%
65 years and over	3.4%	10.7%	8995.6%	7.1%	14.7%	183.5%
Median Age	29.5	37.8	28,1%	33.2	48.2	45.2%
Percent of Population by Race:						
Non-Hispanic White	27.9%	12.2%	1085.1%	35.4%	14.1%	-48.3%
Non-Hispanic Black	7.2%	11.5%	4208.2%	4.5%	6.2%	78.1%
Non-Hispanic Asian/Pac Island	28.4%	19.3%	1743.9%	21.5%	22.6%	36,2%
Non-Hispanic Other*	1.4%	7.0%	13833.8%	1.3%	9.3%	859.9%
Hispanic	35.0%	50.0%	3768.6%	37.3%	47.8%	66.5%
Percent of Households That Are:	•					
Families	89.0%	NA	NA	84.9%	NA	NA
Families with Children <18 years	61.2%	NA	NA	51.7%	NA	NA
Non-families	11.0%	NA	NA	15.1%	NA	NA
One-person households	7.7%	NA	NA	11.3%	NA	NA
All households with children <18	61.6%	NA	NA	51.9%	NA	NA
Percent of Households that are:						
Owners	85.4%	NA	NA	80.1%	NA	NA.
Renters	14.6%	NA	NA	19.9%	NA	N/A
Median Housing Value (\$)	242,140	NA	NA	228,341	NA	N/
Median Rent (\$)	1,044	NA	NA	1,048	NA	NΑ

Source: U.S. Bureau of the Census; SANDAG; Research Network Ltd., 8/05

in 2000. The nominal volume of children in this age group is, however, expected to grow dramatically between 2000 and 2030. Within the Non-Otay Ranch area of East Chula Vista, residents 5 to 14 years are forecast to comprise 12.8% of the 2030 population, compared with 17.2% in 2000, while the nominal volume of residents in this age group is expected to grow modestly (2.3%). Adult recreation consumers aged 20 to 54 years are projected to constitute 55.1% of Otay Ranch residents in 2030 (compared to 54.2% in 2000) and the nominal volume of residents in this age group is projected to also grow. Those 20 to 54 years living in Non-Otay Ranch in 2030 is forecast to comprise 47.2% of the population in contrast to 52.7% in 2000, while the volume of residents is expected to grow. Seniors 55 and over are projected to comprise 22.6% of Otay Ranch residents in 2030 (vs. 9.3% in 2000) and 28.0% of Non-Otay Ranch residents (vs. 14.7% in 2000).

- The largest population group in Otay Ranch in 2030 is expected to be Hispanic (50.0% vs. 35.0% in 2000) and the second largest group (Asian/Pacific Islander) is forecast at 19.3% in 2030 (vs. 28.4% in 2000). Other significant Otay Ranch population groups in 2030 include White (12.2%) and Black (11.5%) descriptions. The Non-Otay Ranch portion of East Chula Vista population is projected to be 47.8% Hispanic as of 2030 (vs. 37.3% in 2000) with the second largest racial/ethnic group being Asian/Pacific Islander (22.6% vs. 21.5% in 2000.) Significant population groups in Non-Otay Ranch in 2030 are forecast to include White (14.1%) and Black (6.2%) descriptions.
- Population growth in Otay Ranch is forecast in all ethnic categories between 2000 and 2030. The largest increases are projected among residents describing their race/ethnicity as Black and those who are Hispanic. Within Non-Otay Ranch, the projection of 2030 population by race/ethnicity anticipates growth only in non-White categories. For instance, the Hispanic share of the population is expected to grow 66.5% from 2000 to 2030. The Asian/Pacific Islander group is projected to grow 36.2% from 2000 to 2030. The White population is anticipated to decline 48.3% during the same period in Non-Otay Ranch.

In conclusion, a review of the historical demography for the City and its six subareas reveals the following trends:

Household size is forecast to demonstrate a pattern of contraction during the 2000 to 2030
 time frame in all subareas of the City except the Northwest. The largest persons per

- household figure as of 2030 is forecast to be in Southwest Chula Vista (3.00) and the smallest anticipated in Northwest Chula Vista (2.74).
- Examining population in 2000 by age group, consistent growth patterns were evidenced in the forecast for multiple subareas for residents 45 years of age or older. The subarea forecast to have the greatest share of population 5 to 14 years of age (12.8%) was Non-Otay Ranch while the subarea with the smallest forecast share of residents in this age group was Northwest Chula Vista (10.6%). Otay Ranch also expects the largest share of 2030 population 20 to 54 years of age (55.1%) while the smallest share of residents in this age group was forecast in Southwest Chula Vista (42.4%). Seniors 55 and over represent 34.6% of the forecast in 2030 for Northwest Chula Vista residents (the largest share of any subarea) and 22.6% of Otay Ranch residents (the smallest share).
- The largest ethnic group documented in the 2030 forecast in the City is Hispanic. The share of Hispanic population in 2030 is forecast to be largest in Southwest Chula Vista (77.5%) and smallest in Non-Otay Ranch (47.8%). The share of White population is expected to be largest in Non-Otay Ranch (14.1%) and smallest in Southwest Chula Vista (5.8%). The subarea with the greatest share of Asian/Pacific Islander population in 2030 is Non-Otay Ranch (22.6%) while the smallest share is projected in Northwest Chula Vista (7.0%).
- Projected population growth by ethnic group during the 2000 to 2030 time frame in the City expects the greatest increase to be among Asian/Pacific Islander residents (118.0%), Black residents (105.3%) and Hispanic (95.9%) residents. The subarea documenting the greatest increase in Asian/Pacific Islander population in the forecast (1,743.9%) is Otay Ranch while the smallest growth is expected in Southwest Chula Vista (31.7%). The Hispanic population is anticipated to grow fastest in Otay Ranch (3,768.6%) and slowest in Southwest Chula Vista (32.8%). Declines among the White population during the forecast period were ubiquitous except in Otay Ranch, with the greatest drop noted in Southwest Chula Vista (down 74.9%) and the smallest decline found in Non-Otay Ranch (down 48.3%).

IV. RANDOM SAMPLE TELEPHONE SURVEY

INTRODUCTION

Research Network Ltd. was retained to design and implement a resident telephone survey among current households of the City of Chula Vista as well as residents of housing deemed exemplary of anticipated development within Northwest Chula Vista. A total of 603 interviews were completed with adult household heads living in the City of Chula Vista and 197 interviews were completed among residents of residential properties deemed exemplary of future development anticipated in Northwest Chula Vista.

Respondents were contacted through the use of a random digit dial sample as well as development of a list of telephone numbers referenced to addresses known to be located within Otay Ranch or exemplar properties in the downtown area of San Diego (Little Italy and adjacent areas). These 15-minute interviews were conducted via telephone by professional interviewers during the May/June 2005 fielding of the resident telephone survey using direct-entry computer technology.

PARKS AND RECREATION INFORMATION SOURCES USED

City of Chula Vista Respondents

Chula Vista residents polled were asked where they obtain information about Chula Vista recreation or parks programs or facilities. Responses to this inquiry were unprompted. Figure 1 displays those response categories volunteered by 2% or more of those polled.

As Figure 1 illustrates, the response category receiving the largest volume of responses (17%) was "Internet." The second largest

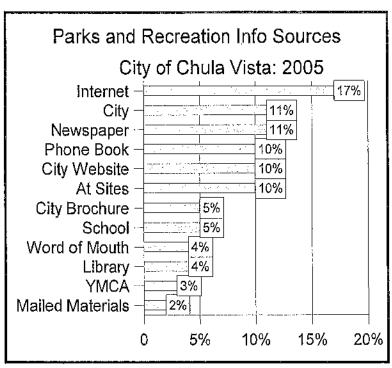


Figure 1

response category (11%) was "City of Chula Vista" or "Newspaper." The next largest response group (10%) included the answers "Phone Book," "City of Chula Vista Website," and "Information Postings at Recreation Sites." Together, these six response groups were volunteered by nearly seven of every ten residents interviewed (69%.)

An additional 5% of respondents stated they use the "City of Chula Vista Brochure" or "School" for such information while 4% refer to the "Friends/Relatives/Neighbors" or "Library." Information obtained at the "YMCA" garnered a 3% response while "Mailed Materials" was volunteered by 2% of those polled.

Exemplar Properties Respondents

Residents of exemplar properties in downtown San Diego who participated in the survey reported a use of a somewhat different pattern of information sources. Figure 2 displays those response categories volunteered by at least 1% of the exemplar properties residents polled.

As Figure 2 illustrates, the response category receiving the largest volume of responses (49%) was "Internet." The second largest response category (15%) was "City of San Diego" followed by

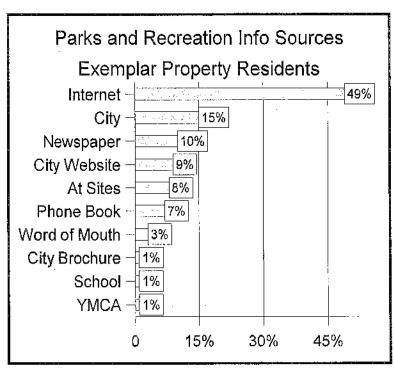


Figure 2

"Newspaper" (at 10%). The next largest response category (9%) included "City of San Diego Website," while "Information Postings at Recreation Sites" garnered 8% of the responses. Together, these five response groups were volunteered by more than nine of every ten residents interviewed (91%.)

An additional 7% of respondents stated they use the "telephone book" for such information while 3% refer to "Friends/Relatives/Neighbors."

RECREATION BENEFITS

Residents surveyed were asked to identify which of the four pre listed benefits they felt is most important when they or their household members seek recreation or leisure opportunities. The four benefit categories and the distribution of responses received from the two respondent groups are presented in Figure 3.

As Figure 3 illustrates, half of the Chula Vista households polled (50%) stated that they seek "physical fitness, health and well-being" benefits from their recreation choices while 62% of

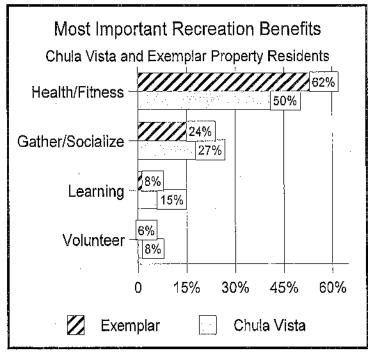


Figure 3

residents of exemplar properties chose this benefit description. An additional three in ten Chula Vista respondents (27%) replied that "opportunities to gather and socialize with others" is the primary benefit they seek from recreation while residents of exemplar properties chose this benefit description 24% of the time. Together, these two benefits were identified by 77% of the households polled in Chula Vista and 86% of the exemplar property residents surveyed. The benefit of "learning opportunities for hobby, self-improvement or career development" was a priority for 15% of the Chula Vista's responding residents (compared with 8% of exemplar property residents) while 8% cited benefitting from recreational opportunities to "give back to the community through volunteer work" (similar to a 6% response among exemplar property residents).

The text table on the following page compares these recreation benefit responses from Chula Vista residents and residents of exemplar properties to statistics derived from five other California municipalities¹⁴ where similar work has been conducted by Research Network Ltd.

Chula Vista and			fits in Recreation Opp sidents vs. Five Selec	oortunities sted California Municij	oalities
	:	Exemplar	Five Selected	California Municipalit	ies
	Chula Vista	Property Residents	Lowest Response	Highest Response	Median
Health/Fitness	50%	62%	41%	54%	49%
Gather/Socialize	27%	24%	19%	34%	27%
Learning	15%	8%	15%	17%	17%
Volunteer	8%	6%	8%	10%	10%

As the table illustrates, the residents polled in Chula Vista identified health and fitness benefits as most important to their recreation choices as often as the average (50% vs. 49% on average among other cities surveyed) while residents of exemplar properties responses were significantly higher (62%). The proportion of Chula Vista respondents polled who cited opportunities to gather or socialize as their most important recreation benefit was also comparable to the norm of other cities polled on this subject (27% vs. 27% on average among other cities surveyed) and the response rate from residents of exemplar properties was comparable, at 24%.

The benefit of learning for hobby, self-improvement or career development was most important to 15% of Chula Vista residents, just below the average response rates previously seen (at 17%) and was significantly lower among exemplar property residents (8%). Those Chula Vista residents seeking "opportunities to give back to the community through volunteer work" (at 8%) was also somewhat lower than the historical norm (at 10%) as was the rate from exemplar residents (6%).

FREQUENCY OF RECREATION FACILITY USAGE

Parks and recreation facility usage characteristics were explored in a general framework in the resident telephone survey based upon a question probing overall facility usage in or outside of the

¹⁴ City of Azusa, City of Costa Mesa, City of Dana Point, City of Perrls, and City of Riverside.

city of residence. The usage frequency of the sample of respondents from Chula Vista and the sample from exemplar properties is presented in Figure 4 and the table on the following page.

Figure 4 illustrates that 50% of the sample of Chula Vista respondents described themselves as a "Frequent User" of parks and recreation facilities (patrons of facilities at least 3 times per month; top two bars in Figure 3) compared with 53% of residents of exemplar properties.

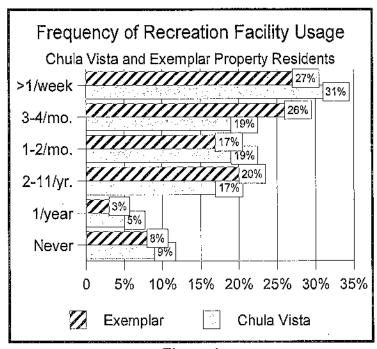


Figure 4

Frequency of Recreation Facility City of Chula Vista and Exempla		
	Chula Vista Sample	Exemplar Property Residents
More than once a week	31%	27%
Once per week or 3 to 4 times per month	19%	26%
"Frequent Users"	50%	53%
Once or twice a month	19%	17%
Several times per year	17%	20%
"Moderate Users"	36%	37%
Once a year	5%	3%
No Use	9%	8%
"Light/Non-Users"	14%	11%
Note: May not sum due to rounding.		

More than one of every three Chula Vista residents polled (36%) was "Moderate Users" (patrons of facilities at least 2 to 24 times annually) of recreation facilities during the past year compared with 37% of exemplar property residents. The remainder of Chula Vista residents (14%) was labeled "Light/Non Users" (patrons of facilities once per year and non-users) compared with 11% of those polled who were residing in exemplar properties.

The following text table compares current facility usage responses from Chula Vista residents and exemplar property residents to data derived from twenty-one other California municipalities¹⁶ where similar work has been conducted.

Frequency of Recreation Facility Usage Chula Vista and Exemplar Property Residents vs. Twenty-one Selected California Municipalities						
		Exemplar	Selected California Municipalities			
	Chula Vista	Property Residents	Low Response	High Response	Median	
Frequent Users	50%	53%	26%	58%	42%	
Never Use Parks	9%	8%	6%	40%	14%	

As the table illustrates, the share of residents polled in Chula Vista and in exemplar properties identifying themselves to be frequent users of parks was above average when compared to the referenced California municipalities (50% and 53%, respectively, frequent users vs. 42% on average among other cities surveyed). Further, Chula Vista and exemplar property respondents who reported no use of such facilities (at 9% and 8%, respectively) represented some of the lowest levels we have historically documented.

Reasons for Seldom Using Parks and Recreation Facilities

Respondents who stated they had, in the past year, used parks and recreation facilities once or less were probed to volunteer reasons for their seldom using such facilities.

Research Network Ltd. 47 (949) 951-0120

¹⁵ City of Azusa, City of Chino Hills, City of Chula Vista (East of 805), City of Chula Vista (West of 805), City of Costa Mesa, City of Dana Point, City of Diamond Bar, City of Irvine, City of Laguna Niguel, City of Murrieta, City of Norwalk, City of Ontario, City of Pasadena, City of Perris, City of Rancho Cucamonga, City of Riverside, City of Sacramento, City of San Clemente, City of Santa Marla, City of Stockton, and City of West Hollywood.

	Chula Vista	Exemplar Property Residents
Don't need/Not of interest	37%	20%
No time	21%	25%
Age/too old	11%	NA
Physical limitations	. 8%	10%
Have no kids at home	6%	NA
Not convenient timing	4%	NA
Facilities not conveniently located	2%	NA

The table above outlines the responses received from 2% or more of those polled in the Chula Vista sample with this inquiry as well as available response data from exemplar property residents.

RECREATION FACILITY OR PARK MOST OFTEN USED IN LAST YEAR

City of Chula Vista Respondents

Chula Vista respondents to the survey were queried about the park or recreation facility that their household members most often used during the past year. The park names were not read to the respondents.

Figure 5 illustrates the responses volunteered by 3% or more of those polled in the current survey, representing 43% of the responses received. All but one of the top eight park name responses were City of Chula Vista facilities; the exception being Balboa Park in San Diego. Due

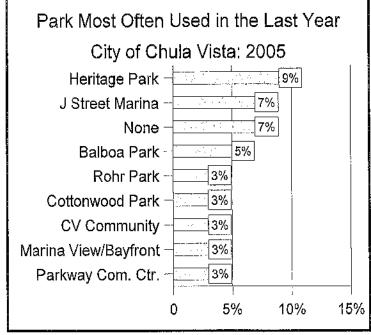


Figure 5

to their geographic adjacency, J Street Marina and Marina View/Bayfront Park can also be considered as one bayfront area park. When combined together, those two park mentions

represent nearly 11% of the responses as the park most often used in the last year. The remaining parks mentioned each garnered less than 3% of the responses received.

Exemplar Properties Respondents

Figure 6 illustrates the responses volunteered by 2% or more of those exemplar property residents polled in the survey, representing 67% of the responses received. As Figure 6 illustrates, those residents polled stated they most often used Balboa Park (45%), Mission Bay (6%), Pantoja Park (5%), and Linear Park (5%). The remaining parks mentioned each garnered less than 2% of the responses received.

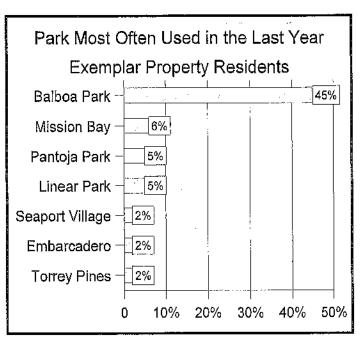


Figure 6

FREQUENCY OF RECREATION ACTIVITIES

Recreation Activities Participation

The resident telephone survey solicited household members' behavior in performing an array of fourteen recreation activities. Each respondent was queried regarding whether any of the members of their household had conducted each activity during the past year. Further, they were asked to estimate how often in the past year each member engaged in the activity. The participation rate information specifically excludes parents who provide transportation only or those who are spectators.

Percent of Population Participating in Recreation Activities

The activities in Figure 7 are ranked by the share of the Chula Vista population surveyed who reported participation in each activity. As Figure 7 reveals, the tested activities cited as being undertaken by the largest portion of Chula Vista residents surveyed were Passive Use of Open Green Space or Lawn Areas in Parks or Recreation Facilities (80%), Picnicking in Public Parks (78%), Use of Play Equipment/Tot Lots (41%), and Swimming in Public Pools for Recreation, Exercise or Lessons (37%).

The data presented in Figure 7 may, in some cases, appear counter intuitive to representatives of organized sports leagues for youth and to elected officials who regularly host comments or testimony from them. To confirm the validity of the Figure 7 participation levels, it is important to recognize the demography of the City's population. Specifically, youth ages 5 to 14 (the prime ages for youth sports) constituted approximately 16.4% of the total population in 2000 and it is likely that this group has grown since 2000. Thus,

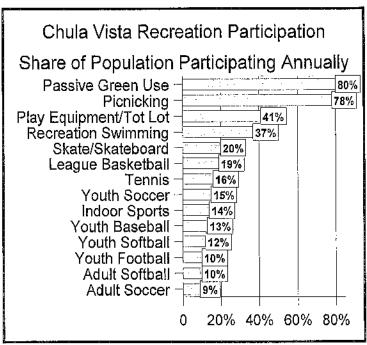


Figure 7

if <u>every</u> child in this age group was enrolled in, for instance, youth soccer, the percent of participation on Figure 7 would be approximately 16.4% or somewhat higher. However, not all children in this age group are participating in all sports and some participate in none.

It is also relevant to compare the activity participation rates outlined in Figure 7 to similar "benchmark" data collected periodically by the California State Department of Parks. The table on the following page presents data from the most recent State Parks survey, conducted in 2002 for the entire State, including the participation rates among respondents to questions similar to those included in the Chula Vista Needs Assessment research. Although not identical methods, the California State Parks survey provides contextual benchmark evidence of recreation participation trends that can be valuable in understanding resident recreating patterns.

Percent of Popu California State Parks Survey,	lation Participating in Selected 2002, City of Chula Vista and I		
Recreation Activity	ecreation Activity California State Parks, City of Chula Ex		Exemplar Property - Residents
Picnicking in Developed Sites	77%	78%	75%
Using Open Turf Areas	66%	80%	90%
Pool Swimming*	60%	37%	22%
Using Play Equipment/Tot Lots	39%	41%	30%
Softball and Baseball*	27%	35%	29%
Basketball*	25%	19%	13%
Soccer, Football, Rugby*	23%	34%	31%
Tennis	19%	16%	19%
In-Line Skating	13%	20%	15%
Skateboarding	9%	Included in	In-Line Skating

Source: Public Opinions and Attitudes on Outdoor Recreation in California - 2002; Research Network Ltd.

* In the Chula Vista Survey, Swimming was in Public Pools for Recreation; Softball and Baseball were multiple questions; Basketball is Organized League; Soccer was multiple questions and excluded Rugby.

The table on the following page presents comparisons between responses received from City of Chula Vista residents and exemplar property respondents. A comparison of the data included in the table highlights the following:

- ✓ Higher use shares with statistical significance were noted among exemplar property residents for Passive Use of Open Green Space (90% vs. 80% among Chula Vista residents).
- ✓ Lower use shares with statistical significance were noted among exemplar property residents for Use of Play Equipment/Tot Lots (30% vs. 41% among Chula Vista residents) and Swimming in Public Pools for Recreation (22% vs. 37% among Chula Vista residents).

Percent of Population Participating in S	Selected Recreation Activiti	es	
City of Chula Vista Compared to Exer	nplar Property Responden	ts	
	Chula Vista 2005	Exemplar Property Residents	
Passive Use of Open Green Space	80%	90%	
Picnicking in Public Parks	78%	75%	
Use of Play Equipment/Tot Lots	41%	30%	
Swimming in Public Pools for Recreation	37%	22%	
Roller Blading/Skate Boarding*	20%	15%	
Non-School Basketball: Adult/Youth League	19%	13%	
Non-School Tennis: Adult/Youth	16%	19%	
Non-School Soccer: Youth League	15%	11%	
Indoor Volleyball, Badminton, Soccer, Tennis	14%	11%	
Non-School Baseball: Youth League	13%	10%	
Non-School Softball: Youth League	12%	6%	
Non-School Football: Youth League	10%	8%	
Softball: Adult League	10%	13%	
Soccer: Adult League	9%	12%	

Per Capita Recreation Activity Participation

In addition to the portion of the surveyed population participating in each activity, the survey compiled the frequency of usage for each activity **as well as** the number of members in each household who participated. Using these factors, a calculation was completed that yielded an average annual per capita participation rate for each activity. This calculation began with an assessment of the number of times an activity was conducted in a year (based on the frequency reported by each household member). This total participation amount was then divided by the total population resident in the households surveyed (including those members who did not participate in the activity). This calculation yields an annual per capita rate that can be applied to the total population

to estimate the participation from the entire population base today or in the future. Figure 8 reports the per ca pita participation rate per year for the recreation activities tested in Chula Vista during the survey. For example, each of the members of the respondent households represented in the Chula Vista sample picnicked, on average, 16.4 times during the past year.

A review of Figure 8 reveals that the activities rising to the top of the list of per capita participation rates differ

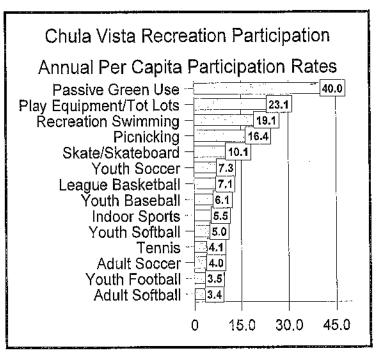


Figure 8

somewhat from the order described in Figure 7. For instance, while picnicking was an activity conducted by the second largest <u>share</u> of the surveyed population (78%), the rate of picnicking participation per capita (16.4) ranks fourth among the tested activities. These differences reflect the fact that per capita rates accommodate frequency of participation, which is not measured in the participation shares percentages.

These per capita participation rates provide a foundation for the assessment of demand for specific types of recreational facilities. As such, the ranking of these rates is not necessarily representative of the particular facility needs priority list that will evolve throughout the planning process since they do not accommodate supply and other aspects of ensuing analyses. Thus, the fact that a particular recreation activity may not rank highly on Figures 7 and 8 should not be construed to imply that such an activity has little importance in the community. Rather, the data collected from this survey must be viewed in the context of other valuable inputs to the process which include, but are not limited to, questionnaires completed by community organizations.

The following table presents a comparison of the per capita recreation participation information derived from Chula Vista residents to those responses received from exemplar property residents.

A comparison of the data included in the table reveals higher per capita participation rates reported by exemplar property respondents for Passive Use of Open Green Space (49.8 vs. 40.0 among Chula Vista residents), Picnicking in Public Parks (18.0 vs. 16.4 among Chula Vista residents), and Softball: Adult League (4.0 vs. 3.4 among Chula Vista residents).

Annual Per Capita Participation Rates in Selected Recreation Activities City of Chula Vista Compared to Exemplar Property Respondents				
	Chula Vista 2005	Exemplar Property Residents		
Passive Use of Open Green Space	40.0	49.8		
Picnicking in Public Parks	16.4	18.0		
Use of Play Equipment/Tot Lots	23.1	16.9		
Swimming in Public Pools for Recreation	19.1	9.0		
Roller Blading/Skate Boarding*	10.1	7.0		
Non-School Basketball: Adult/Youth League	7.1	5.6		
Non-School Tennis: Adult/Youth	4.1	3.5		
Non-School Soccer: Youth League	7.3	3.1		
Indoor Volleyball, Badminton, Soccer, Table Tennis	5.5	2.7		
Non-School Baseball: Youth League	6.1	2.7		
Non-School Softball: Youth League	5.0	2.5		
Non-School Football: Youth League	3.5	1.3		
Softball: Adult League**	3.4	4.0		
Soccer: Adult League	4.0	3.0		

FREQUENCY OF RECREATION PROGRAM USAGE

City of Chula Vista Respondents

Respondents were queried regarding how often members of their household participate in three types of organized recreation programs offered in or outside the City of Chula Vista. Program types tested were defined as:

Indoor Recreation Classes or Programs for Children Less than 18 Years of Age

- Indoor Recreation Classes or Programs for Adults 18 Years of Age or Older
- Outdoor Recreation Classes or Programs, Other than Organized Sports

The distribution of responses to recreation program usage frequency in the Chula Vista respondent households is presented in Figure 9 and in the text table on the following page.

As Figure 9 and the text table on the following page reveal, "Frequent Users" (patrons of programs at least 3 times per month) comprised 37% of the entire sample of households polled regarding usage of Indoor Programs for Children Less than 18 Years of Age; 23% of the sample interviewed regarding Outdoor Recreation Programs; and 20% of those polled about participation in Indoor Programs for Adults 18 Years or Older.

"Moderate Users" (patrons of programs 2 to 24 times annually) constituted an additional 14% to

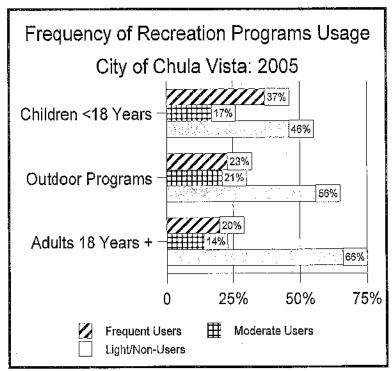


Figure 9

21% of the households interviewed and the remainder (46% to 66%) was labeled "Light/Non Users" (patrons of programs once per year and non-users). Between 36% and 60% of Chula Vista residents polled reported not using the types of programs tested at all in the past year.

Frequency of Recreation Programs Usage City of Chula Vista					
	Children Under 18	Outdoor Programs	Adults 18 and Over		
More than Once a Week	20%	12%	12%		
Once a Week or 3 to 4 Times Per Month	17%	11%	8%		
"Frequent Users"	37%	23%	20%		
Once or Twice a Month	5%	8%	7%		
Several Times a Year	12%	13%	7%		
"Moderate Users"	. 17%	21%	14%		
Once a Year	10%	6%	6%		
No Use	36%	51%	60%		
"Light/Non Users"	46%	56%	66%		
Note: May not sum due to rounding.					

Exemplar Property Respondents

The distribution of responses to recreation program usage frequency in the exemplar property respondent households is presented in Figure 10 and in the text table on the following page.

As Figure 10 and the text table on the following page reveal, "Frequent Users" (patrons of programs at least 3 times per month) comprised 28% of the entire sample of households polled regarding usage of Indoor Programs for Children Less than 18 Years of Age; 22% of the sample interviewed regarding

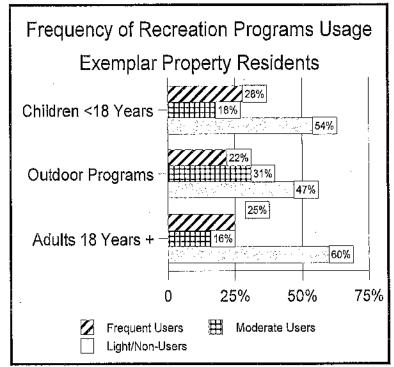


Figure 10

Outdoor Recreation Programs; and 25% of those polled about participation in Indoor Programs for Adults 18 Years or Older.

"Moderate Users" (patrons of programs 2 to 24 times annually) constituted an additional 16% to 31% of the households interviewed and the remainder (47% to 60%) was labeled "Light/Non Users" (patrons of programs once per year and non-users).

Between 40% and 54% of exemplar property residents polled reported not using the types of programs tested at all in the past year.

Frequency of Recreation Programs Usage Exemplar Property Respondents					
	Children Under 18	Outdoor Programs	Adults 18 and Over		
More than Once a Week	15%	13%	14%		
Once a Week or 3 to 4 Times Per Month	12%	10%	10%		
"Frequent Users"	28%	22%	25%		
Once or Twice a Month	9%	14%	5%		
Several Times a Year	9%	17%	11%		
"Moderate Users"	18%	31%	16%		
Once a Year	0%	7%	6%		
No Use	54%	40%	53%		
"Light/Non Users"	54%	47%	60%		
Note: May not sum due to rounding.					

RECREATION FACILITY NEEDS

Probable Use of Dog Park

Those polled were asked how many times in a year they and each of the members of their household would probably use a dog park. The following table presents the findings from this inquiry posed to Chula Vista and exemplar property residents. As the table highlights, three of every four residents (Chula Vista and exemplar property residents) polled (76%) stated they would likely not use a dog park. An additional 14% to 15% stated they would likely be "frequent users"

of such a facility (patrons of the dog park at least 3 times per month.) On average, the rate of use in a given year would be 17.9 times per capita among Chula Vista residents and 21.1 times per capita for exemplar property respondents.

Probable Dog Pa City of Chula Vista and Exempl		ents
	Chula Vista	Exemplar Property Respondents
More than Once a Week	9%	9%
Once a Week or 3 to 4 Times Per Month	6%	5%
"Frequent Users"	15%	14%
Once or Twice a Month	3%	6%
Several Times a Year	4%	3%
"Moderate Users"	7%	9%
Once a Year	2%	1%
No Use	76%	76%
"Light/Non Users"	78%	77%
Total Annual Per Capita Rate	17.9	21.1

Rating the Priority For Ten Suggested New Recreation Facilities

Respondents were asked to rate the priority their household has for ten suggested new recreation facilities using prescribed responses that included "high need," "moderate need," "low need," and "no need." The results of this area of inquiry are presented in Figure 11.

As Figure 11 illustrates, the share of Chula Vista respondents rating the suggested new recreation facilities as a "high need" ranged from 18% for tennis courts to 37% for playgrounds/tot lots. Those suggested facilities garnering the largest "high need" responses, aside form playgrounds/tot lots, included New Open Grass/Lawn Areas in Parks and Recreation Facilities (36%) and Fields for Outdoor Team Sports: Baseball, Softball, Football, Soccer (36%) as well as Aquatic Facilities (33%), Roller Skating or Skate Boarding Facilities (32%), Picnic Facilities (30%), Off-Leash Dog

Areas or Dog Park (28%), Indoor Sport Courts: Volleyball, Badminton, Soccer, Table Tennis (26%), and Basketball Courts (24%.)

The following table compares the responses received from Chula Vista residents to comparable survey data from exemplar property respondents. A review of the table illustrates comparable ratings of "high need" among the two respondent samples for Playgrounds or Tot Lots, Open Grass/Lawn Areas in Parks, Aquatic Facilities, Picnic Facilities, Off-Leash

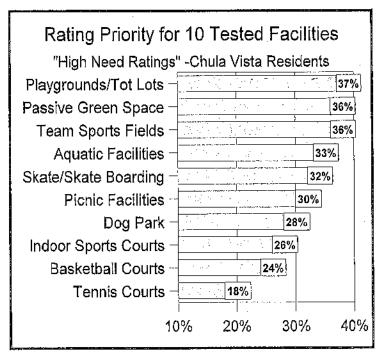


Figure 11

Dog Areas or Dog Park, and Tennis Courts. For the remaining tested recreation facility suggestions, the response rates of exemplar property residents were significantly below those received from Chula Vista residents.

Rating Priority for Ten Suggested New Rec Percent of Responses Rated "Higi			
	Chula Vista	Pr	emplar operty sidents
Playgrounds or Tot Lots	37%	6 /	39%
Open Grass/Lawn Areas in Parks	369	6 /	38%
Outdoor Team Sports Fields	369	6	25%
Aquatic Facilities	339	6	28%
Roller Skating or Skate Boarding Facilities	329	6	19%
Picnic Facilities	309	6	28%
Off-Leash Dog Areas or Dog Park	289	4	30%
Indoor Sport Courts	269	%	13%
Basketball Courts	249	/o	16%
Tennis Courts	18'	%	14%

One Facility Respondents Want

City of Chula Vista Respondents

Chula respondents were asked to volunteer *one* facility their household would <u>MOST</u> like to see added in the City. Responses to this question were unprompted. The top response results of this area of inquiry are presented in Figure 12.

The answers garnering the largest number of responses from Chula Vista residents included a Recreation Pool (13%), a desire for No New or Improved Facilities (12%), Picnic Facilities (7%), Playgrounds/Tot Lots (7%), Bike/Jog Paths (6%), and Dog Park (5%.) The table on the following page compares the survey responses received from Chula Vista residents to comparable survey data from exemplar property residents.

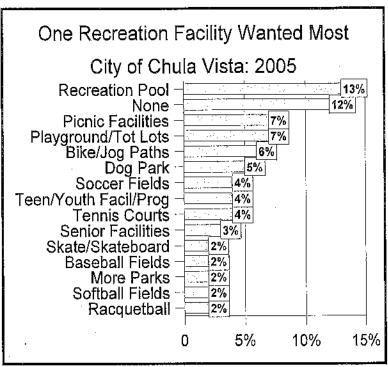


Figure 12

The primary difference notable in

the table is the top five response volume list for each respondent group. While Chula Vista residents identified a swimming pool for recreation or lessons, no new facilities, picnic facilities, playground/tot lots, and bike/jogging paths at the top of their response volume list, exemplar property residents identified each of these five except playground/tot lots and, in its place, ranked open space/open areas/open green space as among the five most important facilities to add.

One Recreation Facility Would Most Like to See Added in City City of Chula Vista Compared to Exemplar Property Respondents			
	Chula Vista-	Exemplar Property Residents	
Swimming Pool for Recreation or Lessons	13%	8%	
None	12%	11%	
Picnic Facilities	7%	8%	
Playground/Tot Lots	7%	3%	
Bike/Jogging Paths	6%	11%	
Dog Park	5%	6%	
Soccer Fields	4%	6%	
Teen/Youth Club Facilities and Programs	4%	1%	
Tennis Courts	4%	3%	
Senior Facilities	3%	1%	
Skate/Skateboard Facilities	2%	3%	
Baseball Fields	2%	1%	
More Parks	2%	1%	
Softball Fields	2%	0%	
Racquetball	2%	**	
Open Space/Open Areas/Open Green Space	2%	8%	
Outdoor Basketball	1%	3%	
** Less than 0.5%			

RECREATION PROGRAM NEEDS

Rating the Priority For Three Suggested New Recreation Program Types

Respondents were asked to rate the priority their household has for three suggested types of recreation programs using prescribed responses that included "high need," "moderate need," "low need," and "no need." The results of this area of inquiry among Chula Vista and exemplar property residents are presented in Figure 13.

As Figure 13 illustrates, the share of Chula Vista respondents rating the suggested recreation programs as a "high need" ranged from 28% for Classes or Programs for Adults 18 Years of age or Older to 59% for Classes or Programs for Children Under 18 Years of Age. The share of exemplar property residents rating the tested recreation programs a "high need" ranged from 17% for Classes or Programs for Adults 18 Years to 52% for Classes or Programs for Children Under 18 Years of Age.

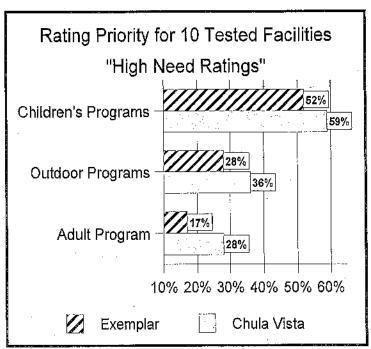


Figure 13

One Program, Class or Activity Wanted

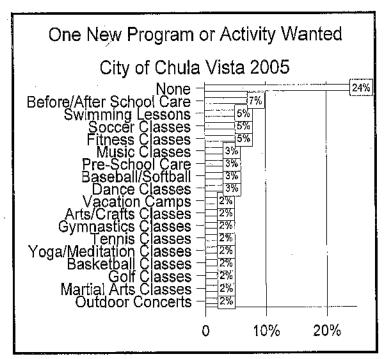


Figure 14

City of Chula Vista Respondents

Those Chula Vista residents polled were queried regarding what one program, class or activity their household would most like to see added in Chula Vista. Responses to this inquiry were unprompted. The answers garnering the largest volumes of responses are presented in Figure 14.

As Figure 14 illustrates, Chula Vista residents polled most often stated a Desire for No New Programs (24%). The next largest increment of respondents expressed a desire for Before or After School Day Care (7%) fol-

lowed by three response categories garnering 5% of the responses: Swimming Lessons, Soccer Classes, and Aerobics, Spinning, or Fitness Instruction or Classes. The next largest response group (at 3%) was found for four different answers: Music Instruction or Classes, Pre-School Care, Baseball or Softball, and Dance Instruction or Classes.

Exemplar Property Respondents

The answers garnering the largest volumes of responses from exemplar property residents are presented in Figure 15. As Figure 15 illustrates, residents polled most often stated a Desire for No New Programs (30%). The next largest increment of respondents (5%) expressed a desire for Before or After School Day Care, Swimming Lessons or Outdoor Concerts. These were followed by two responses categories garnering 4% of the responses: Arts and Craft Classes and Sailing Lessons. The next largest response group (at 2%)

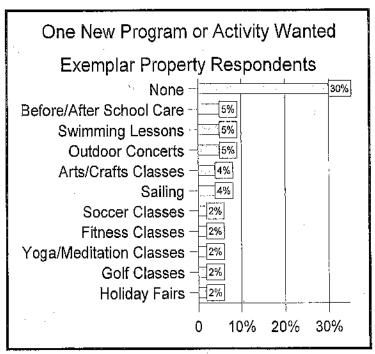


Figure 15

was found for five different answers: Soccer Classes, Fitness Classes, Yoga/Meditation Classes, Golf Classes, and Holiday Fairs.

SURVEY RESPONDENT DEMOGRAPHY

Household Description

City of Chula Vista Respondents

One of the most meaningful of the demographic characteristics is the household description. As Figure 16 illustrates, less than half of all households in Chula Vista (47%) can be described as households with children less than 18 years of age. The most common household described in Chula Vista contains two or more adults without children less than 18 years (35%) followed by a two adult household with children (33%) and a one-person household (18%.) These current Survey findings are statistically consistent with the figures available for the City from the 2000

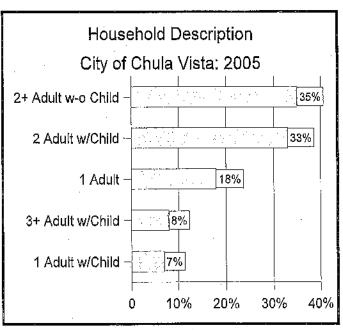


Figure 16

Federal Census which revealed that 45% of the City households reported children less than 18 years and 55% were without children.

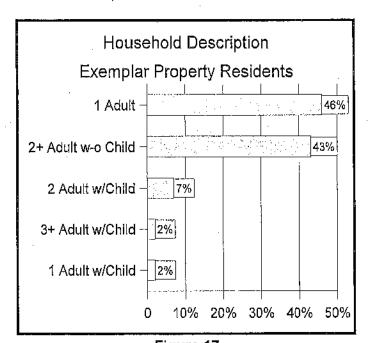


Figure 17

Exemplar Property Respondents

As Figure 17 illustrates, one in ten exemplar property households polled (11%) can be described as households with children less than 18 years of age. The most common household types described by exemplar property respondents contains one adult without children under 18 years (46%) or two or more adults without children less than 18 years (43%).

Age Distribution of Population

City of Chula Vista Respondents

To identify the distribution of the City population by age, the survey compiled data on the age of all household members included in the survey. The results of this investigation are presented in Figure 18. As Figure 18 reveals, Chula Vista residents 55 years or older comprise 18% of the population compared to 25% under the age of 15 years. This group of children less than 15 years is logically divided into the pre-school-age group (9%) and the school-age group (16%). This school-age group is most relevant to parks and recreation facility and program planning since it is this

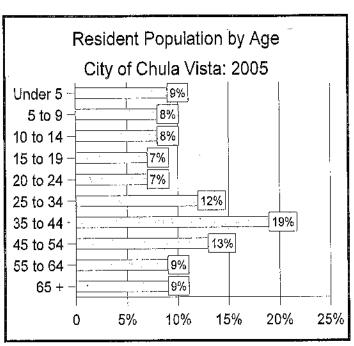


Figure 18

group who is targeted consumers of organized sports and other programs aimed at youth.

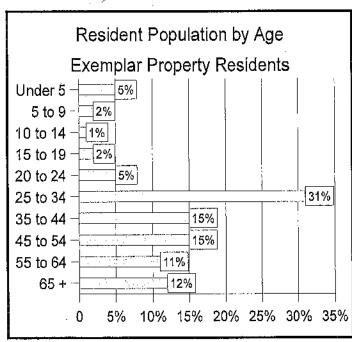


Figure 19

Exemplar Properties Respondents

As Figure 19 reveals, exemplar property residents polled stated that residents 55 years or older comprise 23% of the population compared to 8% under the age of 15 years. This group of children less than 15 years is logically divided into the pre-school-age group (5%) and the school-age group (3%). This school-age group is substantially smaller than documented in Chula Vista (16%) while the size of the preschoolers is similar.

Tenure in Chula Vista

Respondents were asked to state the number of years they have lived in the city in which they reside. The response categories and volumes of answers received are displayed in Figure 20. As Figure 20 reveals, approximately one in four Chula Vista households (26%) reported having lived in Chula Vista for three years or less. An additional three in every ten residents (30%) attested to City residency for four to ten years. The average tenure of Chula Vista residents polled was eight years.

As Figure 20 also reveals, approximately four of every ten exemplar property resident households (38%) reported having lived in San Diego for three years or less. An additional one in four residents (26%) attested to City residency for four to ten years. The average tenure of exemplar property

The table on the following page presents the demography of those Chula Vista residents polled, those surveyed who reside in exemplar properties, all compared with the 2000 Census data.

residents polled was five years.

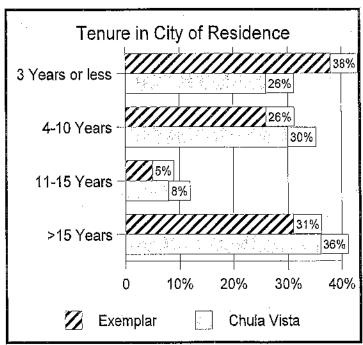


Figure 20

As this table comparison reveals, the racial/ethnic profile of Chula Vista residents polled (49% Hispanic, 30% White) is substantially different from that identified among exemplar property residents (71% White, 18% Hispanic). The average number of people per household among Chula Vista residents surveyed (2.8 persons per household) is also well above the figure documented among exemplar property residents (1.8 persons per household). Finally, the annual household income average reported by Chula Vista households polled (\$52,100) is one-third less than that reported by exemplar property residents (\$78,700).

	C CHARACTERISTIC ON NEEDS SURVEY TO EXEMPLAR PROF		NDENTS
	2000 Census	Chula Vista	Exemplar Property Residents
Household Description:			
1 adult w-o children	20%	18%	46%
2 or more adults w-o children	NA	35%	43%
Subtotal Households w-o children	55%	53%	89%
1 adult w/children	NA	7%	. 2%
2 adults w/children	NA	33%	7%
3 or more adults w/children	NA	8%	2%
Subtotal Households w/children	45%	47%	11%
Tenure in Chula Vista or San Diego			
3 years or less	NA	26%	38%
4 to 10 years	NA	30%	26%
11 to 15 years	· NA	8%	5%
16 years or longer	NA	36%	31%
Median Tenure (years)	NA	8.0	5.0
Ethnicity (Census data is for householders; survey	data is for respondents	s)	
Hispanic/Latino	. 50%	49%	18%
White	32%	30%	71%
Asian/Pacific islander	12%	13%	4%
Black/African American	5%	6%	5%
Other	1%	2%	2%
Household Size, Age, Income			
Mean Household Size (people/household)	3.0	2.8	1.8
Median Age of Population (years)	33.0	34.0	37.0
Median Income (\$000)	44.9	52.1	. 78.7

Source: US Dept. of Commerce, City of Chula Vista, Research Network Ltd., 8/2005

V. SPORTS ORGANIZATIONS SURVEY

Coman Consulting was retained to design a self-administered survey of sports organization representatives active in the City of Chula Vista. Staff distributed questionnaires to representatives of 33 recreation user groups in the community. Completed questionnaires have been received from 30 organizations as the following text table illustrates.

City of Chula Vista Sports Organization Survey Participants			
	Requests	Responses	
Aquatics	1	1	
South Bay Aquatics	1	1	
Little League Baseball	5	4	
American Little League	1	1	
Eastlake Little League	1	1	
National Little League	1	1	
Parkview Little League	1	1	
South Bay Little League	1	0	
Other Baseball	4	4	
CV Colt League	1	1	
CV Green Sox	1	1	
CV North Pony League	1	1	
CV South Pony League	1	1	
Basketball	3	3	
CV Recreation Adult Men's	. 1	1	
CV Recreation Youth Coed Summer	1	1	
CV Recreation Youth Coed Winter	. 1	1	
Youth Football	3	3	
CV Youth Football & Cheer	1	1	
Eastlake/Bonita Youth Football & Cheer	1	1	
Otay Ranch Youth Football & Cheer	1	1	
Lacrosse	1	. 1	
Bonita Lacrosse Club	1	1	

City of Chula Vista Sports Organization Survey Participants			
Youth Soccer	7	7	
AYSO Region 116	1	1	
AYSO Region 290	1	1	
CV Rangers Soccer Club	1	1	
CV Youth Soccer League	1	1	
Olympico Soccer	1	1	
Otay Ranch Soccer Club	1	1	
Rebel Soccer	1	1	
Youth Softball	5	5	
Bonita Valley Girls ASA	1	1	
CV Girl's Fast Pitch	1	0	
Elite Girl's Softball	1	1	
Lightning Softball	1	. 0	
Sundevils Softball	1	1	
Adult Softball	3	3	
CV Recreation - Coed	1	1 .	
CV Recreation - Men's	1	1	
CV Recreation - Women's	1	1	
YMCA	1	1	
TOTAL	33	30	

The focus of the interviews was to catalog key characteristics of each of these sports organizations and to develop an understanding of facility use characteristics to input to the assessment of recreation facility needs for the City. In particular, organizations were queried regarding the number of players active in their organization (by age or division). These estimates of player participation were compared to data from the telephone survey regarding recreation activity participation to confirm the survey responses.

A summary of key data summarized by sport activity follows in a text table.

City of Chula Vista Sports Organization Survey Summary of Data							
Total Members From % From Avg. Persons Avg. Turn Sport Participants Chula Vista Chula Vista Per Team Peak D							
LL/Youth Baseball	2,139	2,125	99.3	12.4	4,5		
Adult Basketball	60	42	70.0	12.0	3.0		
Youth Basketball							
Summer	395	356	90,0	10.0	5.8		
Winter	665	- 599	90.0	9.0	5.8		
Youth Football	968	908	93.8	35,0	6.0		
Youth Soccer	3,878	3,634	93.7	13.3	6.0		
Adult Softball	2,160	1,512	. 70.0	15.0	3.0		
Youth Softball	917	848	92.5	14.1	5.2		

As the text table illustrates, sports organizations surveyed reported serving the recreation interests of more than 10,000 members living in Chula Vista, 85% of whom participate in youth sports. The average team size and average facility turnover data are valuable input to the facility needs assessment addressed subsequently in this report.

With respect to facility requirements, these surveys requested the season of play, current game and practice fields used, opinions regarding current facility maintenance, current fee structure, and facility scheduling. The seasonality of each sport is used to amortize the recreation activity participation over those months when the organization is active. The game and practice fields usage responses are compared to facility inventory information to potentially identify facilities included in the inventory that are underutilized.

Opinions regarding facility maintenance, fee structure and scheduling provide important feedback to City Recreation staff. Responses regarding facility maintenance revealed that 50% of the organizations rated maintenance as "good" while another 29% rated maintenance as "excellent." Nearly three of every four organizations paying fees identified the amount to be "about right."

Finally, organizations were asked to assess the current and forecast facility needs of their members. Without exception, each of the organizations surveyed identified facility or amenity

needs. These needs were not typically quantified in terms of the number of facilities or amenities desired. The specific responses to each of these inquiries for the 30 organizations responding are included in the Appendix to this report as Exhibits 1 through 3.

VI. PUBLIC RECREATION FACILITIES INVENTORY

The number of existing and forecast public recreation facilities or "supply" is the last piece of the needs assessment. Compilation of existing and forecast public recreation facilities by type facility, by provider (City, School, or Other) as well as by subarea of the City has been prepared by City Staff for inclusion in this analysis. The following text table summarizes this inventory for the City as a whole comparing existing facilities with the forecast as of 2030.

City of Chula Vista Public Recreation Facility Inventor	y Summary	
	2005	2030
Softball: Fields for Organized Youth Games	29.0	42.0
Softball: Fields for Organized Adult Games	17.0	24.0
Softball: Fields for Organized Youth Practice	46.0	73.5
Baseball: Fields for Organized Youth Games	28.0	32.0
Baseball: Fields for Organized Youth Practice	28.0	32.0
Football: Fields for Organized Youth Games	10.0	15.0
Soccer: Fields for Organized Youth Games	32.0	60.0
Soccer: Fiélds for Organized Adult Games	13.5	29.5
Soccer: Fields for Organized Youth Practice	63.5	117.0
Picnic Tables	411.0	949.0
Playgrounds/Tot Lots	78.5	124.5
Swimming Pools (Public) for Recreation	6.2	8.2
Tennis Courts	58.5	108.5
Indoor Basketball: Courts for Organized Youth or Adult Games	8.5	14.5
Indoor Basketball: Courts for Organized Youth Practice	19.0	31.0
Outdoor Basketball: Courts for Informal Play	88.0	138.0
Skating/Skate Boarding Facility	4.0	13.0
Open Green Space (Acres)	209.1	350.0
Dog Parks	0.0	11.0
Indoor Classrooms (square feet)	77,418	165,001

In reviewing the text table on the previous page, the reader is advised to note that these numbers may vary slightly from the total physical inventory present in the City due to the following underlying assumptions used in the inventory prepared for this needs analysis:

- 1. Assumption that game fields are available for practice.
- 2. Assumption that all school facilities are inventoried at 50% of the actual number to reflect the fact that school facilities are not available to the public 100% of the time.
- 3. Assumption that a pool size standard of 25 meters x 20 yards is used in this analysis. Thus, the pool facility totals in this inventory may differ from a cursory count of pools.
- 4. Assumption that football fields exclude flag football fields.

The purpose of compiling this inventory is to enable a comparison of available recreation facility supply to meet the calculated recreation needs of Chula Vista residents. This comparison as well as the process used to arrive at the calculation of such needs will be presented in Section VI of this report. The public recreation facility inventory has been compiled by subarea and provider type and is presented in detail in Exhibits 4 and 5 located in the Appendix to this report.

VII. DEMAND AND NEEDS ANALYSIS

This section analyzes the demand and needs for recreation and park facilities by the current and future residents of Chula Vista. A key element in any recreation needs analysis is an understanding of the nature of demand for parks and recreation facilities. Without this understanding, policy can only be based on general standards of supply and demand, such as population ratios (acres per thousand population) or service area (distance to park facility). Such standards are useful coarse guides, however, this needs analysis amplifies this understanding in two substantial additional dimensions. First, the demand analysis refines needs to provide the pallet of uses or facilities that are needed in the generally prescribed acres and, secondly, this needs assessment reflects the character of the resident population of Chula Vista currently and in the future in terms of population size and demographic composition.

The purpose of the demand and needs analysis is to identify the current and forecast recreation facility needs within the City, to identify which are met and unmet, and to suggest the relative size of each identified need. Needs have been quantified through a multi-faceted process that included gathering both qualitative inputs (e.g., organized sports group questionnaires) and quantitative inputs (e.g., telephone survey, Census demography, SANDAG forecast demography). Each need identification tool and each bit of information mined defined a piece of the puzzle leading to a deeper, more thorough understanding of the City's recreation needs. All of the pieces, taken together, complete an overall picture of recreation needs specific to Chula Vista and its six geographic subareas today and in the future.

INPUT TO THE DEMAND AND NEEDS ANALYSIS

Input to the demand and needs analysis included:

- comprehensive questionnaires completed by representatives of thirty organized sports associations active in Chula Vista,
- telephone interviews with 603 adult household heads living in the City of Chula Vista and an additional 197 interviews completed among residents of residential properties (in downtown San Diego) deemed exemplary of future development anticipated in Northwest Chula Vista,

- ✓ historical and forecast population and household growth in the City of Chula Vista and its
 six subareas,
- historical and forecast demographic characteristics of the resident population of Chula Vista and its six subareas,
- an inventory of existing and forecast recreation facilities offered in Chula Vista by the City, the School District(s), and other providers.

The telephone survey, which was conducted in May/June 2005, elicited information from the respondents about how often they participated in various recreational activities. The participation rates of respondents provide the basis for calculating demand for active recreation facilities by the resident population served. The results of this survey and the referenced participation rates are presented in Section III of this report.

To supplement the information regarding participation in recreation activities obtained from the telephone survey, a questionnaire was designed and distributed to the organized sports organizations that use City facilities. This questionnaire obtained information regarding the number of players and teams in the league or sports organization, age ranges of the players, what seasons they play, if they travel outside Chula Vista to play, if they participate in tournaments, information regarding which of the facilities are currently being used, ratings of field/facility maintenance and scheduling, projections of growth, and facilities they have the greatest need for both now and in the future. Detailed information was requested for each division in the organization regarding the number of players, the size of facility required and the time and place of all games and practices. An overview of responses to this survey is presented in Section IV of this report.

Providing context to the telephone and sports organization surveys, an analysis was prepared to define historical (1990, 2000), current (2005) and forecast (2030) trends in population and household growth within Chula Vista and its six subareas. The texture of the Chula Vista population was defined through the compilation of historical (1990, 2000) and forecast (2030) trends in demographic characteristics. Such demographic characteristics have been found to be, in some cases, excellent predictors of recreating patterns and preferences. The population, household, and demography figures have been compiled and analyzed in Section II of this report.

The number of existing and forecast public recreation facilities or "supply" is the last piece of the needs assessment. Compilation of existing and forecast public recreation facilities by type facility, by provider (City, School, or Other) as well as by subarea of the City has been prepared by City Staff for inclusion in this analysis. The inventory of available recreation facilities has been compiled and analyzed in Section V of this report.

RECREATION DEMAND AND NEEDS ANALYSIS

The 2005 demand and needs analysis findings are illustrated in Exhibits 6 through 15. The 2030 demand and needs analysis findings are illustrated in Exhibits 16 through 26. To facilitate an understanding of these exhibits and the analytical process they summarize, the terms utilized within the tables are presented, defined and explained below. These terms are the headings of the columns found on the exhibits. The terms are discussed based on their inclusion in the Demand Analysis tables or the Needs Analysis tables and in order of their appearance as column headings.

The following columns appear on the Demand Analysis Tables:

Per Capita Participation Days Per Year (2005 Exhibits 6, 8, 10, 12, and 2030 Exhibits 16, 18, 20, 22)

This input for the 2005 Demand and Needs Analysis is taken directly from the telephone survey and represents the annual volume of participation in recreation activities by all members of the households surveyed divided by the total number of persons represented by the respondents and their household members, resulting in an annual average per capita estimate. The 2005 Per Capita Participation Days Per Year is calculated for each of the recreation activities included in the survey.

This input for the 2030 Demand and Needs Analysis is crafted to accommodate change in population volume forecast at 2030 and to reflect changing demographic characteristics as well, through statistical weighting of the telephone survey data. This weighting of the data is intended to alter the demographic profile of respondents to reflect the forecast demography of the 2030 population in Chula Vista and its six subareas, thereby resulting in a change in the recreation participation patterns as well. Thus, statistically weighted 2030 Per Capita Participation Days Per Year have been calculated for each of the recreation activities included in the survey and are presented in Exhibits 16, 18, 20, and 22.

Peak Day Demand (Participants) (2005 Exhibits 6, 8, 10, 12, and 2030 Exhibits 16, 18, 20, 22) Peak day demand refers to how many participants will be involved in a given recreational activity on the busiest days of the year. Peak Day Demand is estimated by multiplying the annual per capita participation rates for each activity (referenced above) by the current or forecast population in Chula Vista and its six subareas to obtain the total volume of annual participation for each activity accruing from all residents.

Factors are then applied to the total volume of annual participation to distribute this participation over the time period that reflects the season of participation for each activity (number of months or weeks in the season) and, within seasons, the peak days of usage. These estimates of gross participation are then apportioned to allocate part of the participation to private recreation facilities and part to government or public facilities, if applicable, using California Department of Parks and Recreation data regarding patterns of facility usage. Similarly, a location adjustment is made to apportion those activities which participants would normally engage in at locations outside the City.

Turnovers per Day (2005 Exhibits 6, 8, 10, 12, and 2030 Exhibits 16, 18, 20, 22)

Estimates of daily turnover on peak day usage periods are derived from studies conducted by the Bureau of Outdoor Recreation, U.S. Department of the Interior regarding optimum recreation carrying capacity as well as from responses to the Chula Vista sports organization questionnaire.

Design Standard for Facility (2005 Exhibits 6, 8, 10, 12, and 2030 Exhibits 16, 18, 20, 22)

This represents the capacity of the facility or the average number of participants that can be accommodated in a facility at one time. This information is obtained from the Chula Vista sports organization surveys, discussions with City staff, and various industry studies or surveys related to each of the types of recreation activities included in the analysis.

Number of Facilities Demanded (2005 Exhibits 6, 8, 10, 12, and 2030 Exhibits 16, 18, 20, 22) This number is obtained by dividing the peak day demand by the number of turnovers per day and by the number of participants using the facility at one given time of peak use.

Facility Demand Ratio (2005 Exhibits 6, 8, 10, 12, and 2030 Exhibits 16, 18, 20, 22)

This measure is obtained by dividing the current or forecast total population of Chula Vista (or the subarea) by the number of facilities demanded. This is a standard way of expressing demand for recreation facilities.

The following columns appear on the Needs Analysis Tables:

Facility Demand Ratio (2005 Exhibits 7, 9, 11, 13 and 2030 Exhibits 17, 19, 21, 23)

This measure is the final column of the Demand Analysis tables and is used as a starting point for the Needs Analysis Tables. As referenced above, it is obtained by dividing the current or forecast total population of Chula Vista (or the subarea) by the number of facilities demanded. This is a standard way of expressing demand for recreation facilities.

Current/Forecast Demand (2005 Exhibits 7, 9, 11, 13 and 2030 Exhibits 17, 19, 21, 23)

This is also a figure that can be found on the Demand Analysis tables and is used as a starting point for the Needs Analysis Tables. This figure is the number of facilities demanded as described above for the time period being analyzed.

Existing/Forecast City Facilities (2005 Exhibits 7, 9, 11, 13 and 2030 Exhibits 17, 19, 21, 23)

This information is taken from the inventory of facilities in the City and the information from the sports organization questionnaires as to where the sports teams play their games. This number may vary slightly from the total physical inventory (see Section V for detailed inventory assumptions.)

Surplus/Deficit (2005 Exhibits 7, 9, 11, 13 and 2030 Exhibits 17, 19, 21, 23)

This number is calculated by subtracting the number of Existing/Forecast City Facilities from the number of facilities demanded. A positive number indicates a surplus while a negative number represents a need.

School Facilities Available (2005 Exhibits 7, 9, 11, 13 and 2030 Exhibits 17, 19, 21, 23)

This is the number of facilities at the schools which are being utilized by either the sports organizations or the residents of Chula Vista. School facilities are not always available for use by

sports teams or the general public and, for this reason, a factor of 50% is applied to all school facilities when considering their impact on meeting the needs reflected in the analysis.

Other Facilities Available (2005 Exhibits 7, 9, 11, 13 and 2030 Exhibits 17, 19, 21, 23) This is the number of private or other facilities used to accommodate Chula Vista residents' recreation activity.

<u>Total Facilities Available</u> (2005 Exhibits 7, 9, 11, 13 and 2030 Exhibits 17, 19, 21, 23)

This is the total number of facilities utilized including City owned, at schools or at other public venues.

<u>Total Surplus/Deficit</u> (2005 Exhibits 7, 9, 11, 13 and 2030 Exhibits 17, 19, 21, 23)

This number is calculated by subtracting the Total Facilities Available from the number of facilities demanded. A positive number indicates a surplus while a negative number represents a need.

As an example of the analytical process, the 2005 needs ratio for tennis courts in Northwestern Chula Vista is one tennis court for every 2,125 residents (as shown in Exhibit 7). Based on the 2005 population of the Northwestern area, the required number of tennis courts is an estimated 25.1. The existing inventory of public tennis courts available in this subarea is 10, leaving a deficit of 15.1 courts, if the inventory of tennis courts in Northwestern Chula Vista were to match the peak day requirement as defined. In contrast, the 2005 needs ratio for tennis courts in the Non-Otay Ranch area (one for every 2,600 population) indicates a 2005 need for 30.5 courts. There are currently 37.5 courts available in the Non-Otay Ranch area or a surplus of 7.0 courts (Exhibit 13). Similar data for each of the types of facilities included in the analysis are contained in the exhibits.

Exhibit 14 summarizes the 2005 demand for facilities in each of the six subareas, showing the totals for West Chula Vista, East Chula Vista and the City as a whole. A 2005 summary of the needs (surpluses or deficits) in each area is presented in Exhibit 15. On a City-wide basis, there is a need for baseball fields for youth practice, soccer fields for organized youth and adult games, picnic tables, playgrounds or tot lots, swimming pools for recreation, tennis courts, skating/skate boarding facility, open green space, and dog parks. In contrast, facility surpluses were found in softball fields, baseball fields for youth organized games, football fields for youth, soccer fields for youth practice, indoor basketball courts, outdoor basketball courts, and indoor classroom space.

The City-wide need for soccer fields, picnic tables, tennis courts, skating/skate boarding facility, and open green space is exclusively a reflection of deficits located in the West Chula Vista area. There is a shortage of baseball practice fields, playgrounds/tot lots, and swimming pools for recreation in both the Western and Eastern areas of the City. In contrast, facility surpluses in the Western and Eastern areas of the City were found in softball fields for organized youth games and practice, baseball fields for youth organized games, indoor basketball courts, and outdoor basketball courts.

The number of facilities demanded in each of the subareas of Chula Vista in the year 2030 is calculated in the same fashion as the 2005 demand as detailed above. The results of the analysis are presented in Exhibits 16, 18, 20 and 22. Similarly, the 2030 facility needs are compared with the inventory of facilities in both City-owned, school, and other facilities (projected to include those facilities which are being planned within each of the subareas) to determine the long-term deficit for each subarea as shown in Exhibits 17, 19, 21 and 23.

Similar to the 2005 analysis, Exhibit 24 summarizes the 2030 demand for facilities in each of the six subareas, showing the totals for West Chula Vista, East Chula Vista and the City as a whole. The summary of the needs (surpluses or deficits) in each area forecast for 2030 is presented in Exhibit 25. On a City-wide basis, it is projected that there will be a continuing shortage of baseball fields for youth practice, playgrounds or tot lots, and swimming pools for recreation. There is a greater projected need for facilities in the West Chula Vista area, where estimates show a need for softball fields for organized adult games, baseball fields for youth organized games and practice, football fields for youth, soccer fields for youth and adult organized games, picnic tables, playgrounds/tot lots, swimming pools for recreation, tennis courts, indoor basketball courts, skating/skate boarding facility, and dog parks. In the Eastern area of the City, shortages are projected for baseball fields for youth practice, playgrounds/tot lots, and swimming pools for recreation.

The change in number of recreation facilities demanded in Chula Vista and each of the subareas between 2005 and the future horizon year of 2030 is shown on a facility-by-facility basis in Exhibit 26. This exhibit describes only the change in the number of facilities demanded as dictated by the growth in population and changing demographics. As can be seen, in some areas the demand for certain facilities decreases, even though the population is growing. This is due to the impact of

changing demographics that result in decreases in participation in certain activities. This demand estimate includes the number or size of facilities that will be required just to accommodate future growth in the City of Chula Vista and its subareas, but does not include existing deficits in 2005.

APPENDIX

Exhibit 1

TABULATION OF INFORMATION FROM CHULA VISTA SPORTS ORGANIZATION SURVEY

Sport/Team	# Players	Regular Season	Ages	Game Fields Used	Practice Fields Used
Youth Baseball					
Eastlake Little League	670	March-July	5-14	Eastlake Little League Baseball	Eastlake Little League Complex
Junior	72	/	13-14	Complex - 4 fields -self-funded,	Konr 15 and 16
Wajors	150		7 2	no assistance non ony	
Minor	182		7-9		
T-Ball	140		5-6		
Parkview Little League	385	March-June	5-14		
Juniors	32		13-14	Parkview Little League Fields	Parkview Little League Fields
Majors	72		9-12	4 fields + I T-Ball field	
Minor - A	91		7-12		
Minor - B	106		7-9		
T-Ball	84		9-6 6-		
# South Bay Little League	264	Feb-July	5-12		
Majors	72		10-12	Renistra Little League Fields (3 fields)	Renistra Little League Fields
Minors	84		8-11	Orange Avenue Fields	Orange Avenue Fields
Cap	48		7-10		Los Ninos City Park
T-Ball	09		5-7		Loma Verde City Park
American Little League	288	March-July	5-12	Hilltop Middle School - 4 fields, no lights	Hilltop Middle School - 4 fields
Major	72		10-12		CV Eucalyptus Upper/South
Minor A	72		8-12		CV Eucalyptus Lower - preseason
Minor B	72		7-9		Elementary Schools as allocated
T-Ball	72		5-Q		(1.e. Hilltop, Rosebank, Clearview)
National Little League	258	March-June	5-12	Harborside Elementary	Harborside Elementary
Major	72	-	9-12		Mueller Elementary
Minor A	09		9-12		Vista Square Elementary
Мinor B	99		9-9		Rice Elementary
T-Ball	09		5-7		Castle Park Elementary Montgomery Elementary Lower Eucalvotus Park - When avail.
Chula Vista South Pony League	80	March-Jufy	13-14	Reinstra Park (Pony Field)	Reinstra Park (Pony Field) or Orange Avenue Field #2
Chula Vista North Pony League	06	March-July	13-14	Eucalyptus Park - Lighted Upper Field	Eucalyptus Park - Upper Field
# No response in 2005. Info from City staff based on field reservations and League web page information.	aff based on	field reservations and	League we	sb page information.	Rohr 18

Page 2 Exhibit 1 Tabulation of Information from Chula Vista Sports Organization Survey

Sport/Team	# Plavers	Redular Season	Ages	Game Fields Used	Practice Fields Used
Chula Vista Colt League	84	May - July	15-16	Castle Park High School El Toyan (National City) - Has Lights	No Practice
Chula Vista Green Sox Current: 10 u Projected (2005): 9 u 11 u Projected (2006): 13 u	20 5 5 5 5 5 5 5 5 5 5 5 5 5 5 5 5 5 5 5	8/1 & 2/1	9-10 8-9 10-11 13	Hiltop Middle School Various San Diego County & Out of County	Hilfop Middle School
Youth Softball Sundevils Softball 18 & u 16 & u 14 & u	89 12 12 12 12	Fall	16-18 12-14 10-12	Discovery Chula Vista Community Park East Cottonwood	Discovery Chula Vista Community Park East Cottonwood
Elite Girl's Softball 10 u 14 u 16 u	45 15 15 15	Winfer	8-16 8-10 12-14 15-16	Chula Vista Community Park - West Field Discovery Park East	Southwestern College No City Fields Available for Practice
Bonita Valley Girl's ASA Major Minor Mini-Minor Rookies T-Ball	812 98 168 210 210	Feb-July	6-16 14-16 12-14 10-12 8-10 6-8	Chula Vista Community Park-2 Fields Discovery Park-3 Fields and T-Ball	CV Community Park-2 Fields Discovery Park-3 Fields
Adult Softball Chula Vista Recreation Adult Softball	·				
League Men's Softball	1,530	Oct- Jan	#8 #	Eucalyptus Lower Chula Vista Community East and West Rohr Park #17 and #18 Discovery West, Middle and East	None
Coed Softball	540		18+	Eucalyptus Lower Chula Vista Community East and West Discovery West, Middle and East	None
Women's Softball	06		18+	Discovery East and/or West	None

Page 3
Exhibit 1
Tabulation of Information from Chula Vista Sports Organization Survey

Sport/Team	# Players	Regular Season	Ages	Game Fields Used	Practice Fields Used
Youth Football					
Chula Vista Youth Football & Cheer*	540	Sept-Dec	5-14		
Flag	9	-	2-7	Chula Vista High School (home games)	Cook Elementary
Mitey Mite	90		7-9	Multiple San Diego High Schools	Rice Elementary
Jr. Peewee	90		8-10		
Ревисе	100		9-11	*Tackle 336 players, 42 flag players,	
Jr. Midaet	100		10-12	162 cheer participants.	
Midget	100		11-14		
East Lake/Bonita Youth Football & Cheer*	393	Sept-Dec	5-15	Eastlake High School	Cottonwood Park
Flac	30		5-7		McKenzie Creek Park
Mitey Mite	90		7-9	*323 football players,	
Jr. Peewee	48		8-11	70 cheer participants	
Peewee	120		9-12		
Jr, Midget	50		10-13		
Midget	55		11-15		
Otav Ranch Youth Football & Cheer	267	Sept-Dec	5-15		
	40	-	2-5	Otav Ranch High School	Otay Ranch High School
Miter Mite	29		7-9)
Jr. Peewee	45		8-11	*267 football players,	
Реемее	47		9-12	62 cheer participants	
Jr. Midget	43		10-13		
Midget	25		11-15		
Youth Soccer					
Chula Vista Youth Soccer League	138	Sept-Dec			
Bovs Under 9	12		7-8	Explorer	Explorer
Boys Under 11	138		9-10	Terra Nova	⊺erra Nova
Bovs Under 14	18		12-13	Harvest	Harvest
Bovs Under 15	6		13-14	Castle Park Middle School	Castle Park Middle School
Girls Under 11	138		9-10		SDG& E Field
Girls Under 13	18		11-12		Santa Venita Park
Girls Under 15	18		13-14		
Girls Under 18	18		16-17		
AYSO Region 290	1180	Sept-Dec		Chula Vista High School	Chula Vista High School Castle Park Middle School

Greg Rogers Park SDG&E Park

Page 4
Exhibit 1
Tabulation of Information from Chula Vista Sports Organization Survey

WAS THE PARTY OF T					
Sport/Team	# Players	Regular Season	Ages	Game Fields Used	Practice Fields Used
AYSO Region #116	1,581	Sept-Jan	4-18		
Under 19	92		16-18	Bonita Vista Middle School Discovery Park Center & West	
Under 16	72	/	14,15	Bonifa Vista Middle School	
				Discovery Park Center & West	
Under 14	180		12,13	Discovery Park Chula Vista Community Park West	
Under 12	240		10,11	Bonita Vista Middle School	
				Chula Vista Community Park West	
Under 10	336		ස භ	Bonita Vista High School	
Under 8	392		6,7	Marisol Park, Rohr 17, Discovery Park,	
				and Voyager Park	
Under 6	130		5	Cottonwood Park	
				Discovery Park East	
Under 5	70		4	Cottолwood Park	
V(P	20		5-18	Marisol Park	
Matrix (Club Teams)	105			Bonita Vista Middle School	
				Discovery Park	
Chula Vista Randers Soccer Club	200	Sept-Feb		~	
Bovs Under 5,6,7/Girls Under 5,6,7	100	-	4-6	Sunbow Park	Voyager Upper
Bovs Under 8	12	•	6-7	Voyager Park	Sunridge
Bovs Under 9/Girls Under 9	24		7-8	Various fields throughout San Diego Co	Sunbow
Boys Under 10	24		ο- Ω	•	
Boys Under 11/Girls Under 11	36		9-10		
Boys Under 12/Girls Under 12	48		10-11		
Boys Under 13/Girls Under 13	32		11-12		
Boys Under 14/Girls Under 14	8		12-13		
Boys Under 15/Girls Under 15	48		13-14		
Boys Under 16/Girls Under 16	16		14-15		-
Boys Under 17/Girls Under 17	48		15-16		
Boys Under 19/Girls Under 19	32		17-18		
Rebel Soccer	305	August - Dec.	8-19	Southwestern College - 2 fields	Chula Vista Community East
-	06		16-19	Chula Vista Community East - I field	Rohr 18
2	6 8		14-15	No lights at either location.	Explorer
က	48		12-13		Cottonwood
. 4	09		10-11		St. Venicia
5	33		တ လ		

Page 5
Exhibit 1
Tabulation of Information from Chula Vista Sports Organization Survey

Sport/Team	# Players	Regular Season	Ages	Game Fields/Courts Used	Practice Fields/Courts Used
Olympico Soccer U8 U9 U11 U12 U14 U16	20 20 81 81 81 81 81	August - Dec.		Rohr Park West Otay Park Away games at fields all over San Diego County	Rohr Park West Otay Park
Otay Ranch Soccer Club Competative Recreational Recreational Other Field Sports	4 8 8 E E	October - Dec.	12-17 15-17 10-11 12-14	. Rohr #18	Santa Venitia Park - Baseball outfleld Loma Verde School/ Loma Verde SDG&E
Bonifa Lacrosse Club Division #1 Division #2 Division #3 Court Sports	60 20 20 20 20	March-June	10-14 13-14 10-12	Cottonwood Park	Cottonwood Park
Vinia vista recreation Adult Dasketodi League - Men's Basketball	90	Feb May	18÷	Parkway Gymnasiumi Chula Vista Community Youth Center	None
Youth Coed Basketball - Winter Leagues Coed "D" Division Coed "C" Division Girls "C" Division Coed "B" Division Girls "B" Division Coed "A" Division Girls "A" Division Coed "AA" Division	665 108 108 108 108 108 17	Dec - March	6-18 6-8 8-10 10-12 10-12 12-14 13-18	Parkway Gymnasium - 2 courts Parkway Community Center - 1 court Chula Vista Community Youth Center - 1 court Otay Recreation Center Gym - 1 court Boys/Girl's Club - Oleander Branch Gym	Held at parks, churches and schools throughout Chula Vista - both indoor and outdoor courts - as well as game facilities listed, excluding the Boys/Girls Club.
Youth Coed Basketball - Summer Leagues Coed "C" Division Coed "B" Division	395 75 100	June-August	8-19 8-10 10-12	Same facilities as listed for Winter Leagues	Held at parks, churches and schools throughout Chula Vista

12-14	13-19
•	•
100	120
Coed "A" Division	Coed "AA" Division

Page 6 Exhibit 1

Tabulation of Information from Chula Vista Sports Organization Survey

Sport/Team	# Players	# Players Regular Season	Ages	Competition Facilities Used	Practice Facilities Used
Other Sports					
South Bay Aquatics	70	all Year	7-13	San Diego County (all over)	Loma Verde Pool
Novice	15		7-12	Northern and Central Califlornia	Southwestern College
Intermediate	25		7-12	All facilities have lights.	National City Pool
Advanced	30		10-13		

Exhibit 2

SUMMARY OF COMMENTS FROM CHULA VISTA SPORTS ORGANIZATION SURVEY

Sport/Team	Rating/Comments re: Maintenance	Rating of Fees	Comments Concerning Facility Scheduling/Usage	Type of Facility: Current Need and Add Improvements/Amenities Desired Neede	Facility: Additional Facilities Needed - Next 5 Years
Youth Baseball Eastlake Little League	Fair - Infields at Rohr 15 & 16 need work	About Right	Our league does not use City fields for games. We only use City fields Monday thru Friday - 3 total for practice only.	Current Need: Juniors division facility currently under construction - self funded & maintained by Eastlake Little League. Amenities Desired: Because we are at capacity, we need lights. We have more games scheduled than we have daylight.	It would be great if there were a baseball facility within our boundaries. Currently, there are no baseball facilities (City owned/maintained) within our league boundaries.
Parkvew Little League	Good	Don't pay fees	Scheduling is done by Board of Directors.	Current Need: Practice fields with dirt infield, storage building, board room.	
#South Bay Little League	Good - League prepares fields, cleans up after games, pays utilities (except water), paints.	Not willing to pay additional.			
American Little League	Fair - Maintained by league volunteers. Limited by knowledge, equipment & resources. Practice fields are maintained by City of Chula vista and receive minimal care.	Somewhat Low	We use HMS fields for all divisions. Fields allocated by Sports Council are used by upper two divisions for practice. We attempt to use elementary schools for lower divisions. Jon Dickie or player agent coordinates field usage. Need access to CV fields for practice, especially pre-season.	Current Need: Baseball fields. Amenities Desired: Lights would be great. It would allow more utilization of existing fields, more games, more practices, & yearround use. This would decrease need for additional fields. Parking is 2nd biggest issue. After rain, the fields are playable but we lose access. Infield dirt; bleachers.	

Page 2
Exhibit 2
Summary of Comments from Chula Vista Sports Organization Survey

Sport/Team	Rating/Comments re: Maintenance	Rating of Fees	Comments Concerning Facility Scheduling/Usage	Type of Facility: Current Need and Addi Improvements/Amenities Desired Neede	Facility: Additional Facilities Needed - Next 5 Years
National Little League	We are on school property, therefore league is ultimately responsible - mowing done by district - struggle with student traffic.	Somewhat High	Coordinate with school site principal - try to give students top priority for use - increasingly difficult with space available. Vandalism is increasing. Cooperation/communication with school district - seems not to want to support our little league.	Current Need: Baseball fields - home field of our own. Amenities Desired: Restrooms, storage, concession, surface materials fencing, backstops.	All of the above -
Chula Vista South Pony League	Good	About Right	We schedule and coordinate the fields. We have inadequate practice fields.	Current Need: Need a practice field. Amenities Desired: Two very old buildings need to be replaced.	None.
Chula Vista North Pony League Fair. Grass gets cut only once a week during season. We need it cut twice a week.	Fair. Grass gets cut only once a week during season. We need it cut twice a week.	About Right	We are responmsible for scheduling.	Current Need: The whole field repaired. Amenities Desired: This is a fifty year old field and it needs everything. Lights, seating/bleachers, team benches, storage, concession, backstops, surface materials, fencing, announcer's booth with meeting room, infield grass with sprinkler system.	A park-like setting around our field.
Chula Vista Colt League	Excellent. No use of City fields.	Don't Pay Fees.*	League schedules fields. We need more playing fields. *\$200 donation to A.S.B.	Current Need: Baseball fields. Amenities Desired: Everything.	. More Facilities. Baseball Field (as soon as possible)
Chula Vista Green Sox	Excellent. Not City maintained.	Don't Pay Fees	Scheduling satisfactory. Would like lighted field.	Current Need: CVA Old Majors 5th Avenue. Amenities Desired: Lights, Restrooms. We have commitment of 200 man hours plus 20/40 per week thereafter.	More Baseball Fields!!

		acion oursey			
Sport/Team	Rating/Comments re: Maintenance	Rating of Fees	Comments Concerning Facility Scheduling/Usage	Type of Current Need and Improvements/Amenities Desired	Type of Facility: Additional Facilities Jestred Needed - Next 5 Years
Youth Softball Sun Devils Softball	Fair. Need work on infields and outfields.	About Right	League schedules fields. At times there is a conflict with soccer. It would be nice if Discovery Park could be used for softball year round, then the fields would be in better condition.	Current Need: Would like Discovery Park with no soccer, otherwise we need Discovery, CVC East, and Cottonwood. Amenities Desired: Would like use of lights at night during Fall. Would like to place storage facility to store needed equipment for field maintenance, bases, and equipment at one of the facilities that we use.	What we would like is to have a facility for softball only year around without having to share with other organization, i.e. soccer. "Would love to have Discovery Park designated as a softball only facility." This would help softball, it would help Discovery Park. It would probably be able to have the grass grow in the entire outfield for the first time since it was opened.
Elite Soffball	Good	About Right	Sports Council coordinates field use. Problem is that Chula Vista elementary schools do not have a joint agreement with Sports Council, so problems emerge when the schools allocate fields without Sports Council involved. Need more fields to accommodate growth of City.	Current Need: More softball fields with backstops. We do not have the facilities to accommodate any more teams. (No Growth) Amenities Desired: Bigger parking lots. Area for storage of equipment (field).	Because of our limited amount of field use because of non-avallability, we cannot add teams. We need more fields.

Page 4 Exhibit 2

Summary of Comments from Chula Vista Sports Organization Survey	Chula Vista Sports Organiz	ation Survey		Type of Facility:	Facility:
Sport/Team	Rating/Comments re: Maintenance	Rating of Fees	Comments Concerning Facility Scheduling/Usage	Current Need and Improvements/Amenities Desired	Additional Facilities Needed - Next 5 Years
Bonita Valley Girl's ASA	Good	About Right	Currently, with game day scheduling we are able to get by, but we do not have enough practice fields to cover everyone. Not enough available fields for the amount of kids playing in our league. The City is growing so it is impacting our league.	Current Need: Softball fields. The City has an adult softball program that we both share fields with, because there is a lack of softball fields. Presently we are both competing for field usage. Amenities Desired: With the growth of our leagu+H84e, Discovery Park is being used more. Parking and storage of our equipment are becoming problems. With more games scheduled, parking at Discovery is horrible. Not enough parking available. Street parking limited due to "No Parking" signs. We are outgrowing our present storage area.	At Discovery, we need more storage area. This year we submitted a proposal for a storage area, but it was rejected by the City. We need more fields with snack bar and restrooms. Please make sure you plan the site with enough parking.

Page 5 Exhibit 2 Summary of Com

Summary of Comments from Chula Vista Sports Organization Survey	thula Vista Sports Organiz	ation Survey			
Sport/Team	Rating/Comments re: Maintenance	Rating of Fees	Comments Concerning Facility Scheduling/Usage	Type of Current Need and Improvements/Amenities Desired	Type of Facility: Additional Facilities Jesired Needed - Next 5 Years
Adult Softball Chula Vista Recreation Adult Softball League	Good	Do Not Pay Fees	We coordinate our use with the youth athletics as well as the Youth Sports Council organizations. The City schedules use for all adult leagues and then relays information to the Youth Sports Council. With the current priority of City programming over outside organizations, the procedures are satisfactory. Supply of fields doesn't seem to match demand for fields. We need more soccer and softball fields built for the City. Dedicated facilities for adult athletics would free up fields for youth sports organization use. Single softball fields built do not benefit programming very much as compared to multi-field sports parks.	Current Need: More softball complexes with multiple fields; tournament quality softball facilities with administrative offices; a softball stadium for national tournaments and national tournaments and antional media attention. Amenities Desired: The City Recreation Department currently is in demand of an automated light controller for ballfields. This would track light usage as well as save on staff cost for turning on and off lights. New fields with artificial turf would benefit in not having to cancel games due to poor weather.	A tournament facility to host nationwide tournaments. This facility would need up to 10 fields, including a stadium to host major championships. Another dedicated softball complex, such as Mt. Miguel Park, would benefit our needs as well as the youth sports organizations. With each sports park we had built dedicated solely to adult athletics, we may have the abillity to free up another facility for youth sports.
: ; ;					
Youth Football Chula Vista Youth Football & Cheer	Good	Somewhat High	League rep does scheduling. Our league has many problems obtaining practice fields. At present we only have elementary schools for practice. Youth football has no fields assigned for long ferm use.	Current Need: Stadium field, practice areas, meeting places. Amenities Desired: Lights concessions, restrooms, rec center.	Stadium field, practice areas, meeting places.

Page 6 Exhibit 2

Summary of Comments from Chula Vista Sports Organization Survey

Needed - Next 5 Years football field for youth Additional Facilities have one dedicated It would be nice to football program Unsure. Type of Facility: becomes a critical concern in mid-Current Need: Four parks with flat Current Need: Practice fields may Improvements/Amenities Desired playoffs and there are few places to practice with lights. This hurts practice or a big financial burden ends). Teams are preparing for fall (after daylight savings time Amenities Desired: Lighting be needed during the 2005 the team"s ability to safely Current Need and obtaining portable lights. grass for practicing. We work through the ASB advisor at the High School (last season). This Field Coordinator does scheduling Facility Scheduling/Usage thru the Chula Vista City Sports Comments Concerning Council About Right About Right of Fees Rating Rating/Comments re: Maintenance Otay Ranch Youth Football and Excellent 900g East Lake/Bonita Youth Football and Cheer Association Sport/Team

amount of practice space that we senior class (total number at high are allowed to use. This will be Amenities Desired: Parking and first year that the school has a school is yet to be determined) season if the school limits the restrooms in addition to field practice facilities that may be needed. season we will work through the Youth Sports Council on on any

space

Youth Soccer Chula Vista Youth Soccer Good League

Somewhat Board usually makes up schedule of High who and where a team practices at.

We currently don't. There are not enough fields to support all the teams in Chula Vista.

Current Need: Parks with soccer fields with lights.

Amenities Desired: Lights, fields with storage, parking.

Page 7 Exhibit 2

Summary of Comments from Chula Vista Sports Organization Surv	Chula Vista Sports Organizat	tion Survey			
Sport/Team	Rating/Comments re: Maintenance	Rating of Fees	Comments Concerning Facility Scheduling/Usage	Type of Facility: Current Need and Addi	Facility: Additional Facilities Needed - Next 5 Years
American Youth Soccer Organization, Region 290	Fair. We end up maintaining ourselves.	About Right Fee given to school	We have field coordinator for Chula Vista High School, other field provided by Sports Council divided up by first come-first served. For years our organization has been short-changed, even though we make concessions to others.	Current Need: Only grass fields. Would prefer to be allocated one lit field for late Saturday games. Amenities Desired: Lights on one field. We purchase all other equipment ourselves.	More playing fields for practice.
American Youth Soccer Organization, Region 116	Did not respond on Page 2 of Part 1.				
Chula Vista Rangers Soccer Club.	Good	About Right	Our president is responsible for requesting field allocation and our technical director is responsible for scheduling of field usage with the coaches. With our recent rapid growth and continued growth in the future, the club will need an increase in fields allocated for practice and games.	Current Need: Practice and game fields. Amenities Desired: Fields with lights and restrooms.	A+J147dditional storage and club house facility
Rebei Soccer	Excellent	About Right	We schedule through the Sports Council	Current Need: Soccer fields. Amenities Desired: Without daylight savings, lights are essential.	As requested by the City, we are trying to keep our numbers the same until more fields are available. Fields with lights if we are allowed to grow.
Olympico Soccer Club	Good -Fair Considering that they are parks. Sometimes the grass is too high.	About right		Current Need: Otay Park, Rohr West. Amenities Desired: Storage, goals, lights would be great.	Same as above.

Page 8 Exhibit 2

Survey
Organization 5
/ista Sports O
nula V
Comments from C
ary o
Summ

Summary of Comments Its	Summary of comments from Chula Vista Sports Organization Su	non sankey			
Sport/Team	Rating/Comments re: Maintenance	Rating of Fees	Comments Concerning Facility Scheduling/Usage	Type of Facility: Current Need and Add Improvements/Amenities Desired Neede	Facility: Additional Facilities Needed - Next 5 Years
Otay Ranch Soccer	Good	Somewhat Low	Yes, we are very satisfied with the process. The president of our league works with the CVYSC rep to schedule the fields. There doesn't seem to be enough fields for new clubs, especially ours. This is only our second year, but with all of the new development out in Otay Ranch, we are looking to provide a place for the youth to play. We can't seem to grow if we don't have fields to play on. Everyone seems to be fightling the same battle.	Current Need: soccer fields. Amenities Desired: Storage is always nice. Restrooms and Snack bar.	We would like to have a field we can call home. We are bouncing from field to field just where we can get on, but with the growth of youth soccer, we will need a field we can be stable on. We would also like a field that has restrooms and a snack bar for raising funds.
<u>Other Field Sports</u> Bonita Lacrosse Club	Excellent	About Right	Coordination of fields is done by the Chula Vista Youth Sports Council. The Council has been a huge help.	Current Need: For the Fall/Winter no fields are needed, but for late Winter/Spring need at least one field for practice and games.	Quite possibly 3 to 4 more fields and probably a storage unit.

Page 9 Exhibit 2

Summary of Comment	Summary of Comments from Chula Vista Sports Organization Survey	ation Survey			
Sport/Team	Rating/Comments re: Maintenance	Rating of Fees	Comments Concerning Facility Scheduling/Usage	Type of Facility: Current Need and Add Improvements/Amenities Desired Neede	Facility: Additional Facilities Needed - Next 5 Years
Court Sports Adult Basketball	Good	Don't Pay Fees	We coordinate our use with the youth athletics as well as all of the Youth Sports Council organizations. I schedule use for all adult leagues and then relay information to Youth Sports Council. With the current priority of City programming over outside organizations, I feel the procedures are satisfactory. Gym space for adult athletics competes with open play programming and occasionally City youth sports programming. There is a need for more gymnasium facilities in the East part of Chula Vista to attract the newer communities to our programs.	Current Need: More gymnasiums on the east side of Chula Vista. Gymnasiums with 3 full-sized basketball courts would be enticing for the basketball players. Amenities Desired: permanent bleachers would be nice if we had larger gymnasiums that didn't place a premium on square footage.	
Youth Basketbali	Excellent	Don't Pay Fees	City of Chula Vista Recreation Department runs the league and does all the scheduling. It works greatl	Current Need: Parkway Gym, The Parkway Community Center Gym, The Chula Vista Community Youth Center Gym, The Otay Recreation Center Gym, and the Boys & Girls Club of Chula Vista: Oleander Branch	Everything you see listed as "amenities desired" at the Veterans Center Gym, the Salt Creek Gym and the Montevalle Gym.

Gym.

Amenities Desired: Lights, Bleachers, Chairs, Score Tables, Team Benches, Scoreboard Controllers, the Scoreboards, Parking, and Restrooms.

		Summary of Comments from Chula Vista Sports Organi
Page 10	Exhibit 2	Summary o

Summary of Comments from Chula Vista Sports Organization Survey	Raffin/Comments	Sport/Team re: Maintenance	Other Sports South Bay Aquatics Excellent
ganization Survey	Rating		About Right
·	Comments Concerning	Facility Scheduling/Usage	Right Head coach does the scheduling.
	Type of Facility: Current Need and Addi	Improvements/Amenities Desired Needed - Next 5 Years	Current Need: Swimming pools. Amenities Desired: pool/deck lights, swimming pool bleachers, changing rooms. Storage (current use).
	<u>-acility:</u> Additional Facilities	Needed - Next 5 Years	New complex would be nice.

Exhibit 3

DATA FROM CHULA VISTA SPORTS ORGANIZATION QUESTIONNAIRE

Sport	Total Participants	Part. From Chula Vista	% From Chula Vista	Avg. Persons per Team	Avg. Turnover Peak Day
Youth Softball	917	848	92.5	14.1	5.2
Adult Softball	2,160	1,512	70.0	15.0	3.0
LL/Youth Baseball	2,139	2,125	99.3	12.4	4.5
Youth Football	968	908	93.8	35.0	6.0
Youth Soccer	3,878	3,634	93.7	13.3	6.0
Adult Soccer	N.A.				
Youth Basketball Winter Summer	665 395		90.0 90.0	9.0 10.0	5.8 5.8
Adult Basketball	60	42	70.0	12.0	3.0

Source: Chula Vista Sports Organization Survey, 2005, complied by Coman Consulting, Inc.

Exhibit 4

CHULA VISTA PUBLIC RECREATION FACILITY INVENTORY - 2005 ESTIMATE

	Northwest Chula Vista	st Chula Vista Sobool* Other		Southwest Chula Vista	lla Vista Sobool*	WestChi	West Chula Vista Total Chr. School* Other		West	Otzy Ranch		Non-Otay Ranch City School* O	tay Ranch School* Other		East Chula Vista Total Cify School* Othe	a Total Other	East	City of Chula Vista Total	iula Vista 1 School* C	-Total Other	ricity Potal
racuny										- 1					- 1						
Softball Fields:	ç	u	Ċ		ç,	9	0	Ċ	5	Ċ	ć	0	0	0.0	4	6	4.0	17.0	12.0	0	99.0
Organized Tourn	7 7	9 4	2 0	r c) u	9 6	į u	9 6	, c	9 5	1 -	0 0						7 0	9	000	17.0
Organized Addit	3.0	6.0	8.00	9.0	5.0	9.0	11.0	0.0	20.0	2.0	3.0	10.0			Ψ		26.0	21.0	25.0	0.0	46.0
Baseball Fields:																					;
Organized Youth	1.0	3.0	0.0	4.0	3.0	5.0	6.0	0.0	11.0	0.0	1.0	8.0						13.0	11.0	4.0	28.0
Practice	1.0	3.0	0.0	4.0	3.0	5.0	6.0	0.0	1.0	0.0	1.0	8.0	4.0	4.0 8	8.0 5.0	4.0	17.0	13.0	11.0	4.0	28.0
Football Fields: Youth	0.0	1.0	0.0	0.0	1.0	0.0	2.0	0.0	2.0	2.0	0.5	2.0	3.5	0.0	4.0 4.0	0.0	8.0	4.0	6.0	0.0	10.0
Soccer Fields	c	r	c	0.6	τ	0.0	4	0	G	ć	<u>ر</u> بر	15.0	rc.	0.00	8.0	0.0	26.0	20.0	12.0	0.0	32.0
Organized Adult	0.0	0.1	0.0	0.0	0.5	0.0	1.5	0.0	4.	0.0	0.5							7.0	6.5	0.0	13.5
Practice	4.0	5.5	0.0	5.0	7.5	9.0	13.0	0.0	22.0	4.0	2.5	20.02	15.0	0.0 24	0 17.5	5 0.0	-	33.0	30.5	0.0	63.5
Picnic Tables	6	0	0	17	o	107	0.0	0.0	107	77	0	227	0	0 304	14 0.0	0.0	304	411	0.0	0.0	411
Piaygrounds/Tot Lots	6.0	5.0	0.0	6.0	10.5	12.0	15,5	0.0	27.5	6.0	2.0	24.0	19.0	0.08 0.0	.0 21.0	0.0	51.0	42.0	36.5	0.0	78.5
Swimming Pools (Public) Recreational	1.7	0.0	0.0	2.5	0.0	4.2	0.0	0.0	4.2	0:0	0.0	0.0	8.0	1,2 0	0,0	8 1.2	2.0	42	0.8	1.2	6.2
Tennis Courts	4.0	6.0	0.0	0.0	5.0	4.0	11.0	0.0	15.0	2.0	4.0	15.0	22.5	0.0 17.0	.0 26.5	5 0.0	43.5	21.0	37.5	0.0	58.5
Indoor Basketball Courts: Organized Youth/Adult	2.0	0.0	1.0	1.0	0.5	3.0	0.5	1,0	4.5	0.0	0.5	0.0						3.0	2.5	3.0	вэ (гэ. б
Practice	6.0	0.0	2.0	2.0	1.0	8.0	1.0	2.0	11.0	0.0	1.0	0.0	3.0	4.0	0.0 4.0	0.4.0	0.0	0.8	9.0	0.0	19:0
Outdoor Informal Basketball Courts	1.0	13.0	0:0	3.0	15.8	4.0	28.8	0.0	32.8	7.0	4.0	10.0	34.2	0.0 17.0	.0 38.2	2 0.0	55.2	21.0	0.79	0.0	88.0
Skating/Skate Boarding Facility	0.0	0.0	0.0	0.0	0.0	0.0	0.0	0.0	0.0	2.0	0.0	2.0	0.0	0.0	4.0 0.0	0.0	4.0	4.0	0.0	0.0	4.0
Open Green Space for Passive Use (Acres)	29.2	19.0	0.0	25.2	15.4	4. 4.	34.4	0.0	8.68	11.3	7.0	62.9	38.0	0.0 74.2	.2 46.1	1 0.0	120.3	128.6	80.5	0.0	209.1
Dog Parks	0.0	0.0	0.0	0.0	0.0	0.0	0.0	0.0	0.0	0.0	0.0	0.0	0.0	0.0	0.0	0.0	0.0	0.0	0.0	0.0	0.0
Indoor Classrooms (sq. 化)	40,567	800	0	25,496	1,600	66,063	2,400	0	68,463 2	2,555	0	ត្	6,400	0 2,555	5 6,400	0	8,955	68,618	8,800	0	77,418

*School facilities are counted at 50 percent to allow for time not available to the public.

Source: City of Chula Vista; Coman Consulting, 3/14/06

Exhibit 5

CHULA VISTA PUBLIC RECREATION FACILITY INVENTORY - 2030 ESTIMATE

Facility	Northwest Chula Vista City School* Othe	t Chula Vista School* Other	_	Southwest Chula Vista City School*	ila Vista School*	West Ch	West Chula Vista Total City School* Other		West Total	Otay Ranch City Scho	ਨ*	Non-Otay Ranch City School* C	tay Ranch School* Other	_ ` .	East Chula Vista Total City School* Off	la Vista Total School* Offier	<u> </u>	East City Total C	City of Chuta Vista Total City School* Oth	la Vista Total School*Other	-ie	City Total
Softball Fletds: Organized Youth Organized Adult	2.0 1.0 3.0	5.0 1.0 6.0	0.0	4.0 0.0 5.0	3.0 0.5 5.0	6.0 9.0 9.0	8.0 1.5	0.0	14.0 2.5 20.0	10.0 3.0 19.0	4.0 2.0 8.5	12.0 13.0 15.0	2.0 3.5 11.0	0.0	22.0 16.0 34.0	6.0 8.5 8.5	0.0	28.0 21.5 53,5	28.0 17.0 43.0	14.0 7.0 30.5	000	42.0 24.0 73.5
Baseball Fields: Organized Youth Practice Frodball Fleids: Youth	0.0	3.0 3.0	0.0	4.0 0.0	3.0 3.0 0.1	5.0 5.0	6.0 6.0 2.0	0.0	11.0	0.0 0.0 2.0	5.0 5.0 2.5	8.0 8.0 5.0	4.0	4.0	8.0 8.0 7.0	0.8	0.4	21.0 21.0 13.0	13.0 13.0 7.0	15.0 15.0 8.0	0.4 0.0 0.0	32.0 32.0 15.0
Soccer Fields Organized Youth Organized Adult Practice	2.0 1.0	2.5 1.0 5.5		4.0 4.0 16.0	1.5 0.5 7.5	6.0 5.0 26.0	4.0 1.5 13.0	0.0	10.0 6.5 39.0	16.0 6.0 24.0	5.5 2.5 10.0	22.0 10.0 29.0	6.5 4.5 15.0	0.0	38.0 16.0 53.0	12.0 7.0 25.0	0.0	50.0 23.0 78.0	44.0 21.0 79.0	16.0 8.5 36.0	0.0	60.0 29.5 117.0
Picnic Tables	162	0	0	129	0	291	0	0	291	298	0	360	0	0	929	0	0	928	949	0	0	949
Playgrounds/Tot Lots	13.0	5.0	0.0	13.0	10.5	26.0	15.5	0.0	41.5	23.0	10,0	31.0	19.0	0.0	54.0	29.0	0.0	83.0	80.0	44.5	0.0	124.5
Swimning Pools (Public) Recreational	1,7	0.0	0.0	2,55	0.0	4.2	0.0	0.0	4.2	2.0	0.0	0.0	0.8	12	2.0	9.0	1.2	4.0	6.2	9.8	4.	8.2
Tennis Courts	10.0	0.0	0.0	6.0	5.0	16.0	11.0	0.0	27.0	23.0	16.0	20.0	22.5	0.0	43.0	38.5	0.0	81.5	59.0	49.5	0.0	108.5
Indoor Basketball Courts: Organized Youth/Adult Practice	2.0 6.0	0.0	1.0	1.0	0.5	3.0	0.5	1.0	4.5	2.0	1.5 3.0	3.0	3.0	2.0	5.0 10.0	3.0	4.0	10.0	8.0 18.0	3.5	3.0	14.5 31.0
Outdoor Informal Basketball Courts	3.0	13.0	0.0	8.0	15.8	11.0	28.8	0.0	36.8	20.0	23.0	21.0	34.2	0.0	41.0	57.2	0.0	98.2	52.0	86.0	0.0	138.0
Skating/Skate Boarding Facility	0.0	0.0	0.0	0.7	0.0	1.0	0.0	0.0	1 ,0	0.7	0:0	5.0	0.0	0.0	12.0	0:0	0.0	12.0	13.0	0.0	0.0	13.D
Open Green Space for Passive Use (Aores)	41.4	19.0	0.0	52.2	15.4	93.6	34.4	0.0	128.0	64.7	30.2	89.1	38.0	0.0	153.8	68.2	0.0	222.0	247.4	102.6	0.0	350.0
Dog Parks	2.0	0.0	0.0	1.0	0.0	3.0	0.0	0.0	3.0	4.0	0.0	4.0	0.0	0.0	8.0	0.0	0.0	8.0	11.0	0.0	0.0	11.0
Indoor Classrooms (sq. ft.)	56,317	800	0	25,496	1,600	81,813	2,400	0	84,213	32,555	0	41,833 (6,400	0 74	74,388 6	6,400	08 0	80,788 15	156,201	8,800	0	165,001

*School facilities are counted at 50 percent to allow for time not available to the public.

Source: City of Chula Vista; Coman Consulting, 3/14/06

Exhibit 6

CHULA VISTA FACILITY DEMAND ANALYSIS BASED ON RESIDENTS' PARTICIPATION RATES

Northwest - 2005 Levels

Activity	Per Capita Participation Days/Year	Peak Day Demand (Participants)	Turnovers Per Day	Design Standard for Facility	Number of Facilities Demanded*	Facility Demand Ratio Northwest C.V.
Softball: Organized Youth Organized Adult Practice**	3.7 2.8	198 125	5.2x 3x	28 players/field 30 players/field	1.7 field: 1.7 field: 4.6 field:	s 1/30,750 pop.
Baseball: Organized Youth Practice**	4.3	379	4.5x	25 players/field	4.2 field 8.4 field	
Youth Football	4.2	306	6x	70 players/field	0.9 field	s . 1/58,650 pop.
Soccer Organized Youth Organized Adult Practice**	5.4 5.3	721 453	6x 5x	27 players/field 24 players/field	5.6 field 4.7 field 10.0 field	s 1/11,300 pop.
Picnicking***	16.3	1,341	1.5x	5.2 persons/table	129 table	es 1/415 pop.
Playground Use	15.5	2,551	6x	20 persons/hour	21.3 area	s 1/2,500 pop.
Swimming (Public Pool) Recreational****	27.4	2,210	3x	20 sq ft/swimmer	4.5 pool	s 1/11,900 pop.
Tennis	5.4	453	6x	3 persons/court	25.1 cour	ts 1/2,125 pop.
Indoor Basketball: Organized Youth/Adult / Practice**	11.7	292	6x	20 players/court	2.4 coui 6.1 coui	, , , , , , , , , , , , , , , , , ,
Skating/Skate Boarding	9.2	307	8x	40 persons/facility	1.0 facili	ties 1/55,650 pop.
Passive Open Space Use	38.0	5,076	2x	50 persons/acre	50.8 acre	s 1/1,050 pop.
Dog Park Use	19.7	439	6x	30 persons/park	2.4 park	s 1/21,950 pop.
Indoor Classroom Use	4.3	758	3x	46 sq. ft./person	11,626 sq. f	t. n.a.

^{*}Demand for ball fields includes an adjustment to allow for resting of fields.

cydemand - 3/6/06

^{**}Practice field/court demand based on ratios from previous studies.

^{***}Assumes 25 percent of picnicking occurs off of tables (blankets, beach, etc.)

^{****}One Pool = 25 meters x 20 yards.

Exhibit 7

CHULA VISTA RECREATION FACILITY NEEDS ANALYSIS - 2005 ESTIMATE

Northwest

Facility	Facility Demand Ratio Northwest C.V.	2005 Demand	Existing City Facilities	Surplus/ Deficit(-)	School Facilities Avail.*	Other Facilities Avail.	Total Facilities Avail.	Total Surplus/ Deficit(-)
Softball Fields:	-1-464							
Organized Youth	1/31,500 pop.	1.7	2.0	0.3	5.0	0.0	7.0	5.3
Organized Adult	1/30,750 pop.	1.7	1.0	-0.7	1.0	0,0	2.0	0.3
Practice	1/11,650 pop.	4.6	3.0	-1.6	6.0	0.0	9.0	4.4
Baseball Fields:								
Organized Youth	1/12,700 pop.	4.2	1.0	-3.2	3.0	0.0	4.0	-0.2
Practice	1/6,350 pop.	8.4	1.0	-7.4	3.0	0.0	4.0	-4.4
Football Fields: Youth	1/58,650 pop.	0.9	0.0	-0.9	1.0	0.0	1.0	0.1
Soccer Fields								
Organized Youth	1/9,600 pop.	5.6	0.0	~5.6	2.5	0.0	2.5	-3.1
Organized Adult	1/11,300 pop.	4.7	0.0	-4.7	1.0	0.0	1.0	-3.7
Practice	1/5,350 pop.	10.0	4.0	-6.0	5,5	0.0	9.5	~0.5
Picnic Tables	1/415 pop.	129	90	-39	0	0	90	-39
Playgrounds/Tot Lots	1/2,500 pop.	21.3	6.0	-15.3	5.0	0.0	11.0	-10.3
Swimming Pools (Public)								
Recreational	1/11,900 pop.	4.5	1.7	-2.8	0.0	0.0	1.7	-2.8
Tennis Courts	1/2,125 pop.	25.1	4.0	-21.1	6.0	0.0	10.0	-15.1
Indoor Basketball Courts: >								
Organized Youth/Adult	1/22,000 pop.	2.4	2.0	-0.4	0.0	1.0		0.6
Practice	1/8,800 pop.	6.1	6.0	-0.1	0.0	2.0	8.0	1.9
Outdoor Informal								
Basketball Courts	1/10,000 pop.	5.3	1.0	-4.3	13.0	0.0	14.0	8.7
Skating/Skate Boarding Facility	1/55,650 pop.	1.0	0.0	-1.0	0.0	0.0	0.0	-1.0
Open Green Space for Passive Use (Acres)	1/1,050 pop.	50.8	29.2	-21.6	19.0	0.0	48.2	-2.6
Dog Parks	1/21,950 pop.	2.4	0.0	-2.4	0.0	0.0	0.0	-2.4
Indoor Classrooms (sq. ft.)	n.a.	11,626	40,567	28,941	800	c	41,367	29,741
(•	•					

^{*}School facilities are counted at 50 percent to allow for time not available to the public.

Exhibit 8

CHULA VISTA FACILITY DEMAND ANALYSIS BASED ON RESIDENTS' PARTICIPATION RATES

Southwest - 2005 Levels

Activity	Per Capita Participation Days/Year	Peak Day Demand (Participants)	Turnovers Per Day	Design Standard for Facility	Numb Facili Demar	ties	Facility Demand Ratio Southwest C.V.
Softball: Organized Youth	6.8	419	5.2x	28 players/field	3.6	fields	1/17,150 pop.
Organized Adult Practice**	4.9	252	3x	30 players/field	3.5 9.7	fields fields	1/17,600 pop. 1/6,350 pop.
Baseball: Organized Youth Practice**	5.8	590	4.5x	25 players/field	6.6 13.1	fields fields	1/9,400 pop. 1/4,700 pop.
Youth Football	4,5	378	6x	70 players/field	1.1	fields	1/54,750 pop.
Soccer Organized Youth Organized Adult Practice**	4.3 3.3	663 325	6x 5x	27 players/field 24 players/field	5.1 3.4 9.2	fields fields fields	1/12,050 pop. 1/18,200 pop. 1/6,700 pop.
Picnicking***	14.6	1,386	1.5x	5.2 persons/table	133	tables	1/460 pop.
Playground Use	16.0	3,038	6x	20 persons/hour	25.3	areas	1/2,450 pop.
Swimming (Public Pool) Recreational****	12.6	1,172	3x	20 sq ft/swimmer	2.4	pools	1/25,850 pop.
Tennis	2.0	193	6x	3 persons/court	10.7	courts	1/5,750 pop.
Indoor Basketball: Organized Youth/Adult / Practice**	5.0	144	6x	20 players/court	1.2 3.0	courts courts	1/51,450 pop. 1/20,550 pop.
Skating/Skate Boarding	13.9	536	8x	40 persons/facility	1.7	facilities	1/36,850 pop.
Passive Open Space Use	32.1	4,947	2x	50 persons/acre	49.5	acres	1/1,250 pop.
Dog Park Use	18.5	475	6x	30 persons/park	2,6	parks	1/23,350 pop.
Indoor Classroom Use	4.3	875	3x	46 sq. ft./person	13,412	sq. ft.	n.a.

^{*}Demand for ball fields includes an adjustment to allow for resting of fields.

cvdemand - 3/6/06

^{**}Practice field/court demand based on ratios from previous studies.

^{***}Assumes 25 percent of picnicking occurs off of tables (blankets, beach, etc.)

^{****}One Pool = 25 meters x 20 yards.

Exhibit 9

CHULA VISTA RECREATION FACILITY NEEDS ANALYSIS - 2005 ESTIMATE
Southwest

Organized Adult 1/17,600 pop. 3.5 0.0 -3.5 0.5 0.0 Practice 1/6,350 pop. 9.7 6.0 -3.7 5.0 0.0 1 Baseball Fields: Organized Youth 1/9,400 pop. 6.6 4.0 -2.6 3.0 0.0 Practice 1/4,700 pop. 13.1 4.0 -9.1 3.0 0.0 Football Fields: Youth 1/54,750 pop. 1.1 0.0 -1.1 1.0 0.0 Soccer Fields Organized Youth 1/12,050 pop. 5.1 2.0 -3.1 1.5 0.0 Organized Adult 1/18,200 pop. 3.4 0.0 -3.4 0.5 0.0 Practice 1/6,700 pop. 9.2 5.0 -4.2 7.5 0.0 1 Picnic Tables 1/460 pop. 133 17 -116 0 0	
Organized Adult 1/17,600 pop. 3.5 0.0 -3.5 0.5 0.0 Practice 1/6,350 pop. 9.7 6.0 -3.7 5.0 0.0 1 Baseball Fields: Organized Youth 1/9,400 pop. 6.6 4.0 -2.6 3.0 0.0 Practice 1/4,700 pop. 13.1 4.0 -9.1 3.0 0.0 Football Fields: Youth 1/54,750 pop. 1.1 0.0 -1.1 1.0 0.0 Soccer Fields Organized Youth 1/12,050 pop. 5.1 2.0 -3.1 1.5 0.0 Organized Adult 1/18,200 pop. 3.4 0.0 -3.4 0.5 0.0 Practice 1/6,700 pop. 9.2 5.0 -4.2 7.5 0.0 1 Picnic Tables 1/460 pop. 133 17 -116 0 0	.5 -3.0
Practice 1/6,350 pop. 9.7 6.0 -3.7 5.0 0.0 1 Baseball Fields: Organized Youth 1/9,400 pop. 6.6 4.0 -2.6 3.0 0.0 Practice 1/4,700 pop. 13.1 4.0 -9.1 3.0 0.0 Football Fields: Youth 1/54,750 pop. 1.1 0.0 -1.1 1.0 0.0 Soccer Fields Organized Youth 1/12,050 pop. 5.1 2.0 -3.1 1.5 0.0 Organized Adult 1/18,200 pop. 3.4 0.0 -3.4 0.5 0.0 Practice 1/6,700 pop. 9.2 5.0 -4.2 7.5 0.0 1 Picnic Tables 1/460 pop. 133 17 -116 0 0	
Baseball Fields: Organized Youth 1/9,400 pop. 6.6 4.0 -2.6 3.0 0.0 Practice 1/4,700 pop. 13.1 4.0 -9.1 3.0 0.0 Football Fields: Youth 1/54,750 pop. 1.1 0.0 -1.1 1.0 0.0 Soccer Fields Organized Youth 1/12,050 pop. 5.1 2.0 -3.1 1.5 0.0 Organized Adult 1/18,200 pop. 3.4 0.0 -3.4 0.5 0.0 Practice 1/6,700 pop. 9.2 5.0 -4.2 7.5 0.0 1 Picnic Tables 1/460 pop. 133 17 -116 0 0	.0 1.3
Organized Youth 1/9,400 pop. 6.6 4.0 -2.6 3.0 0.0 Practice 1/4,700 pop. 13.1 4.0 -9.1 3.0 0.0 Football Fields: Youth 1/54,750 pop. 1.1 0.0 -1.1 1.0 0.0 Soccer Fields Organized Youth 1/12,050 pop. 5.1 2.0 -3.1 1.5 0.0 Organized Adult 1/18,200 pop. 3.4 0.0 -3.4 0.5 0.0 Practice 1/6,700 pop. 9.2 5.0 -4.2 7.5 0.0 1 Picnic Tables 1/460 pop. 133 17 -116 0 0	
Practice 1/4,700 pop. 13.1 4.0 -9.1 3.0 0.0 Football Fields: Youth 1/54,750 pop. 1.1 0.0 -1.1 1.0 0.0 Soccer Fields Organized Youth 1/12,050 pop. 5.1 2.0 -3.1 1.5 0.0 Organized Adult 1/18,200 pop. 3.4 0.0 -3.4 0.5 0.0 Practice 1/6,700 pop. 9.2 5.0 -4.2 7.5 0.0 1 Picnic Tables 1/460 pop. 133 17 -116 0 0	
Practice 1/4,700 pop. 13.1 4.0 -9.1 3.0 0.0 Football Fields: Youth 1/54,750 pop. 1.1 0.0 -1.1 1.0 0.0 Soccer Fields Organized Youth 1/12,050 pop. 5.1 2.0 -3.1 1.5 0.0 Organized Adult 1/18,200 pop. 3.4 0.0 -3.4 0.5 0.0 Practice 1/6,700 pop. 9.2 5.0 -4.2 7.5 0.0 1 Picnic Tables 1/460 pop. 133 17 -116 0 0	'.0 0.4
Soccer Fields Organized Youth 1/12,050 pop. 5.1 2.0 -3.1 1.5 0.0 Organized Adult 1/18,200 pop. 3.4 0.0 -3.4 0.5 0.0 Practice 1/6,700 pop. 9.2 5.0 -4.2 7.5 0.0 1 Picnic Tables 1/460 pop. 133 17 -116 0 0	7.0 -6.1
Organized Youth 1/12,050 pop. 5.1 2.0 -3.1 1.5 0.0 Organized Adult 1/18,200 pop. 3.4 0.0 -3.4 0.5 0.0 Practice 1/6,700 pop. 9.2 5.0 -4.2 7.5 0.0 1 Picnic Tables 1/460 pop. 133 17 -116 0 0	.0 -0.1
Organized Adult 1/18,200 pop. 3.4 0.0 -3.4 0.5 0.0 Practice 1/6,700 pop. 9.2 5.0 -4.2 7.5 0.0 1 Picnic Tables 1/460 pop. 133 17 -116 0 0	
Practice 1/6,700 pop. 9.2 5.0 -4.2 7.5 0.0 1 Picnic Tables 1/460 pop. 133 17 -116 0 0	3.5 -1.6
Picnic Tables 1/460 pop. 133 17 -116 0 0).5 -2.9
	2.5 3.3
No. 10 10 10 10 10 10 10 10 10 10 10 10 10	17 -116
Playgrounds/Tot Lots 1/2,450 pop. 25.3 6.0 -19.3 10.5 0.0 1	6.5 -8.8
Swimming Pools (Public)	
Recreational 1/25,850 pop. 2.4 2.5 0.1 0.0 0.0	2.5 0.1
Tennis Courts 1/5,750 pop. 10.7 0.0 -10.7 5.0 0.0	5.0 -5.7
Indoor Basketball Courts: >	
Organized Youth/Adult 1/51,450 pop. 1.2 1.0 -0.2 0.5 0.0	1.5 0,3
Practice 1/20,550 pop. 3.0 2.0 -1.0 1.0 0.0	3.0 0.0
Outdoor Informal	
Basketball Courts 1/10,000 pop. 6.2 3.0 -3.2 15.8 0.0 1	3.8 12.6
Skating/Skate Boarding 1/36,850 pop. 1.7 0.0 -1.7 0.0 0.0 Facility	0.0 -1.7
Open Green Space for 1/1,250 pop. 49.5 25.2 -24.3 15.4 0.0 49.5 Passive Use (Acres)).6 -8.9
Dog Parks 1/23,350 pop. 2.6 0.0 -2.6 0.0 0.0	0.0 ~2.6
Indoor Classrooms (sq. ft.) n.a. 13,412 25,498 12,084 1,600 0 27,	96 13,684

^{*}School facilities are counted at 50 percent to allow for time not available to the public.

Exhibit 10

CHULA VISTA FACILITY DEMAND ANALYSIS BASED ON RESIDENTS' PARTICIPATION RATES

Otay Ranch - 2005 Levels

Activity	Per Capita Participation Days/Year	Peak Day Demand (Participants)	Turnovers Per Day	Design Standard for Facility	Number of Facilities Demanded*	Facility Demand Ratio Otay Ranch
Softball: Organized Youth Organized Adult Practice**	4.4	107 45	5.2x 3x	28 players/field 30 players/field	0.9 fields 0.6 fields 2.5 fields	1/26,450 pop. 1/39,150 pop. 1/9,800 pop.
Baseball: Organized Youth Practice**	6.6	264	4.5x	25 players/field	2.9 fields 5.9 fields	1/8,250 pop. 1/4,150 pop.
Youth Football	1.4	46	6x	70 players/field	0.1 fields	1/176,000 pop.
Soccer Organized Youth Organized Adult Practice**	5.3 4.3	321 167	6x 5x	27 players/field 24 players/field	2.5 fields 1.7 fields 4.5 fields	1/9,800 pop. 1/13,950 pop. 1/5,450 pop.
Picnicking***	20.6	769	1.5x	5.2 persons/table	74 tables	1/325 pop.
Playground Use	35.8	2,673	6x	20 persons/hour	22.3 areas	1/1,100 pop.
Swimming (Public Pool) Recreational****	23.4	856	3x	20 sq ft/swimmer	1.7 pools	1/13,950 pop.
Tennis	4.6	175	6x	3 persons/court	9.7 courts	1/2,500 pop.
Indoor Basketball: Organized Youth/Adult / Practice**	7.2	81	6x	20 players/court	0.7 courts 1.7 courts	1/35,700 pop. 1/14,300 pop.
Skating/Skate Boarding	8.0	121	8x	40 persons/facility	0.4 facilities	1/64,000 pop.
Passive Open Space Use	46.0	2,788	2x	50 persons/acre	27.9 acres	1/870 pop.
Dog Park Use	21.2	214	6x	30 persons/park	1.2 parks	1/20,400 pop.
Indoor Classroom Use*****		248	3x	46 sq. ft./person	3,803 sq. ft.	n.a.

^{*}Demand for ball fields includes an adjustment to allow for resting of fields.

cydemand - 3/6/06

^{**}Practice field/court demand based on ratios from previous studies.

^{***}Assumes 25 percent of picnicking occurs off of tables (blankets, beach, etc.)

^{****}One Pool = 25 meters x 20 yards.

^{*****}This is a total derived by aggregating demand figures for both youth and adult classroom use.

Exhibit 11

CHULA VISTA RECREATION FACILITY NEEDS ANALYSIS - 2005 ESTIMATE

Otay Ranch

Facility	Facility Demand Ratio Otay Ranch	2005 Demand	Existing City Facilities	Surplus/ Deficit(-)	School Facilities Avail.*	Other Facilities Avail.	Total Facilities Avail,	Total Surplus/ Deficit(-)
Softball Fields:								
Organized Youth	1/26,450 pop.	0.9	2.0	1.1	2.0	0.0	4.0	3.1
Organized Adult	1/39,150 pop.	0.6	1.0	0.4	1.0	0.0	2.0	1.4
Practice	1/9,800 pop.	2.5	2.0	-0.5	3.0	0.0	5.0	2.5
Baseball Fields:								
Organized Youth	1/8,250 pop.	2.9	0.0	-2.9	1.0	0.0	1.0	-1.9
Practice	1/4,150 pop.	5.9	0.0	-5.9	1.0	0.0	1.0	-4.9
Football Fields: Youth	1/176,000 pop.	0.1	2.0	1.9	0.5	0.0	2.5	2.4
Soccer Fields	_							
Organized Youth	1/9,800 pop.	2.5	3.0	0.5	1.5	0.0	4.5	2.0
Organized Adult	1/13,950 pop.	1.7	0.0	-1.7	0,5	0.0	0.5	-1.2 0.0
Practice	1/5,450 pop.	4.5	4.0	-0.5	2.5	0.0	6.5	2.0
Picnic Tables	1/325 pop.	74	77	3	0	0	77	3
Playgrounds/Tot Lots	1/1,100 pop.	22.3	6.0	-16.3	2.0	0.0	8.0	-14.3
Swimming Pools (Public)								
Recreational	1/13,950 pop.	1.7	0.0	-1.7	0.0	0.0	0.0	-1.7
Tennis Courts	1/2,500 pop.	9.7	2.0	-7.7	4.0	0.0	6.0	-3.7
Indoor Basketball Courts: /								•
Organized Youth/Adult	1/35,700 pop.	0.7	0.0	-0.7	0.5	0.0	0.5	-0.2
Practice	1/14,300 pop.	1.7	0.0	-1.7	1.0	0.0	1.0	-0.7
Outdoor Informal								
Basketball Courts	1/10,000 pop.	2.4	7.0	4.6	4.0	0.0	11,0	8.6
Skating/Skate Boarding Facility	1/64,000 pop.	0.4	2.0	1.6	0.0	0.0	2.0	1.6
Open Green Space for Passive Use (Acres)	1/870 pop.	27,9	11.3	-16.6	8.1	0.0	19.4	-8.5
Dog Parks	1/20,400 pop.	1.2	0.0	-1.2	0.0	0.0	0.0	-1.2
Indoor Classrooms (sq. ft.)	n.a.	3,803	2,555	-1,248	0	0	2,555	-1,248

^{*}School facilities are counted at 50 percent to allow for time not available to the public.

Exhibit 12

CHULA VISTA FACILITY DEMAND ANALYSIS BASED ON RESIDENTS' PARTICIPATION RATES

Non-Otay Ranch - 2005 Levels

Activity	Per Capita Participation Days/Year	Peak Day Demand (Participants)	Turnovers Per Day	Design Standard for Facility	Number of Facilities Demanded*	Facility Demand Ratio Non-Otay Ranch
Softball: Organized Youth Organized Adult Practice**	5.1 3.7	406 246	5.2x 3x	28 players/field 30 players/field	3.5 fields 3.4 fields 9.4 fields	1/22,850 pop. 1/23,300 pop. 1/8,450 pop.
Baseball: Organized Youth Practice**	7.3	959	4.5x	25 players/field	10.7 fields 21.3 fields	1/7,450 pop. 1/3,750 pop.
Youth Football	3.9	423	6x	70 players/field	1.3 fields	1/63,200 pop.
Soccer Organized Youth Organized Adult Practice**	13.6 3.4	2,707 433	6x 5x	27 players/field 24 players/field	20.9 fields 4.5 fields 37.6 fields	1/3,800 pop. 1/17,650 pop. 1/2,100 pop.
Pienicking***	14,0	1,717	1.5x	5.2 persons/table	165 tables	1/480 pop.
Playground Use	23.1	5,665	6x	20 persons/hour	47.2 areas	1/1,700 pop.
Swimming (Public Pool) Recreational****	13.8	1,659	3х	20 sq ft/swimmer	3.4 pools	1/23,600 pop.
Tennis	4.4	550	6x	3 persons/court	30.5 courts	1/2,600 pop.
Indoor Basketball: Organized Youth/Adult- Practice**	4.8	178	6x	20 players/court	1.5 courts 3.7 courts	1/53,550 pop. 1/21,450 pop.
Skating/Skate Boarding	9.6	478	8x	40 persons/facility	1.5 facilities	s 1/53,350 pop.
Passive Open Space Use	42,8	8,520	2x	50 persons/acre	85,2 acres	1/935 pop.
Dog Park Use	12.4	411	6x	30 persons/park	2,3 parks	1/34,850 pop.
Indoor Classroom Use*****		815	3x	46 sq. ft./person	12,490 sq. ft.	n.a.

^{*}Demand for ball fields includes an adjustment to allow for resting of fields.

cydemand - 3/8/06

^{**}Practice field/court demand based on ratios from previous studies.

^{***}Assumes 25 percent of picnicking occurs off of tables (blankets, beach, etc.)

^{****}One Pool = 25 meters x 20 yards.

^{*****}This is a total derived by aggregating demand figures for both youth and adult classroom use.

Exhibit 13

CHULA VISTA RECREATION FACILITY NEEDS ANALYSIS - 2005 ESTIMATE

Non-Otay Ranch

Facility	Facility Demand Ratio Non-Otay Ranch	2005 Demand	Existing City Facilities	Surplus/ Deficit(-)	School Facilities Avail.*	Other Facilities Avail,	Total Facilities Avall.	Total Surplus/ Deficit(-)
Softball Fields:								
Organized Youth	1/22,850 pop.	3.5	9.0	5.5	2.0	0.0	11.0	7.5
Organized Adult	1/23,300 pop.	3.4	9.0	5.6	3,5	0.0	12.5	9.1
Practice	1/8,450 pop.	9.4	10.0	0.6	11.0	0.0	21.0	11.6
Baseball Fields:								
Organized Youth	1/7,450 pop.	10.7	8.0	-2.7	4.0	4.0	16.0	5.3
Practice	1/3,750 pop.	21.3	8.0	-13.3	4.0	4.0	16.0	-5.3
Football Fields: Youth	1/63,200 pop.	1.3	2.0	0.7	3.5	0.0	5.5	4.2
Soccer Fields								
Organized Youth	1/3,800 pop.	20.9	15.0	-5.9	6.5	0.0	21.5	0.6
Organized Adult	1/17,650 pop.	4.5	7.0	2.5	4.5	0.0	1 1. 5	7.0
Practice	1/2,100 pop.	37.6	20.0	-17.6	15.0	0.0	35,0	-2.6
Picnic Tables	1/480 pop.	165.1	227	62	0	0	227	62
Playgrounds/Tot Lots	1/1,700 pop.	47.2	24.0	-23.2	19.0	0.0	43.0	-4.2
Swimming Pools (Public)								
Recreational	1/23,600 pop.	3.4	0.0	-3,4	8.0	1.2	2.0	-1.4
Tennis Courts	1/2,600 pop.	30.5	15.0	- 15.5	22.5	0.0	37.5	7.0
Indoor Basketball Courts: /								
Organized Youth/Adult	1/53,550 pop.	1.5	0.0	-1 <i>.</i> 5	1.5	2.0	3.5	2.0
Practice .	1/21,450 pop.	3.7	0.0	-3.7	3.0	4.0	7.0	3.3
Outdoor Informal								
Basketball Courts	1/10,000 pop.	8.0	10.0	2.0	34.2	0.0	44.2	36.2
Skating/Skate Boarding Facility	1/53,350 pop.	1.5	2.0	0.5	0.0	0.0	2.0	0.5
Open Green Space for Passive Use (Acres)	1/935 pop.	85.2	62.9	-22.3	38.0	0.0	100.9	15.7
Dog Parks	1/34,850 pop.	2.3	0.0	-2.3	0.0	0.0	0.0	-2.3
Indoor Classrooms (sq. ft.)	n.a.	12,490	0	-12,490	6,400	0	6,400	-6,090
, , ,		-			•			

^{*}School facilities are counted at 50 percent to allow for time not available to the public.

Exhibit 14
SUMMARY OF 2005 FACILITY DEMAND IN CHULA VISTA AND SUB-AREAS

Facility	Northwest Chula Vista	Southwest Chula Vista	Chula Vista West-Total	Otay Ranch	Non-Otay Ranch	Chula Vjsta East-Total	Chula Vista City Total
Softball Fields:						į	
Organized Youth	1.7	3.6	5.3	0.9	3,5	4.4)
Organized Adult	1.7	3.5	5.2	0.6	3.4	4.0	9.3
Practice	4.6	9.7	14.3	2.5	9.4	11,9	26,2
Baseball Fields:							
Organized Youth	4.2	6.6	10.8	2.9	10.7	13.6	24.4
Practice	8.4	13.1	21.5	5.9	21.3	27.2	48.7
Football Fields: Youth	0.9	1.1	2.0	0.1	1.3	1.4	3.4
Soccer Fields							
Organized Youth	5.6	5.1	10.7	2.5	20.9	23.4	34.0
Organized Adult	4.7	3.4	8.1	1.7	4.5	6.2	14.4
Practice	10.0	9.2	19.2	4.5	37.6	42.1	61.3
Picnic Tables	129	133	262	74	165	239	501
Playgrounds/Tot Lots	21.3	25.3	46.6	22.3	47.2	69.5	116.1
Swimming Pools (Public)							
Recreational	4.5	2.4	6.9	1,7	3.4	5,1	12.0
Tennis Courts	25.1	10.7	35.9	9.7	30.5	40.3	76.1
Indoor Basketball Courts:							
Organized Youth/Adult	2.4	1.2	3,6	0.7	1.5	2.2	5.8
Practice	6.1	3.0	9.1	1.7	3.7	5.4	14.5
Skating/Skate Boarding Facility	1.0	1.7	2.6	0.4	1.5	1.9	4.5
Open Green Space for Passive Use (Acres)	50.8	49.5	100.2	27.9	85.2	113.1	213.3
Dog Parks	2.4	2.6	5.1	1.2	2.3	. 3.5	8.6
Indoor Classrooms (sq. ft.)	11,626	13,412	25,038	3,803	12,490	16,293	41,332

Note: Sub-areas may not add to total due to rounding.

Source: Coman Consulting, Inc.

Exhibit 15
SUMMARY OF 2005 FACILITY SURPLUS/DEFICIT (-) IN CHULA VISTA AND SUB-AREAS

Facility	Northwest Chula Vista	Southwest Chula Vista	Chula Vista West-Total	Otay Ranch	Non-Otay Ranch	Chula Vista East-Total	Chula Vista City Total
Softball Fields:							
Organized Youth	5,3	3.4	8.7	3.1	7.5	10.6	19.3
Organized Adult	0.3	-3.0	-2.7	1.4	9.1	10.5	7.7
Practice	4.4	1.3	5.7	2.5	11.6	14.1	19.8
Baseball Fields:							
Organized Youth	-0.2	0.4	0.2	-1.9	5.3	3.4	3.6
Practice	-4.4	-6.1	-10.5	-4.9	-5.3	-10.2	-20.7
Football Fields; Youth	0.1	-0.1	0.0	2.4	4.2	6.6	6,6
Soccer Fields							
Organized Youth	-3.1	-1.6	-4.7	2.0	0.6	2.6	-2.1
Organized Adult	-3.7	-2.9	-6.6	-1.2	7.0	5.8	-0.8
Practice	-0.5	3.3	2,8	2.0	-2.6	-0.6	2.2
Picnic Tables	-39	-116	-155	3	62	65	÷90
Playgrounds/Tot Lots	-10.3	-8.8	-19.1	-14.3	~4.2	-18.5	-37.6
Swimming Pools (Public)							
Recreational	-2.8	0.1	-2.7	-1.7	-1.4	-3.1	-5.8
Tennis Courts	-15.1	-5.7	-20.8	-3.7	7.0	3.2	-17.6
Indoor Basketball Courts:					•		
Organized Youth/Adult	0.6	0.3	0.9	-0.2	2.0	1.8	2.7
Practice	1.9	0.0	1.9	-0.7	3.3		
Outdoor Informal							
Basketball Courts	8.7	12.6	21.3	8,6	36.2	44.8	66.1
Skating/Skate Boarding Facility	-1.0	-1,7	-2.6	1.6	0.5	2.1	-0.5
Open Green Space for Passive Use (Acres)	-2.6	-8.9	-11 .4	-8.5	15.7	7.2	-4.2
Dog Parks	-2.4	~2.6	-5.1	-1,2	-2.3	-3.5	-8.6
Indoor Classrooms (sq. ft.)	29,741	13,684	43,425	-1,248	-6,090	-7,338	36,086

Note: Sub-areas may not add to total due to rounding.

Source: Coman Consulting, Inc.

Exhibit 16

CHULA VISTA FACILITY DEMAND ANALYSIS BASED ON RESIDENTS' PARTICIPATION RATES

Northwest - 2030 Levels

Activity	Per Capita Participation Days/Year	Peak Day Demand (Participants)	Turnovers Per Day	Design Standard for Facility	Numbei Faciliti Demand	es	Facility Demand Ratio Northwest C.V.
Softball: Organized Youth Organized Adult Practice**	4.6 3.6	353 231	5.2x 3x	28 players/field 30 players/field	3.2	fields fields fields	1/25,300 pop. 1/23,950 pop. 1/9,400 pop.
Baseball: Organized Youth Practice**	6.2	786	4. 5x	25 players/field		fields fields	1/8,800 pop. 1/4,400 pop.
Youth Football	5.2	545	6x	70 players/field	1.6	fields	1/47,400 pop.
Soccer Organized Youth Organized Adult Practice**	6.1 7.7	1, 172 947	6x 5x	27 players/field 24 players/field	9.9	fields fields fields	1/8,500 pop. 1/7,800 pop. 1/4,700 pop.
Picnicking***	15.2	1,799	1.5x	5.2 persons/table	173	tables	1/445 pop.
Playground Use	12.1	2,864	6x	20 persons/hour	23.9	areas	1/3,200 pop.
Swimming (Public Pool) Recreational****	27.0	3,132	3x	20 sq ft/swimmer	6.4	pools	1/12,050 pop.
Tennis	5,9	711	6x	3 persons/court	39.5	courts	1/1,950 pop.
Indoor Basketball: Organized Youth/Adult / Practice**	13.1	470	6x	20 players/court		courts courts	1/19,650 pop. 1/7,850 pop.
Skating/Skate Boarding	8.4	403	8x	40 persons/facility	1.3	facilities	1/60,950 pop.
Passive Open Space Use	35.3	6,781	2x	50 persons/acre	67.8	acres	1/1,150 pop.
Dog Park Use	20.8	666	6x	30 persons/park	3.7	parks	1/20,750 pop.
Indoor Classroom Use	4.0	1,014	3x	46 sq. ft./person	15,553	sq. ft.	n.a.

^{*}Demand for ball fields includes an adjustment to allow for resting of fields.

cvdemand - 3/6/06

^{**}Practice field/court demand based on ratios from previous studies.

^{***}Assumes 25 percent of picnicking occurs off of tables (blankets, beach, etc.)

^{****}One Pool = 25 meters x 20 yards.

Exhibit 17

CHULA VISTA RECREATION FACILITY NEEDS ANALYSIS - 2030 ESTIMATE
Northwest

Facility	Facility Demand Ratio Northwest C.V.	2030 Demand	Forecast City Facilities	Surplus/ Deficit(-)	School Facilities Avail.*	Other Facilities Avail.	Total Facilities Avail.	Total Surplus/ Deficit(-)
Softbail Fields:								
Organized Youth	1/25,300 pop.	3,0	2.0	-1.0	5.0	0.0	7.0	4.0
Organized Adult	1/23,950 pop.	3.2	1.0	-2.2	1.0	0.0	2.0	-1.2
Practice	1/9,400 pop.	8.2	3,0	-5.2	6.0	0.0	9,0	8,0
Baseball Fields:								
Organized Youth	1/8,800 pop.	8.7	1.0	-7.7	3.0	0.0	4.0	-4.7
Practice	1/4,400 pop.	17.5	1.0	-16.5	3.0	0.0	4.0	-13.5
Football Fields: Youth	1/47,400 pop.	1.6	0.0	-1.6	1.0	- 0.0	1.0	-0.6
Soccer Fields								
Organized Youth	1/8,500 pop.	9.0	2.0	-7.0	2.5	0.0	4.5	-4.5
Organized Adult	1/7,800 pop.	9.9	1.0	-8.9	1.0	0.0	2.0	-7.9
Practice	1/4,700 pop.	16.3	10.0	-6.3	5.5	0.0	15.5	8.0-
Picnic Tables	1/445 pop.	173	162	-11	0	0	162	-11
Playgrounds/Tot Lots	1/3,200 pop.	23.9	13,0	-10.9	5.0	0.0	18.0	-5.9
Swimming Pools (Public)								
Recreational	1/12,050 pop.	6.4	1.7	-4.7	0.0	0.0	1.7	-4.7
Tennis Courts	1/1,950 pop.	39,5	10.0	-29.5	6.0	0.0	16.0	-23.5
Indoor Basketball Courts: /								
Organized Youth/Adult	1/19,650 pop.	3.9	2.0	-1.9	0.0	1.0	3.0	-0.9
Practice	1/7,850 pop.	9.8	6.0	-3.8	0.0	2.0		-1.8
	miles popi		0.0					
Outdoor Informal	4/40 000	7.7	3.0	-4.7	13.0	0.0	16.0	8,3
Basketball Courts	1/10,000 pop.	1.1	3.0	-4.7				
Skating/Skate Boarding Facility	1/60,950 pop.	1.3	0.0	-1.3	0.0	0.0	. 0,0	-1.3
Open Green Space for Passive Use (Acres)	1/1,150 pop.	67.8	41.4	-26.4	19.0	0.0	60.4	-7.4
Dog Parks	1/20,750 pop.	3.7	2.0	-1.7	0.0	0.0	2.0	-1.7
Indoor Classrooms (sq. ft.)	n.a.	15,553	56,317	40,764	800	0	57,117	41,564
, , ,		•	•	•				

^{*}School facilities are counted at 50 percent to allow for time not available to the public.

Exhibit 18

CHULA VISTA FACILITY DEMAND ANALYSIS BASED ON RESIDENTS' PARTICIPATION RATES

Southwest - 2030 Levels

Activity	Per Capita Participation Days/Year (Turnovers Per Day	Design Standard for Facility	Number of Facilities Demanded*		Facility Demand Ratio Southwest C.V.	
Softball: Organized Youth Organized Adult Practice**	5.4 4.3	358 238	5,2x 3x	28 players/field 30 players/field	3.1 3.3 8.3	fields fields fields	1/21,550 pop. 1/20,050 pop. 1/8,000 pop.	
Baseball: Organized Youth Practice**	6.6	721	4.5x	25 players/field	8.0 16.0	fields fields	1/8,250 pop. 1/4,150 pop.	
Youth Football	4.7	424	6x	70 players/field	1.3	fields	1/52,450 pop.	
Soccer Organized Youth Organized Adult Practice**	6.1 3.5	1,010 371	6x 5x	27 players/field 24 players/field	7.8 3.9 14.0	fields fields fields	1/8,500 pop. 1/17,150 pop. 1/4,700 pop.	
Pienicking***	14.0	1,428	1.5x	5.2 persons/table	137	tables	1/480 pop.	
Playground Use	15.5	3,161	6x	20 persons/hour	26.3	areas	1/2,500 pop.	
Swimming (Public Pool) Recreational****	12.6	1,260	3x	20 sq ft/swimmer	2,6	pools	1/25,850 pop.	
Tennis	2.1	218	6x	3 persons/court	12.1	courts	1/5,450 pop.	
Indoor Basketball: Organized Youth/Adult / Practice**	5.7	176	6x	20 players/court	1.5 3.7	courts courts	1/45,100 pop. 1/18,050 pop.	
Skating/Skate Boarding	11.7	484	8x	40 persons/facility	1.5	facilities	1/43,750 pop.	
Passive Open Space Use	28.5	4,718	2x	50 persons/acre	47,2	acres	1/1,400 pop.	
Dog Park Use	17.8	491	6x	30 persons/park	2.7	parks	1/24,250 pop.	
Indoor Classroom Use	4,0	874	3x	46 sq. ft./person	13,404	sq. ft.	n.a.	

^{*}Demand for ball fields includes an adjustment to allow for resting of fields.

cydemand - 3/6/06

^{**}Practice field/court demand based on ratios from previous studies.

^{***}Assumes 25 percent of picnicking occurs off of tables (blankets, beach, etc.)

^{****}One Pool = 25 meters x 20 yards.

Exhibit 19

CHULA VISTA RECREATION FACILITY NEEDS ANALYSIS - 2030 ESTIMATE
Southwest

Facility	Facility Demand Ratio Southwest C.V.	2030 Demand	Forecast City Facilities	Surplus/ Deficit(-)	School Facilities Avail.*	Other Facilities Avail,	Total Facilities Avail.	Total Surplus/ Deficit(-)
Softball Fields:								
Organized Youth	. 1/21,550 pop.	3.1	4.0	0.9	3.0	0.0	7.0	3.9
Organized Adult	1/20,050 pop.	3.3	0.0	-3.3	0.5	0.0	0.5	-2.8
Practice	1/8,000 pop.	8.3	6.0	-2.3	5.0	0.0	11.0	2.7
Baseball Fields;								
Organized Youth	1/8,250 pop.	8.0	4.0	-4.0	3.0	0.0	7.0	-1.0
Practice	1/4,150 pop.	16.0	4.0	-12.0	3.0	0.0	7.0	-9.0
Football Fields: Youth	1/52,450 pop.	1.3	0.0	-1.3	1.0	0.0	1.0	-0.3
Soccer Fields								
Organized Youth	1/8,500 pop.	7.8	4.0	-3.8	1.5	0.0	5.5	-2.3
Organized Adult	1/17,150 pop.	3.9	4.0	0.1	0.5	0.0	4 .5	0.6
Practice	1/4,700 pop.	14.0	16.0	2.0	7.5	0.0	23.5	9.5
Picnic Tables	1/480 pop.	137	129	-8	0	0	129	-8
Playgrounds/Tot Lots	1/2,500 pop.	26.3	13.0	-13.3	10.5	0.0	23.5	-2.8
Swimming Pools (Public)								
Recreational	1/25,850 pop.	2.6	2.5	-0.1	0.0	0.0	2.5	-0.1
Tennis Courts	1/5,450 pop.	12,1	6.0	-6.1	5.0	0.0	11.0	-1.1
Indoor Basketball Courts: /								
Organized Youth/Adult	1/45,100 pop.	1.5	1.0	-0.5	0.5	0.0	1.5	0.0
Practice	1/18,050 pop.	3.7	2.0	-1.7	1.0	0.0	3.0	-0.7
Outdoor Informal								
Basketball Courts	1/10,000 pop.	6.6	8.0	1.4	15.8	0.0	23.8	17,2
Skating/Skate Boarding Facility	1/43,750 pop.	1.5	1.0	~0.5	0,0	0.0	1.0	-0.5
Open Green Space for Passive Use (Acres)	1/1,400 pop.	47.2	52.2	5,0	15.4	0.0	67.6	20.4
Dog Parks	1/24,250 pop.	2.7	1.0	-1.7	0.0	0.0	1.0	-1.7
Indoor Classrooms (sq. ft.)	n.a.	13,404	25,496	12,092	1,600	0	27,096	13,692

^{*}School facilities are counted at 50 percent to allow for time not available to the public.

Exhibit 20
CHULA VISTA FACILITY DEMAND ANALYSIS BASED ON RESIDENTS' PARTICIPATION RATES
Otay Ranch - 2030 Levels

Activity	Per Capita Participation Days/Year	Peak Day Demand (Participants)	Turnovers Per Day	Design Standard for Facility	Numb Facili Demar	ties	Facility Demand Ratio Otay Ranch	
Softball:								
Organized Youth Organized Adult Practice**	5.2 1.2	371 72	5.2x 3x	28 players/field 30 players/field	3.2 1.0 8.6	fields fields fields	1/22,400 pop. 1/71,800 pop. 1/8,300 pop.	
Baseball: Organized Youth Practice**	5.2	612	4.5x	25 players/field	6.8 13.6	fields fields	1/10,500 pop. 1/5,250 pop.	
Youth Football	1.7	165	6x	70 players/field	0.5	fields	1/144,950 pop.	
Soccer Organized Youth Organized Adult Practice**	4.0 4.1	713 468	6x 5x	27 players/field 24 players/field	5.5 4.9 9.9	fields fields fields	1/12,950 pop. 1/14,650 pop. 1/7,200 pop.	
Picnicking***	33.8	3,711	1.5x	5.2 persons/table	357	tables	1/200 pop.	
Playground Use	32.9	7,225	6x	20 persons/hour	60.2	areas	1/1,200 pop.	
Swimming (Public Pool) Recreational****	48.4	5,209	3x	20 sq ft/swimmer	10.6	pools	1/6,750 pop.	
Tennis	4.0	447	6x	3 persons/court	24.9	courts	1/2,850 pop.	
Indoor Basketball: Organized Youth/Adult Practice**	7.2	240	6x	20 players/court	2.0 5.0	courts courts	1/35,700 pop. 1/14,300 pop.	
Skating/Skate Boarding	6.8	303	8x	40 persons/facility	0.9	facilities	1/75,300 pop.	
Passive Open Space Use	41.4	7,380	2x	50 persons/acre	73.8	acres	1/970 pop.	
Dog Park Use.	12.9	383	6x	30 persons/park	2,1	parks	1/33,500 pop.	
Indoor Classroom Use*****		659	3x	46 sq. ft./person	10,102	sq. ft.	n.a.	

^{*}Demand for ball fields includes an adjustment to allow for resting of fields.

cvdemand - 3/6/06

^{**}Practice field/court demand based on ratios from previous studies.

^{***}Assumes 25 percent of picnicking occurs off of tables (blankets, beach, etc.)

^{****}One Pool = 25 meters x 20 yards.

^{*****}This is a total derived by aggregating demand figures for both youth and adult classroom use.

Exhibit 21

CHULA VISTA RECREATION FACILITY NEEDS ANALYSIS - 2030 ESTIMATE

Otay Ranch

Facility	Facility Demand Ratio Otay Ranch	2030 Demand	Forecast City Facilities	Surplus/ Deficit(-)	School Facilities Avail,*	Other Facilities Avail.	Total Facilities Avail.	Total Surplus/ Deficit(-)
Softball Fields:								
Organized Youth	1/22,400 pop.	3.2	10.0	6.8	4.0	0.0	14.0	10.8
Organized Adult	1/71,800 pop.	1.0	3.0	2.0	2.0	0.0	5.0	4.0
Practice	1/8,300 pop.	8.6	19.0	10.4	8.5	0.0	27.5	18,9
Baseball Fields:								
Organized Youth	1/10,500 pop.	6.8	0.0	-6.8	5.0	0.0	5.0	-1.8
Practice	1/5,250 pop.	13.6	0.0	-13.6	5.0	0.0	5.0	-8,6
Football Fields: Youth	1/144,950 pop.	0.5	2.0	1.5	2.5	0.0	4.5	4.0
Soccer Fields								
Organized Youth	1/12,950 pop.	5,5	16.0	10.5	5.5	0.0	21.5	16.0
Organized Adult	1/14,650 pop.	4.9	6.0	1.1	2.5	0.0	8.5	3,6
Practice	1/7,200 pop.	9.9	24.0	14.1	10.0	0.0	34.0	24.1
Picnic Tables	1/200 pop.	357	298	-59	0	0	298	-59
Playgrounds/Tot Lots	1/1,200 pop.	60.2	23.0	-37.2	10.0	0.0	33.0	~27.2
Swimming Pools (Public)								
Recreational	1/6,750 pop.	10.6	2.0	-8.6	0.0	0.0	2.0	-8.6
Tennis Courts	1/2,850 pop.	24.9	23.0	-1.9	16.0	0.0	39.0	14.1
Indoor Basketball Courts:								
Organized Youth/Adult	1/35,700 pop.	2.0	2.0	0.0	1.5	0.0	3.5	1.5
Practice	1/14,300 pop.	5.0	4.0	-1.0	3.0	0,0	7.0	2.0
Outdoor Informal	,							
Basketball Courts	1/10,000 pop.	7.1	20.0	12.9	23.0	0.0	43.0	35.9
		·						
Skating/Skate Boarding Facility	1/75,300 pop.	0.9	7.0	6.1	0.0	0.0	7.0	6.1
Open Green Space for Passive Use (Acres)	1/970 pop.	73.8	64.7	-9.1	30,2	0.0	94.9	21.1
Dog Parks	1/33,500 pop.	2.1	4.0	1,9	0.0	0.0	4.0	1.9
Indoor Classrooms (sq. ft.)	n.a.	10,102	32,555	22,453	0	0	32,555	22,453
		•	•	-				

^{*}School facilities are counted at 50 percent to allow for time not available to the public.

Exhibit 22

CHULA VISTA FACILITY DEMAND ANALYSIS BASED ON RESIDENTS' PARTICIPATION RATES

Non-Otay Ranch - 2030 Levels

Activity	Per Capita Participation Days/Year	Peak Day Demand (Participants)	Turnovers Per Day	Design Standard for Facility	Numbe Facilit Deman	ties	Facility Demand Ratio Non-Otay Ranch
Softball: Organized Youth Organized Adult Practice**	6.3 3.3	539 236	5.2x 3x	28 players/field 30 players/field	4.6 3.3 12.5	fields fields fields	1/18,500 pop. 1/26,100 pop. 1/6,850 pop.
Baseball: Organized Youth Practice**	4.9	691	4.5x	25 players/field	7.7 15.4	fields fields	1/11,150 pop. 1/5,550 pop.
Youth Football	3.2	373	6x	70 players/field	1.1	fields	1/77,000 pop.
Soccer Organized Youth Organized Adult Practice**	13.3 2.9	2,844 397	6x 5x	27 players/field 24 players/field	21.9 4.1 39.5	fields fields fields	1/3,900 pop. 1/20,700 pop. 1/2,150 pop.
Picnicking***	11.2	1,475	1.5x	5.2 persons/table	142	tables	1/600 pop.
Playground Use	20.3	5,347	6x	20 persons/hour	44.6	areas	1/1,900 pop.
Swimming (Public Pool) Recreational****	11.5	1,485	3x	20 sq ft/swimmer	3.0	pools	1/28,350 pop.
Tennis	4.3	577	6x	3 persons/court	32.0	courts	1/2,650 pop.
Indoor Basketball: Organized Youth/Adult Practice**	5.4	216	6x	20 players/court	1.8 4.5	courts courts	1/47,600 pop. 1/19,050 pop.
Skating/Skate Boarding	6.5	347	8x	40 persons/facility	1.1	facilities	1/78,750 pap.
Passive Open Space Use	39.4	8,424	2x	50 persons/acre	84.2	acres	1/1,000 pop.
Dog Park Use	11.9	424	6x	30 persons/park	2.4	parks	1/36,300 pop.
Indoor Classroom Use*****		790	3x	46 sq. ft./person	12,117	sq. ft.	n.a.

^{*}Demand for ball fields includes an adjustment to allow for resting of fields.

cvdemand - 3/6/06

^{**}Practice field/court demand based on ratios from previous studies.

^{***}Assumes 25 percent of picnicking occurs off of tables (blankets, beach, etc.)

^{****}One Pool = 25 meters x 20 yards.

^{*****}This is a total derived by aggregating demand figures for both youth and adult classroom use.

Exhibit 23

CHULA VISTA RECREATION FACILITY NEEDS ANALYSIS - 2030 ESTIMATE

Non-Otay Ranch

Facility	Facility Demand Ratio Non-Otay Ranch	2030 Demand	Forecast City Facilities	Surplus/ Deficit(-)	School Facilities Avail.*	Other Facilities Avail.	Total Facilities Avail.	Total Surplus/ Deficit(-)
Softball Fields:						·		
Organized Youth	1/18,500 pop.	4.6	12.0	7.4	2.0	0.0	14.0	9.4
Organized Adult	1/26,100 pop.	3.3	13.0	9.7	3.5	0.0	16.5	13.2
Practice	1/6,850 pop.	12.5	15.0	2,5	11.0	0.0	26.0	13,5
Baseball Fields:								
Organized Youth	1/11,150 pop.	7.7	8.0	0.3	4.0	4.0	16.0	8.3
Practice	1/5,550 pop.	15.4	8.0	-7.4	4.0	4.0	16.0	0.6
Football Fields: Youth	1/77,000 pop.	1.1	5.0	3.9	3.5	0.0	8.5	7.4
Soccer Fields								
Organized Youth	1/3,900 pop.	21.9	22.0	0.1	6.5	0.0	28.5	6.6
Organized Adult	1/20,700 pop.	4.1	10.0	5.9	4.5	0.0	14.5	10.4
Practice	1/2,150 pop.	39.5	29.0	-10.5	15.0	0.0	44.0	4.5
Picnic Tables	1/600 pop.	141.8	360	218	0	0	360	218
Playgrounds/Tot Lots	1/1,900 pop.	44.6	31,0	-13.6	19.0	0.0	50.0	5.4
Swimming Pools (Public)								
Recreational	1/28,350 pop.	3.0	0.0	-3.0	8.0	1.2	2.0	-1.0
Tennis Courts	1/2,650 pop.	32.0	20.0	-12.0	22.5	0.0	42.5	10.5
Indoor Basketball Courts: >			•					
Organized Youth/Adult	1/47,600 pop.	1,8	3.0	1.2	1.5	2.0	6.5	4.7
Practice	1/19,050 pop.	4.5	6.0	1.5	3.0	4.0	13.0	8.5
Outdoor Informal								
Basketball Courts	1/10,000 pop.	8.6	21.0	12.4	34,2	0.0	55.2	46.6
Skating/Skate Boarding Facility	1/78,750 pop.	1 .1	5.0	3.9	. 0.0	0.0	5.0	3.9
Open Green Space for Passive Use (Acres)	1/1,000 pop.	84.2	89.1	4.9	38.0	0.0	127.1	42.9
Dog Parks	1/36,300 pop.	2.4	4.0	1.6	0.0	0.0	4.0	1.6
Indoor Classrooms (sq. ft.)	n.a.	12,117	41,833	29,716	6,400	0	48,233	36,116
· · · · · ·								

^{*}School facilities are counted at 50 percent to allow for time not available to the public.

Exhibit 24
SUMMARY OF 2030 FACILITY DEMAND IN CHULA VISTA AND SUB-AREAS

Facility	Northwest Chula Vista	Southwest Chula Vista	Chula Vista West-Total	Otay Ranch	Non-Otay Ranch	Chula Vista East-Total	Chula Vista City Total	
Softball Fields:								
Organized Youth	3.0	3.1	6.1	3.2	4.6	7.8	13.9	
Organized Adult	3.2	3,3	6.5	1.0	3.3	4.3	10.8	
Practice	8.2	8.3	16.5	8.6	12.5	21.1	37.6	
Baseball Fields:							} 	
Organized Youth	8.7	8,0	16.7	6,8	7.7	14.5	31.2	
Practice	17.5	16.0	33.5	13.6	15.4	29.0	62.5	
Football Fields: Youth	1.6	1,3	2.9	0.5	1.1	1.6	4.5	
Soccer Fields								
Organized Youth	9.0	7.8	16.8	5.5	21.9	27,4		
Organized Adult	9.9	3.9	13.7	4.9	4.1	9,0	22.7	
Practice	16.3	14.0	30,3	9.9	39.5	49.4	79.7	
Picnic Tables	173	137	310	357	142	499	809	
Playgrounds/Tot Lots	23.9	26,3	50.2	60.2	44.6	104.8	155.0	
Swimming Pools (Public)								
Recreational	6.4	2.6	8.9	10.6	3.0	13.6	22.5	
Tennis Courts	39.5	12.1	51.6	24.9	32.0	56.9	108.5	
Indoor Basketball Courts:								
Organized Youth/Adult	3.9	1.5	5.4	2.0	1.8	3.8	9.2	
Practice	9.8	3.7	13.5	5.0	4.5	9.5	22.9	
Skating/Skate Boarding Facility	1.3	. 1.5	2.8	0.9	1.1	2.0	4.8	
Open Green Space for Passive Use (Acres)	67.8	47.2	115.0	73.8	84.2	158.0	273.0	
Dog Parks	3.7	2.7	6.4	2.1	2.4	4.5	10.9	
Indoor Classrooms (sq. ff.)	15,553	13,404	28,957	10,102	12,117	22,220	51,177	
massi siassissino (oqi in)	, 5,500	,0,10	20,007	,	,,	,		

Note: Sub-areas may not add to total due to rounding.

Source: Coman Consulting, Inc.

Exhibit 25
SUMMARY OF 2030 FACILITY SURPLUS/DEFICIT (-) IN CHULA VISTA AND SUB-AREAS

Facility	Northwest Chula Vista	Southwest Chula Vista	Chula Vista West-Total	Otay Ranch	Non-Otay Ranch	Chula Vista East-Total	Chula Vista City Total
Softball Fields:							
Organized Youth	4.0	3.9	7.9	10.8	9.4	20.2	
Organized Adult	-1.2	-2.8	-4.0	4.0	13.2	17.2	
Practice	8,0	2.7	3.5	18.9	13.5	32.4	35.9
Baseball Fields:							
Organized Youth	-4.7	-1.0	-5.7	~1.8	8.3	6.5	0.8
Practice	-13.5	-9.0	-22.5	-8.6	0.6	-8.0	-30.5
Football Fields: Youth	-0.6	-0.3	-0.9	4.0	7.4	11.4	10.5
Soccer Fields							
Organized Youth	-4.5	-2.3	-6.8	16.0	6.6	22.6	15.7
Organized Adult	-7,9	0.6	-7.2	3.6	10.4	14.0	6.8
Practice	-0.8	9.5	8.7	24.1	4.5	28.6	37.3
Picnic Tables	-11	-8	-19	-59	218	159	140
Playgrounds/Tot Lots	-5.9	-2.8	-8.7	-27.2	5.4	-21.8	-30.5
Swimming Pools (Public)							
Recreational	-4.7	-0.1	-4.7	-8.6	-1.0	-9.6	-14.3
Tennis Courts	-23.5	-1.1	-24.6	14.1	10.5	24.6	0.0
Indoor Basketball Courts;							<u>.</u> .
Organized Youth/Adult	-0.9	0.0	-0.9	1.5	4.7	6.2	5.3
Practice	-1.8	-0.7	-2.5	2.0	8.5		
Outdoor Informal							
Basketball Courts	8.3	17.2	25.5	35.9	46.1	82.5	108.0
Skating/Skate Boarding Facility	-1.3	-0.5	-1.8	6.1	3.9	10.0	8.2
Open Green Space for Passive Use (Acres)	-7.4	20.4	13.0	21.1	42,9	64.0	77.0
Dog Parks	-1.7	-1.7	-3.4	1.9	1.6	3.5	0.1
Indoor Classrooms (sq. ft.)	41,564	13,692	55,256	22,453	36,116	58,569	113,825

Note: Sub-areas may not add to total due to rounding.

Source: Coman Consulting, Inc.

Exhibit 26

CHANGE IN FACILITY DEMAND IN CHULA VISTA AND SUB-AREAS, 2005 TO 2030


Facility	Northwest Chula Vista	Southwest Chula Vista	Chula Vista West-Total	Otay Ranch	Non-Otay Ranch	_Chula Vista East-Total	Chula Vista City Total
Softball Fields:						·	
Organized Youth	1.3	-0.5	[8.0	2.3	1.1	3.4	
Organized Adult	1.5	-0.2	1.3		-0.1	0.2	
Practice	3.6	-1.4	2.2	6.1	3.1	9.2	11.4
Baseball Fields:							
Organized Youth	4.5	1.5	6.0	3.9	-3.0	0.9	6.9
Practice	9.0	2.9	12.0	7.7	-5.9	1.8	13.7
Football Fields: Youth	0.7	0.1	0.8	0.4	-0.1	0.2	1.1
Soccer Fields							
Organized Youth	3.5	2.7	6.2	3.0	. 1.1	4.1	10.2
Organized Adult	5.1	0.5	5.6	3.1	-0.4	2.8	8.4
Practice	6.3	4.8	11.1	5.4	1.9	7.3	18.4
Picnic Tables	44	4	48	283	-23	260	308
Playgrounds/Tot Lots	2.6	1.0	3.6	37.9	-2.6	35.3	38.9
Swimming Pools (Public)							
Recreational	1.9	0.2	2.1	8.8	-0.4	8.5	10.5
Tennis Courts	14.4	1.4	15.7	15.1	1.5	16.7	32.4
Indoor Basketball Courts:							
Organized Youth/Adult	1.5	0.3	1.8	1.3	0.3	1.6	3.4
Practice	3.7	0.7	4.4		0.8	4.1	8.5
Skating/Skate Boarding Facility	0.3	-0.2	0.1	0.6	-0.4	0.2	0.3
Open Green Space for Passive Use (Acres)	17.1	-2.3	14.8	45.9	-1.0	44.9	59.7
Dog Parks	1.3	0.1	1.4	0.9	0.1	1.0	2.4
Indoor Classrooms (sq. ft.)	3,927	-9	3,919	6,299	-373	5,927	9,845

Note: Sub-areas may not add to total due to rounding.

Source: Coman Consulting, Inc.

APPENDIX C

Recreation Needs Assessment 2016



Chula Vista Recreation Needs Assessment

Survey Results

February 2016



Acknowledgements

City of Chula Vista Recreation Department

Kristi McClure Huckaby, Director of Recreation Tim Farmer, Principal Recreation Manager Gilbert Contreras, Principal Recreation Manager

City of Chula Vista Office of Communications

Anne Steinberger, Marketing and Communications Manager

Community Health Improvement Partners

Dan Fesperman, Director, REACH Chula Vista, San Diego County Childhood Obesity Initiative Susana Lopez-Adolph, Program Manager, REACH Chula Vista, San Diego County Childhood Obesity Initiative

Healthy Chula Vista Initiative

Stacey Kurz, Healthy Chula Vista Coordinator

Consultant Team

CityPlace Planning, Inc.

Claudia Tedford, Principal Katie Matchett, Senior Associate Patricia Bluman, Senior Associate

Interpreting and Translation Services

Mariana Lopez

Table of Contents

INTRODUCTION	1
COMMUNITY OUTREACH ACTIVITIES	4
COMMUNITY EVENTS TARGETED OUTREACH ACTIVITIES	5
SURVEY RESPONSE	7
RESPONDENT DEMOGRAPHICS CURRENT FACILITY USE USE OF RECREATION PROGRAM OR ACTIVITIES CHOOSING A RECREATION PROGRAM OR FACILITY OVERALL RECREATION PROGRAM NEEDS. SPECIFIC RECREATION PROGRAM NEEDS. MARKETING.	8 11 13 16
APPENDICES	
APPENDIX A — ENGLISH AND SPANISH SURVEY APPENDIX B — SURVEY RESULTS (PUBLISHED UNDER SEPARATE COVER)	
Tables	
Table 1 - Number of Adults in Household (Question 3)	811141517
Figures	
Figure 1 – Respondent Gender (Question 5)	7 8 8

Figure 7 – Respondents' Second Choice (Question 13)	10
Figure 8 – Respondents' Third Choice (Question 13)	10
Figure 9 – Do you regularly use recreation facilities outside of Chula Vista? (Question 24)	11
Figure 10 – Top Reasons for Visiting Recreation Facilities (Question 8)	11
Figure 11 – Participation in the past six months (Question 10)	12
Figure 12 – Top classes or activities in past six months (Question 11)	12
Figure 13 – Top reasons for not participating in recreation programs (Question 21)	15
Figure 14 – First reason for not participating in recreation programs (Question 22)	16
Figure 15 – Second reason for not participating in recreation programs (Question 22)	16
Figure 16 – Current teen activities in the afternoon (Question 18)	18
Figure 17 – Activities teens would be interested in (Question 18)	19
Figure 18 – Teen's Primary Mode of Transportation (Question 18)	19
Figure 20 – Activities desired for empower hour program (Question 19)	20
Figure 19 – Most requested parks for empower hour (Question 19)	20
Figure 21 – Ways people hear about recreation programs, classes, and/or events (Question 20)	21

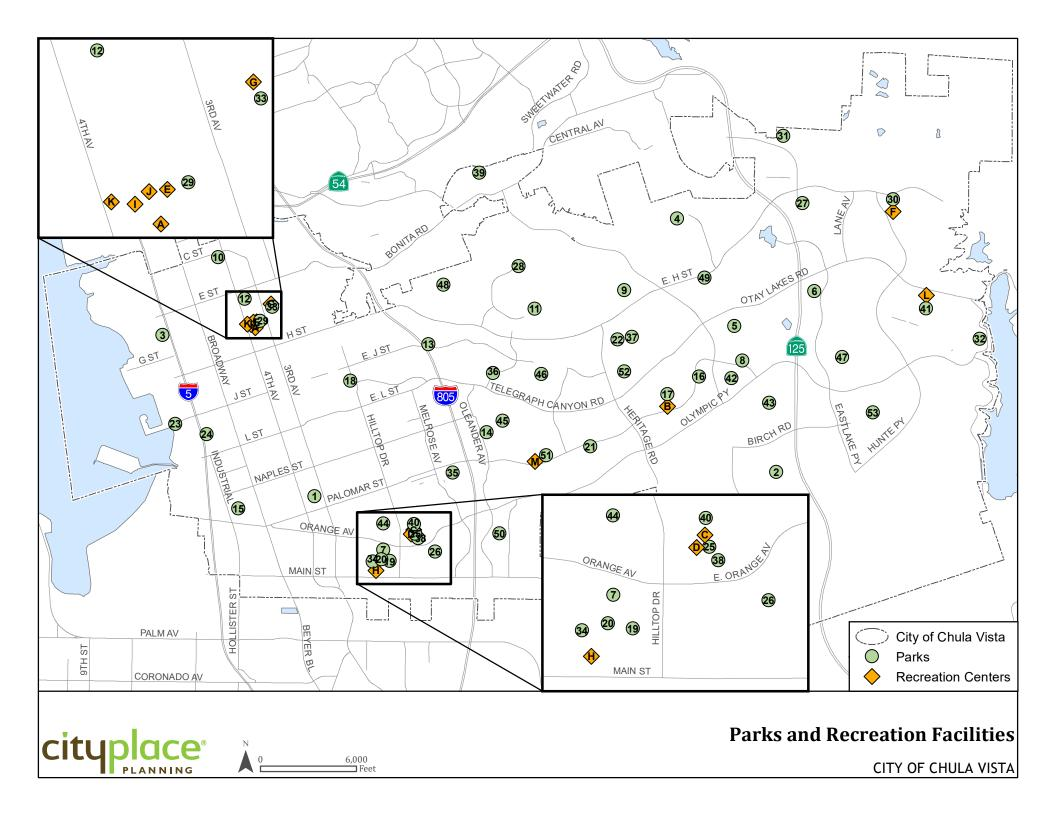
Introduction

In August 2015, the Chula Vista Recreation Department, in coordination with the Healthy Chula Vista Initiative, initiated a Recreation Needs Assessment study. The purpose is to examine current needs and forecast future needs for recreation services and programs for the residents of Chula Vista. Map 1 shows the location of parks and recreation facilities in the City of Chula Vista. This report was last updated in March 2006.

This study is funded by a Racial and Ethnic Approaches to Community Health (REACH) grant from the Centers for Disease Control and Prevention (CDC). The REACH grant is administered by Community Health Improvement Partners (CHIP) in San Diego County to address nutrition and physical activity risk factors in two high-risk zip codes in Chula Vista, 91910 and 91911. CityPlace Planning, Inc. was retained to assist with gathering community input, and preparing the Needs Assessment report.

Community input was gathered in a variety of ways. A list of questions were prepared by the Recreation Department staff and provided to assist CityPlace Planning in preparing a community survey. Its purpose was to gather feedback from residents regarding current use of facilities and programs, and to gain an understanding of future needs. The survey was also designed to educate residents who may not already be aware of the number of facilities and range of recreational programs offered through the Recreation Department.

The survey included 24 questions, many accommodating open-ended responses, and was made available in both English and Spanish. The survey was available from August 22 to October 7, 2015, as both a web-based survey and as paper copies with the goal of reaching as many residents as possible. The survey was made available at community meetings and recreation facilities, community events, at specially planned outreach activities, and its availability was promoted through social media, email blasts, a press release and other similar outlets. Both English and Spanish speaking staff was available at each of the outreach events. The community outreach efforts are detailed below, followed by a summary of the survey results.



Map 1 Legend

Chula Vista Recreation Facilities				
Name				
Chula Vista Woman's Club				
Heritage Recreation Center				
Loma Verde Aquatic Center				
Loma Verde Recreation Center				
Memorial Bowl				
Montevalle Recreation Center				
Norman Park Senior Center				
Otay Recreation Center				
Parkway Aquatic Center				
Parkway Community Center				
Parkway Gymnasium				
Salt Creek Recreation Center				
Veterans Recreation Center				

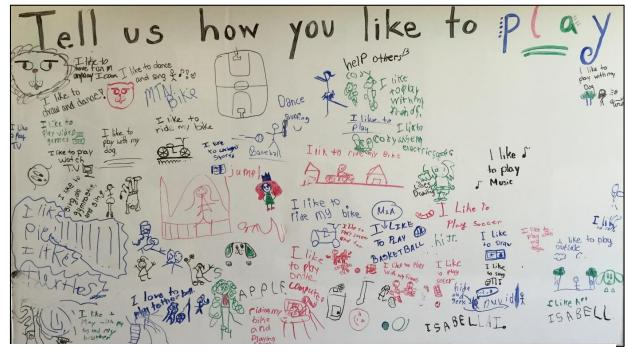
	Chula Vista Parks					
ID	Name	ID	Name			
1	Lauderbach Park	28	Marisol Park			
2	All Seasons Park	29	Memorial Park			
3	Bay Boulevard Park	30	Montevalle Park			
4	Bonita Long Canyon Park	31	Mount San Miguel Park			
5	Breezewood Park	32	Mountain Hawk Park			
6	Chula Vista Community Park	33	Norman Park			
7	Connoley Park	34	Otay Park			
8	Cottonwood Park	35	Palomar Park			
9	Discovery Park	36	Paseo Del Rey Park			
10	Eucalyptus Park	37	Rancho Del Rey Park			
11	Explorer Park	38	Reinstra Sports Complex			
12	Friendship Park	39	Rohr Park			
13	Gayle L. McCandliss Park	40	SDG&E Park			
14	Greg Rogers Park	41	Salt Creek Park			
15	Harborside Park	42	Santa Cora Park			
16	Harvest Park	43	Santa Venetia Park			
17	Heritage Park	44	Sherwood Park			
18	Hilltop Park	45	Sunbow Park			
19	Holiday Estates I Park	46	Sunridge Park			
20	Holiday Estates II Park	47	Sunset View Park			
21	Horizon Park	48	Terra Nova Park			
22	Independence Park	49	Tiffany Park			
23	J St Marina Bayside Park	50	Valle Lindo Park			
24	Lancerlot Park	51	Veterans Park			
25	Loma Verde Park	52	Voyager Park			
26	Los Ninos Park	53	Windingwalk Park			
27	MacKenzie Creek Park					

Community Outreach Activities

Community Events

Chula Vista Harborfest, Saturday, August 22, 2015: As part of the Healthy Chula Vista Initiative, representatives from the City of Chula Vista, including representatives from the Recreation Department and Development Services Department, provided a booth at Chula Vista Harborfest. Hard copies of the survey were available for residents to complete, and incentives were offered to those who took the time to fill out the survey. Incentives included a water bottle and/or apple, and each person who returned a completed survey was given a raffle ticket which provided a chance to win concert tickets or a gift certificate to Sprouts. Each visitor to the booth was asked to place a map pin in a display map of the City indicating where he or she resides. This provided a visual representation of the spatial distribution of the survey respondents. Children visiting the booth with their parents were asked to draw a picture on a large whiteboard depicting their favorite type of play activity. CHIP also provided giveaways for children, including jump ropes and collapsible water bottles.

A total of 112 surveys were completed, 87 in English, and 25 in Spanish. Considering each completed survey represents a household, and the average household size in Chula Vista is 3.21 persons, the completed surveys from Harborfest represent 360 persons.



As part of the Harborfest event, children drew pictures of the ways they like to play in Chula Vista.

Annual Safety Event, Sears Department Store, Friday, September 25: An annual safety event featuring the San Diego Blood Bank took place in the parking lot outside the Sears store in Chula Vista. Both the Healthy Chula Vista Initiative coordinator and a Spanish language interpreter attended and encouraged the attendees to complete hard copies of the survey. A flyer was also handed out with the link to the on-line survey for those who declined filling out the survey while at the event.

Elks Lodge Health Fair, Saturday, October 3, 2015: The Chula Vista Elks Lodge held their first Health Fair and invited City staff, including the Recreation Department and Development Services Department, to provide a booth as representatives of the Health Chula Vista Initiative. Attendees were encouraged to either complete the survey at the event, or use the link provided to take the survey on-line. Attendance at the event was light, which was attributed to it being the first year.

Cost Recovery Study Community Meetings, Monday, September 28, 2015

The Recreation Department and Consultant held two Cost Recovery Study Community meetings in September, one at the Norman Park Senior Center and one at the Montevalle Community Center to listen to the community's comments and input regarding the Cost Recovery Study. Hard copies of surveys were distributed at both meetings, as well as flyers with the link to the on-line survey. The meeting at the Norman Park Senior Center was especially well attended and provided the opportunity for the community's older adults to respond to the survey.

Targeted Outreach Activities

Chula Vista South Library, Monday, September 21, 2015: A table was set up at the Chula Vista South Library during a week when Chula Vista students were on break and the library had a special event planned. A number



Survey responses were returned from residents throughout Chula Vista.

of parents visiting the library with their children either completed the survey or took a flyer with the link to the on-line survey.

Chula Vista Civic Center Library, Thursday, September 24, 2015: A subsequent event was held at the Civic Center Library, again while the Chula Vista students were not in school. A table was set up in the lobby during a period when a special event was planned. In addition to capturing input from parents, a number of older adults were present and took the survey.

Announcements of Survey Availability

The City Manager's Office of Communications and the Recreation Department distributed the news of the availability of the survey in a number of important ways, as follows:

- A press release to announce availability of survey, was distributed and published in the Chula Vista Star News and the San Diego Union Tribune;
- An email blast went out on September 7, 2015 to 14,576 participants who had registered for Recreation Department programs;
- Hard copies of the questionnaire were available at each City Recreation Center in both English and Spanish;
- An announcement was placed in the City on-line newsletter and placed on the City calendar;
- The Recreation Department Facebook page promoted the survey;
- The City Facebook page also announced the availability of the survey; and
- An announcement was distributed through City schools using PeachJar, which sends school-approved e-flyers directly to parents inboxes and posts them to each school's website.

The survey was available from Sept 9, 2015, to Oct 6, 2015.

Survey Response

A total of 1,140 survey responses were received. 846 respondents took the survey on-line, and 294 used the paper version. The responses from the paper versions were then manually added to the web-based survey to combine the tabulation of all the surveys. Using the average household size in Chula Vista of 3.21 persons, the 1140 survey responses represent approximately 3,659 persons responding to the survey. This number could be lower if multiple people from the same household responded to the survey.

A spike of 671 on-line responses was received on September 7, representing 59% of all completed surveys. This spike can be attributed to the City's distribution of an email blast that day when emails were successfully delivered to 14,576 participants who have registered for recreation programs on the City's software program ActiveNet. However, not all residents in the City have access to a computer or have participated in recreation programs, and would not be included the email blast, so the additional outreach activities in the community were an important component of this input-gathering effort.

Respondent Demographics

The first six questions in the survey were designed to identify the demographic characteristics of the respondents. These included questions about gender (question 5), race (question 6), and age (question 2), as well as household composition (questions 3 and 4). Respondents were also asked to provide their home zip code (question 1).

Most of the people who responded to the survey (75 percent) were women (Figure 1). About 40 percent of respondents were Hispanic or Latino, while 34 percent were White (Non-Hispanic) and 13 percent were Asian (Figure 2). Approximately 1/3 of the respondents stated their age as between 36 – 45 years old. The next highest number of respondents were between 26

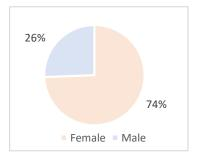


Figure 1 – Respondent Gender (Question 5)

and 35 years old, and between 46 and 55 years old. Most of those who filled out the survey (70 percent) were between 26 – 55 years old, but 15 percent of the respondents were 63 or older (Figure 3).

As shown in Table 1, most respondents indicated that there were two or more adults living in their household,

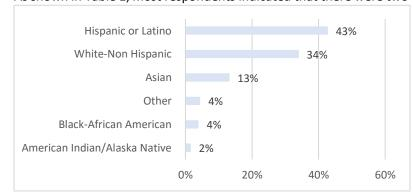


Figure 2 – Respondent Race/Ethnicity (Question 6)

with 64 percent of the respondents reporting two adults in the household, and 26 percent reporting more than two adults. In addition, the survey results indicate that 69 percent of the respondents have at least one youth under 17 in the household, while 31 percent have no youth under 17 in the household (Table 2).

Table 1 - Number of Adults in Household					
(Question 3)					
Number of Adults	Households	Percent			
1	118	11%			
2	716	64%			
More than 2	289	26%			

Table 2 - Number of Youth (17 or under) in Household (Question 4)				
Number of Youth	Households	Percent		
0	345	31%		
1	229	20%		
2	357	32%		
3	148	13%		
4 or more	43	4%		

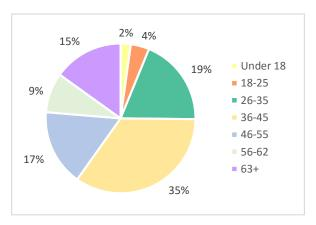


Figure 3 – Respondent Age (Question 2)

The majority of people who responded to the survey live within the City of Chula Vista, with only about nine

percent responding from outside the City. About half of the survey responses were from people who live in the western part of the Chula Vista (west of the I-805 freeway) in zip codes 91910 and 91911. The next largest response comes from the 91913 zip code, with about 16 percent of the responses (Figure 4).

Current Facility Use

The next set of questions provided information about respondents' current use of recreation facilities both within and outside of Chula Vista. Question 7 asked respondents about the importance of the City's recreation programs and services to their quality of life. Most survey respondents (86 percent) found the City's recreation programs and services very important to their quality of life. Less than one percent selected "not important" as a response to this question (Figure 5).

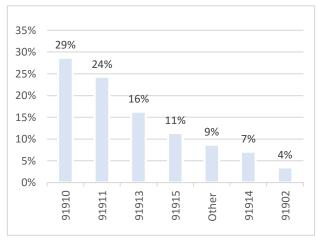


Figure 4 – Respondent Home Zip Code (Question 1)

Questions 12 and 13 focused on respondents' use of recreation facilities within Chula Vista. For question 12, respondents selected all the parks or recreation facilities they had visited within Chula Vista in the past six

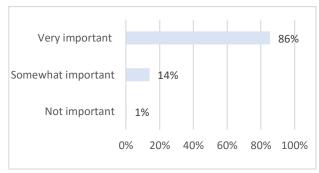


Figure 5 – How important are Chula Vista Recreation programs and services to your quality of life?

months. Question 13 asked respondents to select the three recreation facilities or parks in Chula Vista that were most important to them.

The most frequently visited facilities over the past six months were Montevalle Recreation Center (11 percent), Salt Creek Recreation Center (10 percent), Loma Verde Aquatic Center (9 percent), Veteran's Recreation Center (8 percent), and Heritage Recreation Center (7 percent). An additional seven

percent of the responses were for Park or Other. Of these, the most popular parks to visit were Rohr Park, Mountain Hawk Park, and Heritage Park (Table 3).

Table 3 - Facilities visited in the past 6 months (Question 12)				
Facility	Number of respondents who visited	Percent of respondents who visited		
Montevalle Recreation Center	282	11%		
Salt Creek Recreation Center	262	10%		
Loma Verde Aquatic Center	221	9%		
Veterans Recreation Center	190	8%		
Heritage Recreation Center	185	7%		
Park or other	185	7%		
Parkway Aquatic Center	154	6%		
Soccer fields	130	5%		
Mt. San Miguel Park	127	5%		
Parkway Community Center	124	5%		
Norman Park Senior Center	123	5%		
Loma Verde Recreation Center	117	5%		
Otay Recreation Center	102	4%		
Parkway Gymnasium	90	4%		
Memorial Bowl	72	3%		
Chula Vista Woman's Club	71	3%		
Youth baseball/softball diamonds	44	2%		
Adult baseball/softball diamonds	39	2%		
Roller Hockey Facility – Sunset View Park	15	1%		

For Question 13, respondents were asked to select the three facilities most important to them and their household. However, many respondents included only their first choice or first and second choices. Although 19 facilities were included as choices for this question, respondents consistently chose one of only six facilities as the first-, second-, or third-most important facility to them:

- Montevalle Recreation Center
- Park or Other
- Norman Park Senior Center
- Salt Creek Recreation Center
- Veterans Recreation Center
- Heritage Recreation Center

As shown in Figure 6, for the first choice, the most popular response was Montevalle Recreation Center (13 percent), followed by Park or Other (13 percent). Norman Park Senior Center (11 percent), Salt Creek Recreation Center (9 percent), and Veteran's Recreation Center (8 percent) were also popular responses.

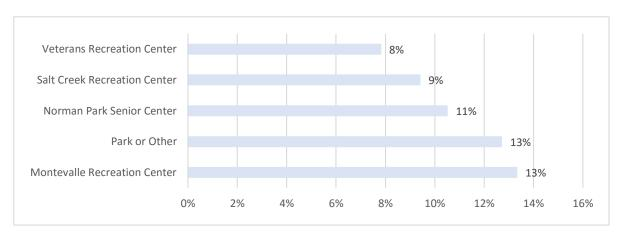


Figure 6 – Respondents' First Choice (Question 13)

As shown in Figure 7, for those respondents who included a second choice, Salt Creek Recreation Center was the most popular choice (11 percent), followed by Park or Other (11 percent). Other popular responses for second choice were Montevalle Recreation Center (11 percent), Veteran's Recreation Center (7 percent), and Heritage Recreation Center (7 percent).

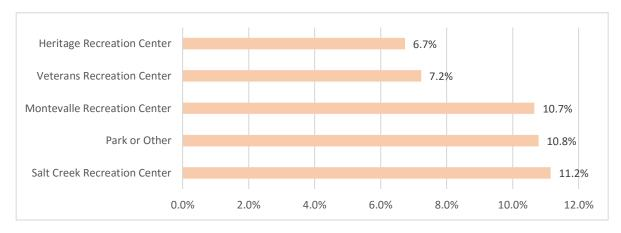


Figure 7 – Respondents' Second Choice (Question 13)

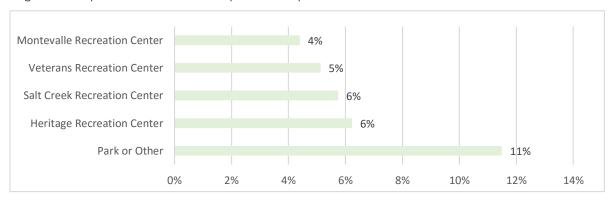


Figure 8 – Respondents' Third Choice (Question 13)

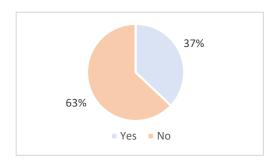


Figure 9 – Do you regularly use recreation facilities outside of Chula Vista? (Question 24)

Table 4 - Use of Facilities Outside Chula Vista (Question 24)			
	Number of		
Facility	respondents who		
	visited		
YMCA	55		
Park outside the City	28		
Balboa Park	22		
Beach	15		
Private Gym	13		

For those respondents who included a third choice (Figure 8), the most popular choice was Park or Other (12 percent). Other popular responses included Heritage Recreation Center (6 percent), Salt Creek Recreation Center (6 percent), Veteran's Recreation Center (5 percent) and Montevalle Recreation Center (4 percent).

Question 24 focused on parks and recreation facilities outside of

Chula Vista. Respondents were asked whether or not they visited facilities outside of Chula Vista regularly (Figure 9), and if so, which ones (Table 4). Although about forty percent of the respondents indicated that they did regularly visit facilities outside of the City, many did not indicate which facilities they visited, or described a park/facility that was actually within the City. For those who did provide information about the facilities they visited outside of Chula Vista, most said they visited a YMCA facility, another park (in particular Balboa Park), a beach, or a private gym. Question 24 also asked why people visited other facilities, but because most respondents did not include a reason for their visits this information was not included in the results summary.

Use of Recreation Program or Activities

Questions 8, 10, 11 and 16 focused on respondents' current use of recreation programs and participation in recreation activities. For question 8 respondents selected the reason(s) that they typically visited a recreation facility, while for questions 10 and 11 they provided information about their participation in recreation programs and activities in the past six months. For question 16 they listed the programs most important to them and their housholds.

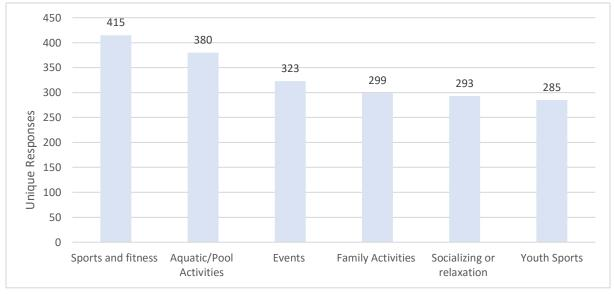


Figure 10 – Top Reasons for Visiting Recreation Facilities (Question 8)

Because respondents were allowed to choose multiple reasons for visiting recreation facilities, there were about 4,200 unique responses to question 8. The most popular two reasons for visiting a recreation facility were for Sports and fitness (10 percent of responses) or for Aquatic/Pool Activities (9 percent of responses). Events, Family Activities, Socializing or relaxation and Youth Sports were also popular reasons for visiting recreation facilities (Figure 10).

Question 10 asked whether or not respondents (or a member of their household) had participated in a recreation program in the last six months. There were 1,000 responses to Question 10. Of these, a little more than half (56 percent) of the people responding had participated in a class recently (Figure 11).

Question 11 was a follow-up question to Question 10, and asked respondents to list the classes or activities they had participated in over the past six months. There were over 700 unique responses to this question. Although Question 11 also asked respondents who had taken a class in the last six months to pick a favorite, most people did not indicate which class was their favorite, or included multiple favorites in a single response. Because of this, responses to this part of the question are not included in the summary.

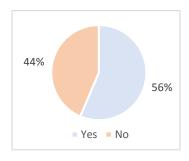


Figure 11 – Participation in the past six months (Question 10)

As shown in Figure 12, about 25 percent of the people who responded to question 11 had taken a sports or fitness class in the past six months. Popular classes included basketball, soccer, Zumba and yoga. About 20 percent of the people who responded had participated in pool/aquatic activities, primarily swimming or swim lessons. Nearly 12 percent of the people who responded took a dance class in the past six months. Most indicated that they took a ballet class, but several people also mentioned ballet folklorico, hip hop, tap, and Hawaiian dance. About eight percent of the people who responded had taken a youth sports class. Of those who indicated which youth sport they participated in, basketball was the most popular response. Soccer and baseball were also mentioned by several respondents.

About six percent of the people who responded to Question 11 had attended a special event in the past six months. A variety of events were mentioned in the responses, including fun runs, movies in the park, parents night out, snores and s'mores, and holiday events.

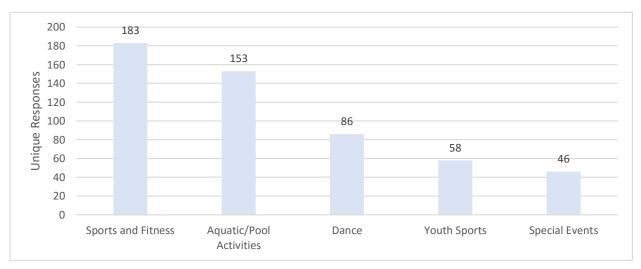


Figure 12 – Top classes or activities in past six months (Question 11)

Question 16 asked respondents to choose the three programs most important to them and their household from a list of 30 programs or activities described in Question 15. There were 640 responses to this question, although not all respondents listed three choices in their answer. Table 5 shows the top five responses for each choice category (first, second, and third).

Table 5 – Most important programs or activities (Question 16)				
First Choice Percent				
Recreation Swim	17.0%			
Soccer	9.2%			
Health and Fitness	9.1%			
Learn to Swim	8.4%			
Basketball	7.2%			
Second Choice	Percent			
Recreation Swim	11.2%			
Performing Arts	7.5%			
Health and Fitness	6.7%			
Basketball	6.5%			
Learn to Swim	6.5%			
Third Choice	Percent			
Performing Arts	10.2%			
Other	9.8%			
Creative Arts	9.3%			
Recreation Swim	9.3%			
Health and Fitness	7.2%			

For respondents' first choice, recreation swim was the most popular program, followed by soccer and general health and fitness programs/activities. Those who provided a second choice also favored recreation swim, followed by performing arts and health and fitness. Where a third choice was provided, performing arts was the most popular response, followed by "other" and creative arts. Most of the "other" responses listed a sport that was not included on the original list of 30 programs or activities, such as baseball or football.

Choosing a Recreation Program or Facility

Questions 11, 14, 17, 21, and 22 focused on the factors that influenced respondents' choice of programs and facilities, as well as the reasons respondents chose not to participate in recreation programs or activities.

Question 14 asked respondents to choose the top three criteria that were most important to them in choosing a recreation facility to visit (Table 6). The convenience of the facility was the most popular criteria, with 23 percent of respondents choosing it as one of their top criteria. The care of the facility and infrastructure was also an important factor to many respondents, with 21 percent choosing it as a top criteria. Other popular choices were strong & secure neighborhoods (13 percent), variety of recreation uses (11 percent), and the specific functions at the facility (11 percent).

Table 6 - Criteria for Choosing a Recreation Facility (Question 14)					
Criteria Choices Number of responses Percent of Response					
Convenience	520	23%			
Care of Facility and Infrastructure	478	21%			
Strong & Secure Neighborhoods	295	13%			
Variety of Recreation Uses	257	11%			
Specific Functions at the Facility	245	11%			
Increase Quality of Life	213	9%			
Recommended by Friends and Family	125	5%			
Connect with the Community	122	5%			
Other	31	1%			
Atmosphere	17	1%			

Question 17 asked respondents to choose the top criteria that were most important to them in choosing a recreation program or activity to participate in (Table 7). The most popular criteria was affordability/value (24 percent), followed closely by the convenience of the program location (22 percent). The quality of the instructors (12 percent) and the quality of the program (10 percent) were also important criteria to many of the respondents. Several survey respondents also specifically requested no additional fees for the Norman Park Senior Center.

Table 7 - Criteria for Choosing a Recreation Program (Question 17)						
Criteria Choices	Number of responses	Percent of Responses				
Affordable/ Value	619	24%				
Convenient Location	579	22%				
Quality of Instructors	318	12%				
Quality of Program	254	10%				
Health & Fitness	216	8%				
Quality of Facility	215	8%				
Need for Physical Exercise	159	6%				
Family/Friends Participate	139	5%				
Socialization	93	4%				
Other	29	1%				

As part of Question 11 respondents who hadn't participated in a class or event in the past six months were asked to provide their reasons for not participating (Table 8). Of those who did provide a reason, most said that scheduling conflicts and lack of information were the reasons they didn't participate.

Table 8 - Reasons for not participating in the past six months (Question 11)					
Criteria Choices	Number of responses	Percent of Responses			
None/other	20	30%			
Scheduling conflict/too busy	19	28%			
Lack of information	10	15%			
Not interested in current programs	7	10%			
New to area	5	7%			
Participate elsewhere	4	6%			
Too expensive	2	3%			

Similarly, Question 21 asked respondents to provide all the reasons that they don't participate in a recreation program or activity. As shown in Figure 13, inconvenient program times (13 percent), or not enough time in general (10 percent) were the most popular responses. A lack of information about programs (9 percent) was also a key reason for not participating, as well as the program or facility not being offered (9 percent) and a lack of quality programs (9 percent).

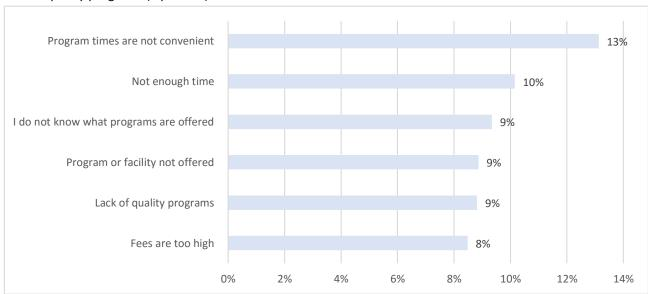


Figure 13 – Top reasons for not participating in recreation programs (Question 21)

Question 22 was a follow-up to question 21, and asked respondents to pick the top two reasons that they do not participate in a recreation program or activity. Most respondents provided their top reasons for not participating, although about quarter of respondents did not provide a second choice. As with question 21, a

lack of convenient program times was the main reason people gave for not participating (Figures 14 and 15). A lack of time in general, high fees, and a lack of information were also popular reasons for not participating.

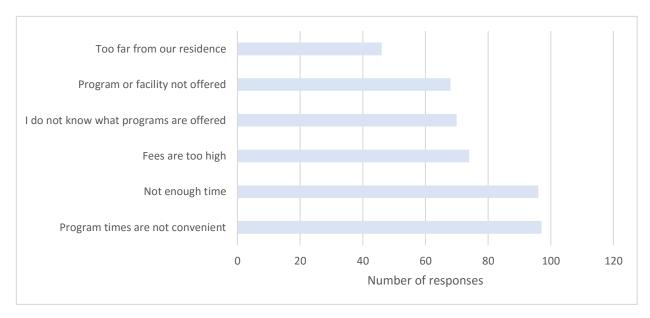


Figure 14 – First reason for not participating in recreation programs (Question 22)

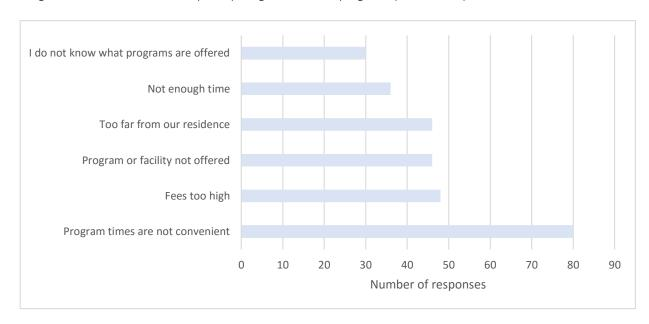


Figure 15 – Second reason for not participating in recreation programs (Question 22)

Overall Recreation Program Needs

Questions 9, 15 and 23 helped to identify respondents' overall recreation program needs. Respondents were asked to provide information about the types of programs, classes, or activities they would like, including programs for specific age groups.

Question 15 provided a list of 30 programs or activities, and asked respondents to select all for which they or their household had a need. Question 15 also asked respondents to rate how well that need was currently being met on a scale of 1 (not being met) to 4 (being met). However, it was clear based on the responses that a sizable portion of the respondents confused the rating system and assigned a value of 4 when their needs were not being met and 1 when they were being met. Because of this, responses to the second part of question 15 were not considered valid and are not included in this summary.

Table 9 - Most needed activities or programs (Question 15)				
	Number of			
Activity	Responses			
Learn to Swim	241			
Soccer (Youth)	219			
Health and Fitness	212			
Swim Lessons	211			

There were over 3,500 unique responses to question 15. Of these, four activities were particularly popular, with each receiving more than 200 responses. These included Learn to Swim, Youth Soccer, Health and Fitness, and Swim Lessons (Table 9).

Question 9 asked respondents to describe the classes or activities they would like to have offered by the Recreation

Department (Table 10). There were 462 unique responses to this question, with some respondents including multiple responses in their answer. About one fifth of the people responding to this question requested some type of sports classes. Although numerous different sports were mentioned in the responses, some of the key sports classes requested included soccer (indoor and outdoor), gymnastics, volleyball, basketball, badminton, and table tennis.

Following sports, exercise/fitness classes were the next most popular response, with 81 people (18 percent of unique responses) requesting exercise/fitness classes. As with sports, a wide variety of options for exercise or fitness were included in the responses. Yoga, pilates, and tai chi were especially popular responses, as was Zumba. Several people asked for more weight training or open gym opportunities, and a number of respondents were interested in classes or activities they could do as a family (adults and children together).

About seven percent (32 unique responses) of the people responding asked for pool/aquatic activities like swim lessons or water aerobics, and a similar number were interested in creative arts classes like painting or drawing.

Table 10 - Classes/activities respondents would like the Recreation Department to offer (Question 9)					
Responses by Category	Number of responses	Percent			
Sports	96	20.8%			
Exercise/Fitness	81	17.5%			
Other	57	12.3%			
Dance	33	7.1%			
Pool/Aquatic Activities	32	6.9%			
Creative Arts	31	6.7%			
Enrichment Classes	25	5.4%			
Music	24	5.2%			
Language	20	4.3%			
Cooking	18	3.9%			
Preschool/Baby	17	3.7%			
Special Needs	11	2.4%			
Martial Arts	10	2.2%			
Events	7	1.5%			

Question 23 asked respondents to describe the activities, programs, or services they would like the Recreation Department to offer, by age group (Table 10). About 500 people responded to this question, providing between 100 and 200 suggestions for each age group. Overall, sports and fitness activities were the most popular responses for all age groups. Although specific suggestions for classes and activities were extremely varied, for adults and older adults, yoga, tai chi, or boot camp-type exercise classes were frequently mentioned as desirable fitness options. For children and youth, soccer was one of the most requested sports. Table 11 shows the five most popular responses by age group.

	Table 11 – Programs or activities people would like by age group (Question 23)								
Child (2-5) Youth (6			(6-12) Teens (13-17)		Adult		Older Adult		
Program	Number of Responses	Program	Number of Program Number of Responses		Program	Number of Responses	Program Number of Responses		
Sports	30	Sports	73	Sports	44	Fitness	65	Fitness	27
Gymnastics	21	Other	30	Other	26	Sports	52	Other	25
Art	17	Art	25	Art	12	Other	23	Sports	13
Swimming	17	Gymnastics	24	Fitness	12	Dance	15	Art	12
Other	16	Swimming	19	Music	7	Art	14	Swimming	8

Specific Recreation Program Needs

Questions 18 and 19 were designed to identify specific program needs focused on youth and teens. Question 18 was a 3-part question regarding teens, ages 13-17. Question 19 was a 2-part question concerning Empower Hour, the City's existing mobile recreation program for youth and teens, ages 6-17.

Question 18 asked teens the following three sub-questions regarding their afternoons, which was specified as from 3:00 p.m. to 7:00 p.m. on weekdays: (a) what they typically do in the afternoons; (b) what activities would

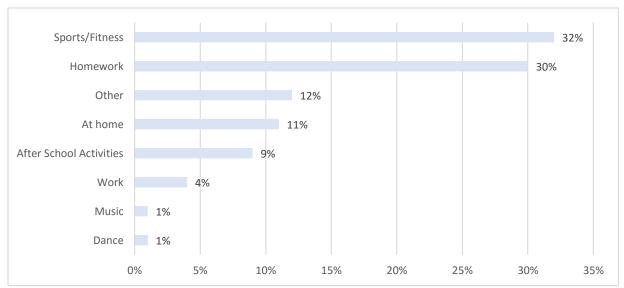


Figure 16 – Current teen activities in the afternoon (Question 18)

they be interested in; and (c) what is their primary method of transportation during the afternoon time period? A total of 216 people (19%) answered the question.

As shown in Figure 16, of the people who answered sub-question (a), as to what they typically do in the afternoons, a total of 33 percent reported some form of physical activity, including 31 percent answering sports/fitness, and one percent each answering music and dance. Thirty percent reported doing homework, and 37 percent reporting some other activity, such as work, being at home, participating in unspecified after-school activities, and other (not specified). (Please note that two percent who answered this question were adults and responded as such.)

As shown in Figure 17, of the people responding to sub-question (b), as to what activities they would be interested in, a clear majority (39 percent) answered that they would be interested in sports in general, with another 16 percent reporting swimming/water sports. Twelve percent answered "other" (unspecified), while the remaining responses included art (8 percent), dance (7 percent), fitness (7 percent), music (5 percent), and enrichment classes (5 percent).

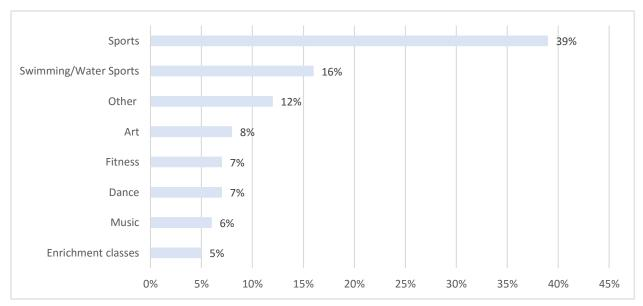


Figure 17 – Activities teens would be interested in (Question 18)

The vast majority (79 percent) use a car as their primary mode of transportation in the afternoon (see responses to Sub-question 18(c) below (Figure 18).

Question 19 was a two-part question that asked for input regarding *Empower Hour*, the mobile recreation program operated by the City's Recreation Department, which operates at various parks throughout Chula Vista, primarily near schools where a recreation center is not present. *Empower Hour* combines sports, crafts, and free play with energy efficiency education for children ages 6-17. A total of 303 (27 percent) people responded to this question.

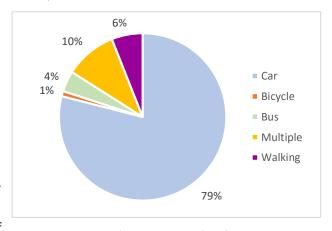


Figure 18 – Teen's Primary Mode of Transportation (Question 18)

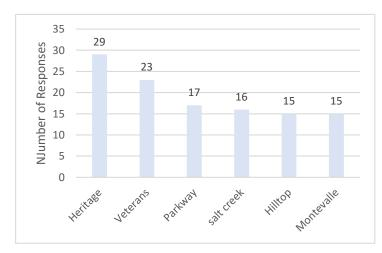


Figure 19 – Most requested parks for empower hour (Question 19)

Sub-question 19(a) asked respondents at what park they would like to see *Empower Hour* hold activities (Figure 19). Heritage Park received the most responses, at 11 percent, followed by Veterans Park at eight percent. When a park/recreation center was mentioned three or less times, it was categorized as other; 24 percent of respondents indicated a park categorized as other.

Sub-question 19(b) asked what types of activities respondents would like to see offered through the *Empower Hour* program (Figure 20). The majority of the respondents (49 percent) chose sports and fitness

activities, followed by arts and crafts at 20 percent, skill-building at seven percent, dance at six percent, homework help at five percent, and any/all at three percent, with 10 percent indicating other programs that were not mentioned frequently enough to be categorized.

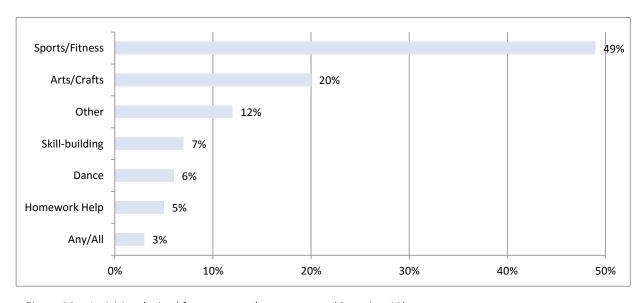


Figure 20 – Activities desired for empower hour program (Question 19)

Marketing

Question 20 in the survey was designed to find out how people hear or learn about the City's recreation programs, classes, and/or events to assist the City in improving its outreach and information-sharing efforts (Figure 21). Over two-thirds of respondents hear about recreation programs via specific City communication methods listed in the survey, including the City's website (28 percent), email from the City (18 percent), mail from the City (6 percent), the newspaper (typically the Chula Vista Star News and/or the San Diego Union Tribune)(5 percent), the Recreation Department and/or City's Facebook page (5 percent), and Nixle (4 percent).

Twenty-seven percent hear about recreation programs from friends and family members (18 and 9 percent, respectively), while seven percent hear about the programs, classes, and events through other means. People who answered "Other" were asked to specify, and of those responding another three percent stated they had seen announcements/flyers posted at various City parks and recreation facilities, while the remainder identified other printed materials, through schools, at fairs and festivals, and other methods.

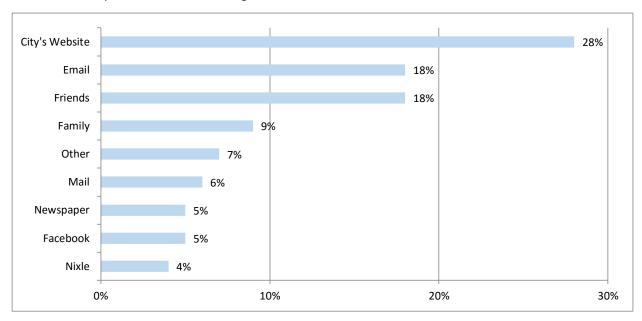


Figure 21 – Ways people hear about recreation programs, classes, and/or events (Question 20)

Appendices







Chula Vista Recreation Department

The Recreation Department is where you can register for programs, camps, aquatics, sports, find a community center or park, rent a facility or a field, or give back to your community!

With nine recreation centers, two aquatic facilities and 56 parks, the Recreation Department offers a myriad of opportunities for everyone to enjoy. Whether you are looking for classes for your preschooler; enrichment opportunities to keep your children engaged over school breaks or after school; seeking to boost your child's sports skills; or simply looking for something new and interesting, Chula Vista Recreation has something for every interest.

MISSION STATEMENT

We enrich our community through recreation opportunities and services.

Chula Vista Recreation Needs Assessment

The Chula Vista Recreation Department is aiming to deliver the best quality of life programs possible for our community, so we are asking residents for their feedback. We are committed to creating, and implementing the best of programs, ensuring that the needs of our community are met. We value your input and would truly appreciate your participation!

Here is the address to take the survey online: surveymonkey.com/s/ChulaVistaRecreation

For additional information, please contact the Recreation Department at (619) 409-5979 or by email at RecAdmin@chulavistaca.gov.

Please complete the Chula Vista Recreation Needs Assessment Survey:

The Chula Vista Recreation Department is aiming to deliver the best quality of life programs possible for our community, so we are asking residents for their feedback. We are committed to creating, and implementing the best of programs, ensuring that the needs of our community are met. We value your input and would truly appreciate your participation! For additional information, please contact the Recreation Department at (619) 409-5979 or by email at RecAdmin@chulavistaca.gov.

1.	What is your home zip code?	8.	Why do you or a member of your household usually
	☐ 91902 ☐ 91911 ☐ 91914		visit a recreation facility? Check all that apply.
	☐ 91910 ☐ 91913 ☐ 91915		Adult Sports Leagues
	Other		After School Programs
			Adaptive/Therapeutic Recreation Programs
2.	Which category best describes your age?		Aquatic/Pool Activities
	☐ 18-25 ☐ 36-45 ☐ 56-62		Creative Arts
	☐ 26-35 ☐ 46-55 ☐ 63 and above		Camps
			Dance
3.	How many adults are in your household?		Enrichment Classes
4.	How many youth under 17 years olds are in your		Events (e.g., Chula Vista Community Fun Run, movies in the park)
	household?		☐ Family Activities
_	What is your gondon?		☐ Health & Wellness Programs
5.	What is your gender?		☐ Marital Arts
	Male Female		Performing Arts
_			Preschool Programs
6.	Check all of the following that describes your race/ethnicity.		Senior Programs
	Asian		Skill-building classes (e.g., Spanish, computer, knitting)
	American Indian/Alaska NativeBlack - African American		Socializing or relaxation (e.g., walks, picnics, playgrounds, open recreation)
	White - Non Hispanic		Sports and fitness (e.g., team sports, karate,
	Hispanic or Latino		gymnastics, Zumba, swimming)
	Other		Special Events
			Teen Programs
7.	How important are recreation programs and services to Chula Vista's quality of life?		☐ Youth Sports
	<u> </u>		Other (explain)
	Very Important	9.	Are there any classes or activities you would like
	Somewhat Important		to have offered by Chula Vista Recreation?
			(Explain)

Facilities Chula Vista Woman's Club Heritage Recreation Center Loma Verde Aquatic Center Loma Verde Recreation Center Memorial Bowl Montevalle Recreation Center Mt. San Miguel Park Norman Park Senior Center Otay Recreation Center
Heritage Recreation Center Loma Verde Aquatic Center Loma Verde Recreation Center Memorial Bowl Montevalle Recreation Center Mt. San Miguel Park Norman Park Senior Center Otay Recreation Center
Loma Verde Aquatic Center Loma Verde Recreation Center Memorial Bowl Montevalle Recreation Center Mt. San Miguel Park Norman Park Senior Center Otay Recreation Center
Loma Verde Recreation Center Memorial Bowl Montevalle Recreation Center Mt. San Miguel Park Norman Park Senior Center Otay Recreation Center
 Memorial Bowl Montevalle Recreation Center Mt. San Miguel Park Norman Park Senior Center Otay Recreation Center
 Montevalle Recreation Center Mt. San Miguel Park Norman Park Senior Center Otay Recreation Center

☐ Norman Park Senior Center☐ Otay Recreation Center
Otay Recreation Center
Dad a Araba Casta
Parkway Aquatic Center
Parkway Community Center
Parkway Gymnasium
Salt Creek Recreation Center
☐ Veterans Recreation Center
Youth baseball/softball diamonds
Adult baseball/softball diamonds
Soccer fields
Roller Hockey Facility – Sunset View Park
Park Name of Park(s):
Other (please specify):
.3. From the list in Question #12, which THREE facilities are MOST IMPORTANT to you and members of your household? Please select your 1st, 2nd, and 3rd choices. 1st Choice

14.	When choosing to visit or use a RECREATION FACILITY, what criteria would you identify as being most important to you? Check your TOP three.	15.	Please select the Sport, Program or Cla you or members of your household hav then please rate how well those needs met on a scale from 1 (Not Met) to 4 (F	ve a are	ne be	ed eing	,
	Atmosphere		Sport				
	Care of Facility and Infrastructure		Soccer (Youth)	1	2	3	4
	Connect with the Community		Soccer (Adult)	1	2	3	4
	Convenience		Basketball (Youth)	1	2	3	4
	☐ Increase Quality of Life		Basketball (Adult)	1	2	3	4
	☐ Recommended by Friends and Family		Softball (Adult)	1	2	3	4
	Strong & Secure Neighborhoods		Adaptive Sport +	1	2	3	4
	Specific Functions at the Facility		Volleyball (Youth)		2		4
	☐ Variety of Recreation Uses		☐ Volleyball (Adult)		2		4
	Other (please specify):		Lacrosse (Youth)		2		4
			Gymnastics/Tumbling		2		4
			Golf			3	
			☐ Tennis	1	2	3	4
			Program		-		
			Satellite Programs (Archery, Mount and Sailing)		Bik 2	_	4
			Empower Hour "Mobile Recreation"	" 1	2	3	4
			School Break Camps (Youth)	1	2	3	4
			Summer Day Camp	1	2	3	4
			Water Exercise	1	2	3	4
			Water Safety	1	2	3	4
			Learn to Swim		2		4
			Recreation Swim		2		4
			Therapeutic Recreation	1	2	3	4
			Classes	1	2	2	4
			Art for Youth Creative Arts	1	_		4
			Enrichment	1 1	_		4
			Health and Fitness	1	_		4
			Martial Arts	1	_		4
			Performing Arts (Music, Dance)	1	_	3	4
			Preschool (Tiny Tots)	1	2	3	4
			Swim Lessons	1	2	3	4

Senior Health and Fitness

1 2 3 4

16.	Which THREE sports, programs or classes listed in Question #15, do you think are most important for you and members of your household?	20.	From the following list, please check ALL the ways in which you learn about Chula Vista Recreation Programs, Classes and/or Events.
	1 st		Website
			 ☐ Nixle
			 ☐ Email
	3 ^{ra}		☐ Facebook
17.	When choosing to participate in a sport, program or class, what THREE criteria would you identify as being most important to your household?		☐ Newspaper☐ Mail
	Affordable/ Value		☐ Family
	Convenient Location		Friends
	Family/Friends Participate		Other
	Health & Fitness	21	From the following list, please check ALL the
	☐ Need for Physical Exercise	21.	From the following list, please check ALL the reasons that prevent you from participating in
	Quality of Facility		recreation programs and activities.
	Quality of Instructors		Facilities are not well maintained
	Quality of Program		Facilities lack the right equipment
	Socialization		Lack of quality programs
	Other:		Class full
			Use facilities in other cities
18.	For Teens Ages 13-17: What do you typically do from 3pm-7pm during		Customer service
	the weekdays?		I do not know what programs are offered
	What activities would you be interested in?		Program or facility not offered
	,		Program times are not convenient
	What is your primary method of transportation		Facility operating hours are not convenient
	between 3pm-7pm during the weekdays?		Fees are too high
19	Empower Hour/Mobile Recreation Program:		Not accessible for people with disabilities
13.	Monday through Friday afternoons, the City of		Parking
	Chula Vista Recreation Department operates a		☐ Public Transportation
	mobile recreation program, called the Empower Hour, at various parks throughout Chula Vista,		☐ Too far from our residence
	primarily near schools where a Recreation Center		
	is not present. The Empower Hour combines		
	sports, crafts, and free play with energy efficiency education for children ages 6-17.		
	What park would you like to see the Empower Hour program hold activities?		
	What types of activities would you like to see offered through the Empower Hour program?		

22.	Which TWO reasons from Question #21 do you think are the major reasons preventing you and	24. With nine recreation centers, two aquatic facilities and 56 parks, the Recreation
	members of your household from participating in recreation programs and activities ?	Department offers a myriad of opportunities for everyone to enjoy throughout the City. Are
	1 st	there any other facilities outside the City of
	2 nd	Chula Vista Recreation Centers, Facilities and Parks that you use for recreation on a regular
23.	What activities, programs or services would you like to be offered by the Chula Vista Recreation Department?	basis?
	Department.	If yes, which ones?
	Child (2-5)	·
	☐ Youth (6-12)	Why?
	Teens (13-17)	
	Adult	
	Older Adult	This concludes the survey. Thank you for your time.





Departamento de Actividades Recreativas de Chula Vista

El Departamento de Actividades Recreativas es el que maneja los programas en los que se puede inscribir para campamentos, actividades acuáticas, deportivas o encontrar algún centro recreativo o parque, rentar las instalaciones o una cancha o hacer algo por la comunidad.

Hay nueve centros recreativos, dos centros acuáticos y 56 parques, el Departamento de Actividades Recreativas ofrece una serie de oportunidades para que todos las disfruten. Ya sea que este buscando clases para su hijo pequeño, oportunidades recreativas para mantener a sus niños entretenidos en las vacaciones de la escuela o simplemente buscando algo nuevo o interesante que hacer; Chula Vista tiene algo para todos los gustos.

MISIÓN

Enriquecer nuestra comunidad por medio de oportunidades recreativas y de servicio.

Evaluación de las Necesidades del Departamento de Actividades Recreativas

El Departamento de Actividades Recreativas de Chula Vista está intentando tener los programas recreativos de la mejor calidad para nuestra comunidad, así que le estamos pidiendo a los residentes su opinión. Estamos comprometidos a crear e implementar el mejor de todos los programas asegurándonos de que estamos cubriendo las necesidades de nuestra comunidad. Su opinión es muy valiosa y le agradecemos mucho su participación!

Si quiere tomar la encuesta en línea, aquí esta la dirección: surveymonkey.com/s/ChulaVistaRecreation

Para mayor información, favor de ponerse en contacto con el Departamento de Actividades Recreativas al (619) 409-5979 o por email en RecAdmin@chulavistaca.gov.

Favor de contestar la encuesta sobre las necesidades recreativas de Chula Vista:

El Departamento de Actividades Recreativas de Chula Vista está intentando tener los

a los r los pi comur inform	rogramas asegurándonos de nidad. Su opinión es muy vali	s comprometi e que estam osa y le agrad ontacto con el	dos a crear e ir os cubriendo ecemos mucho Departamento	id, así que le estamos pidiendo inplementar el mejor de todos las necesidades de nuestra o su participación! Para mayor o de Actividades Recreativas a
1.	¿Cuál es su código postal?			
	91902	91911		91914
	91910	91913		91915
	Other			
2.	¿En que grupo de edades se	encuentra?		
	<u> </u>	36-45		<u>56-62</u>
	<u>26-35</u>	46-55		63 and above
3.	¿Cuántos adultos hay en su c	asa?		
4.	¿Cuántos menores de 17 año	os viven en su o	casa?	
5.	¿Cual es su género?	nenino		
6.	Marque todas las categorías	que describan	su raza o etnic	idad.
	Asiático		☐ Indio Ame	ricano/ Nativo de Alaska
	☐ Negro – Afro-Americano		Hispano o	Latino
	☐ Blanco – Hispano		☐ Blanco – N	lo Hispano
	Otro			

7. ¿Qué tan importante cree que son los servicios y programas recreativos para la calidad

de vida de Chula Vista?

	Muy Importante
	☐ Más o menos importante
	☐ No es importante
8.	¿Por qué razón usted o algun miembro de su familia normalmente visitan algún centro recreativo? Marque todas las que apliquen. Ligas deportivas para adultos Actividades después de la escuela Programas terapeúticos recreativos/de adaptación Actividades acuáticas/de alberca Artes plásticas Campamentos Danza Clases recreativas Eventos (ej. Carrera de la diversión en Chula Vista, películas en el parque) Actividades familiares Programas de salud y bienestar Artes marciales Actuación Programas prescolares Programas para personas de la tercera edad Clases de habilidades (ej. español, computación, tejido) Socialización o relajación (ej. Caminatas, día de campo, juegos infantiles) Deportes y fitness (ej. Deporte en equipo, karate, gymnasia, Zumba, natación) Eventos especiales Programas para adolescentes Deportes juveniles Otros (explique)
9.	¿Hay algunas clases o actividades que le gustaría que se ofrecieran en Chula Vista por medio del Departamento de Actividades Recreativas? (Explique)
10.	El Departamento de Actividades Recreativas de la Ciudad de Chula Vista ofrece campamentos para jóvenes, ligas deportivas para adultos, artes plásticas, clases de natación, eventos especiales, oportunidades recreativas terapéuticas y clases para niños en edad prescolar. ¿Ha participado usted o alguno de los miembros de su familia en alguno de los eventos del Departamento de Actividades Recreativas en los últimos seis meses? Sí No

f	Si contestó sí, ¿En que clase o actividad usted o su familia participaron? ¿Cuál fue su favorito y si no participó en nada, porqué? (Explique)					
_						
	12. Marque TODAS las opciones que correspondan a las instalaciones que usted o alguien de su familia haya visitado en los últimos seis (6) meses.					
	(01) Club de Mujeres de Chula Vista					
	(02) Centro Recreativo Heritage					
	(03) Centro Acuático Loma Verde					
	(04) Centro Recreativo Loma Verde					
	(05) Memorial Bowl					
	(06) Centro Recreativo Montevalle					
	(07) Parque Monte San Miguel					
	(08) Centro para Adultos Mayores					
	(09) Centro Recreativo Otay					
	(10) Centro Acuático Parkway					
	(11) Centro Comunitario Parkway					
	(12) Gimnasio Parkway					
	(13) Centro Recreativo Salt Creek					
	(14) Centro Recreativo para Veteranos					
	(15) Baseball juvenil/softball diamonds					
	(16) Baseball para adultos/softball diamonds					
	(17) Canchas de Soccer					
	(18) Instalaciones para hockey sobre ruedas – Parque Sunset View					
	(19) Parque					
Nor	mbre de los Parques:					
Sim	(20) Otros arcó otros (20) especifíque:					
J1 111	areo orros (20) especinique.					

13. En la pregunta #11 de la lista considera que son las MAS II				n lasTRES instalaciones que us u familia? Mencione sus opcio	
orden.					
Primera opción					
Segunda opción					
Tercera opción					
14. Cuando escogen ir a visitar o sería la característica MAS IN		_		as INSTALACIONES RECREATI ed? Escoja sus TRES favoritas	
Ambiente El mantenimiento y cuida Conexión con la comunid Cercanía Mejorar la calidad de vida Se lo recomendaron famil Vecindarios unidos y segu Eventos especiales Variedad de usos recreata Otro 15. Seleccione el deporte, progra que necesitan. Si seleccionó escala de 1 (no cumple) a 4 (ad diares uros ivos ama d	y amiga o clase	os que ust		
Deportes					
A1. Soccer (juvenil)	1	2	3	4	
A2. Soccer (adultos)	1	2	3	4	
B1. Basketball (juvenil)	1	2	3	4	
B2. Basketball (adultos)	1	2	3	4	
C. Softball (adultos)	1	2	3	4	
D. Deportes Adaptables		2	3	4	
E1. Volleyball (juvenil)		2	3	4	
E2. Volleyball (adultos)		2	3	4	
F. Lacrosse (juvenil)	1	2	3	4	
G. Gimnasia / Trampolines (juvenil)	1	2	3	4	
H. Golf	1	2	3	4	
I. Tenis	1	2	3	4	

J. Programas satélite (tiro con arco, 1 bicicleta de montaña, velear)	2	3	4		
Programas					
K.Hora de empoderamiento					
Programa "móvil recreativo"	1	2	3	4	
L. Campamentos en vacaciones (juvenil)	1	2	3	4	
M. Campamentos de verano	1	2	3	4	
N. Ejercicios acuáticos	1	2	3	4	
O. Seguridad en el agua	1	2	3	4	
P. Aprender a nadar	1	2	3	4	
Q. Natación recreativa	1	2	3	4	
R. Recreación terapéutica	1	2	3	4	
Clases					
S. Arte juvenil	1	2	3	4	
T. Artes creativas	1	2	3	4	
U. Entretenimiento	1	2	3	4	
V. Salud y Fitness	1	2	3	4	
W. Artes marciales	1	2	3	4	
X. Actuación (música y danza)	1	2	3	4	
W. Prescolar (Tiny Tots)	1	2	3	4	
Y. Clases de natación	1	2	3	4	
Z. Salud y finess para la tercera edad	1	2	3	4	
12. De los deportes que se enlistaron en la para usted y los miembros de su familia?		una 11, a	Cuál cr	ee que es el má	s importante
1° 2 ^{do}					
2 ⁰⁰					
3"					
13. Cuando escoge un deporte, programa identifica como las más importantes para			es son la	as TRES caracter	ísticas que used
Características					
(01) Bajo costo/ Valor					
(02) Cerca de casa					

(03) Participan familiares/amigos
(04) Salud & Fitness
(06) Necesidad de hacer ejercicio
(07) Calidad de las instalaciones
(08) Calidad de los maestros
(09) Calidad del programa
(10) Socialización
(11) Otro:
14. Para adolescentes entre 13-17 años:
 ¿Que haces típicamente de las 3pm -7pm durante la semana? ¿En qué actividades estarías interesado?
• ¿Cuál es el principal método de transporte entre 3pm-7pm durante la semana?
15. Programa Recreativo Móvil/Hora Empoderamiento: En las tardes de lunes a viernes, el Departamento de Actividades Recrativas de la Ciudad de Chula Vista opera un programa recreativo móvil llamado hora de empoderamiento en varios parques por toda Chula Vista, especialmente cerca de las escuelas donde no hay centros recreativos. La hora de empoderamiento combina deportes, manualidades y juegos libres con educación sobre ahorro de energía para niños entre 6-17 años.
 ¿En qué parque le gustaría ver el programa hora de empoderamiento? ¿Qué tipo de actividades le gustaría que el programa hora de empoderamiento ofreciera?
16. De la siguiente lista, marque TODAS las maneras en las que usted se entera de los programas, clases y/o eventos recreativos en Chula Vista.
Publicidad
(01) Website
(02) Nixle
(03) Email
(04) Facebook
(05) Periódico

Nombre:

	(06) Correo
	(07) Familia
	(08) Amigos
	(09) Otro
	De la siguiente lista, marque TODAS las razones por las que no participa en programas y ividades recreativas.
Raz	rones
	(01) Instalaciones en mal estado
	(02) Las instalaciones no tienen equipo
	(03) Falta de programas de calidad
	(04) Clases llenas
	(05) Asiste a programas en otra ciudad
	(06) Servicio al cliente
	(07) No conozco los programas que se ofrecen
	(08) No hay programas o instalaciones
	(09) Los horarios de las clases no son convenientes
	(10) Los horarios de las instalaciones no son convenientes
	(11) Las cuotas son demasiado caras
	(12) Demasiado lejos de casa
	(13) No tiene tiempo
	(14) No es accessible a personas con discapacidad
	(15) Estacionamiento
	(16) Transporte público
	¿De las opciones enlistadas en la pregunta 17, ¿Cuáles son las DOS razones principales que nacen que no participe?
	10
	3 do

Aquí se termina la encuesta. Gracias por su tiempo.
21. Con nueve centros recreativos, dos centros acuáticos y 56 parques, el Departamento de Actividades Recreativas ofrece una serie de oportunidades para el disfrute de todos en la ciudad. ¿Hay algunas otras instalaciones fuera de los Centros Recreativos de la Ciudad de Chula Vista que usted utilice de manera regular? Si sí, ¿Cuáles? ¿Por qué?
20. ¿Que otros programas, clases o actividades le gustaría que ofreciera el Departamento de Actividades Recreativas de Chula Vista? ¿Específicamente para que edades? Infantes (2-5) Niños (6-12) Adolescentes (13-17) Adultos Adultos Adultos mayores
19. ¿Qué otros programas, clases o actividades adicionales le gustaría que ofreciera el Departamento de Actividades Recreativas de Chula Vista?

Appendix B – Survey Results				

Question 1: What is your home zip code?

answered question skipped question

Answer Options	Response Percent	Response Count
91910	29%	325
91911	24%	275
91913	16%	185
91915	11%	129
Other (below)	9%	99
91914	7%	80
91902	4%	40

Other Responses	NA	Other Response Count
92154		35
92139		13
91932		10
91950		6
92102		4
92114		3
92129		3
92173		3
91941		2
92103		2
92113		2
89145		1
91901		1
91935		1
91977		1
92019		1
92020		1
92021		1
92056		1
92071		1
92105		1
92119		1
92122		1
92239		1
92251		1
92821		1
not stated		1

Question 2: Which category best describes your age?

answered question skipped question

Answer Options	Response Percent	Response Count
Under 18	2%	25
18-25	4%	45
26-35	19%	215
36-45	35%	393
46-55	17%	187
56-62	9%	97
63+	15%	171

Question 3: How many adults are in your household?

answered question 1123 skipped question 17

Answer Options	Response Percent	Response Count
One	11%	118
Two	64%	716
More than two	26%	289

Question 4: How many youth under 17 years old are in your household?

answered question skipped question

Answer Options	Response Percent	Response Count
0	31%	345
1	20%	229
2	32%	357
3	13%	148
4 or more	4%	43

Question 5: What is your gender?

answered question skipped question

Answer Options	Response Percent	Response Count
Female	74%	836
Male	26%	287

Question 6: Check all of the following that describe your race/ethnicity		
answe	red question	1269
skip	ped question	18
Answer Options Response Percent		Response Count
American Indian/Alaska Native	2%	20
Black-African American	4%	50
Other	4%	56
Asian	13%	168
White-Non Hispanic	34%	432
Hispanic or Latino	43%	543

Number	Other Responses
14	
10	American
23	American
31	american-european
40	Caribbean Indian
21	Caucasian
	Chemorro
49	Creole
33	Creole/ Latin
29	cuacasian and hispanic
	Decline to state
	decline to state
51	
•	and a few others
16	Filipino
	filipino american
	Filipino American
	Filipino/Irish
	Garifuna
41	
	Hawaiian
11	
 '1	
	HUMAN
	Human race
	italian
	Italian
	Jewish
	MEXICAN
	Mexican-American
4	Mexicano
<u>_</u>	
45 42	
	Mixed
13	Mixed: White non-Hispanic and
20	
	White-Hispanic
38	
20	
44	NA
43	Non Asian Block Historia
	Non Asian, Black, Hispanic,
	Latino, American Indian, Alaskan
	native. Some call it white. I call it
	2nd generation Italian.

1	Pacific Islander
47	Pacific islander
54	pacific islander
9	pacific islander, filipino, welsh
32	Philippine
12	pilipino
	Polynesian
35	RACE IS NOT A FACTOR AND
	REGARDLESS OF RACE OR
	CREED OR THE SAME
15	samoan
56	Scandanavian
	Spanish (not mexican)
22	the world
25	White

Question 7: How important are recreation programs and services to Chula Vista's quality of life?

answered question 1008 skipped question 132

Answer Options	Response Percent	Response Count
Not important	1%	862
Somewhat important	14%	141
Very important	86%	5

Question 8: Why do you or a member of your household usually visit a recreation facility?

answered question 4199 skipped question 133

Answer Options	Response Percent	Response Count
Sports and fitness (e.g., team sports, karate, gymnastics, Zumba, swimming)	9%	381
Aquatic/Pool Activities	9%	375
Events (e.g., Chula Vista Community Fun Run, movies in the park)	8%	323
Family Activities	7%	299
Socializing or relaxation (e.g., walks, picnics, playgrounds, open recreation)	7%	282
Youth Sports	7%	284
Dance	5%	218
Special Events	5%	205
Health & Wellness Programs	5%	210
After School Programs	5%	193
Creative Arts	5%	189
Enrichment Classes	4%	181
Camps	4%	172
Preschool Programs	3%	145
Senior Programs	3%	142
Adult Sports Leagues	3%	131
Adaptive/Therapeutic Recreation Programs	2%	92
Martial Arts	2%	83
Skill-building classes (e.g., Spanish, computer, knitting)	2%	79
Performing Arts	2%	82
Teen Programs	2%	76
Other	0%	0

Other responses	Category	Response Number
Our church meets at Montevalle Community Center	Church	64
I teach as a contractor and this has been my favorite job I've ever had. If I don't do		
well, the kids won't come back!	Employment	63
Kids	Kids	71
Library	Library	23
LIBRARY	Library	70
-	NA	9
-	NA	24
Don't anymore as Recreation is very costly for our youth. The majority of citizens are low income and Recreation is vital to the development of our youth	NA	44
don't use services becuase they are not very well advertised	NA	21
Never visit any recreation facility	NA	22
none	NA	73
none	NA	91
none	NA	79
None would like to have Zuma or ypga, plates in our east Chula vista	NA	46
off street walking, running areas needed	NA	40
Was not aware	NA	1
We haven't yet, my daughter is too young but I keep a look out for events in the future in case she's age appropriate.	NA	55

We run to the bay and around the neighborhood; occasionally use the sand volleyball court at bayside park; use the bike path around the bay, etc. but do not go to organized recreation from Chula Vista.	NA	39
Your classes are affordable. I just moved to Chula Vista a year ago. Signed my 11 year old for one dance class. She was the only student that showed up; we waited for weeks for this class. She was excited. This class should have been cancelled so I could have signed her up with another one. I was disappointing.	NA NA	14
I also volunteer at the meals on wheels program	Volunteering	57
I also volunteer for the Meals on Wheels program.	Volunteering	17

Number	Other (please specify)	Categories
16	I send special needs students to your programs	Adaptive/Therapeutic Recreation Programs
37	Special needs inclusion	Adaptive/Therapeutic Recreation Programs
59	After school activities truck	After School Programs
56	Aquatic Events	Aquatic/Pool Activites
90	boating	Aquatic/Pool Activites
45	children swimming classes	Aquatic/Pool Activites
	our children participated in rec and swimming classes-	
31	also enjoyed concerts in park	Aquatic/Pool Activites
20	Sailing, windsurfing	Aquatic/Pool Activites
15	School break activities	Camps
64	Our church meets at Montevalle Community Center	Church
	Art	Creative Arts
	art classes	Creative Arts
	Folklonco classes	Dance
	I teach as a contractor and this has been my favorite	
	job I've ever had. If I don't do well, the kids won't	
63	come back!	Employment
71	Kids	Kids
23	Library	Library
	LIBRARY	Library
77	guitar lessons.	Music lessons
	Music lessons	Music lessons
9	-	NA
24	-	NA
	Don't anymore as Recreation is very costly for our	
	youth. The majority of citizens are low income and	
44	Recreation is vital to the development of our youth	NA
	don't use services becuase they are not very well	
21	advertised	NA
22	Never visit any recreation facility	NA
73	none	NA
91	none	NA
79	none	NA
	None would like to have Zuma or ypga, plates in our	
	east Chula vista	NA
	off street walking, running areas needed	NA
1	Was not aware	NA
	We haven't yet, my daughter is too young but I keep a	
	look out for events in the future in case she's age	
55	appropriate.	NA .
39	We run to the bay and around the neighborhood; occasionally use the sand volleyball court at bayside park; use the bike path around the bay, etc. but do not go to organized recreation from Chula Vista.	NA

	, , , , , , , , , , , , , , , , , , ,	
	Your classes are affordable. I just moved to Chula	
	Vista a year ago. Signed my 11 year old for one dance	
	class. She was the only student that showed up; we	
	waited for weeks for this class. She was excited. This	
	class should have been cancelled so I could have	NIA.
	signed her up with another one. I was disappointing.	NA
	under 5year sports programs for grandchildren	Preschool Programs
_	Dances for seniors	Senior Programs
	Over 50 excerise class	Senior Programs
	Dog Training	Skill-building classes
	Driver safety	Skill-building classes
	Japanese school	Skill-building classes
	Medical doctor men's discussion group	Skill-building classes
	Children's playgrounds	Socializing or relaxation
	church activities	Socializing or relaxation
	Clubs	Socializing or relaxation
	Dog park	Socializing or relaxation
	Dog Park areas walking trails and bike trails starting	Operiodicine and and
	from Park Locations.	Socializing or relaxation
	Garden club	Socializing or relaxation
	Hiking	Socializing or relaxation
74	playgroud	Socializing or relaxation
	Regular meetings with the Chula Vista Woman's Club	Socializing or relaxation
	The park.	Socializing or relaxation
	To walk. Or just sit outside.	Socializing or relaxation
	A building to rent	Special Events
	Rental for birthdays	Special Events
	Badminton	Sports and Fitness
	Badminton Sports	Sports and Fitness
	basketball	Sports and Fitness
	Bowling	Sports and Fitness
	exercise equipment and facilities	Sports and Fitness
67	Fitness Center	Sports and Fitness
	Fitness Center at Salt Creek and Running at Rohr Park	·
	Gentle yoga	Sports and Fitness
	Gym for exercise	Sports and Fitness
	Gymnastics	Sports and Fitness
	have taken yoga in the past and may sign up again in	
	the future. Enjoyed it very much	Sports and Fitness
	Indoor soccer at Salt Creek Rec	Sports and Fitness
	open gym Volleyball	Sports and Fitness
	Personally, Tai-Chi, Reading, Walking, finally, a place	
	to gather my thoughts outside my house.	Sports and Fitness
	Physical fitness	Sports and Fitness
	Ping Pong at Salt Creek, three days a week.	Sports and Fitness
	Rec. classes/gymnastics	Sports and Fitness
	Run or walk around the park	Sports and Fitness
	Sports	Sports and Fitness
18	table tennis	Sports and Fitness

19	Table Tennis	Sports and Fitness
25	Table tennis	Sports and Fitness
61	Table Tennis	Sports and Fitness
52	table tennis at salt creek	Sports and Fitness
58	Teen Basketball League	Sports and Fitness
65	Tennis court use	Sports and Fitness
54	Thai chi	Sports and Fitness
81	weight lifting	Sports and Fitness
68	Weight Room	Sports and Fitness
	weight room	Sports and Fitness
87	Working out at The gym.	Sports and Fitness
84	Yoga	Sports and Fitness
5	Yoga classes	Sports and Fitness
83	YOGA, AND WALKING	Sports and Fitness
75	HighnSchoolactivities	Teen Programs
57	I also volunteer at the meals on wheels program	Volunteering
	I also volunteer for the Meals on Wheels program.	Volunteering
62	Youth sport leagues AYSO; little league	Youth Sports

Question 9: Are there any classes or activities you would like				
	answered question	443		
	skipped question	697		
Sı	ummary			
Responses by Category	Number of responses	Percent		
Sports	96	20.8%		
Exercise/Fitness	81	17.5%		
Other	57	12.3%		
Pool/Aquatic Activities	32	6.9%		
Creative Arts	31	6.7%		
Enrichment	25	5.4%		
Music	24	5.2%		
Language	20	4.3%		
Cooking	18	3.9%		
Preschool/Baby	17	3.7%		
Dance	33	7.1%		
Special Needs	11	2.4%		
Martial Arts	10	2.2%		
Events	7	1.5%		
TOTAL	462			
NA	51			

Number	Response Text	Categories
	dodgeball for kids, more cooking classes at all levels, more kids'	
298	music classes, community woodworking workshop, diving for kids	Cooking
00	Mind Storm Robotics, sewing, cooking, Coding, and music classes	Cooking
00	therapuetic yoga, more dance classes, cooking classes and	Cooking
200	etiquette	Cooking
	Cooking, more music	Cooking
	advanced cooking/baking classes for youth	Cooking
	Cocinar	Cooking
	cooking	Cooking
	Cooking	Cooking
	Cooking class for kids	Cooking
	Cooking classes	Cooking
	Cooking classes for kids	Cooking
	Cooking for adults	Cooking
	Cooking for seniors	Cooking
	Cooking with daycare services	Cooking
	cooking, baking classes	Cooking
	cooking/baking	Cooking
	Culinary Arts,Baking	Cooking
	I would love to see more cooking classes for kids. Also crafts for	o coming
262	kidsmaking lanyards, etc.	Cooking
	watercolor painting	Creative Arts
298	dodgeball for kids, more cooking classes at all levels, more kids' music classes, community woodworking workshop, diving for kids	Creative Arts
	Mind Storm Robotics, sewing, cooking, Coding, and music classes	Creative Arts
	more dance classes and creative arts	Creative Arts
	Spanish classes, painting/drawing/piano/	Creative Arts
	more music and art classes for kids under age 7	Creative Arts
	music, and more art for 6-8 yrs. range	Creative Arts
353	Kids volleyball, cheerleading, painting	Creative Arts
	Journalism, web design for kids, sewing	Creative Arts
	Craft classes, info/educational classes	Creative Arts
236	Adult pottery classes, Tai Chi	Creative Arts
	More adult hobby activities. Wood working, knitting/ crocheting,	
	sewing, scrap booking	Creative Arts
	Adult art in the evening.	Creative Arts
	Art - water colors	Creative Arts
69	Art and pain at all locations	Creative Arts
	Art classes in the west side of Chula. Most appealing classes are in	
	the East side.	Creative Arts
	Art/ painting/ sketching for youth	Creative Arts
	Crafts for adults	Creative Arts
	Creative writing course, unless that falls in creative arts	Creative Arts
	drawing course for adults	Creative Arts
	More art classes for adults in the evenings	Creative Arts
	more creative classes for kids after school	Creative Arts
207	PHOTOGRAPHY	Creative Arts

74	Dattan for hide 0.10 years and Different readily as out alcohol	O
	Pottery for kids 9-12 years old. Different medium art classes.	Creative Arts
	pottery, mosaics	Creative Arts
	sewing	Creative Arts
	Sewing class (possible?)	Creative Arts
	sewing classes	Creative Arts
	sure like mor art classes for adults	Creative Arts
	watercolor painting	Creative Arts
58	Hip hop dance, social dance, physical fitness	Dance
	Tap dancing, archery - these activities are only offered at a far	
32	location.	Dance
	therapuetic yoga, more dance classes, cooking classes and	_
	etiquette	Dance
	more dance classes and creative arts	Dance
	Senior exercise, Kids dance	Dance
320	Zumba and Hula (one for adults and one for kids)	Dance
	more dance and gymnastic options for girls ages 3 and up. more	
l	sports for kids ages 3-5, more special interest classes for adults,	_
431	more hiking trails, more family events	Dance
	need for more dance, sport, yoga classes for our large and growing	
141	population	Dance
404		5
	Danza- Azteca, Flororico Adult- Softball, Volleyball @ Loma Verde	
	contemporary dance, dance technique	Dance
	Dance	Dance
	Dance for ten year old and above	Dance
	modern dance	Dance
	more dance classes	Dance
	Variety of dance classes for little girls - hula, salsa, etc	Dance
308	Basketball, football, dance	Dance
900	Children's classes in early afternoon. Gymnastics, swim, dance,	Danas
	sports. Before dinner time.	Dance
	Belly Dance & zumba 6-7pm Salt Creek or Montevalle	Dance
	Boys dance, ninja warrior training (obstacles, fitness, skill) Capoeira, flamenco dance, more levels of gymnastics.	Dance
	ballet	Dance
		Dance
	Ballet	Dance
	Ballet Folklorico Ballroom dancing	Dance Dance
	Belly dance	Dance
	Belly dancing	
	Salsa Classes	Dance Dance
	Adult Dance (Social, Ballroom)	Dance (Adult)
	More adult dance classes	Dance (Adult)
	adult walking group, adult dance classes	Dance (Adult)
	Adult ballet	Dance (Adult)
	Ballet for adults	Dance (Adult)
	Polynesian Dance for Adults	Dance (Adult)
	Yoga, free personal defense	Enrichment
131	roga, noo personal delense	LINGIIIIGIII
88	Mind Storm Robotics, sewing, cooking, Coding, and music classes	Enrichment
F	therapuetic yoga, more dance classes, cooking classes and	
299	etiquette	Enrichment
	Bowling, reading programs	Enrichment
	Sommy, rodding programo	Limonnon

Enrichment	450		[= · · ·]
sports for kids agies 3-5, more special interest classes for adults, 407 Journalism, web design for kids, sewing Enrichment 25 Craft classes, info/educational classes 166 child development Enrichment 212 classes for teenagers, resume building, helping to find a job. Enrichment 157 cpr/health 158 Energy Channeling or Entrepreneurship in youth Enrichment 278 evening classes of learning kids to read Enrichment 389 Flower arranging Enrichment 405 meditation Enrichment 405 meditation Enrichment 408 Micro-business, startup courses Monday through Friday homeschool enrichment classes during the 280 day Enrichment 17 More classes about culture Enrichment 40 Nutrition Enrichment 40 Nutritional classes Enrichment 410 Nutritional classes Enrichment 4218 Self defense for kids Enrichment 248 Self defense for kids Enrichment 439 self defense for kids Enrichment 440 self defense for women of all ages Tech class to teach little ones how to use computers or classes that 457 focus on STEM system 220 Family weekend activities More youth sports classes, family weight lifting or fitness classe, more dance and gymnastic options for girls ages 3 and up. more sports for kids Lenrichment 426 more movie night or family activities More youth sports classes, family weight lifting or fitness classe, more dance and gymnastic options for girls ages 3 and up. more sports for kids ages 3-5, more special interest classes for adults, therapuetic yoga, more dance, physical fitness 426 more movie in the parks 58 Hip hop dance, social dance, physical fitness 427 more movie in the parks 428 Self over exercise, Kids dance 429 Senior exercise, Kids dance 429 Senior exercise, Kids dance 429 Senior exercise, Fitness 58 Hip hop dance, social dance, physical fitness 59 Senior exercise, Kids dance 404 Yoga and Judo classes for young adults (18-30) More fitness group i.e.	150		Enrichment
431 more hiking trails, more family events 407 Journalism, web design for kids, sewing 25 Craft classes, infoleducational classes Enrichment 26 Craft classes, infoleducational classes Enrichment 272 classes for teanagers, resume building, helping to find a job. Enrichment 185 Energy Channeling or Entrepreneurship in youth Enrichment 176 Environmental awareness Enrichment 277 Environmental awareness Enrichment 278 Environmental awareness Enrichment 279 evening classes of learning kids to read Enrichment 389 Flower arranging Enrichment 405 meditation Enrichment 405 meditation Enrichment Enrichment 405 meditation Enrichment 171 More classes about culture 172 More classes about culture 173 Nutrition Enrichment 174 Pet dog obediance 175 Enrichment 176 Enrichment 177 Enrichment 177 Enrichment 178 Pet dog obediance Enrichment 178 Pet dog obediance 248 Self defense for kids Enrichment 178 Focus on STEM system 220 Family weekend activities Enrichment 270 Family weekend activities Events 187 Inore family events 187 Inore family events 187 Imore family events 188 more campouts, more baby classes, yoga for kids Events 198 more dance and gymnastic options for girls ages 3 and up. more sports for kids ages 3-5, more special interest classes for adults, 431 more fixing trails, more family activities Events 187 Inore family events 187 Inore family activities Events 187 Inore family activities Events 247 more movie in the parks 187 Inore family and gymnastic options for girls ages 3 and up. more sports for kids ages 3-5, more special interest classes for adults, 432 more hiking trails, more family events Events 243 Enrichment 244 Events 245 Events 255 Belly Dance, social dance, physical fitness 256 Hip hop dance, social dance, physical fitness 257 Events 258 Senior exercise, Kids dance 259 Exercise/Fitness 250 Zumba and Hula (one for adults and one for kids) Exercise/Fitness 257 Events and Hula (one for adults and one for kids) Exercise/Fitness 258 More campouts, more baby classes, yoga for kids Exercise/Fitness 259 Belly Danc			
407 Journalism, web design for kids, sewing 25 Craft classes, inforeducational classes 166 (child development 212 classes for teenagers, resume building, helping to find a job. 177 Enrichment 189 Energy Channeling or Entrepreneurship in youth 178 Enrichment 279 Evening classes of learning kids to read 339 Flower arranging 405 Imeditation 339 Flower arranging 405 Imeditation 407 Imeditation 408 Imerobusiness, startup courses 409 Micro-business, startup courses 400 Monday through Friday homeschool enrichment classes during the Enrichment 179 More classes about culture 180 More classes about culture 181 Nutrition 401 Nutritional classes 402 Enrichment 107 More classes about culture 108 Pet dog obediance 109 Enrichment 118 Pet dog obediance 118 Pet dog obediance 119 Fet defense for kids 434 self defense for women of all ages 120 Family weekend activities 120 Family weekend activities 121 Fach class to teach little ones how to use computers or classes that Enrichment 220 Family weekend activities 120 Family weekend activities 121 Fore and gymnastic options for girls ages 3 and up. more sports for kids ages 3-5, more special interest classes for adults, 401 more family events 402 Gray free personal defense 403 Events 404 More youth sports classes, family weight lifting or fitness classe, 405 more movie night or family activities 406 more family camp out opportunities 407 Enrichment 408 Events 409 Events 409 more hiking trails, more family events 409 more hiking trails, more family events 400 more hiking trails, more family events 401 more hiking trails, more family events 402 Events 403 Events 404 Poga, free personal defense 405 Exercise/Fitness 406 More youth sports classes, family weight lifting or fitness classes and exercise/Fitness 407 Cardiovascular, swimming (like Southwestern College) Exercise/Fitness 408 Events 409 Exercise/Fitness 409 Exercise/Fitness 400 Yoga, free personal defense 400 Exercise/Fitness 401 More youth sports classes, family weight l	l		
25 Craft classes, info/educational classes 166 child development 176 child development 177 child development 178 pergy Channeling or Entrepreneurship in youth 179 Enrichment 179 Enrichment 170 Environmental awareness 170 Enrichment 171 Environmental awareness 171 Enrichment 172 Environmental awareness 173 Enrichment 174 Enrichment 175 Enrichment 176 Enrichment 177 Enrichment awareness 177 Enrichment 178 Indiversation 178 Micro-business, startup courses 179 More classes about culture 170 More classes about culture 170 More classes about culture 170 More classes about culture 171 More classes about culture 171 More classes about culture 178 Pet dog obediance 178 Pet dog obediance 178 Pet dog obediance 179 Self defense for kids 170 Self defense for women of all ages 170 Cracl class to teach little ones how to use computers or classes that focus on STEM system 170 Self mily weekend activities 170 Seymily weekend activities 170 More classes, family weight lifting or fitness classe, wore movie night or family activities 180 more family events 181 More youth sports classes, family weight lifting or fitness classe, wore movie night or family activities 181 more family camp out opportunities 182 Events 181 More pouth sports classes, family weight lifting or fitness classes, events 181 More pouth sports classes, family weight lifting or fitness classes, events 181 More pouth sports classes, family weight lifting or fitness classes, events 181 Yoga, free personal defense 181 Forga, free personal defense 182 Fercise/Fitness 181 Yoga, free personal defense 183 Fercise/Fitness 184 Boys dance, ninja warrior training (obstacles, fitness, skill) 285 Belity Dance & zumba 6-7pm Salt Creek or Montevalle 284 Exercise/Fitness 285 Belity Dance & zumba 6-7pm Salt Creek or Montevalle 284 Fercise/Fitness 286 More youth sports classes, family weight lif			
1966 child development 212 classes for teenagers. resume building, helping to find a job. Enrichment 1871 cpr/health 1889 Energy Channeling or Entrepreneurship in youth Enrichment 1781 Enrichment awareness 2271 evening classes of learning kids to read Enrichment 3898 Flower arranging Enrichment 3898 Flower arranging Enrichment 380 Micro-business, startup courses 405 meditation Enrichment 405 meditation Enrichment 406 meditation Enrichment 407 More classes about culture Enrichment 178 More classes about culture Enrichment 180 Nutritional classes 1816 defense for kids Enrichment 1818 Vutrition 1818 Enrichment 1818 Enrichment 1819 Enrichment 1819 Fet dog obediance Enrichment 1818 Fet dog obediance 1848 Self defense for kids Enrichment 1843 Self defense for kids Enrichment 185 Focus on STEM system 220 Family weekend activities 161 more family events 368 more campouts, more baby classes, yoga for kids More youth sports classes, family weight lifting or fitness classe, more dance and gymnastic options for girls ages 3 and up. more sports for kids ages 3-5, more special interest classes for adults, 181 more movie in the parks 182 More more in milly events 183 Hip hop dance, social dance, physical fitness 184 Hip hop dance, social dance, physical fitness 185 Hip hop dance, social dance, physical fitness 186 Hip hop dance, social dance, physical fitness 187 Exercise/Fitness 188 Hip hop dance, social dance, physical fitness 189 Exercise/Fitness 190 Zumba and Hula (one for adults and one for kids) 190 Zumba and Hula (one for adults and one for kids) 190 Zumba and Hula (one for adults and one for kids) 190 Zumba and Hula (one for adults and one for kids) 190 Zumba and Hula (one for adults and one for kids) 191 Cardiovascular, swimming (like Southwestern College) Exercise/Fitness 191 Cardiovascular, swimming (like Southwestern College) Exercise/Fitness 192 Dericke/Fitness 193 Command Hula (one for adults and one for kids) 194 Cardiovascular, swimming (like Southwestern College) Exercise/Fitness 195 Belly Dance & zumba 6-7p			
212 classes for teenagers. resume building, helping to find a job. Enrichment E			
187 cpr/health 189 Energy Channeling or Entrepreneurship in youth Enrichment 189 Energy Channeling or Entrepreneurship in youth Enrichment 277 evening classes of learning kids to read Enrichment 389 Flower arranging Enrichment 405 meditation Enrichment 405 meditation Enrichment 406 Micro-business, startup courses Enrichment 407 Micro-business, startup courses Enrichment 408 Micro-business, startup courses 408 day Enrichment 409 Mutritional classes about culture Enrichment Enrichment 410 Nutritional classes 417 Pet dog obediance 428 Self defense for kids Enrichment 439 self defense for kids Enrichment 430 self defense for women of all ages Enrichment 431 Substantial Self defense for women of all ages Enrichment 432 self defense for women of all ages Enrichment 434 self defense for women of all ages Enrichment 435 focus on STEM system 426 Family weekend activities Events 436 More youth sports classes, family weight lifting or fitness classe, more dance and gymnastic options for girls ages 3 and up. more sports for kids ages 3-5, more special interest classes for adults, more hiking trails, more family events 426 more family camp out opportunities Events 427 more movie in the parks 428 more family camp out opportunities Events 429 more family camp out opportunities Events 420 more family camp out opportunities Events 421 more hiking trails, more family events 422 more movie in the parks 58 Hip hop dance, social dance, physical fitness Exercise/Fitness Exercise/Fitness 58 Hip hop dance, social dance, physical fitness 59 Senior exercise, Kids dance Exercise/Fitness 50 Delly Dance & zumba 6-7pm Salt Creek or Montevalle Exercise/Fitness 50 Delly Dance & zumba 6-7pm Salt Creek or Montevalle 50 Describer/Fitness 51 Describer/Fitness 52 Delly Dance & zumba 6-7pm Salt Creek or Montevalle 51 Describer/Fitness 52 Delly Dance & zumba 6-7pm Salt Creek or Montevalle 52 Describer/Fitness 53 Describer/Fitness 54 Describer/Fitness 55 Delly Dance & zumba 6-7pm Salt Creek or Montevalle 56 Describer/Fitness 57 Describer/Fitness 58			
189 Energy Channeling or Entrepreneurship in youth 77 Environmental awareness Enrichment 227 evening classes of learning kids to read Enrichment 389 Flower arranging Enrichment 380 Micro-business, startup courses Enrichment 381 Micro-business, startup courses Monday through Friday homeschool enrichment classes during the 288 day Enrichment 179 More classes about culture Enrichment 180 Nutrition Enrichment 181 Nutrition Enrichment 182 Self defense for kids Enrichment 183 Self defense for kids Enrichment 184 Self defense for women of all ages Enrichment 185 Fet class to teach little ones how to use computers or classes that 186 flocus on STEM system Enrichment 187 Fet class to teach little ones how to use computers or classes that 187 focus on STEM system Enrichment 188 more campouts, more baby classes, yoga for kids Events 189 more family events Events 180 more dance and gymnastic options for girls ages 3 and up. more sports for kids ages 3-5, more special interest classes for adults, 189 more family carbon for family activities Events 180 more family carbon options for girls ages 3 and up. more sports for kids ages 3-5, more special interest classes for adults, 181 more hiking trails, more family events Events 182 more movie in the parks Events 181 Yoga, free personal defense Exercise/Fitness 181 Yoga, free personal defense Exercise/Fitness 182 Events Exercise/Fitness 183 Exercise/Fitness 184 Exercise/Fitness 185 Hip hop dance, social dance, physical fitness 184 Boys dance, ninja warrior training (like Southwestern College) Exercise/Fitness 185 Enior exercise, Kids dance Exercise/Fitness 185 Exercise/Fitness 186 Exercise/Fitness 187 Cardiovascular, swimming (like Southwestern College) Exercise/Fitness 185 Enior exercise, Kids dance Exercise/Fitness 185 Exercise/Fitness 186 Exercise/Fitness 187 Cardiovascular, swimming (like Southwestern College) Exercise/Fitness 188 Exercise/Fitness 189 Senior exercise, Kids dance Exercise/Fitness 189 Senior exercise, Kids dance Exercise/Fitness 180 Formation and Hula (one for			
Tervironmental awareness 27 evening classes of learning kids to read 28 plower arranging 405 meditation 83 Micro-business, startup courses Monday through Friday homeschool enrichment classes during the 238 day 17 More classes about culture 18 Nutrition 18 Nutrition 19 Pet dog obediance 28 Self defense for kids 29 Enrichment 29 Self defense for kids 20 Family weekend activities 20 Family weekend activities 20 Family weekend activities 30 More youth sports classes, family weight lifting or fitness classe, more movie in the parks 30 More pound and provend and provided provid			
227 evening classes of learning kids to read 389 Flower arranging Enrichment 405 meditation Enrichment 83 Micro-business, startup courses Monday through Friday homeschool enrichment classes during the 288 day Enrichment 17 More classes about culture Enrichment 18 Nutrition 19 Nutritional classes Enrichment 19 Pet dog obediance Enrichment 248 Self defense for kids Enrichment Events Events Events Babe and Events Events More youth sports classes, yoga for kids More youth sports classes, family weight lifting or fitness classe, Events More youth sports classes, family weight lifting or fitness classe, Events More own or family activities Events More own or family activities Events Events 161 more family activities or girls ages 3 and up. more sports for kids ages 3-5, more special interest classes for adults, 426 more movie night or family events 426 more family camp out opportunities Events 427 more movie in the parks Events 151 Yoga, free personal defense Exercise/Fitness Sel Hip hop dance, social dance, physical fitness Exercise/Fitness 151 Yoga, free personal defense Exercise/Fitness Sel Hip hop dance, social dance, physical fitness Exercise/Fitness 152 Selliy bord exercise, Kids dance Exercise/Fitness 153 Senior exercise, Kids dance Exercise/Fitness 154 Self ofense for vome baby classes, yoga for kids Exercise/Fitness 154 Self ofense for vome baby classes, yoga for kids Exercise/Fitness 155 Selliy Darce & zumba 6-7pm Salt Creek or Montevalle Exercise/Fitness 156 Hip hop dance, social dance, family weight lifting or fitness classe, work more campouts, more baby classes, yoga for kids More pouth sports classes, family weight lifting or fitness classe, work m			
### ### ##############################			
405 meditation 83 Micro-business, startup courses Monday through Friday homeschool enrichment classes during the day 17 More classes about culture 18 Nutrition 19 Nutritional classes Enrichment 19 Pet dog obediance 248 Self defense for kids Enrichment 249 Self defense for women of all ages Tech class to teach little ones how to use computers or classes that focus on STEM system 250 Family weekend activities 161 more family events 161 more family events More youth sports classes, family weight lifting or fitness classe, wore and gunnastic options for girls ages 3 and up. more sports for kids ages 3-5, more special interest classes for adults, and more hiking trails, more family events 426 more family camp out opportunities 247 more movie in the parks 151 Yoga, free personal defense 158 Hip hop dance, social dance, physical fitness 159 I Cardiovascular, swimming (like Southwestern College) © Exercise/Fitness 150 Exercise/Fitness 151 Exercise/Fitness 152 Exercise/Fitness 153 Boys dance, inija warrior training (obstacles, fitness, skill) Exercise/Fitness 159 Belly Dance & zumba 6-7pm Salt Creek or Montevalle Exercise/Fitness More youth sports classes, family weight lifting or fitness classe, exercise/Fitness More youth sports classes, family weight lifting or fitness classe, exercise/Fitness 151 Yoga, free personal defense Exercise/Fitness 152 Events Exercise/Fitness Exercise/Fitness Bercise/Fitness Exercise/Fitness Abore youth sports classes, family weight lifting or fitness classe, exercise/Fitness More gouth sports classes, family weight lifting or fitness classe, exercise/Fitness More fitness group i.e. A walking club, weekly Aqua aerobic Avi instructor at the community pools, more enclosed dog parks. Nore for more dance, sport, yoga classes for our large and growing Exercise/Fitness			
## Base			
Monday through Friday homeschool enrichment classes during the 238 day			
238 day Enrichment 17 More classes about culture Enrichment 13 Nutrition 40 Nutritional classes Enrichment 40 Nutritional classes Enrichment 178 Pet dog obediance Enrichment 248 Self defense for kids Enrichment 34 self defense for women of all ages Enrichment Tech class to teach little ones how to use computers or classes that 87 focus on STEM system Enrichment 220 Family weekend activities Events 161 more family events Events 358 more campouts, more baby classes, yoga for kids Events More youth sports classes, family weight lifting or fitness classe, more dance and gymnastic options for girls ages 3 and up. more sports for kids ages 3-5, more special interest classes for adults, 431 more hiking trails, more family events 426 more family camp out opportunities Events 427 more movie in the parks 428 Events 151 Yoga, free personal defense 58 Hip hop dance, social dance, physical fitness 91 Cardiovascular, swimming (like Southwestern College) Exercise/Fitness therapuetic yoga, more dance classes, cooking classes and 299 etiquette 88 Senior exercise, Kids dance 299 stiquette 89 Senior exercise, Kids dance Stercise/Fitness 200 Zumba and Hula (one for adults and one for kids) Exercise/Fitness 201 Zumba and Hula (one for adults and one for kids) Exercise/Fitness 202 Zumba and Hula (one for adults and one for kids) Exercise/Fitness 303 Zumba and Hula (one for adults and one for kids) Exercise/Fitness 304 Exercise/Fitness 305 More youth sports classes, family weight lifting or fitness classe, More youth sports classes, family weight lifting or fitness classe, More youth sports classes for young adults (18-30) Exercise/Fitness 404 Yoga and Judo classes for young adults (18-30) Exercise/Fitness 405 Rercise/Fitness 406 Por more dance, sport, yoga classes for our large and growing 407 Exercise/Fitness 408 For more dance, sport, yoga classes for our large and growing 408 Exercise/Fitness	83		Enrichment
17 More classes about culture 13 Nutrition 140 Nutrition 178 Pet dog obediance 248 Self defense for kids 349 Enrichment 248 Self defense for women of all ages Tech class to teach little ones how to use computers or classes that 87 focus on STEM system 220 Family weekend activities 161 more family events 358 more campouts, more baby classes, yoga for kids More youth sports classes, family weight lifting or fitness classe, 224 more movie night or family events 426 more family camp out opportunities 427 more movie in the parks 428 Events 247 more movie in the parks 58 Hip hop dance, social dance, physical fitness 58 Hip hop dance, social dance, physical fitness 59 Cardiovascular, swimming (like Southwestern College) 19 Exercise/Fitness 19 Senior exercise, Kids dance 299 etiquette 98 Senior exercise, Kids dance 299 etiquette 98 Senior exercise, Kids dance 299 etiquette 358 more campouts, more baby classes, cooking classes and 299 etiquette 509 Senior exercise, Kids dance 510 Exercise/Fitness 511 Byos dance, ninja warrior training (obstacles, fitness, skill) 512 Exercise/Fitness 513 More youth sports classes, family weight lifting or fitness classe, 200 Zumba and Hula (one for adults and one for kids) 358 more campouts, more baby classes, yoga for kids 559 Belly Dance & zumba 6-7pm Salt Creek or Montevalle 550 Belly Dance & zumba 6-7pm Salt Creek or Montevalle 550 Selly Dance & zumba 6-7pm Salt Creek or Montevalle 551 Selly Dance & zumba 6-7pm Salt Creek or Montevalle 552 Selly Dance & zumba 6-7pm Salt Creek or Montevalle 553 More or more movin eight or family activities 554 More youth sports classes, family weight lifting or fitness classe, 655 More movie night or family activities 655 More or movie night or family activities 656 More or movie night or family activities 657 More fitness group i.e. A walking club, weekly Aqua aerobic 657 More fitness group i.e. A walking club, weekly Aqua aerobic 658 More for more dance, sport, yoga classes for our large and growing			
13 Nutrition 40 Nutritional classes 178 Pet dog obediance 248 Self defense for kids Enrichment 248 Self defense for kids Enrichment 356 Fech class to teach little ones how to use computers or classes that focus on STEM system Enrichment 220 Family weekend activities 161 more family events More youth sports classes, family weight lifting or fitness classe, more movie night or family activities Events More family events More family events More family experts 162 more family experts More movie night or family activities Events 163 more family experts Events			
Nutritional classes			
178 Pet dog obediance 248 Self defense for kids 434 Self defense for women of all ages Tech class to teach little ones how to use computers or classes that focus on STEM system 220 Family weekend activities 161 more family events Sas more campouts, more baby classes, yoga for kids More youth sports classes, family weight lifting or fitness classe, wore more movie night or family activities more dance and gymnastic options for girls ages 3 and up. more sports for kids ages 3-5, more special interest classes for adults, more family camp out opportunities 426 more family camp out opportunities 427 more movie in the parks 151 Yoga, free personal defense 58 Hip hop dance, social dance, physical fitness 151 Yoga, free personal defense Cardiovascular, swimming (like Southwestern College) therapuetic yoga, more dance classes, cooking classes and etiquette 299 etiquette Senior exercise, Kids dance 298 Senior exercise, Kids dance 320 Zumba and Hula (one for adults and one for kids) 255 Belly Dance & zumba 6-7pm Salt Creek or Montevalle Exercise/Fitness 184 Boys dance, ninja warrior training (obstacles, fitness, skill) More youth sports classes, family weight lifting or fitness classe, more campouts, more baby classes, yoga for kids More or sumple fitness More fitness group i.e. A walking club, weekly Aqua aerobic instructor at the community pools, more enclosed dog parks. Percise/Fitness Enrichment Enri			Enrichment
248 Self defense for kids 434 self defense for women of all ages Tech class to teach little ones how to use computers or classes that focus on STEM system 220 Family weekend activities 161 more family events 358 more campouts, more baby classes, yoga for kids More youth sports classes, family weight lifting or fitness classe, more dance and gymnastic options for girls ages 3 and up. more sports for kids ages 3-5, more special interest classes for adults, more hiking trails, more family events 426 more family camp out opportunities 247 more movie in the parks 151 Yoga, free personal defense 58 Hip hop dance, social dance, physical fitness 158 Hip hop dance, social dance, physical fitness 159 Cardiovascular, swimming (like Southwestern College) ⊕ Exercise/Fitness 150 Senior exercise, Kids dance 299 senior exercise, Kids dance 200 Zumba and Hula (one for adults and one for kids) 210 Zumba and Hula (one for adults and one for kids) 211 Boys dance, ninja warrior training (obstacles, fitness, skill) 212 Exercise/Fitness 213 Belly Dance & zumba 6-7pm Salt Creek or Montevalle 214 Boys dance, ninja warrior training (obstacles, fitness, skill) 215 Belly Dance & zumba 6-7pm Salt Creek or Montevalle 226 Exercise/Fitness 227 More movie night or family activities More youth sports classes, family weight lifting or fitness classe, more campouts, more baby classes, yoga for kids More youth sports classes, family weight lifting or fitness classe, more movie night or family activities 228 More fitness group i.e. A walking club, weekly Aqua aerobic instructor at the community pools, more enclosed dog parks. 249 Population 240 Population Exercise/Fitness			
### Tech class to teach little ones how to use computers or classes that ### Tech class to teach little ones how to use computers or classes that ### Tech class to teach little ones how to use computers or classes that ### Tech class to teach little ones how to use computers or classes that ### Tech class to teach little ones how to use computers or classes that ### Tech class to teach little ones how to use computers or classes that ### Tech class to teach little ones how to use computers or classes that ### Tech class to teach little ones how to use computers or classes that ### ### ### Tech classes for substance in the parks ### Tech class to teach little ones how to use computers or classes that ### Tech class to teach little ones how to use computers or classes, the parks ### Tech class to use computers in the parks ### Tech class to use classes, the park in the parks ### Tech class to use classes for adults, more family events ### Tech classes for adults, more family events ### Events ### Tech classes for adults, more family events ### Events ### Tech classes for adults, more family events ### Even			
Tech class to teach little ones how to use computers or classes that focus on STEM system 220 Family weekend activities 161 more family events 358 more campouts, more baby classes, yoga for kids Events More youth sports classes, family weight lifting or fitness classe, 224 more movie night or family activities more dance and gymnastic options for girls ages 3 and up. more sports for kids ages 3-5, more special interest classes for adults, 431 more hiking trails, more family events Events 426 more family camp out opportunities Events 247 more movie in the parks Events 151 Yoga, free personal defense Savercise/Fitness 58 Hip hop dance, social dance, physical fitness 91 Cardiovascular, swimming (like Southwestern College) Exercise/Fitness 429 etiquette Exercise/Fitness 320 Zumba and Hula (one for adults and one for kids) Exercise/Fitness 255 Belly Dance & zumba 6-7pm Salt Creek or Montevalle Exercise/Fitness 184 Boys dance, ninja warrior training (obstacles, fitness, skill) More youth sports classes, family weight lifting or fitness classe, more campouts, more baby classes, yoga for kids More youth sports classes, family weight lifting or fitness classe, more movie night or family activities More fitness group i.e. A walking club, weekly Aqua aerobic instructor at the community pools, more enclosed dog parks. Recreise/Fitness Events Events			
87 focus on STEM system 220 Family weekend activities 161 more family events 358 more campouts, more baby classes, yoga for kids Wore youth sports classes, family weight lifting or fitness classe, 224 more movie night or family activities more dance and gymnastic options for girls ages 3 and up. more sports for kids ages 3-5, more special interest classes for adults, 431 more hiking trails, more family events 426 more family camp out opportunities 247 more movie in the parks 58 Hip hop dance, social dance, physical fitness 58 Hip hop dance, social dance, physical fitness 91 Cardiovascular, swimming (like Southwestern College) therapuetic yoga, more dance classes, cooking classes and 299 etiquette 299 etiquette 8 Senior exercise, Kids dance 320 Zumba and Hula (one for adults and one for kids) 255 Belly Dance & zumba 6-7pm Salt Creek or Montevalle Exercise/Fitness 184 Boys dance, ninja warrior training (obstacles, fitness, skill) 358 more campouts, more baby classes, yoga for kids More youth sports classes, family weight lifting or fitness classe, 224 more movie night or family activities More youth sports classes, family weight lifting or fitness classe, need for more dance, sport, yoga classes for our large and growing 141 population Events	434		Enrichment
220 Family weekend activities 161 more family events 258 more campouts, more baby classes, yoga for kids More youth sports classes, family weight lifting or fitness classe, 224 more movie night or family activities more dance and gymnastic options for girls ages 3 and up. more sports for kids ages 3-5, more special interest classes for adults, 431 more hiking trails, more family events 426 more family camp out opportunities 247 more movie in the parks 151 Yoga, free personal defense 58 Hip hop dance, social dance, physical fitness 91 Cardiovascular, swimming (like Southwestern College) therapuetic yoga, more dance classes, cooking classes and 299 etiquette 98 Senior exercise, Kids dance 320 Zumba and Hula (one for adults and one for kids) 255 Belly Dance & zumba 6-7pm Salt Creek or Montevalle Exercise/Fitness 184 Boys dance, ninja warrior training (obstacles, fitness, skill) 358 more campouts, more baby classes, yoga for kids More youth sports classes, family weight lifting or fitness classe, more movie night or family activities More youth sports classes, family weight lifting or fitness classe, more movie night or family activities More fitness group i.e. A walking club, weekly Aqua aerobic instructor at the community pools, more enclosed dog parks. need for more dance, sport, yoga classes for our large and growing population Events Event			
more family events 358 more campouts, more baby classes, yoga for kids More youth sports classes, family weight lifting or fitness classe, more movie night or family activities events Events Events Events Events more dance and gymnastic options for girls ages 3 and up. more sports for kids ages 3-5, more special interest classes for adults, more hiking trails, more family events Events Events Events 151 Yoga, free personal defense Exercise/Fitness Hip hop dance, social dance, physical fitness Cardiovascular, swimming (like Southwestern College) Exercise/Fitness 152 Exercise/Fitness Belly Dance & zumba deforaed lite and one for kids) Exercise/Fitness 255 Belly Dance & zumba 6-7pm Salt Creek or Montevalle Exercise/Fitness Boys dance, ninja warrior training (obstacles, fitness, skill) Exercise/Fitness More youth sports classes, for young adults (18-30) More fitness group i.e. A walking club, weekly Aqua aerobic instructor at the community pools, more enclosed dog parks. need for more dance, sport, yoga classes for our large and growing population Exercise/Fitness Exercise/Fitness Events Events Events Events Events Events Exercise/Fitness			
More youth sports classes, family weight lifting or fitness classe, more movie night or family activities more dance and gymnastic options for girls ages 3 and up. more sports for kids ages 3-5, more special interest classes for adults, more hiking trails, more family events 426 more family camp out opportunities Events 247 more movie in the parks Events 151 Yoga, free personal defense Exercise/Fitness 58 Hip hop dance, social dance, physical fitness Cardiovascular, swimming (like Southwestern College) ⊕ Exercise/Fitness therapuetic yoga, more dance classes, cooking classes and etiquette 299 etiquette Senior exercise, Kids dance 220 Zumba and Hula (one for adults and one for kids) Exercise/Fitness 230 Zumba and Hula (one for adults and one for kids) Exercise/Fitness 184 Boys dance, ninja warrior training (obstacles, fitness, skill) Boys dance, ninja warrior training (obstacles, fitness, skill) More youth sports classes, family weight lifting or fitness classe, more campouts, more baby classes, yoga for kids Yoga and Judo classes for young adults (18-30) More fitness group i.e. A walking club, weekly Aqua aerobic 347 instructor at the community pools, more enclosed dog parks. need for more dance, sport, yoga classes for our large and growing population Events Events Events Events Eventse/Fitness Exercise/Fitness			
More youth sports classes, family weight lifting or fitness classe, more movie night or family activities more dance and gymnastic options for girls ages 3 and up. more sports for kids ages 3-5, more special interest classes for adults, more hiking trails, more family events ###		,	
more movie night or family activities more dance and gymnastic options for girls ages 3 and up. more sports for kids ages 3-5, more special interest classes for adults, more hiking trails, more family events 426 more family camp out opportunities Events 247 more movie in the parks Events 151 Yoga, free personal defense SHip hop dance, social dance, physical fitness Exercise/Fitness Hip hop dance, social dance, physical fitness Cardiovascular, swimming (like Southwestern College) Exercise/Fitness therapuetic yoga, more dance classes, cooking classes and etiquette Exercise/Fitness 98 Senior exercise, Kids dance Exercise/Fitness 229 Exercise/Fitness Belly Dance & zumba 6-7pm Salt Creek or Montevalle Exercise/Fitness 184 Boys dance, ninja warrior training (obstacles, fitness, skill) More youth sports classes, family weight lifting or fitness classe, more movie night or family activities More fitness group i.e. A walking club, weekly Aqua aerobic instructor at the community pools, more enclosed dog parks. need for more dance, sport, yoga classes for our large and growing population Events Events Events Events Events Exercise/Fitness	358		Events
more dance and gymnastic options for girls ages 3 and up. more sports for kids ages 3-5, more special interest classes for adults, 431 more hiking trails, more family events 426 more family camp out opportunities 247 more movie in the parks Events 151 Yoga, free personal defense SHip hop dance, social dance, physical fitness 91 Cardiovascular, swimming (like Southwestern College) therapuetic yoga, more dance classes, cooking classes and etiquette Exercise/Fitness 98 Senior exercise, Kids dance 299 etiquette Exercise/Fitness 320 Zumba and Hula (one for adults and one for kids) Exercise/Fitness 255 Belly Dance & zumba 6-7pm Salt Creek or Montevalle Exercise/Fitness 184 Boys dance, ninja warrior training (obstacles, fitness, skill) Exercise/Fitness More campouts, more baby classes, yoga for kids More youth sports classes, family weight lifting or fitness classe, more movie night or family activities 404 Yoga and Judo classes for young adults (18-30) More fitness group i.e. A walking club, weekly Aqua aerobic instructor at the community pools, more enclosed dog parks. need for more dance, sport, yoga classes for our large and growing population Events Events Events Events Events Eventse/Fitness Exercise/Fitness			
sports for kids ages 3-5, more special interest classes for adults, more hiking trails, more family events 426 more family camp out opportunities Events 247 more movie in the parks Events 151 Yoga, free personal defense Exercise/Fitness 58 Hip hop dance, social dance, physical fitness 91 Cardiovascular, swimming (like Southwestern College) Exercise/Fitness therapuetic yoga, more dance classes, cooking classes and etiquette Exercise/Fitness 98 Senior exercise, Kids dance Sexercise/Fitness 220 Zumba and Hula (one for adults and one for kids) Exercise/Fitness 255 Belly Dance & zumba 6-7pm Salt Creek or Montevalle Exercise/Fitness 184 Boys dance, ninja warrior training (obstacles, fitness, skill) Exercise/Fitness 358 more campouts, more baby classes, yoga for kids More youth sports classes, family weight lifting or fitness classe, and Yoga and Judo classes for young adults (18-30) More fitness group i.e. A walking club, weekly Aqua aerobic instructor at the community pools, more enclosed dog parks. need for more dance, sport, yoga classes for our large and growing population Exercise/Fitness	224		Events
## 431 more hiking trails, more family events ## 426 more family camp out opportunities ## Events ## 247 more movie in the parks ## Events ## Eve			
## A26 more family camp out opportunities ## A27 more movie in the parks ## B247 more movie in the parks ## B248 more movie in the parks ## B249 more movie in the parks ## B247 more movie in the parks ## B247 more movie in the parks ## B248 more personal defense ## B248			
247 more movie in the parks 151 Yoga, free personal defense 58 Hip hop dance, social dance, physical fitness 91 Cardiovascular, swimming (like Southwestern College) (a) Exercise/Fitness therapuetic yoga, more dance classes, cooking classes and etiquette 299 etiquette Exercise/Fitness 98 Senior exercise, Kids dance 320 Zumba and Hula (one for adults and one for kids) Exercise/Fitness 255 Belly Dance & zumba 6-7pm Salt Creek or Montevalle Exercise/Fitness 184 Boys dance, ninja warrior training (obstacles, fitness, skill) Exercise/Fitness 358 more campouts, more baby classes, yoga for kids More youth sports classes, family weight lifting or fitness classe, more movie night or family activities Exercise/Fitness 404 Yoga and Judo classes for young adults (18-30) Exercise/Fitness More fitness group i.e. A walking club, weekly Aqua aerobic instructor at the community pools, more enclosed dog parks. need for more dance, sport, yoga classes for our large and growing population Exercise/Fitness			
151 Yoga, free personal defense Exercise/Fitness 58 Hip hop dance, social dance, physical fitness Exercise/Fitness 91 Cardiovascular, swimming (like Southwestern College) ⊕ Exercise/Fitness therapuetic yoga, more dance classes, cooking classes and 299 etiquette Exercise/Fitness 98 Senior exercise, Kids dance Exercise/Fitness 320 Zumba and Hula (one for adults and one for kids) Exercise/Fitness 255 Belly Dance & zumba 6-7pm Salt Creek or Montevalle Exercise/Fitness 184 Boys dance, ninja warrior training (obstacles, fitness, skill) Exercise/Fitness 358 more campouts, more baby classes, yoga for kids Exercise/Fitness More youth sports classes, family weight lifting or fitness classe, 224 more movie night or family activities Exercise/Fitness 404 Yoga and Judo classes for young adults (18-30) Exercise/Fitness More fitness group i.e. A walking club, weekly Aqua aerobic instructor at the community pools, more enclosed dog parks. need for more dance, sport, yoga classes for our large and growing population Exercise/Fitness			
58 Hip hop dance, social dance, physical fitness 91 Cardiovascular, swimming (like Southwestern College) ⊕ Exercise/Fitness 10 therapuetic yoga, more dance classes, cooking classes and etiquette 98 Senior exercise, Kids dance 10 Tumba and Hula (one for adults and one for kids) 11 Exercise/Fitness 12 Exercise/Fitness 12 Exercise/Fitness 13 Exercise/Fitness 14 Boys dance, ninja warrior training (obstacles, fitness, skill) 15 Exercise/Fitness 16 Exercise/Fitness 17 Exercise/Fitness 18 Boys dance, ninja warrior training (obstacles, fitness, skill) 18 Exercise/Fitness 19 Exercise/Fitness 10 Exercise/Fitness 10 Exercise/Fitness 11 Exercise/Fitness 12 Exercise/Fitness 13 Exercise/Fitness 14 Yoga and Judo classes for young adults (18-30) 15 Exercise/Fitness 16 Exercise/Fitness 17 Exercise/Fitness 18 Exercise/Fitness 18 Exercise/Fitness 19 Exercise/Fitness 10 Exercise/Fitness 10 Exercise/Fitness 10 Exercise/Fitness 10 Exercise/Fitness 10 Exercise/Fitness 10 Exercise/Fitness 11 Exercise/Fitness 12 Exercise/Fitness 13 Exercise/Fitness 14 Population 14 Exercise/Fitness			Events
therapuetic yoga, more dance classes, cooking classes and etiquette Senior exercise, Kids dance Senior exercise, Kids dance Senior exercise, Kids dance Exercise/Fitness 255 Belly Dance & zumba 6-7pm Salt Creek or Montevalle Boys dance, ninja warrior training (obstacles, fitness, skill) Sercise/Fitness More youth sports classes, family weight lifting or fitness classe, more movie night or family activities More fitness group i.e. A walking club, weekly Aqua aerobic instructor at the community pools, more enclosed dog parks. need for more dance, sport, yoga classes for our large and growing population Exercise/Fitness			Exercise/Fitness
therapuetic yoga, more dance classes, cooking classes and 299 etiquette 8 Senior exercise, Kids dance 98 Senior exercise, Kids dance 320 Zumba and Hula (one for adults and one for kids) 255 Belly Dance & zumba 6-7pm Salt Creek or Montevalle Exercise/Fitness 184 Boys dance, ninja warrior training (obstacles, fitness, skill) Exercise/Fitness 358 more campouts, more baby classes, yoga for kids More youth sports classes, family weight lifting or fitness classe, more movie night or family activities Exercise/Fitness 404 Yoga and Judo classes for young adults (18-30) More fitness group i.e. A walking club, weekly Aqua aerobic instructor at the community pools, more enclosed dog parks. need for more dance, sport, yoga classes for our large and growing population Exercise/Fitness Exercise/Fitness			
299 etiquette Exercise/Fitness 98 Senior exercise, Kids dance Exercise/Fitness 320 Zumba and Hula (one for adults and one for kids) Exercise/Fitness 255 Belly Dance & zumba 6-7pm Salt Creek or Montevalle Exercise/Fitness 184 Boys dance, ninja warrior training (obstacles, fitness, skill) Exercise/Fitness 358 more campouts, more baby classes, yoga for kids Exercise/Fitness More youth sports classes, family weight lifting or fitness classe, more movie night or family activities Exercise/Fitness 404 Yoga and Judo classes for young adults (18-30) Exercise/Fitness More fitness group i.e. A walking club, weekly Aqua aerobic instructor at the community pools, more enclosed dog parks. need for more dance, sport, yoga classes for our large and growing population Exercise/Fitness	91		Exercise/Fitness
98 Senior exercise, Kids dance 320 Zumba and Hula (one for adults and one for kids) 255 Belly Dance & zumba 6-7pm Salt Creek or Montevalle 256 Belly Dance & zumba 6-7pm Salt Creek or Montevalle 257 Belly Dance & zumba 6-7pm Salt Creek or Montevalle 258 Belly Dance & zumba 6-7pm Salt Creek or Montevalle 259 Exercise/Fitness 250 Belly Dance & zumba 6-7pm Salt Creek or Montevalle 250 Exercise/Fitness 250 Belly Dance & zumba 6-7pm Salt Creek or Montevalle 250 Exercise/Fitness 251 Belly Dance & zumba 6-7pm Salt Creek or Montevalle 252 Exercise/Fitness 253 Belly Dance & zumba 6-7pm Salt Creek or Montevalle 254 Boys dance, ninja warrior training (obstacles, fitness, skill) 255 Exercise/Fitness 256 More youth sports classes, family weight lifting or fitness classe, 267 More movie night or family activities 258 Exercise/Fitness 259 More fitness group i.e. A walking club, weekly Aqua aerobic 269 Instructor at the community pools, more enclosed dog parks. 260 Exercise/Fitness 260 Exercise/Fitness 260 Fitness 261 Parket			
320 Zumba and Hula (one for adults and one for kids) 255 Belly Dance & zumba 6-7pm Salt Creek or Montevalle Exercise/Fitness 184 Boys dance, ninja warrior training (obstacles, fitness, skill) 358 more campouts, more baby classes, yoga for kids More youth sports classes, family weight lifting or fitness classe, more movie night or family activities Exercise/Fitness 404 Yoga and Judo classes for young adults (18-30) More fitness group i.e. A walking club, weekly Aqua aerobic instructor at the community pools, more enclosed dog parks. need for more dance, sport, yoga classes for our large and growing population Exercise/Fitness Exercise/Fitness Exercise/Fitness		·	
255 Belly Dance & zumba 6-7pm Salt Creek or Montevalle 184 Boys dance, ninja warrior training (obstacles, fitness, skill) 258 more campouts, more baby classes, yoga for kids More youth sports classes, family weight lifting or fitness classe, more movie night or family activities 224 Yoga and Judo classes for young adults (18-30) More fitness group i.e. A walking club, weekly Aqua aerobic instructor at the community pools, more enclosed dog parks. Need for more dance, sport, yoga classes for our large and growing population Exercise/Fitness Exercise/Fitness Exercise/Fitness Exercise/Fitness		·	
184 Boys dance, ninja warrior training (obstacles, fitness, skill) 358 more campouts, more baby classes, yoga for kids More youth sports classes, family weight lifting or fitness classe, more movie night or family activities 404 Yoga and Judo classes for young adults (18-30) More fitness group i.e. A walking club, weekly Aqua aerobic instructor at the community pools, more enclosed dog parks. need for more dance, sport, yoga classes for our large and growing population Exercise/Fitness Exercise/Fitness Exercise/Fitness			
358 more campouts, more baby classes, yoga for kids More youth sports classes, family weight lifting or fitness classe, more movie night or family activities Exercise/Fitness 404 Yoga and Judo classes for young adults (18-30) More fitness group i.e. A walking club, weekly Aqua aerobic instructor at the community pools, more enclosed dog parks. need for more dance, sport, yoga classes for our large and growing population Exercise/Fitness Exercise/Fitness Exercise/Fitness		,	
More youth sports classes, family weight lifting or fitness classe, more movie night or family activities 404 Yoga and Judo classes for young adults (18-30) More fitness group i.e. A walking club, weekly Aqua aerobic instructor at the community pools, more enclosed dog parks. need for more dance, sport, yoga classes for our large and growing population Exercise/Fitness Exercise/Fitness			
224 more movie night or family activities 404 Yoga and Judo classes for young adults (18-30) More fitness group i.e. A walking club, weekly Aqua aerobic 347 instructor at the community pools, more enclosed dog parks. need for more dance, sport, yoga classes for our large and growing population Exercise/Fitness Exercise/Fitness	358		Exercise/Fitness
404 Yoga and Judo classes for young adults (18-30) More fitness group i.e. A walking club, weekly Aqua aerobic 347 instructor at the community pools, more enclosed dog parks. need for more dance, sport, yoga classes for our large and growing population Exercise/Fitness Exercise/Fitness			
More fitness group i.e. A walking club, weekly Aqua aerobic 347 instructor at the community pools, more enclosed dog parks. need for more dance, sport, yoga classes for our large and growing population Exercise/Fitness			
 347 instructor at the community pools, more enclosed dog parks. need for more dance, sport, yoga classes for our large and growing population Exercise/Fitness 	404		Exercise/Fitness
need for more dance, sport, yoga classes for our large and growing population Exercise/Fitness			
141 population Exercise/Fitness	347		Exercise/Fitness
		need for more dance, sport, yoga classes for our large and growing	
284 cheer leader, boxing, girl/boy scouts, music, baseball Exercise/Fitness			
	284	cheer leader, boxing, girl/boy scouts, music, baseball	Exercise/Fitness

	Kids yoga! Girls basketball, toddler yoga, toddler soccer (only	
	offered at Heritage)	Exercise/Fitness
	Zumba, TRX, Body pump, soccer, spinning, etc.	Exercise/Fitness
	adult walking group, adult dance classes	Exercise/Fitness
	Adult pottery classes, Tai Chi	Exercise/Fitness
211	A 3/times per week yoga class at Heritage would be great!	Exercise/Fitness
	Adult yoga	Exercise/Fitness
107	boxing or kick boxing	Exercise/Fitness
	classes that would incorporate strength training for older adults,	
106	and aerobics	Exercise/Fitness
79	Continue with Gentle Yoga for seniors	Exercise/Fitness
386	Crossfit	Exercise/Fitness
228	crossfit, cardio kick boxing, more zumba, yoga	Exercise/Fitness
	Even though I am considered a senior, I would like more choices in	
163	the evening for health and fitness programs	Exercise/Fitness
355	family cross fit or station type workouts	Exercise/Fitness
	Family exercise classes, an interactive class in which parent and	
	children exercise together in order to establish healthy lifestyles.	
	Many offer a daycare choice but an opportunity as a working mom	
	to spend time with children while also achieving a healthy weight.	
	Nutrition/cooking family classes, a class where people bring in their	
	ingredients from home and learn how to make healthy eating	
	habits. Family then gets to enjoy dinner together after prepping	
68	together.	Exercise/Fitness
	Free yoga	Exercise/Fitness
	gym weights	Exercise/Fitness
149	Hiking	Exercise/Fitness
170	Hiking classes and tours of the areas.	Exercise/Fitness
	Hiking! Open up St. Miguel Mountain Again, make it an official trail,	
	encourage more of that kind of outdoor activities that can be done,	
	for free, as a family, (specially, does of us who we are low income	
	and have a big family) to be fit, to know more about nature, to	
	admire nature, etc I know it can be done in many other places, but if	
	you are low income and you have this beautiful mountains in your	
380	city, it would be great to do it here!! :)	Exercise/Fitness
27	I would attend zumba	Exercise/Fitness
52	Kickboxing	Exercise/Fitness
	low impact exercise classes	Exercise/Fitness
	More evening yoga classes	Exercise/Fitness
	More open gym dates for open gym volleyball at more locations	Exercise/Fitness
442	more trails and walking training	Exercise/Fitness
	More yoga	Exercise/Fitness
433	more yoga	Exercise/Fitness
	outdoor yoga	Exercise/Fitness
	Pilates	Exercise/Fitness
	Pilates,	Exercise/Fitness
	Pilates/Yoga	Exercise/Fitness
214	Self Defense classes	Exercise/Fitness
438	senior exercise	Exercise/Fitness
438 343	senior exercise Senior weight training Tai chi	Exercise/Fitness Exercise/Fitness Exercise/Fitness

0.5	TT 1 1 1	Ie
	Tai chi	Exercise/Fitness
	Tai-Chi classes, Yoga, Strength building classes	Exercise/Fitness
	weight lifting	Exercise/Fitness
	womens weight class	Exercise/Fitness
3	Yoga	Exercise/Fitness
	Yoga	Exercise/Fitness
167	Yoga	Exercise/Fitness
217	Yoga	Exercise/Fitness
338	yoga	Exercise/Fitness
363	Yoga	Exercise/Fitness
	Yoga	Exercise/Fitness
245	Yoga class on saturdays	Exercise/Fitness
334	YOGA CLASSES	Exercise/Fitness
	Yoga en español	Exercise/Fitness
	yoga for old stiff guys	Exercise/Fitness
	Yoga kits.	Exercise/Fitness
	Yoga or Exercise	Exercise/Fitness
	Yoga or spin classes	Exercise/Fitness
	yoga, exercise classes, pilates and weight training (not weight	
327	lifting)	Exercise/Fitness
	Yoga, pilates	Exercise/Fitness
	Zumba	Exercise/Fitness
	zumba for children	Exercise/Fitness
	Zumba for kids	Exercise/Fitness
_	Zumba for kids or yoga	Exercise/Fitness
	Zumba gold, cardio classes	Exercise/Fitness
	Zumba in the mornings for Moms that don't work.	Exercise/Fitness
	zumba, tai chi	Exercise/Fitness
	Talleres de Clases de Ingles	Language
	teaching beginning & intermediate spanish for adults	Language
	Spanish classes, painting/drawing/piano/	Language
	music lessons, sign language lessons, foosball lessons	Language
	Yes. Real life martial arts classes. The real deal. They run over	99-
	\$120.00 a month at most small businesses. Also, MUSIC classes,	
122	children's language classes	Language
	After school spanish classes for children	Language
	American Sign Language - not Baby Sign, for older children and	
374	adults	Language
	English classes and citizenship classes	Language
	ESL classes	Language
	foreign language Chinese etc	Language
	Foreign languages (for a fee if required)	Language
	I would like spanish classes for pre-k thru adult	Language
	Korean language class	Language
	Language arts	Language
	Language classes like Arabic	Language
390	Language classes like Alabic Language classes like Italian, French, Mandarin for preschoolers to	Language
400	adults	l anguage
400	addito	Language

100	Language places like Helian	II
	Language classes, like Italian.	Language
	More classes taught in Spanish for children would be amazing.	Language
	Spanish classes	Language
	Spanish classes for Adults & Advanced Conversation classes	Language
	Yoga and Judo classes for young adults (18-30)	Martial Arts
	Yes. Real life martial arts classes. The real deal. They run over	
	\$120.00 a month at most small businesses. Also, MUSIC classes,	l
	children's language classes	Martial Arts
	Capoeira, flamenco dance, more levels of gymnastics.	Martial Arts
	Judo, tennis leagues, chess clubs	Martial Arts
	Jiu jitsu	Martial Arts
	Jiu jitsui - all levels	Martial Arts
	Jui Jit Su	Martial Arts
	karate, tae kwon do	Martial Arts
	Martial arts for preschool and toddler	Martial Arts
	Years ago, I took Judo at a rec center near L I think - I would like to	
	see Aikido.	Martial Arts
403	All day camps at all family for working parents for all breaks	Other
	dodgeball for kids, more cooking classes at all levels, more kids'	
298	music classes, community woodworking workshop, diving for kids	Music
	Mind Storm Robotics, sewing, cooking, Coding, and music classes	Music
	Spanish classes, painting/drawing/piano/	Music
	more music and art classes for kids under age 7	Music
	music,and more art for 6-8 yrs. range	Music
225	music lessons, sign language lessons, foosball lessons	Music
	Yes. Real life martial arts classes. The real deal. They run over	
	\$120.00 a month at most small businesses. Also, MUSIC classes,	
	children's language classes	Music
	basketball,guitarra,gymnasia olimpica	Music
424	Cooking, more music	Music
	guitar	Music
	Guitar for kids	Music
169	More Music classes	Music
	More music instrument classes	Music
	more options for music lessons	Music
	More variety of music instrument classes	Music
	Music	Music
	music	Music
	Music	Music
	music class	Music
	Music classes	Music
	music classes like piano, violin, guitar, wind instruments, etc	Music
	Music classes, teaching instrumental stuff	Music
	musical instruments, choir	Music
	Voice lessons	Music
	No	NA
127		NA
	All activities offered by Chula Vista Recreation are Perfect	NA
55	Covered	NA
55 50		

100	,	1
162		NA
306		NA
	No	NA
	No	NA
	No	NA
34	No	NA
44	No	NA
57	No	NA
	No	NA
126		NA
140		NA
168		NA
171		NA
241		NA
243		NA
270		
		NA NA
296		NA
301		NA
309		NA
311		NA
336		NA
357		NA
392		NA
396		NA
420		NA
437		NA
	No, the variety there is already is quite good.	NA
	No.	NA
43	None	NA
45	None	NA
49	None	NA
51	None	NA
199	none	NA
226	none	NA
267	none	NA
	none really	NA
	Not at this time	NA
	not now	NA
	Not that I can think of	NA
	Not that I can think of at the moment	NA
393		NA
	You keep a nice schedule	NA
 	Tap dancing, archery - these activities are only offered at a far	177
32	location.	Other
	music lessons, sign language lessons, foosball lessons	Other
	swimming east of 805, ice rink	Other
	, , , , , , , , , , , , , , , , , , ,	-
192	Water polo classes/ league for adults, organized geocaching events	Other
	More fitness group i.e. A walking club, weekly Aqua aerobic	
	instructor at the community pools, more enclosed dog parks.	Other
	mental at the definition, poole, more enclosed dog parter	J 101

284	cheer leader, boxing, girl/boy scouts, music, baseball	Other
	Judo, tennis leagues, chess clubs	Other
 	More adult hobby activities. Wood working, knitting/ crocheting,	
222	sewing, scrap booking	Other
	Any positive activities for teens, children and families at low to no	Ottici
104	cost	Other
	before/after school care	Other
	Camping in park, fireworks	Other
	Canasta-rummy	Other
	Chess	Other
123	Classes available for families or wider age range so that siblings	Ottici
265	can attend together.	Other
	Classes that are free or charged a nominal fee (under \$5)	Other
	Competitive Events with other Centers	Other
	Day trips	Other
	Gardening related activities	Other
	Gif you do some sort of advertisement would be nice.	Other
	Gigong	Other
130	Greater selection for 5-7 year olds. We are limited due to many	Ou ioi
125	classes requiring the children to be age 7 up	Other
	Help with homework	Other
	Mas Clases gratis	Other
	More activities and hours for kids and teens after school	
		Other Other
	More activities for seniors	
128	more activities for teens	Other
	More age specific. 7 yr olds shouldn't be with high school students and older	Other
		Other
293	More Friday classes	Other
150	more mountain bike trails, walk paths dedicated to pedestrian away	Othor
159	from road/bike lane traffic	Other
140	More option in the 91910 area for toddlers and kids. Everything	Out
	seems to be gearedtowards East Chula Vista	Other
332	More programs after 5:00 and on weekends	Other
	More Saturday classes	Other
	More TR	Other
	more weekend activies for young adults	Other
	Morning classes, classes for ages 13+ Nature exploring, gardening	Other Other
	, , ,	
388	parent homework help	Other
	Dragrama to boly home hound conjure. The rea department people of	
240	Programs to help home bound seniors. The rec department needs a specific element for seniors so their needs are better met	Othor
	Same lower fee	Other
		Other
	second recess after school program at more locations	Other
	Senior at the veterans park	Other
	Senior Citizen activities on the east side	Other
	Senior programs	Other
	Tutorias para jovenes de High school	Other
L 116	Tutoring	Other

	Managiain at a dia a 1500 alaas. Thans were substituted as a substituted	
	We participated in a LEGO class. There were only TWO people	
	enrolled in the class. The instructor was more interested in	
	gossiping with me than leading the class. The was ZERO	
	organization; no plans; no direction. THREE occasions the	
	instructor (at Carmel Wilson's instruction) left me alone with my	
	family member and the other student without any other supervision!!	
	weekend classes for working parents	Other
38	Wine and cheese social	Other
	would like better hours available to use salt creek exercise	
289	equipment	Other
	Yes, classes scheduled around people who work fulltime and an	
	assortment of classes. Most are during the day and do not work for	
341	people who are employed.	Other
	Yes. Can you please advocate for an additional YMCA on West	
321	Chula Vista?	Other
	Drama / Acting	Creative Arts
91	Cardiovascular, swimming (like Southwestern College) 🖨	Pool/Aquatic Activities
	dodgeball for kids, more cooking classes at all levels, more kids'	
298	music classes, community woodworking workshop, diving for kids	Pool/Aquatic Activities
	Children's classes in early afternoon. Gymnastics, swim, dance,	·
266	sports. Before dinner time.	Pool/Aquatic Activities
	swimming east of 805, ice rink	Pool/Aquatic Activities
	,	4
192	Water polo classes/ league for adults, organized geocaching events	Pool/Aquatic Activities
	More fitness group i.e. A walking club, weekly Aqua aerobic	4
347	instructor at the community pools, more enclosed dog parks.	Pool/Aquatic Activities
	Daycare, preschool with longer hours. Full time and swim class all	4
37	years	Pool/Aquatic Activities
	badminton, recreation swim hours during unseasonable heat	Pool/Aquatic Activities
	3	
	Lacrosse, volleyball, and soccer camps for teens during school	
	breaks. Swim classes are outstanding but more open recreational	
	swim hours are needed on the weekends. All girl soccer, volleyball,	
123	and basketball camps for ages 7-10 during school breaks.	Pool/Aquatic Activities
	Soccer for toddlers, swimming for toddlers	Pool/Aquatic Activities
	year round youth basketball, more public swimming pools on the	. 50,, 194410 / 1011/11100
318	eastside of chula vista	Pool/Aquatic Activities
	Water aerobics, badminton	Pool/Aquatic Activities
	a strictly swim team	Pool/Aquatic Activities
	Arthritis swim	Pool/Aquatic Activities
2/3	HAVE Parkway pool open year round- for recreational swim or	i ooii/iqualio /iclivilies
114	classes	Pool/Aquatic Activities
	kayak, paddle board	Pool/Aquatic Activities
413	kayak, paddie boaid	Pool/Aquatic Activities
227	lap and rec swim on weekends expecially during this hot weather	Pool/Aquatic Activities
	More family recreation swim times please!	Pool/Aquatic Activities
	More lap swimming	Pool/Aquatic Activities Pool/Aquatic Activities
		Pool/Aquatic Activities Pool/Aquatic Activities
	More open swim times, it's too limited now	
	MORE POOL TIME	Pool/Aquatic Activities
1 3/2	More swimming lessons	Pool/Aquatic Activities

450	and a substantial and a substa	D 1/A .: A .: :::
	more swimming pool or lap pool options	Pool/Aquatic Activities
	Open the pool to public for free swim	Pool/Aquatic Activities
	Pool activities on the EAST side	Pool/Aquatic Activities
	Pool on the east side	Pool/Aquatic Activities
	Swim classes on the eastern side of Chula Vista	Pool/Aquatic Activities
	Swimming	Pool/Aquatic Activities
	Swimming	Pool/Aquatic Activities
	Swimming pool in east Chula Vista	Pool/Aquatic Activities
	team paddling or solo paddling	Pool/Aquatic Activities
	Water polo	Pool/Aquatic Activities
358	more campouts, more baby classes, yoga for kids	Preschool/Baby
	Daycare, preschool with longer hours. Full time and swim class all	D 1 1/D 1
	years	Preschool/Baby
	Classes for kids under elementary school age	Preschool/Baby
	I would love to see more infant based classes/activities	Preschool/Baby
	more activities related to infants and for infants	Preschool/Baby
328	More classes for 4 and 5 year olds	Preschool/Baby
	More classes for toddlers and preschool aged and more hours per	
	class. Classes in the afternoon after school an d3:00 pm for	
	toddlers.	Preschool/Baby
	more classes in the morning hours for toddlers/preschoolers	Preschool/Baby
	More programs for toddlers and preschoolers	Preschool/Baby
252	More toddler activities	Preschool/Baby
	A. 16	
	No specific activities but more toddler programs during the weekend	
	Pouty trying for tots	Preschool/Baby
36	Some classes for toddlers, like sports, reading, etc.	Preschool/Baby
205	tiny tots on the weekend for parents that work and can't drop and	D 1 1/D 1
	pick up their kids	Preschool/Baby
	tumbling for preschool age children	Preschool/Baby
	Tumbling for toddlers	Preschool/Baby
	Baby/toddler classes	Preschool/Baby
	Senior programs	Other
109	activities for senior health	Other
7.0	More programs specific to needs of seniors in terms of health and	On a sint Nine da
	fitness	Special Needs
	Special needs	Special Needs
	Accessible assisted gym for the disabled	Special Needs
	Classes after 5:00 p.m. for developmentally disabled. more choices for adaptive/mild special needs	Special Needs
	·	Special Needs
	more classes for kids with disabilities More events for young people (20's \$ 20's) with special people	Special Needs
	More events for young people (20's & 30's) with special needs more for young adults with autism	Special Needs
	More opportunities for the special needs community	Special Needs
		Special Needs
	social skills recreation classes for disabled adults	Special Needs
254	sports activities for preschoolers with special needs more	Chariel Manda
	specifically autism	Special Needs
308	Basketball, football, dance	Sports
	deducted for tide many applicant described by the control of the c	
	dodgeball for kids, more cooking classes at all levels, more kids'	0
	music classes, community woodworking workshop, diving for kids	Sports
353	Kids volleyball, cheerleading, painting	Sports

	Children's classes in early ofternoon Cymnestics avim dense	T T
200	Children's classes in early afternoon. Gymnastics, swim, dance,	Cranto
	sports. Before dinner time.	Sports
	Bowling, reading programs	Sports
150	Sports, self defense, adult sports	Sports
004	More youth sports classes, family weight lifting or fitness classe,	
	more movie night or family activities	Sports
	basketball,guitarra,gymnasia olimpica	Sports
194	badminton, recreation swim hours during unseasonable heat	Sports
	Lacrosse, volleyball, and soccer camps for teens during school	
	breaks. Swim classes are outstanding but more open recreational	
	swim hours are needed on the weekends. All girl soccer, volleyball,	
122	and basketball camps for ages 7-10 during school breaks.	Sports
	, , ,	Sports
406	Soccer for toddlers, swimming for toddlers year round youth basketball, more public swimming pools on the	Sports
210		Charta
318	eastside of chula vista more dance and gymnastic options for girls ages 3 and up. more	Sports
	er · · · · · · · · · · · · · · · · · · ·	
404	sports for kids ages 3-5, more special interest classes for adults,	Cranto
431	more hiking trails, more family events	Sports
141	need for more dance, sport, yoga classes for our large and growing	Charta
141	population	Sports
101	Danza Aztasa Florarias Adult Coftball Vallavball @ Lama Varda	Charta
	Danza- Azteca, Flororico Adult- Softball, Volleyball @ Loma Verde Capoeira, flamenco dance, more levels of gymnastics.	
	cheer leader, boxing, girl/boy scouts, music, baseball	Sports
204	Kids yoga! Girls basketball, toddler yoga, toddler soccer (only	Sports
242	offered at Heritage)	Sports
	Zumba, TRX, Body pump, soccer, spinning, etc.	Sports
	Judo, tennis leagues, chess clubs	Sports
	Water aerobics, badminton	Sports
	2nd Recess Running At Rohr Park	Sports
	Activities/sports for girls other than ballet.	Sports
	Adult/ Youth Indoor Soccer @Salt Creek	Sports
	Albion Soccer Club Camps	Sports
	Archery	Sports
	badminton	Sports
	Badminton	Sports
	Badminton	Sports
	Badminton Sports its a sport for all ages.	Sports
	Baseball/ Soccer Teams	Sports
	basketball	Sports
	Children's gymnastics class at ctr by my house	Sports
	deportes para niños especiales	Sports
	evening gymnastics for school aged children	Sports
	Fall, winter, & summer youth volleyball leagues	Sports
	Flag football for kids ages 5-12	Sports
	Flag Football, Indoor Volleyball	Sports
	Football	Sports
	Gimnasia	Sports
	Golf	Sports

_		
	Golf - I think having affordable golf classes that all families have	
	access to would be great. I can't get my child involved because of	
	the costs for lessons.	Sports
	Golf Instruction	Sports
	Gymnastic classes	Sports
	Gymnastics	Sports
	Gymnastics for 12 years old	Sports
	Gymnastics at the Heritage Park	Sports
	Gymnastics for 9 year old boys and girls	Sports
	Gymnastics for older kids	Sports
113	Half or full marathons	Sports
	I would love it if Gymnastics for Preschoolers was offered during	
	the weekend.	Sports
	Indoor soccer	Sports
	Indoor soccer and/or futsal	Sports
	Indoor soccer at Salt Creek Rec	Sports
	Indoor soccer field	Sports
	Indoor soccer league for adults.	Sports
281	Lacrosse	Sports
	Lawn Bowling, Pickleball, Bocce Ball, Day Trips, Concerts. What's	
	to explain?	Sports
	More badminton and volleyball	Sports
	more sessions of Volleyball for youth	Sports
11	More sport programs during summer	Sports
	New Update Sports Competition for Teens!! such Xgames types.	
	There are a lot of teenager in my neighborhood and do not like the	
	traditional sports or things!!	Sports
	Olympic gymnastics	Sports
	Open badminton court	Sports
	open volleyball parkway gym	Sports
	Over 60 Basketball	Sports
	racquetball, golfing,	Sports
	recket ball sports (table tennis,badminton)	Sports
	sailing and surfing	Sports
	Skateboarding	Sports
	Soccer	Sports
	Soccer for moms	Sports
280	Soccer indoor	Sports
	Some friends have been asking for rhythmic gymnastics for young	0
	kids	Sports
	Sports	Sports
	Table Tennis	Sports
	Table tennis ,	Sports
	Tabletennis	Sports
	t-ball	Sports
1 1//	tennis for seniors	Sports

64	Tennis leagues	Sports
209	Tennis Lessons	Sports
144	Triathlon	Sports
	Two Ideas:Adult tennis more widespread perhaps by sponsoring	
	meet ups at various locations so we could bring out more neighbors	
	who used to playMore ping-pong tables then just at salt Creek rec	
307	center.	Sports
344	Volleyball	Sports
259	volleyball for ladies	Sports
362	Youth Baseball	Sports
123	Lacrosse, volleyball, and soccer camps for teens during school breaks. Swim classes are outstanding but more open recreational swim hours are needed on the weekends. All girl soccer, volleyball, and basketball camps for ages 7-10 during school breaks.	Other
	more camp options in west Chula Vista, more options for 12-17	
175	year olds	Other
111	More camps available especially on school breaks	Other
135	adult tennis	Sports
253	Adult Tennis	Sports

Question 10: Have you or a member of your household participated in any City of Chula Vista Recreation Department program in the last six months?

answered question skipped question

1000 140

Answer Options	Response Count	Response Percent	
Yes	564	56%	
No	436	44%	

Question 11: If yes, which class or activity did you or a household member participate in? If yes, which one was your favorite? If no, why have you not? Explain.

answered question 616 skipped question 524

Number of	Percent of
Responses	Responses
183	25%
153	21%
86	12%
58	8%
46	6%
32	4%
28	4%
27	4%
26	4%
18	2%
15	2%
13	2%
12	2%
11	1%
7	1%
7	1%
5	1%
5	1%
4	1%
2	0%
738	
	Responses 183 153 86 58 46 32 28 27 26 18 15 13 12 11 7 7 5 5 4

Answer Options	Number of	Percent of
	Responses	Responses
None/other	20	30%
Scheduling conflict/too busy	19	28%
Lack of information	10	15%
Not interested in current programs	7	10%
New to area	5	7%
Participate elsewhere	4	6%
Too expensive	2	3%
TOTAL	67	

Number	Response Text	Yes or No?	If yes, activity?	If no, reason?
070	A desertion on out-	V	Adaptive/Therapeutic	
3/6	Adaptive sports	Yes	Recreation Programs	
	Adaptive/therapeutic Swimming - my daughter Hazel LOVES this class!!! Also my 2 boys took swimming lessons, 4-5 age and 6-12 age. Both loved their classes. All		Adaptive/Therapeutic	
501	have been excellent!	Yes	Recreation Programs	
	Swimming, music camp, art sketching,		Adaptive/Therapeutic	
135	therapeutic classes	Yes	Recreation Programs	
			Adaptive/Therapeutic	
125	therapeutic basketball	Yes	Recreation Programs	
			Adaptive/Therapeutic	
	therapeutic swim	Yes	Recreation Programs	
497	Adult Basketball	Yes	Adult Sports Leagues	
573	Adult Basketball	Yes	Adult Sports Leagues	
554	Adult Basketball League	Yes	Adult Sports Leagues	
302	Adult basketball league.	Yes	Adult Sports Leagues	
547	Adult coed softball	Yes	Adult Sports Leagues	
524	Adult Golf Summer League	Yes	Adult Sports Leagues	
529	Adult slow pitch softball	Yes	Adult Sports Leagues	
185	Adult softball	Yes	Adult Sports Leagues	
242	adult softball	Yes	Adult Sports Leagues	
518	Adult Softball	Yes	Adult Sports Leagues	
545	Adult softball	Yes	Adult Sports Leagues	
584	Adult Softball	Yes	Adult Sports Leagues	
559	Adult sports league - basketball	Yes	Adult Sports Leagues	
69	Adult sports leagues	Yes	Adult Sports Leagues	
272	adult sports, youth sports, swim lessons, dance instruction, creative arts, health & fitness	Yes	Adult Sports Leagues	
2/2	learn to swim/youth indoor soccer/adult	163	Addit Oports Leagues	
175	men's softball	Yes	Adult Sports Leagues	
	Mens Softball	Yes	Adult Sports Leagues Adult Sports Leagues	
	mens softball	Yes	Adult Sports Leagues Adult Sports Leagues	
	Men's volleyball	Yes	Adult Sports Leagues Adult Sports Leagues	
	My family participates in many city offered activities, but we love our night out once a	100	radit opone Loaguee	
410	week to play in the adult softball league the best.	Yes	Adult Sports Leagues	
	Softball, adult male	Yes	Adult Sports Leagues Adult Sports Leagues	
310	We play weekly softball and my kids have	168	Audit Sports Leagues	
	participated in camps and the sports			
580	programs.	Yes	Adult Sports Leagues	
	yes, adult softball. Softball	Yes	Adult Sports Leagues	
	Youth basketball and adult softball. Both			
102	great!	Yes	Adult Sports Leagues	

	Youth dance hip hop class / adult men		
	basketball league	Yes	Adult Sports Leagues
390	adult sports, youth sports, swim lessons,	165	Adult Sports Leagues
	dance instruction, creative arts, health &		
272	fitness	Yes	Adult Sports Leagues
212	iiiiess	162	Adult Sports Leagues
338	After school activity truck/van	Yes	After School Programs
	7 HOLOGICOL GOLLVILY HOUNT VALL	100	7 ittor concort regianio
112	After school for great grandson 5yr.	Yes	After School Programs
	- Inc. Concernor growing and accompany		l mon conservation and
	After school programs for kids and summer		
	camps (during schoolvacatio)are excellent.	Yes	After School Programs
	After school programs, rec classes,		
	aquatics	Yes	After School Programs
	Adaptive/therapeutic Swimming - my		
	daughter Hazel LOVES this class!!! Also		
	my 2 boys took swimming lessons, 4-5 age		
	and 6-12 age. Both loved their classes. All		
501	have been excellent!	Yes	Aquatic/Pool Activities
	Adult fitness, water aerobics. Water		
78	aerobics.	Yes	Aquatic/Pool Activities
	adult sports, youth sports, swim lessons,		
	dance instruction, creative arts, health &		
	fitness	Yes	Aquatic/Pool Activities
	After school programs, rec classes,		
	aquatics	Yes	Aquatic/Pool Activities
	Aquatic	Yes	Aquatic/Pool Activities
	aquatic exercise	Yes	Aquatic/Pool Activities
	Aquatic pool	Yes	Aquatic/Pool Activities
	Aquatic/pool actually	Yes	Aquatic/Pool Activities
	Aquaticd Swimming classes aquatics	Yes Yes	Aquatic/Pool Activities Aquatic/Pool Activities
	Aquatics	Yes	Aquatic/Pool Activities Aquatic/Pool Activities
	Aquatics	Yes	Aquatic/Pool Activities
	Aquatics - swim lessons	Yes	Aquatic/Pool Activities Aquatic/Pool Activities
	AYSO for boys and floaties swim school	Yes	Aquatic/Pool Activities
	Balket, swim	Yes	Aquatic/Pool Activities
	Ballet, Archery, Tennis, swimming,	1.00	
	workout/GYM	Yes	Aquatic/Pool Activities
	Ballet, Tap, Swimming	Yes	Aquatic/Pool Activities
	Basketball and Swimming	Yes	Aquatic/Pool Activities
	Basketball in the Spring break, Swimming		
563	Loma Verde	Yes	Aquatic/Pool Activities
498	camps and swim lessons	Yes	Aquatic/Pool Activities
	Cheerleading camp/ Swimming lessons	Yes	Aquatic/Pool Activities
	Dance and swim for my children	Yes	Aquatic/Pool Activities
	Dance, swim, sports, singing, craft	Yes	Aquatic/Pool Activities
	Dance; swim	Yes	Aquatic/Pool Activities
	fun run, swim lessons	Yes	Aquatic/Pool Activities
	group swim lessons	Yes	Aquatic/Pool Activities
340	gymnastics, preeschool ballet, swimming	Yes	Aquatic/Pool Activities

		1	Ţ	
	I live right next door to Parkway and would			
	love to do some more swimming lessons			
	for my 4 year old and 9 month old. But as			
	a working mom I am unable to do any of			
	the classes because they are during the			
	week. More weekend swimming classes			
213	would be wonderful.	Yes	Aquatic/Pool Activities	
	Karate, ballet, recreation swimming,			
133	parents night out	Yes	Aquatic/Pool Activities	
490	learn to swim	Yes	Aquatic/Pool Activities	
437	Learn to Swim at Loma Verde Pool	Yes	Aquatic/Pool Activities	
127	Learn to Swim, Zumba, Pump it Up Fitness	Yes	Aquatic/Pool Activities	
	learn to swim/youth indoor soccer/adult			
175	men's softball	Yes	Aquatic/Pool Activities	
454	Lifeguard	Yes	Aquatic/Pool Activities	
	Loved all the programs. Kids learned how			
	to swim, volunteered, etc. I have			
	supported the Chula Vista programs for the			
	last 25 years for me and my family.	Yes	Aquatic/Pool Activities	
	Many; swimming clinic the most.	Yes	Aquatic/Pool Activities	
	Mom and tot swim class	Yes	Aquatic/Pool Activities	
	My child attends the Chula Vista Lerning			
	Community Charter School and			
	participates on everyday sports, Aquatic			
	and uses the facilties on a daily basis. I			
	love the cleanless and professional			
500	attention of the Staff.	Yes	Aquatic/Pool Activities	
	natacion	Yes	Aquatic/Pool Activities	
	Natacion	Yes	Aquatic/Pool Activities	
	natacion	Yes	Aquatic/Pool Activities	
	natación	Yes	Aquatic/Pool Activities	
	Natación	Yes	Aquatic/Pool Activities	
	Natacion y pintura de ceramica	Yes	Aquatic/Pool Activities	
	7 1			
	Open swim at pool, ballet and tap, cheer,			
66	dance, swimming classes. Open swim.	Yes	Aquatic/Pool Activities	
	Open the pool to public!	Yes	Aquatic/Pool Activities	
	Parent & Tot Swim. This is the only class			
	we took.	Yes	Aquatic/Pool Activities	
	Parent and tot preschool aquatics.			
	Preschool aquatics.	Yes	Aquatic/Pool Activities	
	Parent and tot swim classes	Yes	Aquatic/Pool Activities	
	Parent tot swim class	Yes	Aquatic/Pool Activities	
	Parkway Aquatic Center, Loma Verde Rec	100	/ iquation controllering	
	Center	Yes	Aquatic/Pool Activities	
	Pool	Yes	Aquatic/Pool Activities	
	Preschool Aquatics	Yes	Aquatic/Pool Activities	
	Preschool Aquatics, Learn to Swim, Parent	1.55	- Massion Controlled	
	and Tot Aquatics	Yes	Aquatic/Pool Activities	
	Preschool swim	Yes	Aquatic/Pool Activities	
	preschool swimming and soccer	Yes	Aquatic/Pool Activities	
231	presented swittining and soccer	103	Aquation out Activities	

70	Recreational swimming	Yes	Aquatic/Pool Activities
70	Summer vacation only for youth swimming	100	/ iquation our retivities
196	lessons	Yes	Aquatic/Pool Activities
	Swim	Yes	Aquatic/Pool Activities
	swim	Yes	Aquatic/Pool Activities
	swim	Yes	Aquatic/Pool Activities
	Swim	Yes	Aquatic/Pool Activities
	Swim	Yes	Aquatic/Pool Activities
	swim	Yes	Aquatic/Pool Activities
+55	SWIIII	103	Aquatien our Activities
	Swim and Little Sluggers with Coach		
	Andre. Little Sluggers was the best!! Coach		
205	Andre is fun and talented with kids.	Yes	Aquatic/Pool Activities
	swim and martial arts	Yes	Aquatic/Pool Activities
	Swim class	Yes	Aquatic/Pool Activities
	Swim Class	Yes	Aquatic/Pool Activities
	Swim classes and martial arts. Both.	Yes	Aquatic/Pool Activities
	Swim classes at parkway. Very good.	1.00	
197	Facility needs some modernization.	Yes	Aquatic/Pool Activities
	swim classes youth	Yes	Aquatic/Pool Activities
	swim leasens	Yes	Aquatic/Pool Activities
	swim lessions	Yes	Aquatic/Pool Activities
	Swim lesson	Yes	Aquatic/Pool Activities
	Swim lesson	Yes	Aquatic/Pool Activities
65	Swim lesson and cheerleading class. Both.	Yes	Aquatic/Pool Activities
	Swim lessons	Yes	Aquatic/Pool Activities
	Swim Lessons	Yes	Aquatic/Pool Activities
	swim lessons	Yes	Aquatic/Pool Activities
523	swim lessons	Yes	Aquatic/Pool Activities
588	swim lessons	Yes	Aquatic/Pool Activities
613	Swim Lessons	Yes	Aquatic/Pool Activities
	Swim lessons during summer session. I		
	took adult lessons and my daughter took		
	lessons ad well. We enjoyed them very		
	much and wish there were more open		
	recreation swim hours on the weekend for		
188	us to practice.	Yes	Aquatic/Pool Activities
	Swim lessons for my oldest. I pertained the		
	idea of signing up my youngest but wasn't		
	pleased with the capability and knowledge		
	of your staff.	Yes	Aquatic/Pool Activities
	swim lessons, 5k Fun Run	Yes	Aquatic/Pool Activities
52	Swim lessons, tumbling. Both.	Yes	Aquatic/Pool Activities
	Swim lessons, youth basketball. Swim		
	was a better experience. The bball		
	programs dont work for our girls as boys		
	and girls playing this sport together doesnt	<u>.</u>	
	allow for the girls to develop as players.	Yes	Aquatic/Pool Activities
	Swim, ballet. Ballet.	Yes	Aquatic/Pool Activities
67	Swim, cheer. Swim.	Yes	Aquatic/Pool Activities

287	Swim, Tennis	Yes	Aquatic/Pool Activities
	Swim. Cooking classes and swim.	Yes	Aquatic/Pool Activities
	Swim. Oil painting class cancelled	Yes	Aquatic/Pool Activities
	swim/indoor soccer	Yes	Aquatic/Pool Activities
	Swim/pool safety	Yes	Aquatic/Pool Activities
	swimg lessons	Yes	Aquatic/Pool Activities
	Swimming	Yes	Aquatic/Pool Activities
	Swimming	Yes	Aquatic/Pool Activities
	swimming	Yes	Aquatic/Pool Activities
	Swimming	Yes	Aquatic/Pool Activities
	Swimming	Yes	Aquatic/Pool Activities
	swimming	Yes	Aquatic/Pool Activities
	swimming	Yes	Aquatic/Pool Activities
	swimming	Yes	Aquatic/Pool Activities
	Swimming	Yes	Aquatic/Pool Activities
	Swimming	Yes	Aquatic/Pool Activities
	Swimming	Yes	Aquatic/Pool Activities
	swimming	Yes	Aquatic/Pool Activities
	swimming	Yes	Aquatic/Pool Activities
	Swimming	Yes	Aquatic/Pool Activities
	Swimming	Yes	Aquatic/Pool Activities
	Swimming	Yes	Aquatic/Pool Activities
	Swimming (toddler)	Yes	Aquatic/Pool Activities
	Swimming aerobics	Yes	Aquatic/Pool Activities
	Swimming and 2 art/drawing classes. My		
	daughter loved them all!	Yes	Aquatic/Pool Activities
	Swimming and basketball camp	Yes	Aquatic/Pool Activities
	Swimming classes	Yes	Aquatic/Pool Activities
	swimming classes	Yes	Aquatic/Pool Activities
290	swimming classes	Yes	Aquatic/Pool Activities
549	Swimming classes	Yes	Aquatic/Pool Activities
564	Swimming classes for grandchildren.	Yes	Aquatic/Pool Activities
	swimming classes, campout, cooking		
483	class, all of the fairs	Yes	Aquatic/Pool Activities
286	swimming for preschool	Yes	Aquatic/Pool Activities
6	Swimming Lessons	Yes	Aquatic/Pool Activities
266	swimming lessons	Yes	Aquatic/Pool Activities
	swimming lessons	Yes	Aquatic/Pool Activities
	swimming lessons	Yes	Aquatic/Pool Activities
	Swimming lessons	Yes	Aquatic/Pool Activities
568	Swimming lessons	Yes	Aquatic/Pool Activities
	Swimming lessons for our 6 and 4 year old.	Yes	Aquatic/Pool Activities
	Swimming lessons Loma Verde	Yes	Aquatic/Pool Activities
	Swimming Loma verde	Yes	Aquatic/Pool Activities
	Swimming, ballet	Yes	Aquatic/Pool Activities
	Swimming, basquetball classes	Yes	Aquatic/Pool Activities
179	swimming, movies in park, camp	Yes	Aquatic/Pool Activities
	Swimming, music camp, art sketching,	<u>.</u>	
	therapeutic classes	Yes	Aquatic/Pool Activities
15	Swimming, soccer	Yes	Aquatic/Pool Activities
	Swimming, soccer, community events.	l.,	
215	Community events.	Yes	Aquatic/Pool Activities

8	Swimming, soccer. Good organization	Yes	Aquatic/Pool Activities
	swimming. But favorite is Karate-do by	100	/ iqualis/1 001/ toll/files
228	Sensei Lopez	Yes	Aquatic/Pool Activities
	Swmming lessons	Yes	Aquatic/Pool Activities
407	Tiny tots, basketball, gymnastics, swim	100	/ iquation our tournes
570	class	Yes	Aquatic/Pool Activities
	Tot and parent swim	Yes	Aquatic/Pool Activities
	Water aerobics	Yes	Aquatic/Pool Activities
	Water Aerobics	Yes	Aquatic/Pool Activities
	Water aerobics, lap swimming at Loma	100	/ iqualis/1 001/ toll/files
	Verde	Yes	Aquatic/Pool Activities
	Water polo	Yes	Aquatic/Pool Activities
	We have only participated in swimming		riquation controllering
522	lessons	Yes	Aquatic/Pool Activities
	yes, parkway pool	Yes	Aquatic/Pool Activities
	Yes, swimming class, dance. Yes,		
	swimming.	Yes	Aquatic/Pool Activities
	yes, swimming, soccer. Swimming.	Yes	Aquatic/Pool Activities
	Youth camps, health and fitness, swim		4
114	lessons. Health and fitness programs	Yes	Aquatic/Pool Activities
	youth swimming lessons	Yes	Aquatic/Pool Activities
	zumba, swim, cheer, special events	Yes	Aquatic/Pool Activities
	, , , , , , , , , , , , , , , , , , , ,		1
	After school programs for kids and summer		
	camps (during schoolvacatio)are excellent.	Yes	Camps
	art camp	Yes	Camps
	Art Camp and Adult Art	Yes	Camps
	Basketball in the Spring break, Swimming		· ·
563	Loma Verde	Yes	Camps
289	Camp Sunrise	Yes	Camps
309	Camp sunrise	Yes	Camps
415	Camps	Yes	Camps
535	Camps	Yes	Camps
498	camps and swim lessons	Yes	Camps
	camps, basketball, dance, parents night		
124	out, soccer	Yes	Camps
176	Cheerleading camp/ Swimming lessons	Yes	Camps
	Fall camp	Yes	Camps
	Gymnastics camp. Dance, zumba	Yes	Camps
	intersession camps	Yes	Camps
	My son participated in basketball, camp,		
	fitness, parents night out, holiday events,		
	dances	Yes	Camps
	Sports camp	Yes	Camps
	Sports camp.	Yes	Camps
	Sports camps, basketball	Yes	Camps
	summer art and cooking camp	Yes	Camps
506	Summer camps	Yes	Camps
	Summer camps, volleyball league, guitar &		
	cheer. Enjoy all of these but the summer		
	camps are my favorite because they help	l,	
	out a lot during summer break.	Yes	Camps
179	swimming, movies in park, camp	Yes	Camps

	Swimming, music camp, art sketching,		
125		Yes	Compo
133	therapeutic classes The art and craft camp at Montevalle.	165	Camps
250	AWESOME!	Yes	Compo
359	We play weekly softball and my kids have	162	Camps
	participated in camps and the sports		
E90	i	Yes	Compo
360	programs. Youth camps, health and fitness, swim	165	Camps
114		Voc	Compo
114	lessons. Health and fitness programs	Yes	Camps
	Youth summer sport camp, youth ballet		
270	and tap, little kickers, karate. Liked karate and little kickers best.	Voc	Compo
		Yes	Camps
	Acrylic art, tennis, tae Kwon do. Acrylic	Voc	Craative Arts
	painting	Yes Yes	Creative Arts
107	Adult painting	res	Creative Arts
	adult sports, youth sports, swim lessons,		
272	dance instruction, creative arts, health & fitness	Voc	Croative Arts
	Art Camp and Adult Art	Yes Yes	Creative Arts
	art smarts		Creative Arts Creative Arts
	Artsketch	Yes	0.000.00
		Yes	Creative Arts
318	Ballet/Tap, Drawing, Soccer	Yes	Creative Arts
E70	cooking, art classes, spanish classes,	V	Creative Arts
	soccer and ballet	Yes	Creative Arts
	Creative art and special events	Yes	Creative Arts
	Dance, swim, sports, singing, craft	Yes Yes	Creative Arts Creative Arts
	Dances, art Drawing with Markers	Yes	Creative Arts
	I took a adult painting class.	Yes	Creative Arts
	Knit group. Monthly dance.	Yes	Creative Arts
	Knitting	Yes	Creative Arts
	Knitting, movies. Knitting.	Yes	Creative Arts
	Movies, health and fitness, knitting.	163	Cleative Aits
	Knitting.	Yes	Creative Arts
	Natacion y pintura de ceramica	Yes	Creative Arts
	pottery and cooking	Yes	Creative Arts
	Senior classes/events. Knitting group	Yes	Creative Arts
	Swimming and 2 art/drawing classes. My	163	Orodity Orito
352	daughter loved them all!	Yes	Creative Arts
332	Swimming, music camp, art sketching,	163	Orodity Orito
135	therapeutic classes	Yes	Creative Arts
	Tae Kwan do, painting, guitar. Painting.	Yes	Creative Arts
	Tiny tots / painting	Yes	Creative Arts
	watercolor painting	Yes	Creative Arts
L	Yes, art	Yes	Creative Arts
	Yoga and writing class	Yes	Creative Arts
	Yoga, acrylic, strength training. Acrylic	Yes	Creative Arts
	adult sports, youth sports, swim lessons,	1.30	0.000.07.00
	dance instruction, creative arts, health &		
272	fitness	Yes	Dance
	Balket, swim	Yes	Dance
	Ballet	Yes	Dance
	Ballet	Yes	Dance
102	Dano.	1.00	54.100

283	Ballet	Yes	Dance	
	Ballet	Yes	Dance	
	Ballet	Yes	Dance	
	Ballet & little sports of all sorts	Yes	Dance	
	Ballet and tap. Movie night.	Yes	Dance	
	Ballet folklonco, yochitl, mommy & me	Yes	Dance	
	Ballet folklorico & karate	Yes	Dance	
	Ballet for preschoolers	Yes	Dance	
338	Ballet, A -Z apples to zebras. A - Z apples	163	Dance	
110	to zebras	Yes	Dance	
118	Ballet, Archery, Tennis, swimming,	163	Dance	
173	workout/GYM	Yes	Dance	
	ballet, folklorico, guitar	Yes	Dance	
	Ballet, folklorico, guitar. Ballet, folklorico	Yes	Dance	
	Ballet, karate	Yes	Dance	
	Ballet, Tap, Swimming	Yes	Dance	
	Ballet, Tap, Swiffining Ballet, Tap & musical teather.	Yes	Dance	
	Ballet/Tap, Drawing, Soccer	Yes	Dance	
	Ballroom dances	Yes	Dance	
	Basketball, ballet. Ballet.	Yes	Dance	
	Boxing , ballet , hip hop basketball	Yes	Dance	
233	camps, basketball, dance, parents night	162	Dance	
124	out, soccer	Yes	Donoo	
	Cheerleading, dance	Yes	Dance Dance	
	children's dance class	Yes	Dance	
102	cooking, art classes, spanish classes,	162	Dance	
570	soccer and ballet	Yes	Dance	
	cooking, dance	Yes	Dance	
311	Cooking, dance Cooking, dance. Camping at Montevalle	162	Dance	
231	was our favorite	Yes	Dance	
	Dance	Yes	Dance	
	dance	Yes	Dance	
	Dance	Yes	Dance	
	Dance	Yes	Dance	
	Dance	Yes	Dance	
	Dance and swim for my children	Yes	Dance	
	Dance Class	Yes	Dance	
	Dance instruction	Yes	Dance	
L	Dance, club Amistad. Dance	Yes	Dance	
	dance, preschool classes	Yes	Dance	
	Dance, swim, sports, singing, craft	Yes	Dance	
	Dance, tiny tots, yoga	Yes	Dance	
	Dance. Do not live in area.	Yes	Dance	
	dance/hip-hop	Yes	Dance	
L	Dance; swim	Yes	Dance	
	Dances, art	Yes	Dance	
33	Dances, art	163	Daile	
	folkflorico and ballet. folkflorico because			
	our bagley clad git cancelled again!	Yes	Dance	
	Gymnastics camp. Dance, zumba	Yes	Dance	
	Gymnastics camp. Dance, zumba Gymnastics, ballet. Ballet.	Yes	Dance	
	gymnastics, preeschool ballet, swimming	Yes	Dance	
	Hawaiian dance	Yes	Dance	
	i iawalian aanoo	100	Parice	

219	hip hop	Yes	Dance	
	Hip Hop Dance	Yes	Dance	
	Hobbies. Dance.	Yes	Dance	
	hula	Yes	Dance	
 	Karate, ballet, recreation swimming,		54.100	
133	parents night out	Yes	Dance	
	Mexican Folk Dance	Yes	Dance	
	mommy & me ballet, Baby Bop	Yes	Dance	
	Mommy and me ballet and tap	Yes	Dance	
	Ms. Felicia's ballet & Kidz love soccer	Yes	Dance	
	My Daughters dance class	Yes	Dance	
- 170	My son participated in basketball, camp,			
	fitness, parents night out, holiday events,			
	dances	Yes	Dance	
	My toddler participated in ballet folklorico		2400	
	more than a year ago.	Yes	Dance	
	more than a year age.		Barroo	
	Open swim at pool, ballet and tap, cheer,			
66	dance, swimming classes. Open swim.	Yes	Dance	
	Preschool age ballet and soccer. The			
	Ballet was my daughter's favorite. She			
	didn't like the soccer at all and we withdrew			
410	halfway through.	Yes	Dance	
	Preschool ballet	Yes	Dance	
	Preschool Ballet	Yes	Dance	
	Preschool Ballet and Tap	Yes	Dance	
	preschool ballet folkorico and preschool		2400	
	sports. They were both awesome. My			
	toddler loved them.	Yes	Dance	
L	Preschool ballet, preschool karate, tuning			
	toddlers	Yes	Dance	
	Preschool Ballet. Class ended up being			
	cancelled because of teacher flakiness.			
569	Enrolled again to start next month.	Yes	Dance	
	Preschool Tiny Tots, Miss Felicia's Ballet,			
360	Little Kickers, Movie in the Park,	Yes	Dance	
	,			
353	preschool, dance, sports for 3-5 year olds	Yes	Dance	
	Senior program, dance	Yes	Dance	
	Sports and dance	Yes	Dance	
151	Swim, ballet. Ballet.	Yes	Dance	
	Swimming, ballet	Yes	Dance	
	Yes, ballet, tap, sports. Yes, all.	Yes	Dance	
	yes, basketball, ballet. Basketball	Yes	Dance	
	Yes, dance and special events; yes,			
609	special events	Yes	Dance	
603	Yes, dance instruction.	Yes	Dance	
591	yes, my daughter, ballet / Veterans	Yes	Dance	
	Yes, swimming class, dance. Yes,	,		
596	swimming.	Yes	Dance	
	Yoga; dance, line; strength training. Line			
94	dancing, yoga	Yes	Dance	

	N		
	Youth dance hip hop class / adult men		
390	basketball league	Yes	Dance
	Youth summer sport camp, youth ballet		
	and tap, little kickers, karate. Liked karate		
	and little kickers best.	Yes	Dance
	Zumba, miss Fellicia dance. Both	Yes	Dance
	Alzheimers Program recently	Yes	Enrichment Classes
	Cheer, karate, gymnastics, guitar. Guitar	Yes	Enrichment Classes
	Computer club, health presentations,dr.s		
	men's group, special events, socialization		
	at sr. Center	Yes	Enrichment Classes
	cooking class	Yes	Enrichment Classes
	cooking, art classes, spanish classes,		
	soccer and ballet	Yes	Enrichment Classes
	cooking, dance	Yes	Enrichment Classes
	Cooking, dance. Camping at Montevalle		
	was our favorite	Yes	Enrichment Classes
	Japanese as a second language	Yes	Enrichment Classes
	Japanese as a second language, movies in		
	the park. Japanese language.	Yes	Enrichment Classes
	Japanese Class	Yes	Enrichment Classes
	pottery and cooking	Yes	Enrichment Classes
	Swim. Cooking classes and swim.	Yes	Enrichment Classes
	swimming classes, campout, cooking		
	class, all of the fairs	Yes	Enrichment Classes
	Family Archery	Yes	Family Activities
	youth sports, family activity, events	Yes	Family Activities
	Early Signs Of Alzheimers	Yes	Health & Wellness
	Health and fitness programs. Special		
	events.	Yes	Health & Wellness
	Health and fitness, special events	Yes	Health & Wellness
	Movies, health and fitness, knitting.		
	Knitting.	Yes	Health & Wellness
	Youth camps, health and fitness, swim		
	lessons. Health and fitness programs	Yes	Health & Wellness
	Acrylic art, tennis, tae Kwon do. Acrylic		
	painting	Yes	Martial Arts
	Ballet folklorico & karate	Yes	Martial Arts
	Ballet, karate	Yes	Martial Arts
	Cheer, karate, gymnastics, guitar. Guitar	Yes	Martial Arts
	Judo	Yes	Martial Arts
	Judo	Yes	Martial Arts
	Karate! Karate with sense Lopez is		
	awesome. His classes are at a time of day		
	we can attend, he works with families and		
	allows them to adjust as needed, and his		
	classes are affordable.	Yes	Martial Arts
	Karate, ballet, recreation swimming,		
	parents night out	Yes	Martial Arts
	Little Ninjas, Tlny tots, MOmmy and me		
	dance, little kickers,	Yes	Martial Arts
51	Martial arts, guitar. Both.	Yes	Martial Arts

	Dragahaal hallat procedual karata tuning	l	
	Preschool ballet, preschool karate, tuning	.,	
	toddlers	Yes	Martial Arts
	swim and martial arts	Yes	Martial Arts
55	Swim classes and martial arts. Both.	Yes	Martial Arts
	swimming. But favorite is Karate-do by		
	Sensei Lopez	Yes	Martial Arts
57	Tae Kwan do, painting, guitar. Painting.	Yes	Martial Arts
	Tiny tots and karate. They enjoy and learn		
	fro them all	Yes	Martial Arts
581	Yoga and Tae Kwan Do	Yes	Martial Arts
	Youth summer sport camp, youth ballet		
	and tap, little kickers, karate. Liked karate		
378	and little kickers best.	Yes	Martial Arts
	Adult school and preschool program. I		
	don't have a favorite it's just what needs to		
	get done.	Yes	Other
	Benoit activities, volunteer luncheon	Yes	Other
	Club Amistad	Yes	Other
	Club Amistad, not Chula Vista	Yes	Other
23	Club Armistad	Yes	Other
	Club Armistad	Yes	Other
43	Dance, club Amistad. Dance	Yes	Other
247	El de Limpiar Calles del Vecindario	Yes	Other
	Garden club 100 members, hold meeting		
	here. We are a non-profit. Why charge		
17	non-profit	Yes	Other
479	kids activities/programs	Yes	Other
363	Park Day Use Rental	Yes	Other
587	Rec center	Yes	Other
534	Yes	Yes	Other
264	yes, YMCA	Yes	Other
614	YMCA	Yes	Other
315	Ballet, Tap & musical teather.	Yes	Performing Arts
294	Dance, swim, sports, singing, craft	Yes	Performing Arts
	glee club, fit kids, tennis	Yes	Performing Arts
259	Música	Yes	Performing Arts
	performing arts, sports league, sports		
572	classes	Yes	Performing Arts
160	Theater, theater	Yes	Performing Arts
	Ukuleles with the Merrie Ukes	Yes	Performing Arts
207	Abc123 at parkway	Yes	Preschool Programs
	Adult school and preschool program. I		
	don't have a favorite it's just what needs to		
158	get done.	Yes	Preschool Programs
217	Ballet folklonco, yochitl, mommy & me	Yes	Preschool Programs
	Ballet, A -Z apples to zebras. A - Z apples		
118	to zebras	Yes	Preschool Programs
	Children tiny tots program	Yes	Preschool Programs
	dance, preschool classes	Yes	Preschool Programs
	Dance, tiny tots, yoga	Yes	Preschool Programs
	Fun run & preschool	Yes	Preschool Programs
	Little Ninjas, Tlny tots, MOmmy and me		
	dance, little kickers,	Yes	Preschool Programs
-			· · ·

119	Little tikes	Yes	Preschool Programs
	mommy & me ballet, Baby Bop	Yes	Preschool Programs
	Pre school activities	Yes	Preschool Programs
	Preschool	Yes	Preschool Programs
	Preschool	Yes	Preschool Programs
	pre-school	Yes	Preschool Programs
	preschool	Yes	Preschool Programs
	Preschool Art & Culture	Yes	Preschool Programs
	Preschool ballet, preschool karate, tuning	163	Fleschool Flograms
	toddlers	Yes	Preschool Programs
333	toduleis	163	Fleschool Flograms
21	Preschool classes. Ball sports and others	Yes	Preschool Programs
	Preschool Tiny Tots, Miss Felicia's Ballet,	163	Fleschool Flograms
	Little Kickers, Movie in the Park,	Yes	Preschool Programs
300	Little Nickers, Movie III the Faik,	163	Fleschool Flograms
252	preschool, dance, sports for 3-5 year olds	Yes	Procehool Programs
	Tiny tot preschool Spanish immersion	Yes	Preschool Programs
	Tiny Tots	Yes	Preschool Programs Preschool Programs
		Yes	Preschool Programs Preschool Programs
	tiny tots		
	Tiny tota and kerate. They enjoy and learn	Yes	Preschool Programs
	Tiny tots and karate. They enjoy and learn	V	Duna ah a ah Duna awa ara
	fro them all	Yes	Preschool Programs
	Tiny tots, basketball, gymnastics, swim	.,	
	class	Yes	Preschool Programs
	Tiny Tots, Sports for preschoolers	Yes	Preschool Programs
	Totes prescool	Yes	Preschool Programs
	Yes, kinder boot camp	Yes	Preschool Programs
	yes, mom and me class	Yes	Preschool Programs
	yes, tiny tots. Pricy.	Yes	Preschool Programs
	Norman Park Senior Center monthly	.,	
324	Dance & activities	Yes	Senior Programs
074	N	.,	
	Norman Park Senior Ctr. Diabetes classes	Yes	Senior Programs
	scrabble games , senior exercise ,yoga ,	.,	
	Mon movies	Yes	Senior Programs
	Senior activities	Yes	Senior Programs
	Senior classes/events. Knitting group	Yes	Senior Programs
	Senior exercise	Yes	Senior Programs
	Senior exercise morning exercise, chair	V = -	Carios Drawsons
/6	yoga. Morning exercise.	Yes	Senior Programs
	Comian avenuinas deserves C	V = -	Carios Drawsons
	Senior exercises, dances. Senior exercise	Yes	Senior Programs
	Senior fitness center, movies	Yes	Senior Programs
	Senior program, dance	Yes	Senior Programs
	zumba, ice cream social, senior dance,	\ \ 	O and an Duraness
	garden club, bingo, yoga	Yes	Senior Programs
	Norman Park exercise with Kay.		
	Southwestern College senior exercise.	\ \ 	O and an Duraness
	Both.	Yes	Senior Programs
	ballet, folklorico, guitar	Yes	Skill-building classes
59	Ballet, folklorico, guitar. Ballet, folklorico	Yes	Skill-building classes
	Dog Obedience Classes (excellent by the	\ \ -	Okill besitelia a alaa
295	way)	Yes	Skill-building classes

299	Dog Training	Yes	Skill-building classes
	Enrichment class - Japanese class	Yes	Skill-building classes
	guitar lessons.	Yes	Skill-building classes
	Martial arts, guitar. Both.	Yes	Skill-building classes
	Master Compost Course at Discovery	100	Okin banang diacess
	Center	Yes	Skill-building classes
100	Summer camps, volleyball league, guitar &	100	Okin banang diacess
	cheer. Enjoy all of these but the summer		
	camps are my favorite because they help		
466	out a lot during summer break.	Yes	Skill-building classes
	Tae Kwan do, painting, guitar. Painting.	Yes	Skill-building classes
	youth basketball and Japanese as a	100	Okin banang dasses
350	second language	Yes	Skill-building classes
	Computer club, health presentations,dr.s	100	Okin banang dasses
	men's group, special events, socialization		
82	at sr. Center	Yes	Socializing or relaxation
02	at 31. Oction	103	Occiding the relaxation
38	Knit group. Monthly dance.	Yes	Socializing or relaxation
- 30	scrabble games , senior exercise ,yoga ,	1.55	- Constant of the second of th
381	Mon movies	Yes	Socializing or relaxation
001		. 55	Coolding of Tolandroll
89	Senior exercises, dances. Senior exercise	Yes	Socializing or relaxation
	Corner exercises, dariose. Cerner exercises	100	Coolding of TotalAditori
93	Senior program socialization, relaxation	Yes	Socializing or relaxation
	eomer program eocianization, relaxation		Scording of TotalAction
80	Senior programs, socializing, relaxation	Yes	Socializing or relaxation
	zumba, ice cream social, senior dance,		3
273	garden club, bingo, yoga	Yes	Socializing or relaxation
	5K Run at Arco Center	Yes	Special Events
237	Ballet and tap. Movie night.	Yes	Special Events
2	Bonitafest	Yes	Special Events
	camps, basketball, dance, parents night		
124	out, soccer	Yes	Special Events
	Computer club, health presentations,dr.s		
	men's group, special events, socialization		
82	at sr. Center	Yes	Special Events
	Cooking, dance. Camping at Montevalle		
	was our favorite	Yes	Special Events
	Creative art and special events	Yes	Special Events
	Day of the Child	Yes	Special Events
	Easter event at Montevalle	Yes	Special Events
	festivals, parks, farmer's market	Yes	Special Events
	Fun run	Yes	Special Events
	Fun Run	Yes	Special Events
	Fun Run	Yes	Special Events
	Fun run & preschool	Yes	Special Events
	fun run, swim lessons	Yes	Special Events
	haborfest and comm. parks	Yes	Special Events
	Health and fitness programs. Special		
	events.	Yes	Special Events
35	Health and fitness, special events	Yes	Special Events
	Japanese as a second language, movies in	.,	
99	the park. Japanese language.	Yes	Special Events

	Karate, ballet, recreation swimming,		
	parents night out	Yes	Special Events
	Knitting, movies. Knitting.	Yes	Special Events
	Movie at the Park	Yes	Special Events
	Movie in the park	Yes	Special Events
	Movie in the park	Yes	Special Events
333	Movie in the park	165	Special Events
270	Movie in the Park, Learn Chinese classes	Yes	Special Events
270	Movie in the Park, Learn Chinese classes	Yes	Special Events
	Movies in the park (sorry it was S.D)	Yes	Special Events
	Movies, health and fitness, knitting.	165	Special Events
	Knitting.	Yes	Special Events
32	My son participated in basketball, camp,	165	Special Events
	fitness, parents night out, holiday events,		
	dances	Yes	Special Events
	Parents night out	Yes	Special Events
	S .		
126	parents night out events	Yes	Special Events
200	Preschool Tiny Tots, Miss Felicia's Ballet,	V	Canada Franta
	Little Kickers, Movie in the Park,	Yes	Special Events
	Senior fitness center, movies	Yes	Special Events
	Snores & Smores	Yes	Special Events
	Snores and S'mores	Yes	Special Events
	soccer y evento del dia del conejo	Yes	Special Events
	Special Events	Yes	Special Events
298	swim lessons, 5k Fun Run	Yes	Special Events
400	swimming classes, campout, cooking	.,	
	class, all of the fairs	Yes	Special Events
1/9	swimming, movies in park, camp	Yes	Special Events
0.45	Swimming, soccer, community events.	.,	
215	Community events.	Yes	Special Events
	Yes, dance and special events; yes,	.,	
	special events	Yes	Special Events
	youth sports, family activity, events	Yes	Special Events
	Zumba - Parent Night out	Yes	Special Events
	Zumba, parent's night out	Yes	Special Events
405	zumba, swim, cheer, special events	Yes	Special Events
	Acrylic art, tennis, tae Kwon do. Acrylic		
56	painting	Yes	Sports and Fitness
	Adult fitness, water aerobics. Water		
	aerobics.	Yes	Sports and Fitness
	archery	Yes	Sports and Fitness
	Archery	Yes	Sports and Fitness
	badminton	Yes	Sports and Fitness
150	badminton	Yes	Sports and Fitness
4-4	Ballet, Archery, Tennis, swimming,		
	workout/GYM	Yes	Sports and Fitness
	Ballet/Tap, Drawing, Soccer	Yes	Sports and Fitness
	Basketball	Yes	Sports and Fitness
	Basketball	Yes	Sports and Fitness
	Basketball	Yes	Sports and Fitness
	Basketball	Yes	Sports and Fitness
194	Basketball	Yes	Sports and Fitness

281	Basketball	Yes	Sports and Fitness
	basketball	Yes	Sports and Fitness
	basketball	Yes	Sports and Fitness
	basketball	Yes	Sports and Fitness
	Basketball	Yes	Sports and Fitness
	basketball	Yes	Sports and Fitness
	basketball	Yes	Sports and Fitness
	Basketball	Yes	Sports and Fitness
		Yes	Sports and Fitness Sports and Fitness
	Basketball , gymnastics , archery Basketball 102	Yes	Sports and Fitness Sports and Fitness
	Basketball league/clinic		Sports and Fitness Sports and Fitness
	Basketball, ballet. Ballet.	Yes Yes	
			Sports and Fitness
	Basketball, indoor soccer BB 101	Yes	Sports and Fitness
		Yes	Sports and Fitness
233	Boxing , ballet , hip hop basketball	Yes	Sports and Fitness
104	camps, basketball, dance, parents night	V	Outside and Eithers
	out, soccer	Yes	Sports and Fitness
	cardio kick boxing	Yes	Sports and Fitness
	cardio kickbox	Yes	Sports and Fitness
	Cheer, karate, gymnastics, guitar. Guitar	Yes	Sports and Fitness
	Cheerleading, dance	Yes	Sports and Fitness
	Circuit training	Yes	Sports and Fitness
355	Co ed softball	Yes	Sports and Fitness
	cooking, art classes, spanish classes,		
	soccer and ballet	Yes	Sports and Fitness
	Dance, swim, sports, singing, craft	Yes	Sports and Fitness
	Dance, tiny tots, yoga	Yes	Sports and Fitness
	Exercise	Yes	Sports and Fitness
	Exercise	Yes	Sports and Fitness
	Exercise	Yes	Sports and Fitness
	Exercise class	Yes	Sports and Fitness
	Exercise classes - Get Fit With Frances	Yes	Sports and Fitness
	Exercise, yoga. All	Yes	Sports and Fitness
	Exercise. Exercise and yoga	Yes	Sports and Fitness
	Fit Kidz	Yes	Sports and Fitness
	Fitness	Yes	Sports and Fitness
	Fitness	Yes	Sports and Fitness
	Fitness center	Yes	Sports and Fitness
	Gentle yoga	Yes	Sports and Fitness
	Gentle yoga	Yes	Sports and Fitness
	Gentle yoga	Yes	Sports and Fitness
	Gentle Yoga	Yes	Sports and Fitness
	Get fit with Frances	Yes	Sports and Fitness
	Get Fit with Frances	Yes	Sports and Fitness
	glee club, fit kids, tennis	Yes	Sports and Fitness
	Golf League	Yes	Sports and Fitness
	golf league, basketball	Yes	Sports and Fitness
	Gym	Yes	Sports and Fitness
	Gym exercise	Yes	Sports and Fitness
	Gymnastics	Yes	Sports and Fitness
	Gymnastics	Yes	Sports and Fitness
	Gymnastics	Yes	Sports and Fitness
161	Gymnastics	Yes	Sports and Fitness

60	Gymnastics camp. Dance, zumba	Yes	Sports and Fitness
	Gymnastics, ballet. Ballet.	Yes	Sports and Fitness
	gymnastics, preeschool ballet, swimming	Yes	Sports and Fitness
	hockey	Yes	Sports and Fitness
	Indoor soccer	Yes	Sports and Fitness
	indoor soccer	Yes	Sports and Fitness
	Indoor soccer	Yes	Sports and Fitness
	Indoor Soccer and Basketball	Yes	Sports and Fitness
			opens and mines
127	Learn to Swim, Zumba, Pump it Up Fitness	Yes	Sports and Fitness
	little sports and zumba	Yes	Sports and Fitness
	Morning exercise, yoga. Both-instructor is		
29	tops!	Yes	Sports and Fitness
	My son participated in basketball, camp,		
	fitness, parents night out, holiday events,		
	dances	Yes	Sports and Fitness
	My son participated in basketball, camp,		opens and miner
	fitness, parents night out, holiday events,		
	dances	Yes	Sports and Fitness
	danooo	100	
	Open swim at pool, ballet and tap, cheer,		
66	dance, swimming classes. Open swim.	Yes	Sports and Fitness
	performing arts, sports league, sports	100	oports und i filicos
572	classes	Yes	Sports and Fitness
	Physical fitness	Yes	Sports and Fitness
	Physical fitness, yoga, chair yoga. Yoga.	Yes	Sports and Fitness
7.0	Triyerear mineee, yega, enan yega. Tega.	. 00	openio una i miceo
21	Preschool classes. Ball sports and others	Yes	Sports and Fitness
	preschool swimming and soccer	Yes	Sports and Fitness
	Rec Center (weight lifting/workout room)	Yes	Sports and Fitness
	Running groups.	Yes	Sports and Fitness
	Salt Creek Fitness Center	Yes	Sports and Fitness
	scrabble games, senior exercise, yoga,		
	Mon movies	Yes	Sports and Fitness
	skate board class	Yes	Sports and Fitness
	Soccer	Yes	Sports and Fitness
	Soccer	Yes	Sports and Fitness
	Soccer	Yes	Sports and Fitness
	Soccer	Yes	Sports and Fitness
	Soccer	Yes	Sports and Fitness
	Soccer	Yes	Sports and Fitness
	Soccer class.	Yes	Sports and Fitness
	soccer fields	Yes	Sports and Fitness
	soccer y evento del dia del conejo	Yes	Sports and Fitness
	Softball	Yes	Sports and Fitness
472	Softball	Yes	Sports and Fitness
527	softball	Yes	Sports and Fitness
476	Softball	Yes	Sports and Fitness
169	Softball & Zumba	Yes	Sports and Fitness
169	Softball & Zumba	Yes	Sports and Fitness
	Sports and dance	Yes	Sports and Fitness
	Sports camps, basketball	Yes	Sports and Fitness
			ı ·

	Sports classes (swimming and soccer) -		
	both	Yes	Sports and Fitness
	Sports leagues	Yes	Sports and Fitness
	Sports leagues, basketball	Yes	Sports and Fitness
100	Spring Indoor Soccer, Summer Basketball,	163	Oports and ritiless
	Preschool Soccer and Preschool		
	Basketball	Yes	Sports and Fitness
	Strength training, yoga. Yoga.	Yes	Sports and Fitness
	Summer camps, volleyball league, guitar &	100	oports und i filicos
	cheer. Enjoy all of these but the summer		
	camps are my favorite because they help		
466	out a lot during summer break.	Yes	Sports and Fitness
100	cat a for dailing carrillor broak.		Specific dilia i lances
65	Swim lesson and cheerleading class. Both.	Yes	Sports and Fitness
	Swim lessons, tumbling. Both.	Yes	Sports and Fitness
	Swim, cheer. Swim.	Yes	Sports and Fitness
	Swim, Tennis	Yes	Sports and Fitness
	swim/indoor soccer	Yes	Sports and Fitness
	Swimming and basketball camp	Yes	Sports and Fitness
	Swimming, basquetball classes	Yes	Sports and Fitness
	Swimming, soccer	Yes	Sports and Fitness
	Swimming, soccer, community events.		
	Community events.	Yes	Sports and Fitness
	Swimming, soccer. Good organization	Yes	Sports and Fitness
	table tennis	Yes	Sports and Fitness
143	Table Tennis	Yes	Sports and Fitness
204	Table Tennis Salt Creek	Yes	Sports and Fitness
141	Tabletennis	Yes	Sports and Fitness
462	team sports	Yes	Sports and Fitness
337	tennis	Yes	Sports and Fitness
	Tennis	Yes	Sports and Fitness
430	Tennis	Yes	Sports and Fitness
	Tiny tots, basketball, gymnastics, swim		
	class	Yes	Sports and Fitness
	Tuesday and Thursday exercise group	Yes	Sports and Fitness
	Volleyball	Yes	Sports and Fitness
	Volleyball	Yes	Sports and Fitness
	Volleyball	Yes	Sports and Fitness
	Volleyball classes	Yes	Sports and Fitness
	Volleyball league and basketball	Yes	Sports and Fitness
	Walking around CV golf course, playing	V	Charles and Fitness
	golf at CV course	Yes	Sports and Fitness
	weight room	Yes	Sports and Fitness
	Yes, ballet, tap, sports. Yes, all. yes, basketball, ballet. Basketball	Yes Yes	Sports and Fitness
	Yes, soccer	Yes	Sports and Fitness Sports and Fitness
	yes, swimming, soccer. Swimming.	Yes	Sports and Fitness Sports and Fitness
	· · · · · · · · · · · · · · · · · · ·	Yes	Sports and Fitness Sports and Fitness
	Yes, yoga Yes, yoga, zumba. Yoga.	Yes	Sports and Fitness Sports and Fitness
	Yoga	Yes	Sports and Fitness Sports and Fitness
	Yoga	Yes	Sports and Fitness Sports and Fitness
	Yoga	Yes	Sports and Fitness
	Yoga	Yes	Sports and Fitness
292	ı ogu	103	oporto una i unoso

364	Yoga	Yes	Sports and Fitness
	Yoga	Yes	Sports and Fitness
	Yoga	Yes	Sports and Fitness
	Yoga	Yes	Sports and Fitness
	Yoga and gym. Both	Yes	Sports and Fitness
	Yoga and Tae Kwan Do	Yes	Sports and Fitness
	Yoga and writing class	Yes	Sports and Fitness
	yoga at Montevalle	Yes	Sports and Fitness
	yoga di Montevalle yoga class	Yes	Sports and Fitness
	Yoga, acrylic, strength training. Acrylic	Yes	Sports and Fitness
	Yoga, Gentle Yoga	Yes	Sports and Fitness
	Yoga, weight room	Yes	Sports and Fitness
- 000	Yoga; dance, line; strength training. Line	100	Oporto dila i lineso
94	dancing, yoga	Yes	Sports and Fitness
	Youth basketball, gym	Yes	Sports and Fitness
	youth fit	Yes	Sports and Fitness
	zumba	Yes	Sports and Fitness
	zumba	Yes	Sports and Fitness
	zumba	Yes	Sports and Fitness
	Zumba	Yes	Sports and Fitness
	zumba	Yes	Sports and Fitness
	Zumba	Yes	Sports and Fitness
	Zumba	Yes	Sports and Fitness
	zumba	Yes	Sports and Fitness
	Zumba	Yes	Sports and Fitness
	Zumba	Yes	Sports and Fitness
	zumba	Yes	Sports and Fitness
	Zumba - Parent Night out	Yes	Sports and Fitness
	Zumba and kickboxing	Yes	Sports and Fitness
	Zumba, health and wellnes	Yes	Sports and Fitness
	zumba, ice cream social, senior dance,	1.00	oporte and manes
	garden club, bingo, yoga	Yes	Sports and Fitness
	Zumba, kickboxing. Zumba	Yes	Sports and Fitness
	Zumba, miss Fellicia dance. Both	Yes	Sports and Fitness
	Zumba, parent's night out	Yes	Sports and Fitness
	zumba, swim, cheer, special events	Yes	Sports and Fitness
	zumba. basketball, boot camp	Yes	Sports and Fitness
	Little Ninjas, Tlny tots, MOmmy and me		
589	dance, little kickers,	Yes	Youth Sports
	adult sports, youth sports, swim lessons,		
	dance instruction, creative arts, health &		
272	fitness	Yes	Youth Sports
461	AYSO & TBall	Yes	Youth Sports
	AYSO for boys and floaties swim school	Yes	Youth Sports
480	Ballet & little sports of all sorts	Yes	Youth Sports
	baseball 10 and under	Yes	Youth Sports
458	Basketball 13 year old youth	Yes	Youth Sports
	Basketball and Swimming	Yes	Youth Sports
	Basketball for my 3 year old	Yes	Youth Sports
	City Youth Volleyball League	Yes	Youth Sports
	Juvenile sports	Yes	Youth Sports
	kids love soccer for both of my kids	Yes	Youth Sports
421	Kids soccer	Yes	Youth Sports

	learn to swim/youth indoor soccer/adult	l	1 1
	men's softball	Yes	Vouth Sports
	Lil kickers lil Dunkers	Yes	Youth Sports Youth Sports
	Little kickers		·
	Little Kickers Athletics Class	Yes Yes	Youth Sports Youth Sports
	Little league	Yes	Youth Sports
	little sports and zumba	Yes	Youth Sports
241	Ms. Felicia's ballet & Kidz love soccer	Yes	Youth Sports
	My child attends the Chula Vista Lerning		
	Community Charter School and		
	participates on everyday sports, Aquatic		
	and uses the facilties on a daily basis. I		
	love the cleanless and professional		
	attention of the Staff.	Yes	Youth Sports
	My son participated in basketball, camp,		
	fitness, parents night out, holiday events,		
586	dances	Yes	Youth Sports
	Preschool age ballet and soccer. The		
	Ballet was my daughter's favorite. She		
	didn't like the soccer at all and we withdrew		
410	halfway through.	Yes	Youth Sports
	preschool ballet folkorico and preschool		
	sports. They were both awesome. My		
	toddler loved them.	Yes	Youth Sports
	Preschool Tiny Tots, Miss Felicia's Ballet,		
360	Little Kickers, Movie in the Park,	Yes	Youth Sports
353	preschool, dance, sports for 3-5 year olds	Yes	Youth Sports
	sluggers/kickers and kickers /dunkers with		
	Coach Andre at Veterans. He is amazing		
	with the little kids. Patient, motivational		
377	and caring.	Yes	Youth Sports
	Spring Indoor Soccer, Summer Basketball,		
	Preschool Soccer and Preschool		
566	Basketball	Yes	Youth Sports
	Swim and Little Sluggers with Coach		
	Andre. Little Sluggers was the best!! Coach		
205	Andre is fun and talented with kids.	Yes	Youth Sports
	Swim lessons, youth basketball. Swim		
	was a better experience. The bball		
	programs dont work for our girls as boys		
	and girls playing this sport together doesnt		
	allow for the girls to develop as players.	Yes	Youth Sports
	Tiny Tots, Sports for preschoolers	Yes	Youth Sports
407	Toddler Soccer at heritage park	Yes	Youth Sports
	We play weekly softball and my kids have		
	participated in camps and the sports		
	programs.	Yes	Youth Sports
116	Youth baseball, youth basketball	Yes	Youth Sports
	Youth basketball	Yes	Youth Sports

170	Youth basketball	Yes	Youth Sports	
	Youth basketball	Yes	Youth Sports	
	youth basketball	Yes	Youth Sports	
	Youth Basketball	Yes	Youth Sports	
	Youth Basketball	Yes	Youth Sports	
	youth basketball	Yes	Youth Sports	
	Youth Basketball	Yes	Youth Sports	
	youth basketball	Yes	Youth Sports	
	Youth basketball	Yes	Youth Sports	
	Youth basketball	Yes	Youth Sports	
	Youth Basketball 3-5	Yes	Youth Sports	
330	Youth basketball and adult softball. Both	163	Toutil Oports	
102	great!	Yes	Youth Sports	
102	youth basketball and Japanese as a	163	Toutil Opolis	
	second language	Yes	Youth Sports	
330	Youth Basketball League and Skills	163	Toutil Opolis	
	Workshops	Yes	Youth Sports	
	Youth basketball, gym	Yes	Youth Sports	
	Youth sports	Yes	Youth Sports	
	Youth sports	Yes	Youth Sports	
	Youth sports	Yes	Youth Sports	
	youth sports	Yes	Youth Sports	
	Youth Sports (Softball and Soccer)	Yes	Youth Sports	
	Youth sports programs	Yes	Youth Sports	
593	youth sports, family activity, events	Yes	Youth Sports	
363	Youth summer sport camp, youth ballet	163	Toutil Sports	
	and tap, little kickers, karate. Liked karate			
	and little kickers best.	Yes	Youth Sports	
	Did not know they had all this	No	Toutil Sports	Lack of information
	Do not know of them	No		Lack of information
	I did not know	No		Lack of information
	I don't know where or how to sign up.	no		Lack of information
	No, do not know much information of this	110		Lack of information
	problem.	No		Lack of information
	No, haven't known about it.	No		Lack of information
	no, just not on my radar	No		Lack of information
	No, late finding out info	No		Lack of information
	No, not aware of them	No		Lack of information
	No, not promoting enough	No		Lack of information
	Homeless. New to the city (area)	No		New to area
	New to San Diego	No		New to area
46	New to San Diego New to the area, did not know it existed	No		New to area
	No, just moved into area (14 months)	No		New to area
	No, recently moved to San Diego	No		New to area
	because i did not know that we have all	1.10		THOUSE TO GIVE
191	this resources in our community.	No		None/other
192		No		None/other
	Did not participate this summer	No		None/other
	I take care of a grandchild	No		None/other
419		No		None/other
222		No		None/other
	No comment	No		None/other
300	INO COMMITTEM	INO		INOTIE/OUTET

	No information accounts to 11.1.	т т	
	No information resources provided as to	l	
147	where these services can be accessed	No	None/other
	no participe porque no sabia de los		
	programs que se ofrecian.	No	None/other
	No reason	No	None/other
	No specific reason	No	None/other
	No, we live in El Cajon	No	None/other
	No. Don't know why.	No	None/other
	none	No	None/other
	None. Did not participate	No	None/other
	Not able	No	None/other
567	Too hot in rec center during the summer	No	None/other
	We participated in an exercise class and		
	one of the girls was allowed to masturbate		
	during the class!!!	No	None/other
	We signed up and paid and class was		
	cancelled the week after the first class.	No	None/other
505		No	None/other
	No real interest in current topics, we need		Not interested in
252	more youth mentoring teams	No	current programs
			Not interested in
267	No, activities are more toward youth	No	current programs
			Not interested in
601	No, lazy.	No	current programs
			Not interested in
148	No, son in college (UCLA)	No	current programs
			Not interested in
42	No, too old.	No	current programs
			Not interested in
	Nothing appeals to me	No	current programs
	Not enough free time. Not interested in the		Not interested in
	classes offered.	No	current programs
	My children was in a tkd class already	No	Participate elsewhere
	My son's prefer after school activities at		
190	their school	No	Participate elsewhere
	We currently are taking martial arts from a		
	studio instead to try it out. And all the other		
	things we haven't thought to try at the		
224	moment.	No	Participate elsewhere
	We put our kids in swim class at YMCA		
	because I was unable to do 5 days per		
307	week of swim class.	No	Participate elsewhere
			Scheduling conflict/too
513	didn't fit with my schedule	No	busy
	Have been unable to as there aren't too		
	many classes that our family can attend		
	during our evening availability. I work		
	fulltime and many kids activities (for 3-5 yr		
	age range) usually occur before 5 pm.		
	Also, it would be nice for a Yoga class in		
	the evening in my area - Eastlake area		Scheduling conflict/too
	facilities are not worth the drive.	No	busy

	Have had no time due to personal		Scheduling conflict/too
258	commitments.	No	busy
	Have not taken classes recently as		Scheduling conflict/too
	summer vacation plans caused conflict	No	busy
	i work. 6-7 pm daily sched of zumba or		
	belly dance or kickboxing would be nice.		Scheduling conflict/too
346	but there's none.	No	busy
	Life has gotten too busy for any adult team		
	participation, daughter does gymnastics		
	elsewhere, sons basketball season was so		
	disorganized I haven't wanted to try		Scheduling conflict/too
525	another youth leauge	No	busy
	, ,		Scheduling conflict/too
268	no time	No	busy
			Scheduling conflict/too
612	No time.	No	busy
			Scheduling conflict/too
229	no, have not had time	No	busy
	,		Scheduling conflict/too
24	No, my husband and I haven't had time	No	busy
			Scheduling conflict/too
610	No, not enough convenient choices	No	busy
			Scheduling conflict/too
327	no, too busy with sports now.	No	busy
			Scheduling conflict/too
593	No, working.	No	busy
	No. Times are not condusive with work		Scheduling conflict/too
274	schedule	No	busy
	Not enough free time. Not interested in the		Scheduling conflict/too
244	classes offered.	No	busy
			Scheduling conflict/too
20	Time committments	No	busy
			Scheduling conflict/too
145	We've been too busy lately.	No	busy
			Scheduling conflict/too
285	Activity hours are during school hours	No	busy
			Scheduling conflict/too
	Conflicts with current sports schedule	No	busy
7	Fees too high	No	Too expensive
388	Costo	No	Too expensive

Question 12: Please check ALL the recreation facilities in Chula Vista that you or any member of your household has used or visited within the past six months

answered question skipped question

921 219

Answer Options	Response Count	Response Percent
Montevalle Recreation Center	282	11%
Salt Creek Recreation Center	262	10%
Loma Verde Aquatic Center	221	9%
Veterans Recreation Center	190	8%
Heritage Recreation Center	185	7%
Park or other	185	7%
Parkway Aquatic Center	154	6%
Soccer fields	130	5%
Mt. San Miguel Park	127	5%
Parkway Community Center	124	5%
Norman Park Senior Center	123	5%
Loma Verde Recreation Center	117	5%
Otay Recreation Center	102	4%
Parkway Gymnasium	90	4%
Memorial Bowl	72	3%
Chula Vista Woman's Club	71	3%
Youth baseball/softball diamonds	44	2%
Adult baseball/softball diamonds	39	2%
Roller Hockey Facility - Sunset View Park	15	1%
TOTAL	2533	

Park or other responses		
Answer Options	Response	Response
Aliswei Options	Percent	Count
Rohr Park	21	10.2%
Mountain Hawk Park	18	8.7%
Heritage Park	13	6.3%
?	12	5.8%
None	12	5.8%
Montevalle Park	6	2.9%
Various Parks	6	2.9%
Eucalyptus Park	5	2.4%
Friendship Park	5	2.4%
Horizon Park	5	2.4%
J St Marina	5	2.4%
Salt Creek Park	5	2.4%
Sunset View Park	5	2.4%
All Seasons Park	4	1.9%
Chula Vista Library	4	1.9%
Mt. San Miguel Park	4	1.9%
Otay Park	4	1.9%
Voyager Park	4	1.9%

TOTAL	206	
Windingwalk Park	1	0.5%
Sunridge Park	1	0.5%
Sunbow Park	1	0.5%
Silverwing Park	1	0.5%
SDGE park	1	0.5%
San Miguel Ranch	1	0.5%
Parkway	1	0.5%
Otay Ranch One	1	0.5%
Norman Park Senior Center	1	0.5%
Memorial Bowl	1	0.5%
Marisol Park	1	0.5%
Luckie Waller Silverwing Park	1	0.5%
Los Ninos Park	1	0.5%
Harvest Park	1	0.5%
Halecrest Park	1	0.5%
Gayle McCandlis Park	1	0.5%
Eastlake Green	1	0.5%
Countryside Park	1	0.5%
Cottonwood	1	0.5%
Clearview	1	0.5%
Chula Vista Park	1	0.5%
Bonita Library	1	0.5%
Bayside Park	1	0.5%
Bay Park	1	0.5%
Wing Park	2	1.0%
Tiffany Park	2	1.0%
Santa Venetia Park	2	1.0%
Rancho Del Rey Park	2	1.0%
NA	2	1.0%
Montgomery Waller Park	2	1.0%
Mackenzie Creek Park	2	1.0%
Howard Lane Park	2	1.0%
Hilltop Park	2	1.0%
Harborside Park	2	1.0%
Greg Rogers Park	2	1.0%
Explorer Park	2	1.0%
4th Avenue Park	2	1.0%
Veteran's Park	3	1.5%
Terra Nova Park	3	1.5%
Paseo del Rey Park	3	1.5%
Montevalle	3	1.5%
Marina View Park	3	1.5%
Discovery Park	3	1.5%

Number	Park or other	Categories
44	Dreams for Change	?
75	Hantede parkway	?
74	Park	?
122	Satellite	?
98	sports and rec	?
	Those places are very convenient and clean.	?
158	Unromantic Park senior	?
160	4th ave by d street. Family party	4th Avenue Park
	Dog park on 4th	4th Avenue Park
	All Seasons Park	All Seasons Park
166	All Seasons Park	All Seasons Park
	FOUR SEASONS	All Seasons Park
	Park by veterans school mountain hawk park	All Seasons Park
	Bay Park	Bay Park
	Bayside - morning walks	Bayside Park
	Bayside Park	Bayside Park
	Bonita Library	Bonita Library
	C.V. Library	Chula Vista Library
	Chula Vista Library and Park	Chula Vista Library
37	Chula Vista South Branch library - took tai chi sponsored	Citala vista Library
17	by HASA	Chula Vista Library
	F Street Library	Chula Vista Library Chula Vista Library
	•	Chula Vista Library Chula Vista Park
	CV park Clearview	
		Clearview
	Cottonwood Countrieido Port	Country side Doub
	Countryside Park	Countryside Park
	Discovery	Discovery Park
	Discovery	Discovery Park
	Discovery and explorer parks	Discovery Park
	eastlake green	Eastlake Green
	Dog Park at Eucalyptus Park, J St Marina	Eucalyptus Park
	Eucaliptus Park	Eucalyptus Park
	Eucalyptus park	Eucalyptus Park
	Eucalyptus Park	Eucalyptus Park
	Euclalyptus Park	Eucalyptus Park
	Explorer	Explorer Park
	Explorer Park, Voyager, Discovery, Bayfront	Explorer Park
	Friendship Park (adjacent to the Library)	Friendship Park
	Friendship Park (Civic Library)	Friendship Park
	Friendship park, J street marina/Bayfront park	Friendship Park
	Friendship, Entrada	Friendship Park
	Park behind F street Chula Vista Library	Friendship Park
	Gayle mcCandlis, Seribon	Gayle McCandlis Park
	Greg Rogers	Greg Rogers Park
	Greg Rogers	Greg Rogers Park
	near Halecrest Elementary	Halecrest Park
	Harborside Park	Harborside Park
	Harborside Park	Harborside Park
136	Harvest,	Harvest Park

120	Veterans , Heritage, Saltcreek	Heritage Park
	Heritage, Harvest, Montevalle, All Seasons, Santa Venetia	Heritage Park
	heratige park & paseo del rey parkway?	Heritage Park
	Heritage	<u> </u>
	heritage	Heritage Park Heritage Park
	•	Ü
	Heritage	Heritage Park
	Heritage park	Heritage Park
	Heritage Park	Heritage Park
	Heritage Park	Heritage Park
	heritage, rohr, greg Rogers	Heritage Park
	Heritage, salt creek, Mountain Hawk	Heritage Park
	Heritage, sunset	Heritage Park
	Horizon, Heritage, All Seasons	Heritage Park
	Hilltop	Hilltop Park
	hilltop park	Hilltop Park
	Horizon	Horizon Park
	Horizon	Horizon Park
	Horizon	Horizon Park
	Horizon Park	Horizon Park
	Horizon park	Horizon Park
	Howard Lane	Howard Lane Park
	Howard Lane	Howard Lane Park
	J st	J St Marina
	J Street Marina	J St Marina
	J Street Marina	J St Marina
	J Street Marina	J St Marina
	J Street Park, Eucalyptus Park	J St Marina
	Los Ninos Park	Los Ninos Park
	Lucky Waller Silverwing	Luckie Waller Silverwing Park
	Mackenzie Creek	Mackenzie Creek Park
	Mackenzie Creek Park	Mackenzie Creek Park
	Marina	Marina View Park
34	Marina	Marina View Park
	Marina View Park, Santa Venetia Park, Sunridge Park,	
144	Horizon Park	Marina View Park
	Marisol Park in my neighborhood	Marisol Park
84	hilltop, halecrest, friendship, memorial bowl parks	Memorial Bowl
190	Mountain Hawk, Bayside, Montevalle	Montevalle
	parks along Chula Vista's bayfront, Friendship Park,	
106	Montevalle, Salt Creek, Memorial	Montevalle
48	Rohr Park, Montevalle	Montevalle
181	Heritage, Harvest, Montevalle, All Seasons, Santa Venetia	Montevalle Park
	Montavalle Park; Rohr Park	Montevalle Park
47	Montevalle	Montevalle Park
134	Montevalle	Montevalle Park
	Montevalle Softball Field and Discovery Park	Montevalle Park
	Montevalle, Cottonwood, Salt Creek	Montevalle Park
	montgomery park,	Montgomery Waller Park
	montgomery waller rec cent	Montgomery Waller Park
	Mount Hawk Park	Mountain Hawk Park
	mountain hawk	Mountain Hawk Park
	Mountain Hawk	Mountain Hawk Park

	Mountain Hawk	Mountain Hawk Park
	Mountain Hawk	Mountain Hawk Park
	Mountain hawk	Mountain Hawk Park
	Mountain Hawk	Mountain Hawk Park
	Mountain Hawk	Mountain Hawk Park
	Mountain Hawk and many other parks	Mountain Hawk Park
	Mountain hawk park	Mountain Hawk Park
	Mountain Hawk Park	Mountain Hawk Park
	mountain hawk park	Mountain Hawk Park
	Mountain Hawk Park	Mountain Hawk Park
	Mountain Hawk Park	Mountain Hawk Park
	Mountain Hawk Park	Mountain Hawk Park
	Mountain Hawk Park	Mountain Hawk Park
	Mountain hawk park	Mountain Hawk Park
	Mountain Hawk, Rohr	Mountain Hawk Park
	Horizon, Veterans Park, All Seasons Park, Mtn Hawk, Mt	
	Miguel	Mt. San Miguel Park
	Mt. San Miguel, Roca Park	Mt. San Miguel Park
	regularly climbed to the flag on Mt. Miguel till the rich	
	people bullied the city into closing iy	Mt. San Miguel Park
	Sunset View Park, Mountain Hawk Park, Mt Miguel Park	Mt. San Miguel Park
	My students have participated in your programs	NA
	Need to clean up Lauderbach Park	NA
11		None
64		None
90		None
	Have not visited	None
	N/A	None
138		None
	No	None
	None	None
23	Norman Center	Norman Park Senior Center
	Hiltop Park, Otay Park, Connoley Park, Castle Park area?,	
	J st Marina Park, etc	Otay Park
	Otay Park	Otay Park
	Otay park	Otay Park
	Otay park	Otay Park
	Otay Ranch One - Swimming pool	Otay Ranch One
	Parkway Chula Vista	Parkway
	Paseo deal Rey	Paseo del Rey Park
	Paseo del Rey	Paseo del Rey Park
	Paseo Del Rey Park, and J Street Marina	Paseo del Rey Park
	Parks in Rancho del Rey	Rancho Del Rey Park
	Rancho Del Rey Park	Rancho Del Rey Park
	Rhor	Rohr Park
	Roar Park	Rohr Park
	Rohr	Rohr Park
112	Rohr	Rohr Park

130	Rohr	Rohr Park
	Rohr	Rohr Park
	Rohr Park	
		Rohr Park
	Rohr Park	Rohr Park
	Rohr Park for the doggie classes	Rohr Park
	Rohr, Discovery-Rice canyon, Mountain hawk park.	Rohr Park
	Rohr, Hilltop	Rohr Park
	Rohr.	Rohr Park
169	Montevalle, Cottonwood, Salt Creek	Salt Creek Park
405	parks along Chula Vista's bayfront, Friendship Park,	Out Out Dat
	Montevalle, Salt Creek, Memorial	Salt Creek Park
	Heritage, salt creek, Mountain Hawk	Salt Creek Park
	Salt creek	Salt Creek Park
	Salt Creek park	Salt Creek Park
	San Miguel Ranch	San Miguel Ranch
	Santa Venetia	Santa Venetia Park
	Santa Venetia park, Windingwalk Park, All Seasons park	Santa Venetia Park
	SDGE park	SDGE park
	silverwing park, montgomery park SUNBOW PARK	Silverwing Park Sunbow Park
	Sunridge Park, Voyager Sunset Park, Mountain Hawk Park, the hiking trails	Sunridge Park Sunset View Park
	Sunset View	1
		Sunset View Park Sunset View Park
	Sunset View Park	Sunset View Park
	Sunset view park	Sunset View Park
	Sunset View, Chula Vista Community	ISHINSET VIEW PARK
	Tarre Nave	
	Terra Nova	Terra Nova Park
177	Terra Nova Park, Marisol Park, Mountain Hawk Park	Terra Nova Park Terra Nova Park
177	Terra Nova Park, Marisol Park, Mountain Hawk Park Tierra nova	Terra Nova Park
177	Terra Nova Park, Marisol Park, Mountain Hawk Park Tierra nova Tiffany Park, Discovery Park, Sunset View Park, Voyager	Terra Nova Park Terra Nova Park
177 59	Terra Nova Park, Marisol Park, Mountain Hawk Park Tierra nova Tiffany Park, Discovery Park, Sunset View Park, Voyager Park, Bonita Long Canyon Park, Horizon Park, Harvest	Terra Nova Park Terra Nova Park Terra Nova Park
177 59 18	Terra Nova Park, Marisol Park, Mountain Hawk Park Tierra nova Tiffany Park, Discovery Park, Sunset View Park, Voyager Park, Bonita Long Canyon Park, Horizon Park, Harvest Park, Rohr Park	Terra Nova Park Terra Nova Park Terra Nova Park Tiffany Park
177 59 18 79	Terra Nova Park, Marisol Park, Mountain Hawk Park Tierra nova Tiffany Park, Discovery Park, Sunset View Park, Voyager Park, Bonita Long Canyon Park, Horizon Park, Harvest Park, Rohr Park tiffany, sweetwater park, bonita park,	Terra Nova Park Terra Nova Park Terra Nova Park Terra Nova Park Tiffany Park Tiffany Park
177 59 18 79 174	Terra Nova Park, Marisol Park, Mountain Hawk Park Tierra nova Tiffany Park, Discovery Park, Sunset View Park, Voyager Park, Bonita Long Canyon Park, Horizon Park, Harvest Park, Rohr Park tiffany, sweetwater park, bonita park, All of them in the community	Terra Nova Park Terra Nova Park Terra Nova Park Tiffany Park Tiffany Park Various Parks
177 59 18 79 174 58	Terra Nova Park, Marisol Park, Mountain Hawk Park Tierra nova Tiffany Park, Discovery Park, Sunset View Park, Voyager Park, Bonita Long Canyon Park, Horizon Park, Harvest Park, Rohr Park tiffany, sweetwater park, bonita park, All of them in the community Different parks in Chula Vista, Otay Ranch and Eastlake.	Terra Nova Park Terra Nova Park Terra Nova Park Tiffany Park Tiffany Park Various Parks Various Parks
177 59 18 79 174 58 150	Terra Nova Park, Marisol Park, Mountain Hawk Park Tierra nova Tiffany Park, Discovery Park, Sunset View Park, Voyager Park, Bonita Long Canyon Park, Horizon Park, Harvest Park, Rohr Park tiffany, sweetwater park, bonita park, All of them in the community Different parks in Chula Vista, Otay Ranch and Eastlake. kids playgrounds	Terra Nova Park Terra Nova Park Terra Nova Park Tiffany Park Tiffany Park Various Parks Various Parks Various Parks
177 59 18 79 174 58 150 193	Terra Nova Park, Marisol Park, Mountain Hawk Park Tierra nova Tiffany Park, Discovery Park, Sunset View Park, Voyager Park, Bonita Long Canyon Park, Horizon Park, Harvest Park, Rohr Park tiffany, sweetwater park, bonita park, All of them in the community Different parks in Chula Vista, Otay Ranch and Eastlake. kids playgrounds Many parks	Terra Nova Park Terra Nova Park Terra Nova Park Tiffany Park Tiffany Park Various Parks Various Parks Various Parks Various Parks Various Parks
177 59 18 79 174 58 150 193 28	Terra Nova Park, Marisol Park, Mountain Hawk Park Tierra nova Tiffany Park, Discovery Park, Sunset View Park, Voyager Park, Bonita Long Canyon Park, Horizon Park, Harvest Park, Rohr Park tiffany, sweetwater park, bonita park, All of them in the community Different parks in Chula Vista, Otay Ranch and Eastlake. kids playgrounds Many parks Multiple psrks	Terra Nova Park Terra Nova Park Terra Nova Park Tiffany Park Tiffany Park Various Parks
177 59 18 79 174 58 150 193 28	Terra Nova Park, Marisol Park, Mountain Hawk Park Tierra nova Tiffany Park, Discovery Park, Sunset View Park, Voyager Park, Bonita Long Canyon Park, Horizon Park, Harvest Park, Rohr Park tiffany, sweetwater park, bonita park, All of them in the community Different parks in Chula Vista, Otay Ranch and Eastlake. kids playgrounds Many parks Multiple psrks Various Parks	Terra Nova Park Terra Nova Park Terra Nova Park Tiffany Park Tiffany Park Various Parks Various Parks Various Parks Various Parks Various Parks
177 59 18 79 174 58 150 193 28 81	Terra Nova Park, Marisol Park, Mountain Hawk Park Tierra nova Tiffany Park, Discovery Park, Sunset View Park, Voyager Park, Bonita Long Canyon Park, Horizon Park, Harvest Park, Rohr Park tiffany, sweetwater park, bonita park, All of them in the community Different parks in Chula Vista, Otay Ranch and Eastlake. kids playgrounds Many parks Multiple psrks Various Parks Horizon, Veterans Park, All Seasons Park, Mtn Hawk, Mt	Terra Nova Park Terra Nova Park Terra Nova Park Tiffany Park Tiffany Park Various Parks
177 59 18 79 174 58 150 193 28 81	Terra Nova Park, Marisol Park, Mountain Hawk Park Tierra nova Tiffany Park, Discovery Park, Sunset View Park, Voyager Park, Bonita Long Canyon Park, Horizon Park, Harvest Park, Rohr Park tiffany, sweetwater park, bonita park, All of them in the community Different parks in Chula Vista, Otay Ranch and Eastlake. kids playgrounds Many parks Multiple psrks Various Parks Horizon, Veterans Park, All Seasons Park, Mtn Hawk, Mt Miguel	Terra Nova Park Terra Nova Park Terra Nova Park Terra Nova Park Tiffany Park Tiffany Park Various Parks
177 59 18 79 174 58 150 193 28 81	Terra Nova Park, Marisol Park, Mountain Hawk Park Tierra nova Tiffany Park, Discovery Park, Sunset View Park, Voyager Park, Bonita Long Canyon Park, Horizon Park, Harvest Park, Rohr Park tiffany, sweetwater park, bonita park, All of them in the community Different parks in Chula Vista, Otay Ranch and Eastlake. kids playgrounds Many parks Multiple psrks Various Parks Horizon, Veterans Park, All Seasons Park, Mtn Hawk, Mt	Terra Nova Park Terra Nova Park Terra Nova Park Tiffany Park Tiffany Park Various Parks

94	voyager	Voyager Park
5	Voyager, open space preserves for geocaching	Voyager Park
125	Voyager Park	Voyager Park
6	voyger	Voyager Park
	Windingwalk Park	Windingwalk Park
	Wing Park	Wing Park
	Wing Park	Wing Park
1	Badminton	?
92	Bonita	?
43	Chula Vista Adult School	?
131	Coach Andre's classes!	?
187	hiking trails	?

Question 13: From the list in Question 12 above, which THREE facilities are MOST IMPORTANT to you and members of your household? Please select your 1st, 2nd, and 3rd choices.

answered question 816 skipped question 324

1st Choice Answer Options	Response Count	Response Percent
Montevalle Recreation Center	109	13.3%
Park or Other	104	12.7%
Norman Park Senior Center	86	10.5%
Salt Creek Recreation Center	77	9.4%
Veterans Recreation Center	64	7.8%
Loma Verde Aquatic Center	53	6.5%
Heritage Recreation Center	48	5.9%
Parkway	46	5.6%
Loma Verde	41	5.0%
Parkway Aquatic Center	35	4.3%
Soccer fields	32	3.9%
Parkway Community Center	26	3.2%
Mt. San Miguel Park	25	3.1%
Otay Recreation Center	20	2.4%
Loma Verde Recreation Center	16	2.0%
Chula Vista Women's Club	10	1.2%
Parkway Gymnasium	8	1.0%
NA	5	0.6%
Memorial Bowl	3	0.4%
Adult baseball/softball fields	3	0.4%
Parkway Community Center and Parkway Ad	2	0.2%
Loma Verde	1	0.1%
Parkway Gymnasium and Aquatic Center	1	0.1%
Salt Creek Recreation Center and Park	1	0.1%
Youth baseball/softball diamonds	1	0.1%
TOTAL	817	

1st Choice Park or Other Responses	Response Count	Response Percent
Other	26	26.8%
Swimming/Aquatic Facilities	12	12.4%
Parks	12	12.4%
Rohr Park	7	7.2%
Sunset View Park	4	4.1%
Discovery Rice Canyon Park	3	3.1%
Horizon Park	3	3.1%
Mountain Hawk Park	3	3.1%
Veterans Park	3	3.1%
Chula Vista Community Park	3	3.1%
Bayside Park	2	2.1%

Children's Park	2	2.1%
Dog Park	2	2.1%
Park view	2	2.1%
Tierra Nova Park	2	2.1%
Voyager Park	2	2.1%
All Seasons	1	1.0%
Clearview	1	1.0%
Explorer Park	1	1.0%
Friendship Park	1	1.0%
Hilltop Park	1	1.0%
J Street Marina	1	1.0%
McCandlis Park	1	1.0%
Paseo del Rey Park	1	1.0%
Santa Venetia Park	1	1.0%
	97	

2nd Choice Answer Options	Response	Response
	Count	Percent
NA	154	18.9%
Salt Creek Recreation Center	91	11.2%
Park or Other	88	10.8%
Montevalle Recreation Center	87	10.7%
Veterans Recreation Center	59	7.2%
Heritage Recreation Center	55	6.7%
Loma Verde	39	4.8%
Parkway	29	3.6%
Parkway Aquatic Center	28	3.4%
Otay Recreation Center	26	3.2%
Loma Verde Aquatic Center	24	2.9%
Chula Vista Woman's Club	20	2.5%
Norman Park Senior Center	20	2.5%
Soccer Fields	20	2.5%
Loma Verde Recreation Center	15	1.8%
Memorial Bowl	15	1.8%
Mt. San Miguel Park	15	1.8%
Parkway Community Center	12	1.5%
Parkway Gymnasium	11	1.3%
Youth Baseball/softball diamonds	5	0.6%
Adult Baseball/Softball Diamonds	1	0.1%
Parkway Gymnasium	1	0.1%
Softball fields	1	0.1%
More activities for disabled adults	0	0.0%
TOTAL	816	

2nd Choice Park or Other Responses	Response	Response
	Count	Percent
Other	37	42.0%
Parks	9	10.2%
Mountain Hawk Park	8	9.1%
Rohr Park	7	8.0%
Swimming/Aquatic Facilities	4	4.5%

Chula Vista Community Park	3	3.4%
Discovery Rice Canyon Park	2	2.3%
Heritage Park	2	2.3%
J Street Marina	2	2.3%
All Seasons Park	1	1.1%
eucalyptus park	1	1.1%
Explorer Park	1	1.1%
Harvest Park	1	1.1%
MacKenzie Creek Park	1	1.1%
Marina Park	1	1.1%
Marisol Park	1	1.1%
Montgomery Park	1	1.1%
Santa Venetia Park	1	1.1%
Silverwing Park	1	1.1%
Sunset Park	1	1.1%
Tierra Nova Park	1	1.1%
Voyager Park	1	1.1%
Windingwalk Park	1	1.1%
TOTAL	88	

2rd Chaige Anguar Options	Response	Response
3rd Choice Answer Options	Count	Percent
NA	296	36%
Park or Other	94	11%
Heritage Recreation Center	51	6%
Salt Creek Recreation Center	47	6%
Veterans Recreation Center	42	5%
Montevalle Recreation Center	36	4%
Otay Recreation Center	34	4%
Parkway Aquatic Center	29	4%
Loma Verde	25	3%
Mt. San Miguel Park	23	3%
Soccer Fields	23	3%
Parkway	22	3%
Norman Park Senior Center	18	2%
Memorial Bowl	15	2%
Parkway Community Center	14	2%
Parkway Gymnasium	12	1%
Loma Verde Aquatic Center	10	1%
Chula Vista Woman's Club	8	1%
Adult baseball/softball diamonds	6	1%
Loma Verde Recreation Center	5	1%
Roller hockey facility - Sunset View Park	3	0%
Youth baseball/softball diamonds	3	0%
Parkway or Loma Verde	1	0%
Parkway or Loma Verde Aquatic center	1	0%
TOTAL	818	

3rd Choice Park or Other Responses	Response Count	Response Percent
Other	40	42.6%

Mountain Hawk Park	10	10.6%
Parks	10	10.6%
Swimming/Aquatic Facilities	5	5.3%
Veterans Park	5	5.3%
Hilltop Park	3	3.2%
Rohr Park	3	3.2%
Friendship Park	2	2.1%
McKenzie Creek Park	2	2.1%
Sunset View Park	2	2.1%
Chula Vista Community Park	1	1.1%
Countryside Park	1	1.1%
Del Rey Canyon Park	1	1.1%
Discovery Rice Canyon Park	1	1.1%
Explorer Park	1	1.1%
Greg Rogers Park	1	1.1%
Luckie Waller Park	1	1.1%
Marisol Park	1	1.1%
Salt Creek Park	1	1.1%
Sunridge Park	1	1.1%
Voyager Park	1	1.1%
Windingwalk Park	1	1.1%
TOTAL	94	

1 Salt Creek 2 Montevalle Park & Rec. Center 3 Montevalle Park & Rec. Center 4 Dance 5 Zumba Park or Other 6 Programs for adults 7 Parkway Pool 8 Gymnastics 9 Park or Other 9 Park or Other 9 Parkway Aquatic Center 9 Parkway center 9 Parkway center 11 Soccer 12 Loma Verde 13 Parkway Aquatic Center 14 Parkway 15 Swimming 15 Swimming 16 Library 17 Norman Park Senior Center 18 Norman Park Senior Center 19 Norman Park Senior Center 10 Norman Park Senior Center 11 Norman Park Senior Center 12 Norman Park 13 Norman Park 14 Parkway 15 Swimming 15 Norman Park Senior Center 16 Parkway 17 Norman Park Senior Center 18 Norman 19 Norman Park Senior Center 20 Norman Park Senior Center 21 Norman Park Senior Center 22 Norman 23 Parkway 24 Parkway Aquatic Center 25 Otay 26 Pool 27 Norman Park 28 Parkway Aquatic Center 29 Norman Park 29 Norman Park 29 Norman Park 30 Watercolors 20 Norman Park Senior Center 21 Norman Park 29 Norman Park 29 Norman Park 29 Norman Park 29 Norman Park 30 Watercolors 31 Norman Park Senior Center 32 Seniors 33 Norman Park Senior Center 34 Norman Park Senior Center 35 Norman Park Senior Center 36 Norman Park Senior Center 37 Norman Park Senior Center 38 Norman Park Senior Center 39 Norman Park Senior Center 30 Watercolors 31 Norman Park Senior Center 33 Norman Park Senior Center	
2 Montevalle Park & Rec. Center 3 Montevalle Montevalle Recreation Center 4 Dance Park or Other Other 5 Zumba Park or Other Other 6 Programs for adults Park or Other 7 Parkway Pool Parkway Aquatic Center 8 Gymnastics Park or Other Other 9 Parkway center Parkway 10 Sports leagues Park or Other 11 Soccer Soccer fields 12 Loma Verde Loma Verde 13 Parkway Aquatic Center Parkway 15 Swimming Park or Other Swimming/Aquatic F 16 Library Park Senior Center 18 Norman Park Senior Center 19 Norman Park Senior Center 19 Norman Park Senior Center 10 Norman Park Senior Center 11 Norman Park Senior Center 12 Norman Park Senior Center 13 Norman Park Senior Center 14 Parkway Parkway 15 Swimming Park or Other Other 16 Library Park or Other 17 Norman Park Senior Center 18 Norman Park Senior Center 19 Norman Park Senior Center 10 Norman Park Senior Center 11 Norman Park Senior Center 12 Norman Park Senior Center 13 Parkway 14 Parkway Parkway 15 Swimming Park Senior Center 16 Library Park Senior Center 17 Norman Park Senior Center 18 Norman Park Senior Center 19 Norman Park Senior Center 19 Norman Park Senior Center 19 Norman Park Senior Center 20 Norman Park Senior Center 21 Norman Park Senior Center 22 Norman Park Senior Center 23 Parkway 24 Parkway Aquatic Center 25 Otay Otay Recreation Center 26 Pool Park or Other Swimming/Aquatic F 27 Norman Park Norman Park Senior Center 28 Parkway Gymnasium 29 Norman Park Center Norman Park Senior Center 30 Watercolors Park or Other Norman Park Senior Center 31 Norman Park Senior Center 32 Norman Park Senior Center	
4 Dance Park or Other Other 5 Zumba Park or Other Other 6 Programs for adults Park or Other Other 7 Parkway Pool Parkway Aquatic Center 8 Gymnastics Park or Other Other 9 Parkway center Parkway 10 Sports leagues Park or Other Other 11 Soccer Soccer fields 12 Loma Verde Loma Verde 13 Parkway Aquatic Center Parkway 15 Swimming Park or Other Swimming/Aquatic Fields 16 Library Park Senior Norman Park Senior Center 18 Norman Park Senior Norman Park Senior Center 19 Norman Park Senior Norman Park Senior Center 20 Norman Park Senior Norman Park Senior Center 21 Norman Park Senior Norman Park Senior Center 22 Norman Norman Park Senior Center 23 Parkway 24 Parkway Aquatic Center Parkway 25 Otay Parkway 26 Pool Park or Other Swimming/Aquatic Fields Parkway 27 Norman Park Senior Center 28 Parkway Aquatic Center Norman Park Senior Center 29 Norman Park Senior Center 20 Norman Park Senior Center 21 Norman Park Senior Center 22 Norman Norman Park Senior Center 23 Parkway Parkway 24 Parkway Aquatic Center Parkway Aquatic Center 25 Otay Otay Recreation Center 26 Pool Park or Other Swimming/Aquatic Fields Parkway Gymnasium 29 Norman Park Center Norman Park Senior Center 30 Watercolors Park or Other Other 31 Norman Park Senior Center 32 Parkway Gymnasium Parkway Gymnasium 39 Norman Park Senior Center Norman Park Senior Center 31 Norman Park Senior Center Norman Park Senior Center 32 Seniors Park or Other Other 33 Norman Center Norman Park Senior Center	
5 Zumba Park or Other Other 6 Programs for adults Park or Other Other 7 Parkway Pool Parkway Aquatic Center 8 Gymnastics Park or Other Other 9 Parkway center Parkway 10 Sports leagues Park or Other Other 11 Soccer Soccer fields 12 Loma Verde Loma Verde 13 Parkway Aquatic Center Parkway 15 Swimming Park or Other Swimming/Aquatic Fibrary Park or Other 17 Norman Park Senior Norman Park Senior Center 18 Norman Norman Park Senior Center 19 Norman Park Senior Norman Park Senior Center 20 Norman Park Senior Norman Park Senior Center 21 Norman Park Senior Norman Park Senior Center 22 Norman Park Senior Norman Park Senior Center 23 Parkway 24 Parkway Parkway 26 Parkway Parkway 27 Parkway Aquatic Center Parkway Aquatic Center 28 Otay Otay Recreation Center 29 Norman Park Norman Park Senior Center 29 Norman Park Norman Park Senior Center 29 Norman Park Senior Parkway 20 Parkway Parkway 21 Parkway Aquatic Center Parkway Aquatic Center 25 Otay Otay Recreation Center 26 Pool Park or Other Swimming/Aquatic Farkway Gymnasium 29 Norman Park Center Norman Park Senior Center 30 Watercolors Park or Other Other 31 Norman Park Senior Center 32 Seniors Park or Other 33 Norman Park Senior Center	
6 Programs for adults Park or Other Other 7 Parkway Pool Parkway Aquatic Center 8 Gymnastics Park or Other Other 9 Parkway center Parkway 10 Sports leagues Park or Other Other 11 Soccer Soccer fields 12 Loma Verde Loma Verde 13 Parkway Aquatic Center Parkway 15 Swimming Park or Other Swimming/Aquatic F 16 Library Park or Other Other 17 Norman Park Senior Norman Park Senior Center 19 Norman Center Norman Park Senior Center 20 Norman Park Senior Norman Park Senior Center 21 Norman Park Senior Norman Park Senior Center 22 Norman Norman Park Senior Center 23 Parkway Parkway 24 Parkway Parkway 24 Parkway Aquatic Center Parkway Aquatic Center 25 Otay Otay Park or Other Swimming/Aquatic F 27 Norman Park Norman Park Senior Center 28 Parkway Gymnasium Park Senior Center 29 Norman Park Norman Park Senior Center 21 Norman Park Senior Parkway Aquatic Center 25 Otay Otay Recreation Center 26 Pool Park or Other Swimming/Aquatic F 27 Norman Park Norman Park Senior Center 28 Parkway Gymnasium Parkway Gymnasium 29 Norman Park Center Norman Park Senior Center 30 Watercolors Park or Other Other 31 Norman Park Senior Center 32 Seniors Park or Other Other 33 Norman Park Senior Center	
7 Parkway Pool Parkway Aquatic Center 8 Gymnastics Park or Other Other 9 Parkway center Parkway 10 Sports leagues Park or Other Other 11 Soccer Soccer fields 12 Loma Verde Loma Verde 13 Parkway Aquatic Center Parkway Aquatic Center 14 Parkway Aquatic Center Parkway Aquatic Center 15 Swimming Park or Other Swimming/Aquatic Fall Library Park or Other Other 17 Norman Park Senior Norman Park Senior Center 18 Norman Norman Park Senior Center 19 Norman Center Norman Park Senior Center 20 Norman Park Senior Center Norman Park Senior Center 21 Norman Park Senior Norman Park Senior Center 22 Norman Norman Park Senior Center 23 Parkway Parkway Parkway 24 Parkway Aquatic Center Parkway Parkway Parkway Aquatic Center 25 Otay Otay Recreation Center 26 Pool Park or Other Swimming/Aquatic Farkway Gymnasium Park Senior Center 28 Parkway Gymnasium Park Senior Center 30 Watercolors Park or Other Other 31 Norman Park Senior Center 32 Seniors Park or Other Other 33 Norman Center Norman Park Senior Center 34 Norman Park Senior Center	
8 Gymnastics Park or Other Other 9 Parkway center Parkway 10 Sports leagues Park or Other Other 11 Soccer Soccer fields 12 Loma Verde Loma Verde 13 Parkway Aquatic Center Parkway Aquatic Center 14 Parkway Parkway Parkway 15 Swimming Park or Other Swimming/Aquatic F 16 Library Park or Other Other 17 Norman Park Senior Norman Park Senior Center 18 Norman Norman Park Senior Center 19 Norman Center Norman Park Senior Center 20 Norman Park Senior Norman Park Senior Center 21 Norman Park Senior Norman Park Senior Center 22 Norman Norman Park Senior Center 23 Parkway Parkway Parkway 24 Parkway Aquatic Center Parkway Aquatic Center 25 Otay Otay Recreation Center 26 Pool Park or Other Swimming/Aquatic F 27 Norman Park Norman Park Senior Center 28 Parkway Gymnasium Park Senior Center 30 Watercolors Park or Other Other 31 Norman Park Senior Center 32 Seniors Park or Other Other 33 Norman Center Norman Park Senior Center 34 Norman Park Senior Center	
9 Parkway center Parkway 10 Sports leagues Park or Other Other 11 Soccer Soccer fields 12 Loma Verde Loma Verde 13 Parkway Aquatic Center Parkway Aquatic Center 14 Parkway 15 Swimming Park or Other Swimming/Aquatic F 16 Library Park or Other Other 17 Norman Park Senior Norman Park Senior Center 18 Norman Norman Park Senior Center 19 Norman Center Norman Park Senior Center 20 Norman Park Senior Norman Park Senior Center 21 Norman Park Senior Norman Park Senior Center 22 Norman Norman Park Senior Center 23 Parkway Parkway 24 Parkway Aquatic Center Parkway Aquatic Center 25 Otay Otay Recreation Center 26 Pool Park or Other Swimming/Aquatic F 27 Norman Park Norman Park Senior Center 28 Parkway Gymnasium Park Senior Center 30 Watercolors Park or Other Other 31 Norman Park Senior Center Norman Park Senior Center 32 Seniors Park or Other Other 33 Norman Center Norman Park Senior Center	
10 Sports leagues Park or Other Other 11 Soccer Soccer fields 12 Loma Verde Loma Verde 13 Parkway Aquatic Center Parkway Aquatic Center 14 Parkway Parkway Parkway 15 Swimming Park or Other Swimming/Aquatic F 16 Library Park or Other Other 17 Norman Park Senior Norman Park Senior Center 18 Norman Norman Park Senior Center 19 Norman Center Norman Park Senior Center 20 Norman Park Senior Norman Park Senior Center 21 NormanPark Senior Norman Park Senior Center 22 Norman Norman Park Senior Center 23 Parkway Parkway 24 Parkway Aquatic Center Parkway Aquatic Center 25 Otay Otay Recreation Center 26 Pool Park or Other Swimming/Aquatic F 27 Norman Park Norman Park Senior Center 28 Parkway Gymnasium Parkway Gymnasium 29 Norman Park Center Norman Park Senior Center 30 Watercolors Park or Other Other 31 Norman Park Senior Center 32 Seniors Park or Other Other 33 Norman Center Norman Park Senior Center	
11 Soccer Soccer fields 12 Loma Verde Loma Verde 13 Parkway Aquatic Center Parkway Aquatic Center 14 Parkway Parkway Parkway 15 Swimming Park or Other Other 16 Library Park or Other 17 Norman Park Senior Norman Park Senior Center 18 Norman Norman Park Senior Center 19 Norman Center Norman Park Senior Center 20 Norman Park Senior Center Norman Park Senior Center 21 Norman Park Senior Norman Park Senior Center 22 Norman Norman Park Senior Center 23 Parkway Parkway 24 Parkway Aquatic Center Parkway Aquatic Center 25 Otay Otay Recreation Center 26 Pool Park or Other Swimming/Aquatic F 27 Norman Park Center Norman Park Senior Center 28 Parkway Gymnasium Parkway Gymnasium 29 Norman Park Center Norman Park Senior Center 30 Watercolors Park or Other Other 31 Norman Park Senior Center 32 Seniors Park or Other Other 33 Norman Center Norman Park Senior Center	
12 Loma Verde 13 Parkway Aquatic Center Parkway Aquatic Center 14 Parkway Parkway Parkway Parkway Parkway Parkway Park or Other Other Other Other Other 17 Norman Park Senior Norman Park Senior Center Norman Park Senior Center Parkway Norman Park Senior Center Norman Park Senior Center Norman Park Senior Center Norman Park Senior Center Parkway Senior Center Norman Park Senior Center Norman Park Senior Center Parkway Parkway Parkway Parkway Parkway Parkway Aquatic Center Parkway Gymnasium Park Senior Center Norman Park Senior Center Norman Park Senior Center Norman Park Senior Center Parkway Gymnasium Parkway Gymnasium Park Senior Center Norman Park Senior Center Norman Park Senior Center Park or Other Other Norman Park Senior Center	
13 Parkway Aquatic Center Parkway Parkway Parkway Parkway Park or Other Swimming/Aquatic F 16 Library Park or Other Park Senior Center Parkway Park or Other Other 17 Norman Park Senior Norman Park Senior Center Norman Park Senior Center Parkway Park or Other Other Other 18 Norman Norman Park Senior Center Norman Park Senior Center Norman Park Senior Center Parkway Senior Center Norman Park Senior Center Parkway Parkway Parkway Parkway Parkway Parkway Aquatic Center Park or Other Norman Park Senior Center Parkway Gymnasium Parkway Gymnasium Parkway Gymnasium Parkway Gymnasium Park Senior Center Norman Park Senior Center Park or Other Norman Park Senior Center Park or Other Park or Other Park or Other Other Park or Other	
14ParkwayParkway15SwimmingPark or OtherSwimming/Aquatic F16LibraryPark or OtherOther17Norman Park SeniorNorman Park Senior Center18NormanNorman Park Senior Center19Norman CenterNorman Park Senior Center20Norman Park Senior CenterNorman Park Senior Center21NormanPark SeniorNorman Park Senior Center22NormanNorman Park Senior Center23ParkwayParkway24Parkway Aquatic CenterParkway Aquatic Center25OtayOtay Recreation Center26PoolPark or Other27Norman ParkNorman Park Senior Center28Parkway GymnasiumParkway Gymnasium29Norman Park CenterNorman Park Senior Center30WatercolorsPark or OtherOther31Norman Park Senior CenterNorman Park Senior Center32SeniorsPark or OtherOther33Norman CenterNorman Park Senior Center34Norman Park CenterNorman Park Senior Center	
15 Swimming Park or Other Swimming/Aquatic F 16 Library Park or Other Other 17 Norman Park Senior Norman Park Senior Center 18 Norman Norman Park Senior Center 19 Norman Park Senior Center Norman Park Senior Center 20 Norman Park Senior Center Norman Park Senior Center 21 NormanPark Senior Norman Park Senior Center 22 Norman Norman Park Senior Center 23 Parkway Parkway Parkway 24 Parkway Aquatic Center Parkway Aquatic Center 25 Otay Otay Recreation Center 26 Pool Park or Other Swimming/Aquatic F 27 Norman Park Norman Park Senior Center 28 Parkway Gymnasium Parkway Gymnasium 29 Norman Park Center Norman Park Senior Center 30 Watercolors Park or Other Other 31 Norman Park Senior Center 32 Seniors Park or Other Other 33 Norman Center Norman Park Senior Center	
16 Library Park or Other Other 17 Norman Park Senior Norman Park Senior Center 18 Norman Norman Park Senior Center 19 Norman Center Norman Park Senior Center 20 Norman Park Senior Center Norman Park Senior Center 21 NormanPark Senior Norman Park Senior Center 22 Norman Norman Park Senior Center 23 Parkway Parkway Parkway Parkway Aquatic Center 25 Otay Otay Recreation Center 26 Pool Park or Other Swimming/Aquatic F 27 Norman Park Norman Park Senior Center 28 Parkway Gymnasium Parkway Gymnasium 29 Norman Park Center Norman Park Senior Center 30 Watercolors Park or Other Other 31 Norman Park Senior Center 32 Seniors Park or Other Other 33 Norman Center Norman Park Senior Center	
17 Norman Park Senior Norman Park Senior Center 18 Norman Norman Park Senior Center 19 Norman Center Norman Park Senior Center 20 Norman Park Senior Center Norman Park Senior Center 21 NormanPark Senior Norman Park Senior Center 22 Norman Norman Park Senior Center 23 Parkway Parkway Parkway 24 Parkway Aquatic Center Parkway Aquatic Center 25 Otay Otay Recreation Center 26 Pool Park or Other Swimming/Aquatic F 27 Norman Park Norman Park Senior Center 28 Parkway Gymnasium Parkway Gymnasium 29 Norman Park Center Norman Park Senior Center 30 Watercolors Park or Other Other 31 Norman Park Senior Center 32 Seniors Park or Other Other 33 Norman Center Norman Park Senior Center	acilities
18NormanNorman Park Senior Center19Norman CenterNorman Park Senior Center20Norman Park Senior CenterNorman Park Senior Center21NormanPark SeniorNorman Park Senior Center22NormanNorman Park Senior Center23ParkwayParkway24Parkway Aquatic CenterParkway Aquatic Center25OtayOtay Recreation Center26PoolPark or OtherSwimming/Aquatic F27Norman ParkNorman Park Senior Center28Parkway GymnasiumParkway Gymnasium29Norman Park CenterNorman Park Senior Center30WatercolorsPark or OtherOther31Norman Park Senior CenterNorman Park Senior Center32SeniorsPark or OtherOther33Norman CenterNorman Park Senior Center34Norman Park CenterNorman Park Senior Center	
19 Norman Center 20 Norman Park Senior Center Norman Park Senior Center 21 NormanPark Senior Norman Park Senior Center 22 Norman Norman Park Senior Center Norman Park Senior Center 23 Parkway Parkway Parkway Parkway Aquatic Center 25 Otay Otay Recreation Center Park or Other Swimming/Aquatic F Parkway Gymnasium Parkway Gymnasium Parkway Gymnasium Parkway Gymnasium Park Center Norman Park Senior Center South Senior Center Norman Park Senior Center Park or Other Other Norman Park Senior Center	
20 Norman Park Senior Center Parkway Parkway Parkway Aquatic Center Parkway Aquatic Center Suimming/Aquatic F Parkway Gymnasium Parkway Gymnasium Parkway Gymnasium Park Senior Center Norman Park Senior Center Norman Park Senior Center Park or Other Other Norman Park Senior Center Suimming/Aquatic F Parkway Gymnasium Parkway Gymnasium Parkway Gymnasium Parkway Gymnasium Park Senior Center Norman Park Senior Center	
21 NormanPark Senior Norman Park Senior Center 22 Norman Norman Park Senior Center 23 Parkway Parkway Parkway Aquatic Center Parkway Aquatic Center Parkway Aquatic Center Swimming/Aquatic F Park or Other Park or Other Parkway Gymnasium Parkway Gymnasium Parkway Gymnasium Park Senior Center Norman Park Senior Center Swimming/Aquatic F Parkway Gymnasium Parkway Gymnasium Parkway Gymnasium Park Other Other Seniors Park or Other Other Other Norman Park Senior Center	
22 Norman Norman Park Senior Center 23 Parkway Parkway 24 Parkway Aquatic Center Parkway Aquatic Center 25 Otay Otay Recreation Center 26 Pool Park or Other Swimming/Aquatic F 27 Norman Park Norman Park Senior Center 28 Parkway Gymnasium Parkway Gymnasium 29 Norman Park Center Norman Park Senior Center 30 Watercolors Park or Other Other 31 Norman Park Senior Center 32 Seniors Park or Other Other 33 Norman Center Norman Park Senior Center 34 Norman Park Center Norman Park Senior Center	
23 Parkway 24 Parkway Aquatic Center 25 Otay 26 Pool 27 Norman Park 28 Parkway Gymnasium 29 Norman Park Center 30 Watercolors 31 Norman Park Senior Center 32 Seniors 33 Norman Center 34 Norman Park Center 36 Parkway Gymnasium 27 Norman Park Center 38 Parkway Gymnasium 29 Norman Park Center 39 Watercolors 30 Watercolors 30 Watercolors 31 Norman Park Senior Center 32 Seniors 33 Norman Center 34 Norman Park Center 35 Norman Park Center 36 Norman Park Center 37 Norman Park Center 38 Norman Park Center 39 Norman Park Center 30 Norman Park Center	
24 Parkway Aquatic Center Parkway Aquatic Center 25 Otay Otay Recreation Center 26 Pool Park or Other Swimming/Aquatic F 27 Norman Park Norman Park Senior Center 28 Parkway Gymnasium Parkway Gymnasium 29 Norman Park Center Norman Park Senior Center 30 Watercolors Park or Other Other 31 Norman Park Senior Center Norman Park Senior Center 32 Seniors Park or Other Other 33 Norman Center Norman Park Senior Center 34 Norman Park Center Norman Park Senior Center	
25 Otay Otay Recreation Center 26 Pool Park or Other Swimming/Aquatic F 27 Norman Park Norman Park Senior Center 28 Parkway Gymnasium Parkway Gymnasium 29 Norman Park Center Norman Park Senior Center 30 Watercolors Park or Other Other 31 Norman Park Senior Center Norman Park Senior Center 32 Seniors Park or Other Other 33 Norman Center Norman Park Senior Center 34 Norman Park Center Norman Park Senior Center	
26 Pool Park or Other Swimming/Aquatic F 27 Norman Park Norman Park Senior Center 28 Parkway Gymnasium Parkway Gymnasium 29 Norman Park Center Norman Park Senior Center 30 Watercolors Park or Other Other 31 Norman Park Senior Center Norman Park Senior Center 32 Seniors Park or Other Other 33 Norman Center Norman Park Senior Center 34 Norman Park Center Norman Park Senior Center	
27 Norman Park Norman Park Senior Center 28 Parkway Gymnasium Parkway Gymnasium 29 Norman Park Center Norman Park Senior Center 30 Watercolors Park or Other Other 31 Norman Park Senior Center Norman Park Senior Center 32 Seniors Park or Other Other 33 Norman Center Norman Park Senior Center 34 Norman Park Center Norman Park Senior Center	
28 Parkway Gymnasium Parkway Gymnasium 29 Norman Park Center Norman Park Senior Center 30 Watercolors Park or Other 31 Norman Park Senior Center Norman Park Senior Center 32 Seniors Park or Other Other 33 Norman Center Norman Park Senior Center 34 Norman Park Center Norman Park Senior Center	acilities
29 Norman Park Center Norman Park Senior Center 30 Watercolors Park or Other Other 31 Norman Park Senior Center Norman Park Senior Center 32 Seniors Park or Other Other 33 Norman Center Norman Park Senior Center 34 Norman Park Center Norman Park Senior Center	
30 Watercolors Park or Other Other 31 Norman Park Senior Center Norman Park Senior Center 32 Seniors Park or Other Other 33 Norman Center Norman Park Senior Center 34 Norman Park Center Norman Park Senior Center	
31 Norman Park Senior Center Norman Park Senior Center 32 Seniors Park or Other Other 33 Norman Center Norman Park Senior Center 34 Norman Park Center Norman Park Senior Center	
32 SeniorsPark or OtherOther33 Norman CenterNorman Park Senior Center34 Norman Park CenterNorman Park Senior Center	
33 Norman Center Norman Park Senior Center 34 Norman Park Center Norman Park Senior Center	
34 Norman Park Center Norman Park Senior Center	
AFIN DIO : O: N DIO : O :	
35 Norman Park Senior Ctr. Norman Park Senior Center	
36 Norman Park Norman Park Senior Center	
37 Norman Park Sr. Ctr. Norman Park Senior Center	
38 Norman Park Norman Park Senior Center 39 Norman Park Norman Park Senior Center	
40 Norman Park Center Norman Park Senior Center	
41 Norman Park Senior Center Norman Park Senior Center Norman Park Senior Center	
42 Norman Park senior center Norman Park Senior Center	
43 Norman Park Center Norman Park Senior Center Norman Park Senior Center	
44 Norman Park Sen. Ctr. Norman Park Senior Center	
45 Norman Park Senior Norman Park Senior Center	
46 Norman Norman Park Senior Center	
47 Norman Park Norman Park Senior Center	
48 Norman Park Norman Park Senior Center	
49 Norman Center Norman Park Senior Center	
50 Norman Center Norman Park Senior Center	
51 Norman Park Norman Park Senior Center	
52 Norman Norman Park Senior Center	
53 Dance Park or Other Other	
54 Parkway Aquatic Center Parkway Aquatic Center	
55 Heritage Heritage Recreation Center	
56 Loma Verde Loma Verde	

57	Lama Varda Baa	Lama Varda Baaraatian Cantar	Γ
	Loma Verde Rec	Loma Verde Recreation Center Loma Verde Recreation Center	
	Loma Verde Rec Center		
	Heritage	Heritage Recreation Center	
	Loma Verde	Loma Verde	
	Veterans	Veterans Recreation Center	
	Veterans	Veterans Recreation Center	
	Loma Verde Rec	Loma Verde Recreation Center	
	Otay Recreation	Otay Recreation Center	
	Loma Verde Aquatic Center	Loma Verde Aquatic Center	
	Loma Verde Rec center	Loma Verde Recreation Center	
	Loma Verde Center	Loma Verde Aquatic Center	
68	Loma Verde Rec.	Loma Verde Recreation Center	
69	Heritage	Heritage Recreation Center	
70	Loma Verde Aquatic Center	Loma Verde Aquatic Center	
71	Loma Verde	Loma Verde	
72	Loma Verde	Loma Verde	
	Loma Verde Rec Center	Loma Verde Recreation Center	
	Loma Verde Aquatic	Loma Verde Aquatic Center	
	Loma Verde Aquatic Center	Loma Verde Aquatic Center	
	Aquatic pool	Park or Other	Swimming/Aquatic Facilities
	Loma Verde Aquatic Center	Loma Verde Aquatic Center	5riining// (quado / domaco
	Loma Verde Aquatic	Loma Verde Aquatic Center	
	Swim	Park or Other	Swimming/Aquatic Facilities
	Loma Verde Aquatic	Loma Verde Aquatic Center	Swiffining/Aquatic Facilities
	Loma Verde Pool	Loma Verde Aquatic Center	
	Loma Verde Aquatic	Loma Verde Aquatic Center	
	Norman Park Senior Center	Norman Park Senior Center	
	Norman Park Senior Cen.	Norman Park Senior Center	
	Norman Park Senior Center	Norman Park Senior Center	
	Loma Verde Aquatic Center	Loma Verde Aquatic Center	
	Norman Park Senior Ctr.	Norman Park Senior Center	
	Norman Park Senior Center	Norman Park Senior Center	
89	Norman Park Senior Center	Norman Park Senior Center	
90	Norman Park Sr. Ctr.	Norman Park Senior Center	
91	Norman Park Senior Center	Norman Park Senior Center	
92	Norman Park Senior	Norman Park Senior Center	
93	Norman Park Senior Center	Norman Park Senior Center	
94	Norman Park	Norman Park Senior Center	
95	Health and wellness program	Park or Other	Other
96	Norman Senior Center	Norman Park Senior Center	
97	Norman Center	Norman Park Senior Center	
98	Norman Park Senior	Norman Park Senior Center	
	Norman Park	Norman Park Senior Center	
	Norman Center	Norman Park Senior Center	
	Norman Park	Norman Park Senior Center	
	Norman Park Sr. Center	Norman Park Senior Center	
	Norman Park	Norman Park Senior Center	
	Norman Park	Norman Park Senior Center	
	Norman Senior	Norman Park Senior Center	
	Norman Park Center	Norman Park Senior Center	
	Norman Park	Norman Park Senior Center	
	Norman Park	Norman Park Senior Center	
	Norman Park	Norman Park Senior Center	
	Norman Center	Norman Park Senior Center	
	Norman Park	Norman Park Senior Center	
	Norman Park senior center	Norman Park Senior Center	
	Norman Park	Norman Park Senior Center	
	Montevalle		
		Montevalle Recreation Center	
	Montevalle	Montevalle Recreation Center	
	Montevalle Mantevalle	Montevalle Recreation Center	
11/	Montevalle	Montevalle Recreation Center Montevalle Recreation Center	
440	Montevalle		

	Montevalle	Montevalle Recreation Center	
	Montevalle	Montevalle Recreation Center	
	Montevalle	Montevalle Recreation Center	
	Heritage	Heritage Recreation Center	
	Heritage	Heritage Recreation Center	
	Salt Creek	Salt Creek Recreation Center	
	Heritage	Heritage Recreation Center	
	Heritage	Heritage Recreation Center	
	Heritage	Heritage Recreation Center	
	Heritage	Heritage Recreation Center	
	Montevalle	Montevalle Recreation Center	
	Heritage	Heritage Recreation Center	
	Veterans	Veterans Recreation Center	Oil
	Adult sport leagues	Park or Other	Other
	Veterans	Veterans Recreation Center	
	Horizon	Park or Other	Horizon Park
	Otay Rec.	Otay Recreation Center	
	Otay Rec.	Otay Recreation Center	Hariman Dardi
	Horizon Park	Park or Other	Horizon Park
	Adult baseball/softball	Adult baseball/softball fields	
	Otay Rec.	Otay Recreation Center	
	Norman Park Center	Norman Park Senior Center Parkway	
	parkway		
	Montevalle saltcreek	Montevalle Recreation Center Salt Creek Recreation Center	
	Norman Park Senior Center	Norman Park Senior Center	
	Salt Creek Recreation Center	Salt Creek Recreation Center	
	Heritage Veterans	Heritage Recreation Center Veterans Recreation Center	
	Veterans Rec. Ctr,	Veterans Recreation Center	
	heritage	Heritage Recreation Center	
	Veterans Recreation Center	Veterans Recreation Center	
	Parkway Pool	Parkway Aquatic Center	
	Loma Verde Recreation	Loma Verde Recreation Center	
	San Miguel	Mt. San Miguel Park	
	Loma verde recreation center	Loma Verde Recreation Center	
	Loma Verde	Loma Verde Aquatic Center	
	montevalle	Montevalle Recreation Center	
	Veterans park	Park or Other	Veterans Park
	adaptive recreation rograms	Park or Other	Other
	Dances	Park or Other	Other
	Keep them all Its a big city!	Park or Other	Other
	Veteran's	Veterans Recreation Center	
	Soccer Fields	Soccer Fields	
	Parkway pool	Parkway Aquatic Center	
	Norman Senior Center	Norman Park Senior Center	
	Park way aquatic center	Parkway Aquatic Center	
	Loma Verde Aquatic Center	Loma Verde Aquatic Center	
	Montevalle	Montevalle Recreation Center	
	Parkway Community Center	Parkway Community Center	
	Norman Senior Center	Norman Park Senior Center	
	Salt Creek Recreation Center	Salt Creek Recreation Center	
	Salt Creek Rec Center	Salt Creek Recreation Center	
172	Salt Creek Recreation Center	Salt Creek Recreation Center	
173	Salt Creek	Salt Creek Recreation Center	
174	Salt Creek	Salt Creek Recreation Center	
	Parkway Aquatic Center	Parkway Aquatic Center	
	Loma Verde Aquatic	Loma Verde Aquatic Center	
	Parkway Community Center	Parkway Community Center	
178	Parkway Comm. Center	Parkway Community Center	
179	Parkway Community Center	Parkway Community Center	
	Soccer fields	Soccer Fields	

101	Pool	Park or Other	Swimming/Aquatic Equilities
	Los Ninos Park	Park or Other	Swimming/Aquatic Facilities Children's Park
	montevalle	Montevalle Recreation Center	Ciliuleits Park
		Heritage Recreation Center	
	Heritage		
	Lomas Verde Aquatic Center	Loma Verde Aquatic Center	
	Parkway	Parkway	
	Montevalle	Montevalle Recreation Center	
	Dog parks!	Park or Other	Dog Park
	Parkway	Parkway	
	Otay Recreation Center	Otay Recreation Center	
191		NA	
192	McCandlis	Park or Other	McCandlis Park
193	Park	Park or Other	Parks
194	Parkway Community Center	Parkway Community Center	
195	Mt. San Miguel Park	Mt. San Miguel Park	
196	Salt Creek	Salt Creek Recreation Center	
197	Veterans Rec Center	Veterans Recreation Center	
	Loma Verde Rec Center	Loma Verde Recreation Center	
	Chula Vista Womens	Chula Vista Women's Club	
	Chula Vista Women's Club	Chula Vista Women's Club	
	Salt Creek	Salt Creek Recreation Center	
	Salt Creek	Salt Creek Recreation Center	
	park	Park or Other	Parks
	loma	Loma Verde	i dino
	Salt Creek	Salt Creek Recreation Center	
	Salt creek recreation center	Salt Creek Recreation Center	
	Parkway Aquatic	Parkway Aquatic Center	
	salt creek	Salt Creek Recreation Center	
	Otay Recreation Center	Otay Recreation Center	
	Motevalle	Montevalle Recreation Center	D .
	Parks	Park or Other	Parks
	Montevalle	Montevalle Recreation Center	
	Otay Rec Center	Otay Recreation Center	
	Loma verde recreation	Loma Verde Recreation Center	
	Montevale	Montevalle Recreation Center	
	Soccer	Soccer fields	
	Soccer fields	Soccer Fields	
	Womans club	Chula Vista Women's Club	
	Veterans recreation center	Veterans Recreation Center	
	montevalle	Montevalle Recreation Center	
221	Salt Creek Rec Center	Salt Creek Recreation Center	
	Baseball	Park or Other	Other
223	parkway	Parkway	
224	parkway aquatic center	Parkway Aquatic Center	
225	Parkway Community Center	Parkway Community Center	
	Soccer fields	Soccer Fields	
227	Loma Verde	Loma Verde	
	Friendship Park	Park or Other	Friendship Park
	montevalle	Montevalle Recreation Center	
	Loma Verde	Loma Verde	
	Parks	Park or Other	Parks
	Hilltop	Park or Other	Hilltop Park
	parkway aquatic & rec ctr	Parkway Community Center and	
	Loma verde	Loma Verde	·
	Salt Creek	Salt Creek Recreation Center	
	Montevalle	Montevalle Recreation Center	
	Parkway	Parkway	
	Loma Verde Rec	Loma Verde Recreation Center	
	Mt Miguel	Mt. San Miguel Park	
	Park Way	Parkway	
	Loma Verde pool	Loma Verde Aquatic Center	
	Loma Verde Recreation Center (Ce		
242	recina venue necreation center (ce	Lonia verue necreation center	1

242	Soccer fields	Soccer Fields	
	Up to date parks, with real jungle gy		Other
	Parkway Aquatic center		Other
	Exercise, normally walking	Parkway Aquatic Center Park or Other	Other
	Salt Creek	Salt Creek Recreation Center	Otilei
	Veterans	Veterans Recreation Center	
	Memorial Bowl	Memorial Bowl	
	Norman Park Sr Center	Norman Park Senior Center	
	Mt. San Miguel Park	Mt. San Miguel Park	
	Adult Soccer fields	Soccer Fields	
	Heritage	Heritage Recreation Center	
	Otay Rec center	Otay Recreation Center	0.1
	Tai-Chi	Park or Other	Other
	Parkway	Parkway	
	Parkway Community Center	Parkway Community Center	
	Swim classes.	Park or Other	Swimming/Aquatic Facilities
	Salt Creek Rec Center	Salt Creek Recreation Center	
	Sunset Park	Park or Other	Sunset View Park
	Pool - Public Swim - Parkway OPE		Swimming/Aquatic Facilities
	Veterens	Veterans Recreation Center	
	Salt Creek	Salt Creek Recreation Center	
	Bayside Park, entirety F thru J	Park or Other	Bayside Park
	Senior centers with free enough par		Other
266	Montevalle	Montevalle Recreation Center	
	saltwater creek	Salt Creek Recreation Center	
268	salt creek rec center	Salt Creek Recreation Center	
269	Veterans Recreation Center	Veterans Recreation Center	
270	Park view	Park or Other	Park view
	memorial park	Memorial Bowl	
272	Soccer Fields	Soccer Fields	
273	Parks	Park or Other	Parks
274	Norman Park Sr. Center	Norman Park Senior Center	
275	Ioma verde aquatic	Loma Verde Aquatic Center	
	Parkway	Parkway	
277	Parkway Community Center	Parkway Community Center	
	Sunset View Park	Park or Other	Sunset View Park
	salt creek	Salt Creek Recreation Center	
	Chula Vista Woman's Club	Chula Vista Women's Club	
281	Parkway Aquatic	Parkway Aquatic Center	
282	Norman Park Senior Center	Norman Park Senior Center	
283	Soccer	Soccer fields	
	Soccer fields	Soccer Fields	
	Norman Park Center	Norman Park Senior Center	
286	Parkway gym	Parkway Gymnasium	
	Parkway center	Parkway	
	Parkway rec	Parkway Community Center	
	Parkway Aquatic Center	Parkway Aquatic Center	
290	Veterans	Veterans Recreation Center	
	Otay Recreation	Otay Recreation Center	
292	Mt. San Miguel Park	Mt. San Miguel Park	
293	Loma Verde Acquatic	Loma Verde Aquatic Center	
	Mountain Hawk	Park or Other	Mountain Hawk Park
295	Loma Verde Aquatic Center	Loma Verde Aquatic Center	
	Parkway Community Center	Parkway Community Center	
	salt creek	Salt Creek Recreation Center	
298	Otay Rec	Otay Recreation Center	
299	Otay rec	Otay Recreation Center	
300	Soccer Fields	Soccer Fields	
301	parkway	Parkway	
302	Explorer	Park or Other	Explorer Park
303	park	Park or Other	Parks
304	Youth Softball fields	Youth baseball/softball diamond	ls

205	Laws Vanda Dan Chu	Lama Vanda Daanastian Cantan	
	Loma Verde Rec Ctr.	Loma Verde Recreation Center	
	Sunset View	Park or Other	Sunset View Park
	mt san miguel	Mt. San Miguel Park	
	heritage recreation center	Heritage Recreation Center	
309	Parkway	Parkway	
310	Rohr Park	Park or Other	Rohr Park
311	Bayside Park	Park or Other	Bayside Park
312	Ioma verde aquatic center	Loma Verde Aquatic Center	•
	Norman Park Center	Norman Park Senior Center	
	Montevalle	Montevalle Recreation Center	
	veterans	Veterans Recreation Center	
	Parkway	Parkway	
	Salt creek	Salt Creek Recreation Center	
	Heritage	Heritage Recreation Center	
	Mt. San Miguel Park	Mt. San Miguel Park	
	Mt. San Miguel	Mt. San Miguel Park	
	Salt Creek	Salt Creek Recreation Center	
	Norman Park	Norman Park Senior Center	
	Veterans	Veterans Recreation Center	
	parkway comunity center	Parkway Community Center	
325	Centro Acuatico Loma Verde	Loma Verde Aquatic Center	
326	Montevalle	Montevalle Recreation Center	
327	Parkway Aquatic Center	Parkway Aquatic Center	
328	Loma verde	Loma Verde	
	Park closer to Bonita	Otay Recreation Center	
	Lome Verde	Loma Verde	
	parkway	Parkway	
	Loma Verde	Loma Verde	
	Parkway Community Center	Parkway Community Center	
	Mt. San Miguel Park	Mt. San Miguel Park	
	Salt Creek	Salt Creek Recreation Center	
333	Sail Cleek	I Sail Cieek Neclealion Centei	
336	Loma Verde	Loma Verde	Voue car Dark
336 337	Loma Verde Voyager Park	Loma Verde Park or Other	Voyager Park
336 337 338	Loma Verde Voyager Park Exercise program	Loma Verde Park or Other Park or Other	Voyager Park Other
336 337 338 339	Loma Verde Voyager Park Exercise program LOMA VERDE RECREATION CEN	Loma Verde Park or Other Park or Other Loma Verde Recreation Center	
336 337 338 339 340	Loma Verde Voyager Park Exercise program LOMA VERDE RECREATION CEN Salt Creek Rec	Loma Verde Park or Other Park or Other Loma Verde Recreation Center Salt Creek Recreation Center	
336 337 338 339 340 341	Loma Verde Voyager Park Exercise program LOMA VERDE RECREATION CEN Salt Creek Rec parkway aquatics	Loma Verde Park or Other Park or Other Loma Verde Recreation Center Salt Creek Recreation Center Parkway Aquatic Center	
336 337 338 339 340 341 342	Loma Verde Voyager Park Exercise program LOMA VERDE RECREATION CEN Salt Creek Rec parkway aquatics Montevalle	Loma Verde Park or Other Park or Other Loma Verde Recreation Center Salt Creek Recreation Center Parkway Aquatic Center Montevalle Recreation Center	Other
336 337 338 339 340 341 342 343	Loma Verde Voyager Park Exercise program LOMA VERDE RECREATION CEN Salt Creek Rec parkway aquatics Montevalle Fields	Loma Verde Park or Other Park or Other Loma Verde Recreation Center Salt Creek Recreation Center Parkway Aquatic Center Montevalle Recreation Center Park or Other	
336 337 338 339 340 341 342 343	Loma Verde Voyager Park Exercise program LOMA VERDE RECREATION CEN Salt Creek Rec parkway aquatics Montevalle Fields Loma Verde Aquatic	Loma Verde Park or Other Park or Other Loma Verde Recreation Center Salt Creek Recreation Center Parkway Aquatic Center Montevalle Recreation Center Park or Other Loma Verde Aquatic Center	Other
336 337 338 339 340 341 342 343	Loma Verde Voyager Park Exercise program LOMA VERDE RECREATION CEN Salt Creek Rec parkway aquatics Montevalle Fields	Loma Verde Park or Other Park or Other Loma Verde Recreation Center Salt Creek Recreation Center Parkway Aquatic Center Montevalle Recreation Center Park or Other	Other
336 337 338 339 340 341 342 343 344 345	Loma Verde Voyager Park Exercise program LOMA VERDE RECREATION CEN Salt Creek Rec parkway aquatics Montevalle Fields Loma Verde Aquatic	Loma Verde Park or Other Park or Other Loma Verde Recreation Center Salt Creek Recreation Center Parkway Aquatic Center Montevalle Recreation Center Park or Other Loma Verde Aquatic Center	Other
336 337 338 339 340 341 342 343 344 345 346	Loma Verde Voyager Park Exercise program LOMA VERDE RECREATION CEN Salt Creek Rec parkway aquatics Montevalle Fields Loma Verde Aquatic Norman Park Senior Center Montevalle Veterans Rec Center	Loma Verde Park or Other Park or Other Loma Verde Recreation Center Salt Creek Recreation Center Parkway Aquatic Center Montevalle Recreation Center Park or Other Loma Verde Aquatic Center Norman Park Senior Center	Other
336 337 338 339 340 341 342 343 344 345 346	Loma Verde Voyager Park Exercise program LOMA VERDE RECREATION CEN Salt Creek Rec parkway aquatics Montevalle Fields Loma Verde Aquatic Norman Park Senior Center Montevalle	Loma Verde Park or Other Park or Other Loma Verde Recreation Center Salt Creek Recreation Center Parkway Aquatic Center Montevalle Recreation Center Park or Other Loma Verde Aquatic Center Norman Park Senior Center Montevalle Recreation Center	Other
336 337 338 339 340 341 342 343 344 345 346 347 348	Loma Verde Voyager Park Exercise program LOMA VERDE RECREATION CEN Salt Creek Rec parkway aquatics Montevalle Fields Loma Verde Aquatic Norman Park Senior Center Montevalle Veterans Rec Center	Loma Verde Park or Other Park or Other Loma Verde Recreation Center Salt Creek Recreation Center Parkway Aquatic Center Montevalle Recreation Center Park or Other Loma Verde Aquatic Center Norman Park Senior Center Montevalle Recreation Center Veterans Recreation Center	Other
336 337 338 339 340 341 342 343 344 345 346 347 348	Loma Verde Voyager Park Exercise program LOMA VERDE RECREATION CEN Salt Creek Rec parkway aquatics Montevalle Fields Loma Verde Aquatic Norman Park Senior Center Montevalle Veterans Rec Center CV Womans Club	Loma Verde Park or Other Park or Other Loma Verde Recreation Center Salt Creek Recreation Center Parkway Aquatic Center Montevalle Recreation Center Park or Other Loma Verde Aquatic Center Norman Park Senior Center Montevalle Recreation Center Veterans Recreation Center Chula Vista Women's Club	Other
336 337 338 339 340 341 342 343 344 345 346 347 348 349	Loma Verde Voyager Park Exercise program LOMA VERDE RECREATION CEN Salt Creek Rec parkway aquatics Montevalle Fields Loma Verde Aquatic Norman Park Senior Center Montevalle Veterans Rec Center CV Womans Club Loma Verde	Loma Verde Park or Other Park or Other Loma Verde Recreation Center Salt Creek Recreation Center Parkway Aquatic Center Montevalle Recreation Center Park or Other Loma Verde Aquatic Center Norman Park Senior Center Montevalle Recreation Center Veterans Recreation Center Chula Vista Women's Club Loma Verde	Other
336 337 338 339 340 341 342 343 344 345 346 347 348 349 350	Loma Verde Voyager Park Exercise program LOMA VERDE RECREATION CEN Salt Creek Rec parkway aquatics Montevalle Fields Loma Verde Aquatic Norman Park Senior Center Montevalle Veterans Rec Center CV Womans Club Loma Verde Montevalle Parkway Community Center	Loma Verde Park or Other Park or Other Loma Verde Recreation Center Salt Creek Recreation Center Parkway Aquatic Center Montevalle Recreation Center Park or Other Loma Verde Aquatic Center Norman Park Senior Center Montevalle Recreation Center Veterans Recreation Center Chula Vista Women's Club Loma Verde Montevalle Recreation Center Parkway Community Center	Other
336 337 338 339 340 341 342 343 344 345 346 347 348 349 350 351	Loma Verde Voyager Park Exercise program LOMA VERDE RECREATION CEN Salt Creek Rec parkway aquatics Montevalle Fields Loma Verde Aquatic Norman Park Senior Center Montevalle Veterans Rec Center CV Womans Club Loma Verde Montevalle Parkway Community Center Loma Verde Aquatic Center	Loma Verde Park or Other Park or Other Loma Verde Recreation Center Salt Creek Recreation Center Parkway Aquatic Center Montevalle Recreation Center Park or Other Loma Verde Aquatic Center Norman Park Senior Center Montevalle Recreation Center Veterans Recreation Center Chula Vista Women's Club Loma Verde Montevalle Recreation Center Parkway Community Center Loma Verde Aquatic Center	Other
336 337 338 339 340 341 342 343 344 345 346 347 348 349 350 351 352	Loma Verde Voyager Park Exercise program LOMA VERDE RECREATION CEN Salt Creek Rec parkway aquatics Montevalle Fields Loma Verde Aquatic Norman Park Senior Center Montevalle Veterans Rec Center CV Womans Club Loma Verde Montevalle Parkway Community Center Loma Verde Aquatic Center Children's Park	Loma Verde Park or Other Park or Other Loma Verde Recreation Center Salt Creek Recreation Center Parkway Aquatic Center Montevalle Recreation Center Park or Other Loma Verde Aquatic Center Norman Park Senior Center Montevalle Recreation Center Veterans Recreation Center Veterans Recreation Center Chula Vista Women's Club Loma Verde Montevalle Recreation Center Parkway Community Center Loma Verde Aquatic Center Park or Other	Other
336 337 338 339 340 341 342 343 344 345 346 347 348 349 350 351 352 353	Loma Verde Voyager Park Exercise program LOMA VERDE RECREATION CEN Salt Creek Rec parkway aquatics Montevalle Fields Loma Verde Aquatic Norman Park Senior Center Montevalle Veterans Rec Center CV Womans Club Loma Verde Montevalle Parkway Community Center Loma Verde Aquatic Center Children's Park Parkway Gymnasium	Loma Verde Park or Other Park or Other Loma Verde Recreation Center Salt Creek Recreation Center Parkway Aquatic Center Montevalle Recreation Center Park or Other Loma Verde Aquatic Center Norman Park Senior Center Montevalle Recreation Center Veterans Recreation Center Veterans Recreation Center Chula Vista Women's Club Loma Verde Montevalle Recreation Center Parkway Community Center Loma Verde Aquatic Center Park or Other Parkway Gymnasium	Other Other Children's Park
336 337 338 339 340 341 342 343 344 345 346 347 348 349 350 351 352 353 354 355	Loma Verde Voyager Park Exercise program LOMA VERDE RECREATION CEN Salt Creek Rec parkway aquatics Montevalle Fields Loma Verde Aquatic Norman Park Senior Center Montevalle Veterans Rec Center CV Womans Club Loma Verde Montevalle Parkway Community Center Loma Verde Aquatic Center Children's Park Parkway Gymnasium voyager pak	Loma Verde Park or Other Park or Other Loma Verde Recreation Center Salt Creek Recreation Center Parkway Aquatic Center Montevalle Recreation Center Park or Other Loma Verde Aquatic Center Norman Park Senior Center Montevalle Recreation Center Veterans Recreation Center Veterans Recreation Center Chula Vista Women's Club Loma Verde Montevalle Recreation Center Parkway Community Center Loma Verde Aquatic Center Park or Other Parkway Gymnasium Park or Other	Other
336 337 338 339 340 341 342 343 344 345 346 347 348 349 350 351 352 353 354 355	Loma Verde Voyager Park Exercise program LOMA VERDE RECREATION CEN Salt Creek Rec parkway aquatics Montevalle Fields Loma Verde Aquatic Norman Park Senior Center Montevalle Veterans Rec Center CV Womans Club Loma Verde Montevalle Parkway Community Center Loma Verde Aquatic Center Children's Park Parkway Gymnasium voyager pak Heritage	Loma Verde Park or Other Park or Other Loma Verde Recreation Center Salt Creek Recreation Center Parkway Aquatic Center Montevalle Recreation Center Park or Other Loma Verde Aquatic Center Norman Park Senior Center Montevalle Recreation Center Veterans Recreation Center Veterans Recreation Center Chula Vista Women's Club Loma Verde Montevalle Recreation Center Parkway Community Center Park or Other Parkway Gymnasium Park or Other Heritage Recreation Center	Other Other Children's Park
336 337 338 339 340 341 342 343 344 345 346 347 348 349 350 351 352 353 354 355 356	Loma Verde Voyager Park Exercise program LOMA VERDE RECREATION CEN Salt Creek Rec parkway aquatics Montevalle Fields Loma Verde Aquatic Norman Park Senior Center Montevalle Veterans Rec Center CV Womans Club Loma Verde Montevalle Parkway Community Center Loma Verde Aquatic Center Children's Park Parkway Gymnasium voyager pak Heritage Salt Creek	Loma Verde Park or Other Park or Other Loma Verde Recreation Center Salt Creek Recreation Center Parkway Aquatic Center Montevalle Recreation Center Park or Other Loma Verde Aquatic Center Norman Park Senior Center Montevalle Recreation Center Veterans Recreation Center Veterans Recreation Center Chula Vista Women's Club Loma Verde Montevalle Recreation Center Parkway Community Center Parkway Community Center Loma Verde Aquatic Center Park or Other Parkway Gymnasium Park or Other Heritage Recreation Center Salt Creek Recreation Center	Other Other Children's Park
336 337 338 339 340 341 342 343 344 345 346 347 348 349 350 351 352 353 354 355 356 357	Loma Verde Voyager Park Exercise program LOMA VERDE RECREATION CEN Salt Creek Rec parkway aquatics Montevalle Fields Loma Verde Aquatic Norman Park Senior Center Montevalle Veterans Rec Center CV Womans Club Loma Verde Montevalle Parkway Community Center Loma Verde Aquatic Center Children's Park Parkway Gymnasium voyager pak Heritage Salt Creek heritage	Loma Verde Park or Other Park or Other Loma Verde Recreation Center Salt Creek Recreation Center Parkway Aquatic Center Montevalle Recreation Center Park or Other Loma Verde Aquatic Center Norman Park Senior Center Montevalle Recreation Center Veterans Recreation Center Veterans Recreation Center Chula Vista Women's Club Loma Verde Montevalle Recreation Center Parkway Community Center Parkway Community Center Loma Verde Aquatic Center Park or Other Parkway Gymnasium Park or Other Heritage Recreation Center Salt Creek Recreation Center	Other Other Children's Park Voyager Park
336 337 338 339 340 341 342 343 344 345 346 347 348 350 351 352 353 354 355 356 357 358	Loma Verde Voyager Park Exercise program LOMA VERDE RECREATION CEN Salt Creek Rec parkway aquatics Montevalle Fields Loma Verde Aquatic Norman Park Senior Center Montevalle Veterans Rec Center CV Womans Club Loma Verde Montevalle Parkway Community Center Loma Verde Aquatic Center Children's Park Parkway Gymnasium voyager pak Heritage Salt Creek heritage Discovery	Loma Verde Park or Other Park or Other Loma Verde Recreation Center Salt Creek Recreation Center Parkway Aquatic Center Montevalle Recreation Center Park or Other Loma Verde Aquatic Center Norman Park Senior Center Montevalle Recreation Center Veterans Recreation Center Veterans Recreation Center Chula Vista Women's Club Loma Verde Montevalle Recreation Center Parkway Community Center Parkway Community Center Loma Verde Aquatic Center Park or Other Parkway Gymnasium Park or Other Heritage Recreation Center Salt Creek Recreation Center Heritage Recreation Center	Other Other Children's Park
336 337 338 339 340 341 342 343 344 345 346 347 348 349 350 351 352 353 354 355 356 357 358 360	Loma Verde Voyager Park Exercise program LOMA VERDE RECREATION CEN Salt Creek Rec parkway aquatics Montevalle Fields Loma Verde Aquatic Norman Park Senior Center Montevalle Veterans Rec Center CV Womans Club Loma Verde Montevalle Parkway Community Center Loma Verde Aquatic Center Children's Park Parkway Gymnasium voyager pak Heritage Salt Creek heritage Discovery Monte Valle	Loma Verde Park or Other Park or Other Loma Verde Recreation Center Salt Creek Recreation Center Parkway Aquatic Center Montevalle Recreation Center Park or Other Loma Verde Aquatic Center Norman Park Senior Center Montevalle Recreation Center Veterans Recreation Center Veterans Recreation Center Chula Vista Women's Club Loma Verde Montevalle Recreation Center Parkway Community Center Parkway Community Center Loma Verde Aquatic Center Park or Other Parkway Gymnasium Park or Other Heritage Recreation Center Salt Creek Recreation Center Heritage Recreation Center Park or Other Montevalle Recreation Center	Other Other Children's Park Voyager Park
336 337 338 339 340 341 342 343 344 345 346 347 348 349 350 351 352 353 354 355 356 357 358 359	Loma Verde Voyager Park Exercise program LOMA VERDE RECREATION CEN Salt Creek Rec parkway aquatics Montevalle Fields Loma Verde Aquatic Norman Park Senior Center Montevalle Veterans Rec Center CV Womans Club Loma Verde Montevalle Parkway Community Center Loma Verde Aquatic Center Children's Park Parkway Gymnasium voyager pak Heritage Salt Creek heritage Discovery Monte Valle Heritage Rec Center	Loma Verde Park or Other Park or Other Loma Verde Recreation Center Salt Creek Recreation Center Parkway Aquatic Center Montevalle Recreation Center Park or Other Loma Verde Aquatic Center Norman Park Senior Center Montevalle Recreation Center Veterans Recreation Center Veterans Recreation Center Chula Vista Women's Club Loma Verde Montevalle Recreation Center Parkway Community Center Park or Other Park or Other Park or Other Heritage Recreation Center Salt Creek Recreation Center Park or Other Heritage Recreation Center Heritage Recreation Center Park or Other Montevalle Recreation Center Heritage Recreation Center	Other Other Children's Park Voyager Park Discovery Rice Canyon Park
336 337 338 339 340 341 342 343 344 345 346 347 348 349 350 351 352 353 354 355 356 357 358 360 361 362	Loma Verde Voyager Park Exercise program LOMA VERDE RECREATION CEN Salt Creek Rec parkway aquatics Montevalle Fields Loma Verde Aquatic Norman Park Senior Center Montevalle Veterans Rec Center CV Womans Club Loma Verde Montevalle Parkway Community Center Loma Verde Aquatic Center Children's Park Parkway Gymnasium voyager pak Heritage Salt Creek heritage Discovery Monte Valle Heritage Rec Center FOUR SEASONS	Loma Verde Park or Other Park or Other Loma Verde Recreation Center Salt Creek Recreation Center Parkway Aquatic Center Montevalle Recreation Center Park or Other Loma Verde Aquatic Center Norman Park Senior Center Montevalle Recreation Center Weterans Recreation Center Veterans Recreation Center Chula Vista Women's Club Loma Verde Montevalle Recreation Center Parkway Community Center Parkway Community Center Loma Verde Aquatic Center Park or Other Parkway Gymnasium Park or Other Heritage Recreation Center Salt Creek Recreation Center Heritage Recreation Center Park or Other Montevalle Recreation Center Heritage Recreation Center Park or Other	Other Other Children's Park Voyager Park
336 337 338 339 340 341 342 343 344 345 346 347 348 349 350 351 352 353 354 355 356 357 358 360 361 362 363	Loma Verde Voyager Park Exercise program LOMA VERDE RECREATION CEN Salt Creek Rec parkway aquatics Montevalle Fields Loma Verde Aquatic Norman Park Senior Center Montevalle Veterans Rec Center CV Womans Club Loma Verde Montevalle Parkway Community Center Loma Verde Aquatic Center Children's Park Parkway Gymnasium voyager pak Heritage Salt Creek heritage Discovery Monte Valle Heritage Rec Center FOUR SEASONS Norman Park Senior Center	Loma Verde Park or Other Park or Other Loma Verde Recreation Center Salt Creek Recreation Center Parkway Aquatic Center Montevalle Recreation Center Park or Other Loma Verde Aquatic Center Norman Park Senior Center Montevalle Recreation Center Weterans Recreation Center Chula Vista Women's Club Loma Verde Montevalle Recreation Center Parkway Community Center Parkway Community Center Loma Verde Aquatic Center Park or Other Parkway Gymnasium Park or Other Heritage Recreation Center Salt Creek Recreation Center Heritage Recreation Center Park or Other Heritage Recreation Center Heritage Recreation Center Park or Other Montevalle Recreation Center Heritage Recreation Center Park or Other Montevalle Recreation Center Park or Other Norman Park Senior Center	Other Other Children's Park Voyager Park Discovery Rice Canyon Park
336 337 338 339 340 341 342 343 344 345 346 347 348 349 350 351 352 353 354 355 356 357 358 359 360 361 362 363 364	Loma Verde Voyager Park Exercise program LOMA VERDE RECREATION CEN Salt Creek Rec parkway aquatics Montevalle Fields Loma Verde Aquatic Norman Park Senior Center Montevalle Veterans Rec Center CV Womans Club Loma Verde Montevalle Parkway Community Center Loma Verde Aquatic Center Children's Park Parkway Gymnasium voyager pak Heritage Salt Creek heritage Discovery Monte Valle Heritage Rec Center FOUR SEASONS Norman Park Senior Center	Loma Verde Park or Other Park or Other Loma Verde Recreation Center Salt Creek Recreation Center Parkway Aquatic Center Montevalle Recreation Center Park or Other Loma Verde Aquatic Center Norman Park Senior Center Montevalle Recreation Center Veterans Recreation Center Chula Vista Women's Club Loma Verde Montevalle Recreation Center Parkway Community Center Parkway Community Center Park or Other Park or Other Park or Other Heritage Recreation Center Salt Creek Recreation Center Park or Other Heritage Recreation Center Heritage Recreation Center Park or Other Montevalle Recreation Center Heritage Recreation Center Park or Other Montevalle Recreation Center Heritage Recreation Center Heritage Recreation Center Park or Other Norman Park Senior Center Heritage Recreation Center	Other Other Children's Park Voyager Park Discovery Rice Canyon Park
336 337 338 339 340 341 342 343 344 345 346 347 348 349 350 351 352 353 354 355 356 357 358 359 360 361 362 363 364 365	Loma Verde Voyager Park Exercise program LOMA VERDE RECREATION CEN Salt Creek Rec parkway aquatics Montevalle Fields Loma Verde Aquatic Norman Park Senior Center Montevalle Veterans Rec Center CV Womans Club Loma Verde Montevalle Parkway Community Center Loma Verde Aquatic Center Children's Park Parkway Gymnasium voyager pak Heritage Salt Creek heritage Discovery Monte Valle Heritage Rec Center FOUR SEASONS Norman Park Senior Center Heritage VETERAN RECREATION CENTER	Loma Verde Park or Other Park or Other Loma Verde Recreation Center Salt Creek Recreation Center Parkway Aquatic Center Montevalle Recreation Center Park or Other Loma Verde Aquatic Center Norman Park Senior Center Montevalle Recreation Center Veterans Recreation Center Chula Vista Women's Club Loma Verde Montevalle Recreation Center Parkway Community Center Park or Other Park or Other Park or Other Heritage Recreation Center Salt Creek Recreation Center Park or Other Heritage Recreation Center Heritage Recreation Center Park or Other Montevalle Recreation Center Heritage Recreation Center Veterans Recreation Center	Other Other Children's Park Voyager Park Discovery Rice Canyon Park All Seasons
336 337 338 339 340 341 342 343 344 345 346 347 348 349 350 351 352 353 354 355 356 357 358 359 360 361 362 363 364 365	Loma Verde Voyager Park Exercise program LOMA VERDE RECREATION CEN Salt Creek Rec parkway aquatics Montevalle Fields Loma Verde Aquatic Norman Park Senior Center Montevalle Veterans Rec Center CV Womans Club Loma Verde Montevalle Parkway Community Center Loma Verde Aquatic Center Children's Park Parkway Gymnasium voyager pak Heritage Salt Creek heritage Discovery Monte Valle Heritage Rec Center FOUR SEASONS Norman Park Senior Center	Loma Verde Park or Other Park or Other Loma Verde Recreation Center Salt Creek Recreation Center Parkway Aquatic Center Montevalle Recreation Center Park or Other Loma Verde Aquatic Center Norman Park Senior Center Montevalle Recreation Center Veterans Recreation Center Chula Vista Women's Club Loma Verde Montevalle Recreation Center Parkway Community Center Parkway Community Center Park or Other Park or Other Park or Other Heritage Recreation Center Salt Creek Recreation Center Park or Other Heritage Recreation Center Heritage Recreation Center Park or Other Montevalle Recreation Center Heritage Recreation Center Park or Other Montevalle Recreation Center Heritage Recreation Center Heritage Recreation Center Park or Other Norman Park Senior Center Heritage Recreation Center	Other Other Children's Park Voyager Park Discovery Rice Canyon Park

367	Salt Creek	Salt Creek Recreation Center	
	Veterans Rec Center	Veterans Recreation Center	
	Norman Park Senior Center	Norman Park Senior Center	
	Montevalle	Montevalle Recreation Center	
	Montevalle	Montevalle Recreation Center	
	Parkway Pool	Parkway Aquatic Center	
	Montevella Recreational Park	Montevalle Recreation Center	
	montevalle	Montevalle Recreation Center	
	heritage	Heritage Recreation Center	
	montevalle	Montevalle Recreation Center	
	Norman Park Senior Center	Norman Park Senior Center	
		Mt. San Miguel Park	
	Mt San Miguel Park	Salt Creek Recreation Center	
	Salt Creek Recreation Center		
	Soccer Fields	Soccer Fields Mantavalla Degraption Center	
	Montevalle	Montevalle Recreation Center	
	Veteran's	Veterans Recreation Center	
	Norman Park Senior Center	Norman Park Senior Center	
	Montevalle	Montevalle Recreation Center	D 1
	Park	Park or Other	Parks
	Veterans	Veterans Recreation Center	
	Loma Verde	Loma Verde	
	Loma Verde Aquatic Center	Loma Verde Aquatic Center	
	Veterans Rec center	Veterans Recreation Center	
	Norman Park Senior Center	Norman Park Senior Center	
	Heritage	Heritage Recreation Center	
	Loma Verde	Loma Verde	
	Veterans	Veterans Recreation Center	
	Heritage Recreation Center	Heritage Recreation Center	
	Montevalle	Montevalle Recreation Center	
	Lima Verde Pool	Loma Verde Aquatic Center	
397	Veterans	Veterans Recreation Center	
398	Rohr Park	Park or Other	Rohr Park
398 399	Montevalle	Montevalle Recreation Center	Rohr Park
398 399 400	Montevalle Veterans		
398 399 400 401	Montevalle Veterans Santa Venetia park	Montevalle Recreation Center	Rohr Park Santa Venetia Park
398 399 400 401 402	Montevalle Veterans Santa Venetia park Rohr	Montevalle Recreation Center Veterans Recreation Center Park or Other Park or Other	
398 399 400 401 402 403	Montevalle Veterans Santa Venetia park Rohr salt creek	Montevalle Recreation Center Veterans Recreation Center Park or Other Park or Other Salt Creek Recreation Center	Santa Venetia Park
398 399 400 401 402 403	Montevalle Veterans Santa Venetia park Rohr	Montevalle Recreation Center Veterans Recreation Center Park or Other Park or Other Salt Creek Recreation Center Chula Vista Women's Club	Santa Venetia Park
398 399 400 401 402 403 404	Montevalle Veterans Santa Venetia park Rohr salt creek	Montevalle Recreation Center Veterans Recreation Center Park or Other Park or Other Salt Creek Recreation Center Chula Vista Women's Club Veterans Recreation Center	Santa Venetia Park
398 399 400 401 402 403 404 405	Montevalle Veterans Santa Venetia park Rohr salt creek Woman's Club	Montevalle Recreation Center Veterans Recreation Center Park or Other Park or Other Salt Creek Recreation Center Chula Vista Women's Club	Santa Venetia Park
398 399 400 401 402 403 404 405 406	Montevalle Veterans Santa Venetia park Rohr salt creek Woman's Club Veterans	Montevalle Recreation Center Veterans Recreation Center Park or Other Park or Other Salt Creek Recreation Center Chula Vista Women's Club Veterans Recreation Center	Santa Venetia Park
398 399 400 401 402 403 404 405 406 407 408	Montevalle Veterans Santa Venetia park Rohr salt creek Woman's Club Veterans soccer fields Montevalle Veterans	Montevalle Recreation Center Veterans Recreation Center Park or Other Park or Other Salt Creek Recreation Center Chula Vista Women's Club Veterans Recreation Center Soccer Fields Montevalle Recreation Center Veterans Recreation Center	Santa Venetia Park Rohr Park
398 399 400 401 402 403 404 405 406 407 408	Montevalle Veterans Santa Venetia park Rohr salt creek Woman's Club Veterans soccer fields Montevalle	Montevalle Recreation Center Veterans Recreation Center Park or Other Park or Other Salt Creek Recreation Center Chula Vista Women's Club Veterans Recreation Center Soccer Fields Montevalle Recreation Center	Santa Venetia Park
398 399 400 401 402 403 404 405 406 407 408 409 410	Montevalle Veterans Santa Venetia park Rohr salt creek Woman's Club Veterans soccer fields Montevalle Veterans Adult sports Parkway Gymnasium and aquatic c	Montevalle Recreation Center Veterans Recreation Center Park or Other Park or Other Salt Creek Recreation Center Chula Vista Women's Club Veterans Recreation Center Soccer Fields Montevalle Recreation Center Veterans Recreation Center Park or Other	Santa Venetia Park Rohr Park Other
398 399 400 401 402 403 404 405 406 407 408 409 410	Montevalle Veterans Santa Venetia park Rohr salt creek Woman's Club Veterans soccer fields Montevalle Veterans Adult sports Parkway Gymnasium and aquatic c	Montevalle Recreation Center Veterans Recreation Center Park or Other Park or Other Salt Creek Recreation Center Chula Vista Women's Club Veterans Recreation Center Soccer Fields Montevalle Recreation Center Veterans Recreation Center Park or Other Parkway Gymnasium and Aquat Park or Other	Santa Venetia Park Rohr Park Other
398 399 400 401 402 403 404 405 406 407 408 409 410	Montevalle Veterans Santa Venetia park Rohr salt creek Woman's Club Veterans soccer fields Montevalle Veterans Adult sports Parkway Gymnasium and aquatic c	Montevalle Recreation Center Veterans Recreation Center Park or Other Park or Other Salt Creek Recreation Center Chula Vista Women's Club Veterans Recreation Center Soccer Fields Montevalle Recreation Center Veterans Recreation Center Park or Other Parkway Gymnasium and Aquat	Santa Venetia Park Rohr Park Other
398 399 400 401 402 403 404 405 406 407 408 409 410 411	Montevalle Veterans Santa Venetia park Rohr salt creek Woman's Club Veterans soccer fields Montevalle Veterans Adult sports Parkway Gymnasium and aquatic c	Montevalle Recreation Center Veterans Recreation Center Park or Other Park or Other Salt Creek Recreation Center Chula Vista Women's Club Veterans Recreation Center Soccer Fields Montevalle Recreation Center Veterans Recreation Center Park or Other Parkway Gymnasium and Aquat Park or Other	Santa Venetia Park Rohr Park Other
398 399 400 401 402 403 404 405 406 407 408 409 410 411 412 413	Montevalle Veterans Santa Venetia park Rohr salt creek Woman's Club Veterans soccer fields Montevalle Veterans Adult sports Parkway Gymnasium and aquatic colona Verde Recreation Center	Montevalle Recreation Center Veterans Recreation Center Park or Other Park or Other Salt Creek Recreation Center Chula Vista Women's Club Veterans Recreation Center Soccer Fields Montevalle Recreation Center Veterans Recreation Center Park or Other Parkway Gymnasium and Aquat Park or Other Loma Verde Recreation Center	Santa Venetia Park Rohr Park Other
398 399 400 401 402 403 404 405 406 407 408 409 410 411 412 413 414	Montevalle Veterans Santa Venetia park Rohr salt creek Woman's Club Veterans soccer fields Montevalle Veterans Adult sports Parkway Gymnasium and aquatic c Horizon Loma Verde Recreation Center Veterans Rec center	Montevalle Recreation Center Veterans Recreation Center Park or Other Park or Other Salt Creek Recreation Center Chula Vista Women's Club Veterans Recreation Center Soccer Fields Montevalle Recreation Center Veterans Recreation Center Park or Other Parkway Gymnasium and Aquat Park or Other Loma Verde Recreation Center Veterans Recreation Center	Santa Venetia Park Rohr Park Other tic Center Horizon Park
398 399 400 401 402 403 404 405 406 407 408 409 410 411 412 413 414	Montevalle Veterans Santa Venetia park Rohr salt creek Woman's Club Veterans soccer fields Montevalle Veterans Adult sports Parkway Gymnasium and aquatic c Horizon Loma Verde Recreation Center Veterans Rec center Chula vista	Montevalle Recreation Center Veterans Recreation Center Park or Other Park or Other Salt Creek Recreation Center Chula Vista Women's Club Veterans Recreation Center Soccer Fields Montevalle Recreation Center Veterans Recreation Center Park or Other Parkway Gymnasium and Aquat Park or Other Loma Verde Recreation Center Veterans Recreation Center Veterans Recreation Center	Santa Venetia Park Rohr Park Other tic Center Horizon Park
398 399 400 401 402 403 404 405 406 407 408 409 410 411 412 413 414 415 416	Montevalle Veterans Santa Venetia park Rohr salt creek Woman's Club Veterans soccer fields Montevalle Veterans Adult sports Parkway Gymnasium and aquatic c Horizon Loma Verde Recreation Center Veterans Rec center Chula vista Parkway acquatic center	Montevalle Recreation Center Veterans Recreation Center Park or Other Park or Other Salt Creek Recreation Center Chula Vista Women's Club Veterans Recreation Center Soccer Fields Montevalle Recreation Center Veterans Recreation Center Park or Other Parkway Gymnasium and Aquat Park or Other Loma Verde Recreation Center Veterans Recreation Center Veterans Recreation Center Park or Other Loma Verde Recreation Center Park or Other Parkway Aquatic Center	Santa Venetia Park Rohr Park Other tic Center Horizon Park
398 399 400 401 402 403 404 405 406 407 408 409 410 411 412 413 414 415 416 417	Montevalle Veterans Santa Venetia park Rohr salt creek Woman's Club Veterans soccer fields Montevalle Veterans Adult sports Parkway Gymnasium and aquatic c Horizon Loma Verde Recreation Center Veterans Rec center Chula vista Parkway acquatic center Montevalle	Montevalle Recreation Center Veterans Recreation Center Park or Other Park or Other Salt Creek Recreation Center Chula Vista Women's Club Veterans Recreation Center Soccer Fields Montevalle Recreation Center Veterans Recreation Center Park or Other Parkway Gymnasium and Aqua Park or Other Loma Verde Recreation Center Veterans Recreation Center Veterans Recreation Center Park or Other Loma Verde Recreation Center Park or Other Parkway Aquatic Center Montevalle Recreation Center	Santa Venetia Park Rohr Park Other tic Center Horizon Park
398 399 400 401 402 403 404 405 406 407 408 409 410 411 412 413 414 415 416 417	Montevalle Veterans Santa Venetia park Rohr salt creek Woman's Club Veterans soccer fields Montevalle Veterans Adult sports Parkway Gymnasium and aquatic c Horizon Loma Verde Recreation Center Veterans Rec center Chula vista Parkway acquatic center Montevalle Heritage	Montevalle Recreation Center Veterans Recreation Center Park or Other Salt Creek Recreation Center Chula Vista Women's Club Veterans Recreation Center Soccer Fields Montevalle Recreation Center Veterans Recreation Center Park or Other Parkway Gymnasium and Aqual Park or Other Loma Verde Recreation Center Veterans Recreation Center Veterans Recreation Center Park or Other Loma Verde Recreation Center Veterans Recreation Center Park or Other Parkway Aquatic Center Montevalle Recreation Center Heritage Recreation Center	Santa Venetia Park Rohr Park Other tic Center Horizon Park
398 399 400 401 402 403 404 405 406 407 408 409 410 411 412 413 414 415 416 417 418	Montevalle Veterans Santa Venetia park Rohr salt creek Woman's Club Veterans soccer fields Montevalle Veterans Adult sports Parkway Gymnasium and aquatic c Horizon Loma Verde Recreation Center Veterans Rec center Chula vista Parkway acquatic center Montevalle Heritage Veterans recreation center	Montevalle Recreation Center Veterans Recreation Center Park or Other Salt Creek Recreation Center Chula Vista Women's Club Veterans Recreation Center Soccer Fields Montevalle Recreation Center Veterans Recreation Center Park or Other Parkway Gymnasium and Aqua Park or Other Loma Verde Recreation Center Veterans Recreation Center Veterans Recreation Center Loma Verde Recreation Center Veterans Recreation Center Park or Other Parkway Aquatic Center Montevalle Recreation Center Heritage Recreation Center Veterans Recreation Center	Santa Venetia Park Rohr Park Other tic Center Horizon Park
398 399 400 401 402 403 404 405 406 407 408 409 410 411 412 413 414 415 416 417 418 419 420	Montevalle Veterans Santa Venetia park Rohr salt creek Woman's Club Veterans soccer fields Montevalle Veterans Adult sports Parkway Gymnasium and aquatic c Horizon Loma Verde Recreation Center Veterans Rec center Chula vista Parkway acquatic center Montevalle Heritage Veterans recreation center Loma Verde aquatic center	Montevalle Recreation Center Veterans Recreation Center Park or Other Salt Creek Recreation Center Chula Vista Women's Club Veterans Recreation Center Soccer Fields Montevalle Recreation Center Veterans Recreation Center Park or Other Parkway Gymnasium and Aqua Park or Other Loma Verde Recreation Center Veterans Recreation Center Park or Other Parkway Aquatic Center Montevalle Recreation Center Heritage Recreation Center Veterans Recreation Center Veterans Recreation Center	Santa Venetia Park Rohr Park Other tic Center Horizon Park
398 399 400 401 402 403 404 405 406 407 408 409 410 411 412 413 414 415 416 417 418 419 420 421	Montevalle Veterans Santa Venetia park Rohr salt creek Woman's Club Veterans soccer fields Montevalle Veterans Adult sports Parkway Gymnasium and aquatic c Horizon Loma Verde Recreation Center Veterans Rec center Chula vista Parkway acquatic center Montevalle Heritage Veterans recreation center Loma Verde aquatic center	Montevalle Recreation Center Veterans Recreation Center Park or Other Salt Creek Recreation Center Chula Vista Women's Club Veterans Recreation Center Soccer Fields Montevalle Recreation Center Veterans Recreation Center Park or Other Parkway Gymnasium and Aqua Park or Other Loma Verde Recreation Center Veterans Recreation Center Veterans Recreation Center Veterans Recreation Center Veterans Recreation Center Park or Other Parkway Aquatic Center Heritage Recreation Center Veterans Recreation Center Uveterans Recreation Center Heritage Recreation Center Veterans Recreation Center Veterans Recreation Center Veterans Recreation Center	Santa Venetia Park Rohr Park Other tic Center Horizon Park
398 399 400 401 402 403 404 405 406 407 408 409 410 411 412 413 414 415 416 417 418 419 420 421 422	Montevalle Veterans Santa Venetia park Rohr salt creek Woman's Club Veterans soccer fields Montevalle Veterans Adult sports Parkway Gymnasium and aquatic c Horizon Loma Verde Recreation Center Veterans Rec center Chula vista Parkway acquatic center Montevalle Heritage Veterans recreation center Loma Verde aquatic center Parkway Gymnasium Montevalle loma verde	Montevalle Recreation Center Veterans Recreation Center Park or Other Salt Creek Recreation Center Chula Vista Women's Club Veterans Recreation Center Soccer Fields Montevalle Recreation Center Veterans Recreation Center Park or Other Parkway Gymnasium and Aqua Park or Other Loma Verde Recreation Center Veterans Recreation Center Parkway Aquatic Center Montevalle Recreation Center Heritage Recreation Center Veterans Recreation Center Veterans Recreation Center Parkway Gymnasium Montevalle Recreation Center Loma Verde Aquatic Center Parkway Gymnasium Montevalle Recreation Center	Santa Venetia Park Rohr Park Other tic Center Horizon Park
398 399 400 401 402 403 404 405 406 407 408 409 410 411 412 413 414 415 416 417 418 419 420 421 422 423	Montevalle Veterans Santa Venetia park Rohr salt creek Woman's Club Veterans soccer fields Montevalle Veterans Adult sports Parkway Gymnasium and aquatic c Horizon Loma Verde Recreation Center Veterans Rec center Chula vista Parkway acquatic center Montevalle Heritage Veterans recreation center Loma Verde aquatic center Parkway Gymnasium	Montevalle Recreation Center Veterans Recreation Center Park or Other Salt Creek Recreation Center Chula Vista Women's Club Veterans Recreation Center Soccer Fields Montevalle Recreation Center Veterans Recreation Center Park or Other Parkway Gymnasium and Aqua Park or Other Loma Verde Recreation Center Veterans Recreation Center Parkway Aquatic Center Montevalle Recreation Center Heritage Recreation Center Veterans Recreation Center Veterans Recreation Center Parkway Gymnasium Montevalle Recreation Center Loma Verde Aquatic Center Loma Verde Loma Verde Loma Verde Aquatic Center	Santa Venetia Park Rohr Park Other tic Center Horizon Park
398 399 400 401 402 403 404 405 406 407 408 409 410 411 412 413 414 415 416 417 418 419 420 421 422 423 424	Montevalle Veterans Santa Venetia park Rohr salt creek Woman's Club Veterans soccer fields Montevalle Veterans Adult sports Parkway Gymnasium and aquatic c Horizon Loma Verde Recreation Center Veterans Rec center Chula vista Parkway acquatic center Montevalle Heritage Veterans recreation center Loma Verde aquatic center Parkway Gymnasium	Montevalle Recreation Center Veterans Recreation Center Park or Other Salt Creek Recreation Center Chula Vista Women's Club Veterans Recreation Center Soccer Fields Montevalle Recreation Center Veterans Recreation Center Park or Other Parkway Gymnasium and Aquai Park or Other Loma Verde Recreation Center Veterans Recreation Center Parkway Aquatic Center Montevalle Recreation Center Veterans Recreation Center Veterans Recreation Center Veterans Recreation Center Loma Verde Aquatic Center Parkway Gymnasium Montevalle Recreation Center Loma Verde Loma Verde Aquatic Center Montevalle Recreation Center	Santa Venetia Park Rohr Park Other tic Center Horizon Park
398 399 400 401 402 403 404 405 406 407 408 409 410 411 412 413 414 415 416 417 418 419 420 421 422 423 424 425	Montevalle Veterans Santa Venetia park Rohr salt creek Woman's Club Veterans soccer fields Montevalle Veterans Adult sports Parkway Gymnasium and aquatic c Horizon Loma Verde Recreation Center Veterans Rec center Chula vista Parkway acquatic center Montevalle Heritage Veterans recreation center Loma Verde aquatic center Parkway Gymnasium Montevalle loma verde Loma Verde Aquatic Ctr Montevalle recreation center Veterans	Montevalle Recreation Center Veterans Recreation Center Park or Other Salt Creek Recreation Center Chula Vista Women's Club Veterans Recreation Center Soccer Fields Montevalle Recreation Center Veterans Recreation Center Park or Other Parkway Gymnasium and Aquai Park or Other Loma Verde Recreation Center Veterans Recreation Center Parkway Aquatic Center Montevalle Recreation Center Heritage Recreation Center Veterans Recreation Center Veterans Recreation Center Loma Verde Aquatic Center Parkway Gymnasium Montevalle Recreation Center Loma Verde Loma Verde Aquatic Center Montevalle Recreation Center Loma Verde Loma Verde Aquatic Center Montevalle Recreation Center Veterans Recreation Center	Santa Venetia Park Rohr Park Other tic Center Horizon Park
398 399 400 401 402 403 404 405 406 407 408 409 410 411 412 413 414 415 416 417 418 419 420 421 422 423 424 425 426	Montevalle Veterans Santa Venetia park Rohr salt creek Woman's Club Veterans soccer fields Montevalle Veterans Adult sports Parkway Gymnasium and aquatic c Horizon Loma Verde Recreation Center Veterans Rec center Chula vista Parkway acquatic center Montevalle Heritage Veterans recreation center Loma Verde aquatic center Parkway Gymnasium Montevalle loma verde Loma Verde Aquatic Ctr Montevalle recreation center Veterans Loma Verde Aquatic	Montevalle Recreation Center Veterans Recreation Center Park or Other Salt Creek Recreation Center Chula Vista Women's Club Veterans Recreation Center Soccer Fields Montevalle Recreation Center Veterans Recreation Center Park or Other Parkway Gymnasium and Aquai Park or Other Loma Verde Recreation Center Veterans Recreation Center Parkway Aquatic Center Montevalle Recreation Center Heritage Recreation Center Veterans Recreation Center Veterans Recreation Center Loma Verde Aquatic Center Parkway Gymnasium Montevalle Recreation Center Loma Verde Loma Verde Aquatic Center Montevalle Recreation Center Loma Verde Aquatic Center Montevalle Recreation Center Veterans Recreation Center Veterans Recreation Center	Santa Venetia Park Rohr Park Other tic Center Horizon Park
398 399 400 401 402 403 404 405 406 407 408 409 410 411 412 413 414 415 416 417 418 419 420 421 422 423 424 425 426 427	Montevalle Veterans Santa Venetia park Rohr salt creek Woman's Club Veterans soccer fields Montevalle Veterans Adult sports Parkway Gymnasium and aquatic c Horizon Loma Verde Recreation Center Veterans Rec center Chula vista Parkway acquatic center Montevalle Heritage Veterans recreation center Loma Verde aquatic center Parkway Gymnasium Montevalle loma verde Loma Verde Aquatic Ctr Montevalle recreation center Veterans	Montevalle Recreation Center Veterans Recreation Center Park or Other Park or Other Salt Creek Recreation Center Chula Vista Women's Club Veterans Recreation Center Soccer Fields Montevalle Recreation Center Veterans Recreation Center Park or Other Parkway Gymnasium and Aquai Park or Other Loma Verde Recreation Center Veterans Recreation Center Veterans Recreation Center Veterans Recreation Center Veterans Recreation Center Parkway Aquatic Center Montevalle Recreation Center Heritage Recreation Center Veterans Recreation Center Loma Verde Aquatic Center Parkway Gymnasium Montevalle Recreation Center Loma Verde Loma Verde Aquatic Center Montevalle Recreation Center Loma Verde Aquatic Center Veterans Recreation Center	Santa Venetia Park Rohr Park Other tic Center Horizon Park Chula Vista Community Park

400	Dalan Danil	Davids and Other in	Dalai Dardi
	Rohr Park	Park or Other	Rohr Park
	Veterans	Veterans Recreation Center	
	Parkway Pool	Parkway Aquatic Center	
	veterans	Veterans Recreation Center	
	Heritage Park	Heritage Recreation Center	
	Heritage	Heritage Recreation Center	
435		Veterans Recreation Center	
	Senior Center	Norman Park Senior Center	
	Heritage	Heritage Recreation Center	
438	Discovery Park	Park or Other	Discovery Rice Canyon Park
439	Norman Park SENIOR Center	Norman Park Senior Center	
440	heritage park	Heritage Recreation Center	
441	Salt creek recreation center	Salt Creek Recreation Center	
	parkway	Parkway	
	Parkway pool	Parkway Aquatic Center	
	chula vista	Park or Other	Chula Vista Community Park
	mt. san miguel	Mt. San Miguel Park	onaid view community van
	Montevalle Recreation Center	Montevalle Recreation Center	
	Montevalle	Montevalle Recreation Center	
	Parkway	Parkway	
	Loma verde aquatic center	Loma Verde Aquatic Center	
	Loma verde	Loma Verde	
	Montevalle	Montevalle Recreation Center	
	Veterans	Veterans Recreation Center	
	Montevalle	Montevalle Recreation Center	
	Parks	Park or Other	Parks
	Heritage	Heritage Recreation Center	
456	salt creek	Salt Creek Recreation Center	
457	Soccer fields (Canchas de Soccer)	Soccer Fields	
458	Clearview	Park or Other	Clearview
459	veterans	Veterans Recreation Center	
460	Loma Verde	Loma Verde	
	Veteran's	Veterans Recreation Center	
	Heritage	Heritage Recreation Center	
	Salt Creek	Salt Creek Recreation Center	
	Discovery Park	Park or Other	Discovery Rice Canyon Park
	Loma Verde Aquatic	Loma Verde Aquatic Center	Discovery raise sarryer r and
	salt creek rec	Salt Creek Recreation Center	
	veterans	Veterans Recreation Center	
	Loma verde pool	Loma Verde Aquatic Center	
	Soccer fields	Soccer Fields	
	montevalle		
		Montevalle Recreation Center	
	Montevalle	Montevalle Recreation Center	d Dawley Anyotic Occitor
	Parkway Center and pool	Parkway Community Center and	a Parkway Aquatic Center
	Montevalle	Montevalle Recreation Center	
	Soccer fields	Soccer Fields	
	Veterans Recreation Center	Veterans Recreation Center	
	Veterans	Veterans Recreation Center	
	Heritage	Heritage Recreation Center	
	Parkway Rec center	Parkway Community Center	
	salt creek rec center only one with		
	Mt san miguel	Mt. San Miguel Park	
	Salt Creek	Salt Creek Recreation Center	
	parkway community center	Parkway Community Center	
483	Mt. San Miguel Park (Parque Monte	Mt. San Miguel Park	
	Soccer Fields	Soccer Fields	
	Montevalle	Montevalle Recreation Center	
	Montevalle Recreatopm Center	Montevalle Recreation Center	
	Loma verde	Loma Verde	
	Montevalle	Montevalle Recreation Center	
	LOMA VERDE AQUATIC CTR	Loma Verde Aquatic Center	
	Montevalle	Montevalle Recreation Center	
400			

401	Mt. San Miguel park	Mt. San Miguel Park	
	Vetrans	Veterans Recreation Center	
	Ioma verde	Loma Verde	
	Ioma verde	Loma Verde	
	Loma Verde Aquatic Center	Loma Verde Aquatic Center	
	Chula vista Womens Club	Chula Vista Women's Club	
	Park view	Park or Other	Park view
	Parkway	Parkway	I aik view
	Veterans	Veterans Recreation Center	
	soccer	Soccer fields	
	Parkway gymnasium Loma verde	Parkway Gymnasium Loma Verde	
	Montevalle	Montevalle Recreation Center	Veterene Derk
	veterans park Montevalle	Park or Other Montevalle Recreation Center	Veterans Park
	Loma Verde Recreation Center	Loma Verde Recreation Center	Oboda Viata Oserania Dad
	Chula vista	Park or Other	Chula Vista Community Park
	Ioma verde	Loma Verde	
	Veterans	Veterans Recreation Center	
	Montevalle	Montevalle Recreation Center	
	Veterans	Veterans Recreation Center	
	Montevalle Community Center	Montevalle Recreation Center	
	Montevalle	Montevalle Recreation Center	0
	Sunset View	Park or Other	Sunset View Park
	Montevalle	Montevalle Recreation Center	
	Parkway	Parkway	
	Loma Verde aquatic center	Loma Verde Aquatic Center	
	salt creek	Salt Creek Recreation Center	
	Norman Park Senior Center	Norman Park Senior Center	
	otay rec center	Otay Recreation Center	
521	heritage	Heritage Recreation Center	
522	Veteran's	Veterans Recreation Center	
522 523	Veteran's Parkway	Veterans Recreation Center Parkway	
522 523 524	Veteran's Parkway Otay Recreation Center	Veterans Recreation Center Parkway Otay Recreation Center	
522 523 524 525	Veteran's Parkway Otay Recreation Center Heritage rec center	Veterans Recreation Center Parkway Otay Recreation Center Heritage Recreation Center	
522 523 524 525 526	Veteran's Parkway Otay Recreation Center Heritage rec center veterans rec	Veterans Recreation Center Parkway Otay Recreation Center Heritage Recreation Center Veterans Recreation Center	
522 523 524 525 526 527	Veteran's Parkway Otay Recreation Center Heritage rec center veterans rec Veterans	Veterans Recreation Center Parkway Otay Recreation Center Heritage Recreation Center Veterans Recreation Center Veterans Recreation Center	
522 523 524 525 526 527 528	Veteran's Parkway Otay Recreation Center Heritage rec center veterans rec Veterans Salt Creek	Veterans Recreation Center Parkway Otay Recreation Center Heritage Recreation Center Veterans Recreation Center Veterans Recreation Center Salt Creek Recreation Center	
522 523 524 525 526 527 528 529	Veteran's Parkway Otay Recreation Center Heritage rec center veterans rec Veterans Salt Creek Salt Creek Recreation Center	Veterans Recreation Center Parkway Otay Recreation Center Heritage Recreation Center Veterans Recreation Center Veterans Recreation Center Salt Creek Recreation Center Salt Creek Recreation Center	
522 523 524 525 526 527 528 529 530	Veteran's Parkway Otay Recreation Center Heritage rec center veterans rec Veterans Salt Creek Salt Creek Recreation Center Loma Verde aquatic center	Veterans Recreation Center Parkway Otay Recreation Center Heritage Recreation Center Veterans Recreation Center Veterans Recreation Center Salt Creek Recreation Center Salt Creek Recreation Center Loma Verde Aquatic Center	
522 523 524 525 526 527 528 529 530	Veteran's Parkway Otay Recreation Center Heritage rec center veterans rec Veterans Salt Creek Salt Creek Recreation Center Loma Verde aquatic center Loma Verde	Veterans Recreation Center Parkway Otay Recreation Center Heritage Recreation Center Veterans Recreation Center Veterans Recreation Center Salt Creek Recreation Center Salt Creek Recreation Center Loma Verde Aquatic Center Loma Verde	
522 523 524 525 526 527 528 529 530 531	Veteran's Parkway Otay Recreation Center Heritage rec center veterans rec Veterans Salt Creek Salt Creek Recreation Center Loma Verde aquatic center Loma Verde Terra Nova Park	Veterans Recreation Center Parkway Otay Recreation Center Heritage Recreation Center Veterans Recreation Center Veterans Recreation Center Salt Creek Recreation Center Salt Creek Recreation Center Loma Verde Aquatic Center Loma Verde Park or Other	Tierra Nova Park
522 523 524 525 526 527 528 529 530 531 532 533	Veteran's Parkway Otay Recreation Center Heritage rec center veterans rec Veterans Salt Creek Salt Creek Recreation Center Loma Verde aquatic center Loma Verde Terra Nova Park norman park	Veterans Recreation Center Parkway Otay Recreation Center Heritage Recreation Center Veterans Recreation Center Veterans Recreation Center Salt Creek Recreation Center Salt Creek Recreation Center Loma Verde Aquatic Center Loma Verde Park or Other Norman Park Senior Center	Tierra Nova Park
522 523 524 525 526 527 528 529 530 531 532 533	Veteran's Parkway Otay Recreation Center Heritage rec center veterans rec Veterans Salt Creek Salt Creek Recreation Center Loma Verde aquatic center Loma Verde Terra Nova Park norman park Salt creek	Veterans Recreation Center Parkway Otay Recreation Center Heritage Recreation Center Veterans Recreation Center Veterans Recreation Center Salt Creek Recreation Center Salt Creek Recreation Center Loma Verde Aquatic Center Loma Verde Park or Other Norman Park Senior Center Salt Creek Recreation Center	Tierra Nova Park
522 523 524 525 526 527 528 529 530 531 532 533 534 535	Veteran's Parkway Otay Recreation Center Heritage rec center veterans rec Veterans Salt Creek Salt Creek Recreation Center Loma Verde aquatic center Loma Verde Terra Nova Park norman park Salt creek Parkway	Veterans Recreation Center Parkway Otay Recreation Center Heritage Recreation Center Veterans Recreation Center Veterans Recreation Center Salt Creek Recreation Center Salt Creek Recreation Center Loma Verde Aquatic Center Loma Verde Park or Other Norman Park Senior Center Salt Creek Recreation Center	Tierra Nova Park
522 523 524 525 526 527 528 529 530 531 532 533 534 535 536	Veteran's Parkway Otay Recreation Center Heritage rec center veterans rec Veterans Salt Creek Salt Creek Recreation Center Loma Verde aquatic center Loma Verde Terra Nova Park norman park Salt creek Parkway Heritage	Veterans Recreation Center Parkway Otay Recreation Center Heritage Recreation Center Veterans Recreation Center Veterans Recreation Center Salt Creek Recreation Center Salt Creek Recreation Center Loma Verde Aquatic Center Loma Verde Park or Other Norman Park Senior Center Salt Creek Recreation Center Parkway Heritage Recreation Center	Tierra Nova Park
522 523 524 525 526 527 528 529 530 531 532 533 534 535 536	Veteran's Parkway Otay Recreation Center Heritage rec center veterans rec Veterans Salt Creek Salt Creek Recreation Center Loma Verde aquatic center Loma Verde Terra Nova Park norman park Salt creek Parkway Heritage Loma verde	Veterans Recreation Center Parkway Otay Recreation Center Heritage Recreation Center Veterans Recreation Center Veterans Recreation Center Salt Creek Recreation Center Salt Creek Recreation Center Loma Verde Aquatic Center Loma Verde Park or Other Norman Park Senior Center Salt Creek Recreation Center Parkway Heritage Recreation Center Loma Verde	
522 523 524 525 526 527 528 529 530 531 532 533 534 535 536 537 538	Veteran's Parkway Otay Recreation Center Heritage rec center veterans rec Veterans Salt Creek Salt Creek Recreation Center Loma Verde aquatic center Loma Verde Terra Nova Park norman park Salt creek Parkway Heritage Loma verde Rohr park	Veterans Recreation Center Parkway Otay Recreation Center Heritage Recreation Center Veterans Recreation Center Veterans Recreation Center Salt Creek Recreation Center Salt Creek Recreation Center Loma Verde Aquatic Center Loma Verde Park or Other Norman Park Senior Center Salt Creek Recreation Center Loma Verde Park or Other Norman Park Senior Center Salt Creek Recreation Center Salt Creek Recreation Center Loma Verde Parkway Heritage Recreation Center Loma Verde Park or Other	Tierra Nova Park Rohr Park
522 523 524 525 526 527 528 529 530 531 532 533 534 535 536 537 538 539	Veteran's Parkway Otay Recreation Center Heritage rec center veterans rec Veterans Salt Creek Salt Creek Recreation Center Loma Verde aquatic center Loma Verde Terra Nova Park norman park Salt creek Parkway Heritage Loma verde Rohr park Salt creek	Veterans Recreation Center Parkway Otay Recreation Center Heritage Recreation Center Veterans Recreation Center Veterans Recreation Center Salt Creek Recreation Center Salt Creek Recreation Center Loma Verde Aquatic Center Loma Verde Park or Other Norman Park Senior Center Salt Creek Recreation Center Verde Recreation Center Coma Verde Park or Other Salt Creek Recreation Center Parkway Heritage Recreation Center Loma Verde Park or Other Salt Creek Recreation Center	
522 523 524 525 526 527 528 529 530 531 532 533 534 535 536 537 538 539 540	Veteran's Parkway Otay Recreation Center Heritage rec center veterans rec Veterans Salt Creek Salt Creek Recreation Center Loma Verde aquatic center Loma Verde Terra Nova Park norman park Salt creek Parkway Heritage Loma verde Rohr park Salt creek Monte valle	Veterans Recreation Center Parkway Otay Recreation Center Heritage Recreation Center Veterans Recreation Center Veterans Recreation Center Salt Creek Recreation Center Salt Creek Recreation Center Loma Verde Aquatic Center Loma Verde Park or Other Norman Park Senior Center Salt Creek Recreation Center Farkway Heritage Recreation Center Loma Verde Park or Other Salt Creek Recreation Center Loma Verde Park or Other Salt Creek Recreation Center Loma Verde Park or Other Salt Creek Recreation Center	
522 523 524 525 526 527 528 529 530 531 532 533 534 535 536 537 538 539 540 541	Veteran's Parkway Otay Recreation Center Heritage rec center veterans rec Veterans Salt Creek Salt Creek Recreation Center Loma Verde aquatic center Loma Verde Terra Nova Park norman park Salt creek Parkway Heritage Loma verde Rohr park Salt creek Monte valle PARKWAY AQUATIC CENTER	Veterans Recreation Center Parkway Otay Recreation Center Heritage Recreation Center Veterans Recreation Center Veterans Recreation Center Salt Creek Recreation Center Salt Creek Recreation Center Loma Verde Aquatic Center Loma Verde Park or Other Norman Park Senior Center Salt Creek Recreation Center Loma Verde Park or Other Norman Park Senior Center Salt Creek Recreation Center Salt Creek Recreation Center Parkway Heritage Recreation Center Loma Verde Park or Other Salt Creek Recreation Center Montevalle Recreation Center Parkway Aquatic Center	Rohr Park
522 523 524 525 526 527 528 529 530 531 532 533 534 535 536 537 538 539 540 541	Veteran's Parkway Otay Recreation Center Heritage rec center veterans rec Veterans Salt Creek Salt Creek Recreation Center Loma Verde aquatic center Loma Verde Terra Nova Park norman park Salt creek Parkway Heritage Loma verde Rohr park Salt creek Monte valle PARKWAY AQUATIC CENTER rohr	Veterans Recreation Center Parkway Otay Recreation Center Heritage Recreation Center Veterans Recreation Center Veterans Recreation Center Salt Creek Recreation Center Salt Creek Recreation Center Loma Verde Aquatic Center Loma Verde Park or Other Norman Park Senior Center Salt Creek Recreation Center Loma Verde Park or Other Norman Park Senior Center Salt Creek Recreation Center Salt Creek Recreation Center Parkway Heritage Recreation Center Loma Verde Park or Other Salt Creek Recreation Center Montevalle Recreation Center Parkway Aquatic Center Park or Other	
522 523 524 525 526 527 528 529 530 531 532 533 534 535 536 537 538 539 540 541 542 543	Veteran's Parkway Otay Recreation Center Heritage rec center veterans rec Veterans Salt Creek Salt Creek Recreation Center Loma Verde aquatic center Loma Verde Terra Nova Park norman park Salt creek Parkway Heritage Loma verde Rohr park Salt creek Monte valle PARKWAY AQUATIC CENTER rohr Soccer fields	Veterans Recreation Center Parkway Otay Recreation Center Heritage Recreation Center Veterans Recreation Center Veterans Recreation Center Salt Creek Recreation Center Salt Creek Recreation Center Loma Verde Aquatic Center Loma Verde Park or Other Norman Park Senior Center Salt Creek Recreation Center Loma Verde Park or Other Norman Park Senior Center Salt Creek Recreation Center Salt Creek Recreation Center Parkway Heritage Recreation Center Loma Verde Park or Other Salt Creek Recreation Center Montevalle Recreation Center Parkway Aquatic Center Park or Other Soccer Fields	Rohr Park
522 523 524 525 526 527 528 529 530 531 532 533 534 535 536 537 538 539 540 541 542 543 544	Veteran's Parkway Otay Recreation Center Heritage rec center veterans rec Veterans Salt Creek Salt Creek Recreation Center Loma Verde aquatic center Loma Verde Terra Nova Park norman park Salt creek Parkway Heritage Loma verde Rohr park Salt creek Monte valle PARKWAY AQUATIC CENTER rohr Soccer fields Loma Verde Aquatic Center	Veterans Recreation Center Parkway Otay Recreation Center Heritage Recreation Center Veterans Recreation Center Veterans Recreation Center Salt Creek Recreation Center Salt Creek Recreation Center Loma Verde Aquatic Center Loma Verde Park or Other Norman Park Senior Center Salt Creek Recreation Center Salt Creek Recreation Center Verde Park or Other Salt Creek Recreation Center Parkway Heritage Recreation Center Loma Verde Park or Other Salt Creek Recreation Center Montevalle Recreation Center Parkway Aquatic Center Park or Other Soccer Fields Loma Verde Aquatic Center	Rohr Park
522 523 524 525 526 527 528 529 530 531 532 533 534 535 536 537 538 539 540 541 542 543 544 545	Veteran's Parkway Otay Recreation Center Heritage rec center veterans rec Veterans Salt Creek Salt Creek Recreation Center Loma Verde aquatic center Loma Verde Terra Nova Park norman park Salt creek Parkway Heritage Loma verde Rohr park Salt creek Monte valle PARKWAY AQUATIC CENTER rohr Soccer fields Loma Verde Aquatic Center	Veterans Recreation Center Parkway Otay Recreation Center Heritage Recreation Center Veterans Recreation Center Veterans Recreation Center Salt Creek Recreation Center Salt Creek Recreation Center Loma Verde Aquatic Center Loma Verde Park or Other Norman Park Senior Center Salt Creek Recreation Center Loma Verde Park or Other Norman Park Senior Center Salt Creek Recreation Center Parkway Heritage Recreation Center Loma Verde Park or Other Salt Creek Recreation Center Montevalle Recreation Center Parkway Aquatic Center Park or Other Soccer Fields Loma Verde Aquatic Center Salt Creek Recreation Center	Rohr Park
522 523 524 525 526 527 528 529 530 531 532 533 534 535 536 537 538 539 540 541 542 543 544 545 546	Veteran's Parkway Otay Recreation Center Heritage rec center veterans rec Veterans Salt Creek Salt Creek Recreation Center Loma Verde aquatic center Loma Verde Terra Nova Park norman park Salt creek Parkway Heritage Loma verde Rohr park Salt creek Monte valle PARKWAY AQUATIC CENTER rohr Soccer fields Loma Verde Aquatic Center Salt creek rec center	Veterans Recreation Center Parkway Otay Recreation Center Heritage Recreation Center Veterans Recreation Center Veterans Recreation Center Salt Creek Recreation Center Salt Creek Recreation Center Loma Verde Aquatic Center Loma Verde Park or Other Norman Park Senior Center Salt Creek Recreation Center Loma Verde Park or Other Norman Park Senior Center Salt Creek Recreation Center Parkway Heritage Recreation Center Loma Verde Park or Other Salt Creek Recreation Center Montevalle Recreation Center Parkway Aquatic Center Park or Other Soccer Fields Loma Verde Aquatic Center Salt Creek Recreation Center	Rohr Park
522 523 524 525 526 527 528 529 530 531 532 533 534 535 536 537 538 539 540 541 542 543 544 545 546 547	Veteran's Parkway Otay Recreation Center Heritage rec center veterans rec Veterans Salt Creek Salt Creek Recreation Center Loma Verde aquatic center Loma Verde Terra Nova Park norman park Salt creek Parkway Heritage Loma verde Rohr park Salt creek Monte valle PARKWAY AQUATIC CENTER rohr Soccer fields Loma Verde Aquatic Center Salt creek rec center na Salt creek	Veterans Recreation Center Parkway Otay Recreation Center Heritage Recreation Center Veterans Recreation Center Veterans Recreation Center Salt Creek Recreation Center Salt Creek Recreation Center Loma Verde Aquatic Center Loma Verde Park or Other Norman Park Senior Center Salt Creek Recreation Center Loma Verde Park or Other Norman Park Senior Center Salt Creek Recreation Center Parkway Heritage Recreation Center Loma Verde Park or Other Salt Creek Recreation Center Montevalle Recreation Center Parkway Aquatic Center Park or Other Soccer Fields Loma Verde Aquatic Center Salt Creek Recreation Center Salt Creek Recreation Center	Rohr Park
522 523 524 525 526 527 528 529 530 531 532 533 534 535 536 537 538 539 540 541 542 543 544 545 546 547 548	Veteran's Parkway Otay Recreation Center Heritage rec center veterans rec Veterans Salt Creek Salt Creek Recreation Center Loma Verde aquatic center Loma Verde Terra Nova Park norman park Salt creek Parkway Heritage Loma verde Rohr park Salt creek Monte valle PARKWAY AQUATIC CENTER rohr Soccer fields Loma Verde Aquatic Center Salt creek rec center na Salt creek Parkway Community Center	Veterans Recreation Center Parkway Otay Recreation Center Heritage Recreation Center Veterans Recreation Center Veterans Recreation Center Salt Creek Recreation Center Salt Creek Recreation Center Loma Verde Aquatic Center Loma Verde Park or Other Norman Park Senior Center Salt Creek Recreation Center Verde Park or Other Norman Park Senior Center Salt Creek Recreation Center Parkway Heritage Recreation Center Loma Verde Park or Other Salt Creek Recreation Center Montevalle Recreation Center Parkway Aquatic Center Park or Other Soccer Fields Loma Verde Aquatic Center Salt Creek Recreation Center Salt Creek Recreation Center Soccer Fields Loma Verde Aquatic Center Salt Creek Recreation Center Salt Creek Recreation Center NA Salt Creek Recreation Center	Rohr Park
522 523 524 525 526 527 528 529 530 531 532 533 534 535 536 537 538 539 540 541 542 543 544 545 546 547 548	Veteran's Parkway Otay Recreation Center Heritage rec center veterans rec Veterans Salt Creek Salt Creek Recreation Center Loma Verde aquatic center Loma Verde Terra Nova Park norman park Salt creek Parkway Heritage Loma verde Rohr park Salt creek Monte valle PARKWAY AQUATIC CENTER rohr Soccer fields Loma Verde Aquatic Center Salt creek rec center na Salt creek Parkway Community Center	Veterans Recreation Center Parkway Otay Recreation Center Heritage Recreation Center Veterans Recreation Center Veterans Recreation Center Salt Creek Recreation Center Salt Creek Recreation Center Loma Verde Aquatic Center Loma Verde Park or Other Norman Park Senior Center Salt Creek Recreation Center Verde Park or Other Norman Park Senior Center Salt Creek Recreation Center Parkway Heritage Recreation Center Loma Verde Park or Other Salt Creek Recreation Center Montevalle Recreation Center Parkway Aquatic Center Park or Other Soccer Fields Loma Verde Aquatic Center Salt Creek Recreation Center NA Salt Creek Recreation Center	Rohr Park
522 523 524 525 526 527 528 529 530 531 532 533 534 535 536 537 538 539 540 541 542 543 544 545 546 547 548 549 550	Veteran's Parkway Otay Recreation Center Heritage rec center veterans rec Veterans Salt Creek Salt Creek Recreation Center Loma Verde aquatic center Loma Verde Terra Nova Park norman park Salt creek Parkway Heritage Loma verde Rohr park Salt creek Monte valle PARKWAY AQUATIC CENTER rohr Soccer fields Loma Verde Aquatic Center Salt creek rec center na Salt creek Parkway Community Center Veterans Loma Verde Aquatic Center	Veterans Recreation Center Parkway Otay Recreation Center Heritage Recreation Center Veterans Recreation Center Veterans Recreation Center Salt Creek Recreation Center Salt Creek Recreation Center Loma Verde Aquatic Center Loma Verde Park or Other Norman Park Senior Center Salt Creek Recreation Center Salt Creek Recreation Center Park or Other Norman Park Senior Center Salt Creek Recreation Center Parkway Heritage Recreation Center Loma Verde Park or Other Salt Creek Recreation Center Montevalle Recreation Center Parkway Aquatic Center Park or Other Soccer Fields Loma Verde Aquatic Center Salt Creek Recreation Center Veterans Recreation Center Veterans Recreation Center	Rohr Park
522 523 524 525 526 527 528 529 530 531 532 533 534 535 536 537 538 539 540 541 542 543 544 545 546 547 548 549 550	Veteran's Parkway Otay Recreation Center Heritage rec center veterans rec Veterans Salt Creek Salt Creek Recreation Center Loma Verde aquatic center Loma Verde Terra Nova Park norman park Salt creek Parkway Heritage Loma verde Rohr park Salt creek Monte valle PARKWAY AQUATIC CENTER rohr Soccer fields Loma Verde Aquatic Center Salt creek rec center na Salt creek Parkway Community Center	Veterans Recreation Center Parkway Otay Recreation Center Heritage Recreation Center Veterans Recreation Center Veterans Recreation Center Salt Creek Recreation Center Salt Creek Recreation Center Loma Verde Aquatic Center Loma Verde Park or Other Norman Park Senior Center Salt Creek Recreation Center Salt Creek Recreation Center Park or Other Norman Park Senior Center Salt Creek Recreation Center Parkway Heritage Recreation Center Loma Verde Park or Other Salt Creek Recreation Center Montevalle Recreation Center Parkway Aquatic Center Park or Other Soccer Fields Loma Verde Aquatic Center Salt Creek Recreation Center Veterans Recreation Center Veterans Recreation Center	Rohr Park
522 523 524 525 526 527 528 529 530 531 532 533 534 535 536 537 538 539 540 541 542 543 544 544 545 546 547 548 550 550	Veteran's Parkway Otay Recreation Center Heritage rec center veterans rec Veterans Salt Creek Salt Creek Recreation Center Loma Verde aquatic center Loma Verde Terra Nova Park norman park Salt creek Parkway Heritage Loma verde Rohr park Salt creek Monte valle PARKWAY AQUATIC CENTER rohr Soccer fields Loma Verde Aquatic Center Salt creek rec center na Salt creek Parkway Community Center Veterans Loma Verde Aquatic Center	Veterans Recreation Center Parkway Otay Recreation Center Heritage Recreation Center Veterans Recreation Center Veterans Recreation Center Salt Creek Recreation Center Salt Creek Recreation Center Loma Verde Aquatic Center Loma Verde Park or Other Norman Park Senior Center Salt Creek Recreation Center Salt Creek Recreation Center Park or Other Norman Park Senior Center Salt Creek Recreation Center Parkway Heritage Recreation Center Loma Verde Park or Other Salt Creek Recreation Center Montevalle Recreation Center Parkway Aquatic Center Park or Other Soccer Fields Loma Verde Aquatic Center Salt Creek Recreation Center Veterans Recreation Center Veterans Recreation Center	Rohr Park

552	Montevalle	Montevalle Recreation Center	
	loma vede acuatics		
	parkway	Loma Verde Aquatic Center Parkway	
			Other
	Safe place to take kids to play and I		Other
	Mountain Hawk	Park or Other	Mountain Hawk Park
	Are there any classes or activities y		
	Montevalle	Montevalle Recreation Center	
	Veterans	Veterans Recreation Center	
	Parkway	Parkway	
	Loma Verde Aquatic	Loma Verde Aquatic Center	
	montevalle	Montevalle Recreation Center	
	soccer fields	Soccer Fields	
565	salt creek	Salt Creek Recreation Center	
	loma verde	Loma Verde	
567	Loma Verde aquatic center	Loma Verde Aquatic Center	
568	Montevalle Recreation Center	Montevalle Recreation Center	
569	YMCA	Park or Other	Other
570	Loma Verde Aquatic Center	Loma Verde Aquatic Center	
	Parkway dance room	Parkway Community Center	
572	Loma Verde aquatic center	Loma Verde Aquatic Center	
	Salt Creek Communite park	Salt Creek Recreation Center	
	parkway	Parkway	
	Parkway Community Center	Parkway Community Center	
	Montevalle	Montevalle Recreation Center	
	Saltcreek	Salt Creek Recreation Center	
	San Miguel Park	Mt. San Miguel Park	
	Lima verde	Loma Verde	
	parkway aquatic center	Parkway Aquatic Center	
	Montevalle	Montevalle Recreation Center	
	Loma verde aquatic	Loma Verde Aquatic Center	
	paseo del rey	Park or Other	Paseo del Rey Park
363	inasen nei iev	IFAIR OF OUTE	IF ased uel Nev Fair
			, , ,
584	Loma Verde Aquatic Center	Loma Verde Aquatic Center	
584 585	Loma Verde Aquatic Center 2	Loma Verde Aquatic Center NA	
584 585 586	Loma Verde Aquatic Center 2 Memorial Bowl	Loma Verde Aquatic Center NA Memorial Bowl	,
584 585 586 587	Loma Verde Aquatic Center 2 Memorial Bowl Parkway Gym	Loma Verde Aquatic Center NA Memorial Bowl Parkway Gymnasium	,
584 585 586 587 588	Loma Verde Aquatic Center 2 Memorial Bowl Parkway Gym Parkway	Loma Verde Aquatic Center NA Memorial Bowl Parkway Gymnasium Parkway	
584 585 586 587 588 589	Loma Verde Aquatic Center 2 Memorial Bowl Parkway Gym Parkway Loma Verde	Loma Verde Aquatic Center NA Memorial Bowl Parkway Gymnasium Parkway Loma Verde	
584 585 586 587 588 589 590	Loma Verde Aquatic Center 2 Memorial Bowl Parkway Gym Parkway Loma Verde MONTEVALLE REC CTR	Loma Verde Aquatic Center NA Memorial Bowl Parkway Gymnasium Parkway Loma Verde Montevalle Recreation Center	
584 585 586 587 588 589 590 591	Loma Verde Aquatic Center 2 Memorial Bowl Parkway Gym Parkway Loma Verde MONTEVALLE REC CTR Parkway	Loma Verde Aquatic Center NA Memorial Bowl Parkway Gymnasium Parkway Loma Verde Montevalle Recreation Center Parkway	
584 585 586 587 588 589 590 591	Loma Verde Aquatic Center 2 Memorial Bowl Parkway Gym Parkway Loma Verde MONTEVALLE REC CTR Parkway parkway	Loma Verde Aquatic Center NA Memorial Bowl Parkway Gymnasium Parkway Loma Verde Montevalle Recreation Center Parkway Parkway	
584 585 586 587 588 589 590 591 592 593	Loma Verde Aquatic Center 2 Memorial Bowl Parkway Gym Parkway Loma Verde MONTEVALLE REC CTR Parkway parkway Lima verde	Loma Verde Aquatic Center NA Memorial Bowl Parkway Gymnasium Parkway Loma Verde Montevalle Recreation Center Parkway Parkway Loma Verde	
584 585 586 587 588 589 590 591 592 593 594	Loma Verde Aquatic Center 2 Memorial Bowl Parkway Gym Parkway Loma Verde MONTEVALLE REC CTR Parkway parkway Lima verde Montevalle Park	Loma Verde Aquatic Center NA Memorial Bowl Parkway Gymnasium Parkway Loma Verde Montevalle Recreation Center Parkway Parkway Loma Verde Montevalle Recreation Center	
584 585 586 587 588 589 590 591 592 593 594 595	Loma Verde Aquatic Center 2 Memorial Bowl Parkway Gym Parkway Loma Verde MONTEVALLE REC CTR Parkway parkway Lima verde Montevalle Park Soccer fields	Loma Verde Aquatic Center NA Memorial Bowl Parkway Gymnasium Parkway Loma Verde Montevalle Recreation Center Parkway Parkway Loma Verde Montevalle Recreation Center Soccer Fields	
584 585 586 587 588 589 590 591 592 593 594 595	Loma Verde Aquatic Center 2 Memorial Bowl Parkway Gym Parkway Loma Verde MONTEVALLE REC CTR Parkway parkway Lima verde Montevalle Park Soccer fields Mt. San Miguel Park	Loma Verde Aquatic Center NA Memorial Bowl Parkway Gymnasium Parkway Loma Verde Montevalle Recreation Center Parkway Parkway Loma Verde Montevalle Recreation Center Soccer Fields Mt. San Miguel Park	
584 585 586 587 588 589 590 591 592 593 594 595 596	Loma Verde Aquatic Center 2 Memorial Bowl Parkway Gym Parkway Loma Verde MONTEVALLE REC CTR Parkway parkway Lima verde Montevalle Park Soccer fields Mt. San Miguel Park Salt Creek Recreation Center	Loma Verde Aquatic Center NA Memorial Bowl Parkway Gymnasium Parkway Loma Verde Montevalle Recreation Center Parkway Parkway Loma Verde Montevalle Recreation Center Soccer Fields Mt. San Miguel Park Salt Creek Recreation Center	
584 585 586 587 588 589 590 591 592 593 594 595 596 597	Loma Verde Aquatic Center 2 Memorial Bowl Parkway Gym Parkway Loma Verde MONTEVALLE REC CTR Parkway parkway Lima verde Montevalle Park Soccer fields Mt. San Miguel Park Salt Creek Recreation Center Heritage	Loma Verde Aquatic Center NA Memorial Bowl Parkway Gymnasium Parkway Loma Verde Montevalle Recreation Center Parkway Parkway Loma Verde Montevalle Recreation Center Soccer Fields Mt. San Miguel Park Salt Creek Recreation Center Heritage Recreation Center	
584 585 586 587 588 589 590 591 592 593 594 595 596 597 598	Loma Verde Aquatic Center 2 Memorial Bowl Parkway Gym Parkway Loma Verde MONTEVALLE REC CTR Parkway parkway Lima verde Montevalle Park Soccer fields Mt. San Miguel Park Salt Creek Recreation Center Heritage Salt Creek	Loma Verde Aquatic Center NA Memorial Bowl Parkway Gymnasium Parkway Loma Verde Montevalle Recreation Center Parkway Parkway Loma Verde Montevalle Recreation Center Soccer Fields Mt. San Miguel Park Salt Creek Recreation Center Heritage Recreation Center Salt Creek Recreation Center	
584 585 586 587 588 589 590 591 592 593 594 595 596 597 598 599	Loma Verde Aquatic Center 2 Memorial Bowl Parkway Gym Parkway Loma Verde MONTEVALLE REC CTR Parkway parkway Lima verde Montevalle Park Soccer fields Mt. San Miguel Park Salt Creek Recreation Center Heritage Salt Creek Salt creek	Loma Verde Aquatic Center NA Memorial Bowl Parkway Gymnasium Parkway Loma Verde Montevalle Recreation Center Parkway Parkway Loma Verde Montevalle Recreation Center Soccer Fields Mt. San Miguel Park Salt Creek Recreation Center Heritage Recreation Center Salt Creek Recreation Center	
584 585 586 587 588 589 590 591 592 593 594 595 596 597 598 599 600 601	Loma Verde Aquatic Center 2 Memorial Bowl Parkway Gym Parkway Loma Verde MONTEVALLE REC CTR Parkway parkway Lima verde Montevalle Park Soccer fields Mt. San Miguel Park Salt Creek Recreation Center Heritage Salt Creek Salt creek Montevalle Rec Center	Loma Verde Aquatic Center NA Memorial Bowl Parkway Gymnasium Parkway Loma Verde Montevalle Recreation Center Parkway Parkway Loma Verde Montevalle Recreation Center Soccer Fields Mt. San Miguel Park Salt Creek Recreation Center Heritage Recreation Center Salt Creek Recreation Center Salt Creek Recreation Center Salt Creek Recreation Center	
584 585 586 587 588 589 590 591 592 593 594 595 596 597 598 599 600 601	Loma Verde Aquatic Center 2 Memorial Bowl Parkway Gym Parkway Loma Verde MONTEVALLE REC CTR Parkway parkway Lima verde Montevalle Park Soccer fields Mt. San Miguel Park Salt Creek Recreation Center Heritage Salt Creek Salt creek Montevalle Rec Center Soccer fields	Loma Verde Aquatic Center NA Memorial Bowl Parkway Gymnasium Parkway Loma Verde Montevalle Recreation Center Parkway Parkway Loma Verde Montevalle Recreation Center Soccer Fields Mt. San Miguel Park Salt Creek Recreation Center Heritage Recreation Center Salt Creek Recreation Center Salt Creek Recreation Center Salt Creek Recreation Center Salt Creek Recreation Center Soccer Fields	
584 585 586 587 588 589 590 591 592 593 594 595 596 597 598 599 600 601 602 603	Loma Verde Aquatic Center 2 Memorial Bowl Parkway Gym Parkway Loma Verde MONTEVALLE REC CTR Parkway parkway Lima verde Montevalle Park Soccer fields Mt. San Miguel Park Salt Creek Recreation Center Heritage Salt Creek Salt creek Montevalle Rec Center Soccer fields heritage	Loma Verde Aquatic Center NA Memorial Bowl Parkway Gymnasium Parkway Loma Verde Montevalle Recreation Center Parkway Parkway Loma Verde Montevalle Recreation Center Soccer Fields Mt. San Miguel Park Salt Creek Recreation Center Heritage Recreation Center Salt Creek Recreation Center Salt Creek Recreation Center Salt Creek Recreation Center Salt Creek Recreation Center Soccer Fields Heritage Recreation Center	
584 585 586 587 588 589 590 591 592 593 594 595 596 597 598 599 600 601 602 603	Loma Verde Aquatic Center 2 Memorial Bowl Parkway Gym Parkway Loma Verde MONTEVALLE REC CTR Parkway parkway Lima verde Montevalle Park Soccer fields Mt. San Miguel Park Salt Creek Recreation Center Heritage Salt Creek Salt creek Montevalle Rec Center Soccer fields heritage Norman Park	Loma Verde Aquatic Center NA Memorial Bowl Parkway Gymnasium Parkway Loma Verde Montevalle Recreation Center Parkway Parkway Loma Verde Montevalle Recreation Center Soccer Fields Mt. San Miguel Park Salt Creek Recreation Center Heritage Recreation Center Salt Creek Recreation Center Salt Creek Recreation Center Salt Creek Recreation Center Salt Creek Recreation Center Soccer Fields Heritage Recreation Center	
584 585 586 587 588 589 590 591 592 593 594 595 596 597 598 599 600 601 602 603 604 605	Loma Verde Aquatic Center 2 Memorial Bowl Parkway Gym Parkway Loma Verde MONTEVALLE REC CTR Parkway parkway Lima verde Montevalle Park Soccer fields Mt. San Miguel Park Salt Creek Recreation Center Heritage Salt Creek Salt creek Montevalle Rec Center Soccer fields heritage Norman Park Mt San Miguel	Loma Verde Aquatic Center NA Memorial Bowl Parkway Gymnasium Parkway Loma Verde Montevalle Recreation Center Parkway Parkway Loma Verde Montevalle Recreation Center Soccer Fields Mt. San Miguel Park Salt Creek Recreation Center Heritage Recreation Center Salt Creek Recreation Center Salt Creek Recreation Center Salt Creek Recreation Center Salt Creek Recreation Center Soccer Fields Heritage Recreation Center Montevalle Recreation Center Norman Park Senior Center Norman Park Senior Center	
584 585 586 587 588 589 590 591 592 593 594 595 596 597 598 599 600 601 602 603 604 605 606	Loma Verde Aquatic Center 2 Memorial Bowl Parkway Gym Parkway Loma Verde MONTEVALLE REC CTR Parkway parkway Lima verde Montevalle Park Soccer fields Mt. San Miguel Park Salt Creek Recreation Center Heritage Salt Creek Salt creek Montevalle Rec Center Soccer fields heritage Norman Park Mt San Miguel Loma Verde	Loma Verde Aquatic Center NA Memorial Bowl Parkway Gymnasium Parkway Loma Verde Montevalle Recreation Center Parkway Parkway Loma Verde Montevalle Recreation Center Soccer Fields Mt. San Miguel Park Salt Creek Recreation Center Heritage Recreation Center Salt Creek Recreation Center Salt Creek Recreation Center Salt Creek Recreation Center Salt Creek Recreation Center Soccer Fields Heritage Recreation Center Montevalle Recreation Center Montevalle Recreation Center Mortevalle Recreation Center Norman Park Senior Center Mt. San Miguel Park Loma Verde	
584 585 586 587 588 589 590 591 592 593 594 595 596 597 598 599 600 601 602 603 604 605 606	Loma Verde Aquatic Center 2 Memorial Bowl Parkway Gym Parkway Loma Verde MONTEVALLE REC CTR Parkway parkway Lima verde Montevalle Park Soccer fields Mt. San Miguel Park Salt Creek Recreation Center Heritage Salt Creek Salt creek Montevalle Rec Center Soccer fields heritage Norman Park Mt San Miguel Loma Verde Loma verde Loma verde pool	Loma Verde Aquatic Center NA Memorial Bowl Parkway Gymnasium Parkway Loma Verde Montevalle Recreation Center Parkway Parkway Loma Verde Montevalle Recreation Center Soccer Fields Mt. San Miguel Park Salt Creek Recreation Center Heritage Recreation Center Salt Creek Recreation Center Salt Creek Recreation Center Salt Creek Recreation Center Salt Creek Recreation Center Soccer Fields Heritage Recreation Center Montevalle Recreation Center Soccer Fields Heritage Recreation Center Norman Park Senior Center Mt. San Miguel Park Loma Verde Loma Verde Aquatic Center	
584 585 586 587 588 589 590 591 592 593 594 595 596 597 598 599 600 601 602 603 604 605 606 607 608	Loma Verde Aquatic Center 2 Memorial Bowl Parkway Gym Parkway Loma Verde MONTEVALLE REC CTR Parkway parkway Lima verde Montevalle Park Soccer fields Mt. San Miguel Park Salt Creek Recreation Center Heritage Salt Creek Salt creek Montevalle Rec Center Soccer fields heritage Norman Park Mt San Miguel Loma Verde Loma verde pool Parkway,Pool	Loma Verde Aquatic Center NA Memorial Bowl Parkway Gymnasium Parkway Loma Verde Montevalle Recreation Center Parkway Parkway Loma Verde Montevalle Recreation Center Soccer Fields Mt. San Miguel Park Salt Creek Recreation Center Heritage Recreation Center Salt Creek Recreation Center Salt Creek Recreation Center Salt Creek Recreation Center Soccer Fields Heritage Recreation Center Montevalle Recreation Center Soccer Fields Heritage Recreation Center Norman Park Senior Center Mt. San Miguel Park Loma Verde Loma Verde Aquatic Center	
584 585 586 587 588 589 590 591 592 593 594 595 596 597 598 599 600 601 602 603 604 605 606 607 608	Loma Verde Aquatic Center 2 Memorial Bowl Parkway Gym Parkway Loma Verde MONTEVALLE REC CTR Parkway parkway Lima verde Montevalle Park Soccer fields Mt. San Miguel Park Salt Creek Recreation Center Heritage Salt Creek Salt creek Montevalle Rec Center Soccer fields heritage Norman Park Mt San Miguel Loma Verde Loma verde Loma verde pool	Loma Verde Aquatic Center NA Memorial Bowl Parkway Gymnasium Parkway Loma Verde Montevalle Recreation Center Parkway Parkway Loma Verde Montevalle Recreation Center Soccer Fields Mt. San Miguel Park Salt Creek Recreation Center Heritage Recreation Center Salt Creek Recreation Center Salt Creek Recreation Center Salt Creek Recreation Center Salt Creek Recreation Center Montevalle Recreation Center Montevalle Recreation Center Montevalle Recreation Center Montevalle Recreation Center Morman Park Senior Center Norman Park Senior Center Mt. San Miguel Park Loma Verde Loma Verde Aquatic Center Parkway Aquatic Center	
584 585 586 587 588 589 590 591 592 593 594 595 596 597 598 599 600 601 602 603 604 605 606 607 608 609 610	Loma Verde Aquatic Center 2 Memorial Bowl Parkway Gym Parkway Loma Verde MONTEVALLE REC CTR Parkway parkway Lima verde Montevalle Park Soccer fields Mt. San Miguel Park Salt Creek Recreation Center Heritage Salt Creek Salt creek Montevalle Rec Center Soccer fields heritage Norman Park Mt San Miguel Loma Verde Loma verde pool Parkway,Pool Veterans Norman Center	Loma Verde Aquatic Center NA Memorial Bowl Parkway Gymnasium Parkway Loma Verde Montevalle Recreation Center Parkway Parkway Loma Verde Montevalle Recreation Center Soccer Fields Mt. San Miguel Park Salt Creek Recreation Center Heritage Recreation Center Salt Creek Recreation Center Salt Creek Recreation Center Salt Creek Recreation Center Soccer Fields Heritage Recreation Center Montevalle Recreation Center Soccer Fields Heritage Recreation Center Norman Park Senior Center Mt. San Miguel Park Loma Verde Loma Verde Aquatic Center	
584 585 586 587 588 589 590 591 592 593 594 595 596 597 598 599 600 601 602 603 604 605 606 607 608 609 610	Loma Verde Aquatic Center 2 Memorial Bowl Parkway Gym Parkway Loma Verde MONTEVALLE REC CTR Parkway parkway Lima verde Montevalle Park Soccer fields Mt. San Miguel Park Salt Creek Recreation Center Heritage Salt Creek Salt creek Montevalle Rec Center Soccer fields heritage Norman Park Mt San Miguel Loma Verde Loma verde pool Parkway,Pool Veterans	Loma Verde Aquatic Center NA Memorial Bowl Parkway Gymnasium Parkway Loma Verde Montevalle Recreation Center Parkway Parkway Loma Verde Montevalle Recreation Center Soccer Fields Mt. San Miguel Park Salt Creek Recreation Center Heritage Recreation Center Salt Creek Recreation Center Salt Creek Recreation Center Salt Creek Recreation Center Salt Creek Recreation Center Montevalle Recreation Center Montevalle Recreation Center Montevalle Recreation Center Montevalle Recreation Center Morman Park Senior Center Norman Park Senior Center Mt. San Miguel Park Loma Verde Loma Verde Aquatic Center Parkway Aquatic Center	
584 585 586 587 588 589 590 591 592 593 594 595 596 597 598 599 600 601 602 603 604 605 606 607 608 609 610 611	Loma Verde Aquatic Center 2 Memorial Bowl Parkway Gym Parkway Loma Verde MONTEVALLE REC CTR Parkway parkway Lima verde Montevalle Park Soccer fields Mt. San Miguel Park Salt Creek Recreation Center Heritage Salt Creek Salt creek Montevalle Rec Center Soccer fields heritage Norman Park Mt San Miguel Loma Verde Loma verde pool Parkway,Pool Veterans Norman Center	Loma Verde Aquatic Center NA Memorial Bowl Parkway Gymnasium Parkway Loma Verde Montevalle Recreation Center Parkway Loma Verde Montevalle Recreation Center Parkway Loma Verde Montevalle Recreation Center Soccer Fields Mt. San Miguel Park Salt Creek Recreation Center Heritage Recreation Center Salt Creek Recreation Center Salt Creek Recreation Center Salt Creek Recreation Center Soccer Fields Heritage Recreation Center Montevalle Recreation Center Norman Park Senior Center Norman Park Senior Center Mt. San Miguel Park Loma Verde Loma Verde Aquatic Center Parkway Aquatic Center Veterans Recreation Center Norman Park Senior Center Salt Creek Recreation Center	
584 585 586 587 588 589 590 591 592 593 594 595 596 597 598 599 600 601 602 603 604 605 606 607 608 609 610 611 612	Loma Verde Aquatic Center 2 Memorial Bowl Parkway Gym Parkway Loma Verde MONTEVALLE REC CTR Parkway parkway Lima verde Montevalle Park Soccer fields Mt. San Miguel Park Salt Creek Recreation Center Heritage Salt Creek Salt creek Montevalle Rec Center Soccer fields heritage Norman Park Mt San Miguel Loma Verde Loma verde pool Parkway,Pool Veterans Norman Center Salt Creek Recreation Center	Loma Verde Aquatic Center NA Memorial Bowl Parkway Gymnasium Parkway Loma Verde Montevalle Recreation Center Parkway Parkway Loma Verde Montevalle Recreation Center Soccer Fields Mt. San Miguel Park Salt Creek Recreation Center Heritage Recreation Center Salt Creek Recreation Center Salt Creek Recreation Center Salt Creek Recreation Center Montevalle Recreation Center Montevalle Recreation Center Montevalle Recreation Center Montevalle Recreation Center Morman Park Senior Center Norman Park Senior Center Mt. San Miguel Park Loma Verde Loma Verde Aquatic Center Parkway Aquatic Center Veterans Recreation Center Norman Park Senior Center Salt Creek Recreation Center	
584 585 586 587 588 589 590 591 592 593 594 595 596 597 598 599 600 601 602 603 604 605 606 607 608 609 610 611 612 613	Loma Verde Aquatic Center 2 Memorial Bowl Parkway Gym Parkway Loma Verde MONTEVALLE REC CTR Parkway parkway Lima verde Montevalle Park Soccer fields Mt. San Miguel Park Salt Creek Recreation Center Heritage Salt Creek Salt creek Montevalle Rec Center Soccer fields heritage Norman Park Mt San Miguel Loma Verde Loma verde pool Parkway,Pool Veterans Norman Center Salt Creek Recreation Center	Loma Verde Aquatic Center NA Memorial Bowl Parkway Gymnasium Parkway Loma Verde Montevalle Recreation Center Parkway Loma Verde Montevalle Recreation Center Parkway Loma Verde Montevalle Recreation Center Soccer Fields Mt. San Miguel Park Salt Creek Recreation Center Heritage Recreation Center Salt Creek Recreation Center Salt Creek Recreation Center Salt Creek Recreation Center Soccer Fields Heritage Recreation Center Montevalle Recreation Center Norman Park Senior Center Norman Park Senior Center Mt. San Miguel Park Loma Verde Loma Verde Aquatic Center Parkway Aquatic Center Veterans Recreation Center Norman Park Senior Center Salt Creek Recreation Center	

045	D-d	DI	
	Parkway Gymnasium	Parkway Gymnasium	
	salt creek	Salt Creek Recreation Center	
	Montevalle	Montevalle Recreation Center	
	Parkway Aquatic	Parkway Aquatic Center	
	Montevalle	Montevalle Recreation Center	
	salt creek	Salt Creek Recreation Center	
	Montevalle	Montevalle Recreation Center	
	Norman	Norman Park Senior Center	
623	Parkway Community Center	Parkway Community Center	
624	Parks	Park or Other	Parks
625	Montevalle	Montevalle Recreation Center	
626	Loma Verde	Loma Verde	
	Parkway	Parkway	
	Salt Creek	Salt Creek Recreation Center	
	Parkway	Parkway	
	Salt creek	Salt Creek Recreation Center	
	Parkway aquatic	Parkway Aquatic Center	
	Parkway Aquatic center	Parkway Aquatic Center	
		Montevalle Recreation Center	
	Montevalle		
	Montevalle	Montevalle Recreation Center	
	Heritage	Heritage Recreation Center	
	Baseball/Soccer Fields	Soccer Fields	
	Baseball/Soccer Fields	Park or Other	Other
	Montevalle Recreation Center	Montevalle Recreation Center	
638	Rohr	Park or Other	Rohr Park
	Heritage	Heritage Recreation Center	
640	Montevalle	Montevalle Recreation Center	
641	heirtage	Heritage Recreation Center	
642	Montevilla	Montevalle Recreation Center	
	Monte Valle	Montevalle Recreation Center	
	swimming	Park or Other	Swimming/Aquatic Facilities
			3 1 1 1 1 1 1 1
1 040	parkway	IParkwav	
	parkway heritage	Parkway Heritage Recreation Center	
646	heritage	Heritage Recreation Center	
646 647	heritage Montevalle	Heritage Recreation Center Montevalle Recreation Center	
646 647 648	heritage Montevalle Loma Verde Aquatic Center	Heritage Recreation Center Montevalle Recreation Center Loma Verde Aquatic Center	
646 647 648 649	heritage Montevalle Loma Verde Aquatic Center Park by veterans school	Heritage Recreation Center Montevalle Recreation Center Loma Verde Aquatic Center Veterans Recreation Center	
646 647 648 649 650	heritage Montevalle Loma Verde Aquatic Center Park by veterans school Mt San Miguel park	Heritage Recreation Center Montevalle Recreation Center Loma Verde Aquatic Center Veterans Recreation Center Mt. San Miguel Park	
646 647 648 649 650 651	heritage Montevalle Loma Verde Aquatic Center Park by veterans school Mt San Miguel park parkway rec	Heritage Recreation Center Montevalle Recreation Center Loma Verde Aquatic Center Veterans Recreation Center Mt. San Miguel Park Parkway Community Center	
646 647 648 649 650 651 652	heritage Montevalle Loma Verde Aquatic Center Park by veterans school Mt San Miguel park parkway rec Montevalle	Heritage Recreation Center Montevalle Recreation Center Loma Verde Aquatic Center Veterans Recreation Center Mt. San Miguel Park Parkway Community Center Montevalle Recreation Center	
646 647 648 649 650 651 652 653	heritage Montevalle Loma Verde Aquatic Center Park by veterans school Mt San Miguel park parkway rec Montevalle Salt Creek Recreation Center	Heritage Recreation Center Montevalle Recreation Center Loma Verde Aquatic Center Veterans Recreation Center Mt. San Miguel Park Parkway Community Center Montevalle Recreation Center Salt Creek Recreation Center	
646 647 648 649 650 651 652 653	heritage Montevalle Loma Verde Aquatic Center Park by veterans school Mt San Miguel park parkway rec Montevalle Salt Creek Recreation Center Parkway	Heritage Recreation Center Montevalle Recreation Center Loma Verde Aquatic Center Veterans Recreation Center Mt. San Miguel Park Parkway Community Center Montevalle Recreation Center Salt Creek Recreation Center Parkway	
646 647 648 649 650 651 652 653 654	heritage Montevalle Loma Verde Aquatic Center Park by veterans school Mt San Miguel park parkway rec Montevalle Salt Creek Recreation Center Parkway otay	Heritage Recreation Center Montevalle Recreation Center Loma Verde Aquatic Center Veterans Recreation Center Mt. San Miguel Park Parkway Community Center Montevalle Recreation Center Salt Creek Recreation Center Parkway Otay Recreation Center	
646 647 648 649 650 651 652 653 654 655 656	heritage Montevalle Loma Verde Aquatic Center Park by veterans school Mt San Miguel park parkway rec Montevalle Salt Creek Recreation Center Parkway otay parkway pool	Heritage Recreation Center Montevalle Recreation Center Loma Verde Aquatic Center Veterans Recreation Center Mt. San Miguel Park Parkway Community Center Montevalle Recreation Center Salt Creek Recreation Center Parkway Otay Recreation Center Parkway Aquatic Center	
646 647 648 649 650 651 652 653 654 655 656	heritage Montevalle Loma Verde Aquatic Center Park by veterans school Mt San Miguel park parkway rec Montevalle Salt Creek Recreation Center Parkway otay parkway pool Norman Park	Heritage Recreation Center Montevalle Recreation Center Loma Verde Aquatic Center Veterans Recreation Center Mt. San Miguel Park Parkway Community Center Montevalle Recreation Center Salt Creek Recreation Center Parkway Otay Recreation Center Parkway Aquatic Center Norman Park Senior Center	
646 647 648 649 650 651 652 653 654 655 656 657	heritage Montevalle Loma Verde Aquatic Center Park by veterans school Mt San Miguel park parkway rec Montevalle Salt Creek Recreation Center Parkway otay parkway pool Norman Park Chula Vista Woman's Club	Heritage Recreation Center Montevalle Recreation Center Loma Verde Aquatic Center Veterans Recreation Center Mt. San Miguel Park Parkway Community Center Montevalle Recreation Center Salt Creek Recreation Center Parkway Otay Recreation Center Parkway Aquatic Center Norman Park Senior Center Chula Vista Women's Club	
646 647 648 649 650 651 652 653 654 655 656 657 658	heritage Montevalle Loma Verde Aquatic Center Park by veterans school Mt San Miguel park parkway rec Montevalle Salt Creek Recreation Center Parkway otay parkway pool Norman Park Chula Vista Woman's Club Parkway aquatics	Heritage Recreation Center Montevalle Recreation Center Loma Verde Aquatic Center Veterans Recreation Center Mt. San Miguel Park Parkway Community Center Montevalle Recreation Center Salt Creek Recreation Center Parkway Otay Recreation Center Parkway Aquatic Center Norman Park Senior Center Chula Vista Women's Club Parkway Aquatic Center	
646 647 648 649 650 651 652 653 654 655 656 657 658 659	heritage Montevalle Loma Verde Aquatic Center Park by veterans school Mt San Miguel park parkway rec Montevalle Salt Creek Recreation Center Parkway otay parkway pool Norman Park Chula Vista Woman's Club Parkway	Heritage Recreation Center Montevalle Recreation Center Loma Verde Aquatic Center Veterans Recreation Center Mt. San Miguel Park Parkway Community Center Montevalle Recreation Center Salt Creek Recreation Center Parkway Otay Recreation Center Parkway Aquatic Center Norman Park Senior Center Chula Vista Women's Club Parkway Parkway	
646 647 648 649 650 651 652 653 654 655 656 657 658 659 660	heritage Montevalle Loma Verde Aquatic Center Park by veterans school Mt San Miguel park parkway rec Montevalle Salt Creek Recreation Center Parkway otay parkway pool Norman Park Chula Vista Woman's Club Parkway aquatics parkway salt creek	Heritage Recreation Center Montevalle Recreation Center Loma Verde Aquatic Center Veterans Recreation Center Mt. San Miguel Park Parkway Community Center Montevalle Recreation Center Salt Creek Recreation Center Parkway Otay Recreation Center Parkway Aquatic Center Norman Park Senior Center Chula Vista Women's Club Parkway Aquatic Center Parkway Salt Creek Recreation Center	
646 647 648 649 650 651 652 653 654 655 656 657 658 659 660	heritage Montevalle Loma Verde Aquatic Center Park by veterans school Mt San Miguel park parkway rec Montevalle Salt Creek Recreation Center Parkway otay parkway pool Norman Park Chula Vista Woman's Club Parkway salt creek Otay	Heritage Recreation Center Montevalle Recreation Center Loma Verde Aquatic Center Veterans Recreation Center Mt. San Miguel Park Parkway Community Center Montevalle Recreation Center Salt Creek Recreation Center Parkway Otay Recreation Center Parkway Aquatic Center Norman Park Senior Center Chula Vista Women's Club Parkway Aquatic Center Parkway Salt Creek Recreation Center Otay Recreation Center	
646 647 648 649 650 651 652 653 654 655 656 657 658 659 660	heritage Montevalle Loma Verde Aquatic Center Park by veterans school Mt San Miguel park parkway rec Montevalle Salt Creek Recreation Center Parkway otay parkway pool Norman Park Chula Vista Woman's Club Parkway aquatics parkway salt creek	Heritage Recreation Center Montevalle Recreation Center Loma Verde Aquatic Center Veterans Recreation Center Mt. San Miguel Park Parkway Community Center Montevalle Recreation Center Salt Creek Recreation Center Parkway Otay Recreation Center Parkway Aquatic Center Norman Park Senior Center Chula Vista Women's Club Parkway Aquatic Center Parkway Salt Creek Recreation Center	
646 647 648 649 650 651 652 653 654 655 656 657 658 659 660 661 662	heritage Montevalle Loma Verde Aquatic Center Park by veterans school Mt San Miguel park parkway rec Montevalle Salt Creek Recreation Center Parkway otay parkway pool Norman Park Chula Vista Woman's Club Parkway salt creek Otay	Heritage Recreation Center Montevalle Recreation Center Loma Verde Aquatic Center Veterans Recreation Center Mt. San Miguel Park Parkway Community Center Montevalle Recreation Center Salt Creek Recreation Center Parkway Otay Recreation Center Parkway Aquatic Center Norman Park Senior Center Chula Vista Women's Club Parkway Aquatic Center Parkway Salt Creek Recreation Center Otay Recreation Center	
646 647 648 649 650 651 652 653 654 655 656 657 658 660 661 662 663	heritage Montevalle Loma Verde Aquatic Center Park by veterans school Mt San Miguel park parkway rec Montevalle Salt Creek Recreation Center Parkway otay parkway pool Norman Park Chula Vista Woman's Club Parkway aquatics parkway salt creek Otay Parkway aquatica	Heritage Recreation Center Montevalle Recreation Center Loma Verde Aquatic Center Veterans Recreation Center Mt. San Miguel Park Parkway Community Center Montevalle Recreation Center Salt Creek Recreation Center Parkway Otay Recreation Center Parkway Aquatic Center Norman Park Senior Center Chula Vista Women's Club Parkway Aquatic Center Parkway Salt Creek Recreation Center Otay Recreation Center	
646 647 648 649 650 651 652 653 654 655 656 657 658 660 661 662 663 664	heritage Montevalle Loma Verde Aquatic Center Park by veterans school Mt San Miguel park parkway rec Montevalle Salt Creek Recreation Center Parkway otay parkway pool Norman Park Chula Vista Woman's Club Parkway aquatics parkway salt creek Otay Parkway aquatica Parkway Gymnasium	Heritage Recreation Center Montevalle Recreation Center Loma Verde Aquatic Center Veterans Recreation Center Mt. San Miguel Park Parkway Community Center Montevalle Recreation Center Salt Creek Recreation Center Parkway Otay Recreation Center Parkway Aquatic Center Norman Park Senior Center Chula Vista Women's Club Parkway Aquatic Center Parkway Salt Creek Recreation Center Otay Recreation Center Otay Recreation Center Parkway Parkway Aquatic Center Otay Recreation Center Parkway Aquatic Center Parkway Aquatic Center	
646 647 648 649 650 651 652 653 654 655 656 657 668 661 662 663 664 665	heritage Montevalle Loma Verde Aquatic Center Park by veterans school Mt San Miguel park parkway rec Montevalle Salt Creek Recreation Center Parkway otay parkway pool Norman Park Chula Vista Woman's Club Parkway aquatics parkway salt creek Otay Parkway aquatica Parkway Gymnasium Loma Verde Aquatic Center	Heritage Recreation Center Montevalle Recreation Center Loma Verde Aquatic Center Veterans Recreation Center Mt. San Miguel Park Parkway Community Center Montevalle Recreation Center Salt Creek Recreation Center Parkway Otay Recreation Center Parkway Aquatic Center Norman Park Senior Center Chula Vista Women's Club Parkway Aquatic Center Parkway Salt Creek Recreation Center Parkway Aquatic Center Parkway Aquatic Center Parkway Gymnasium Loma Verde Aquatic Center Otay Recreation Center	
646 647 648 649 650 651 652 653 654 655 656 657 658 660 661 662 663 664 665 666	heritage Montevalle Loma Verde Aquatic Center Park by veterans school Mt San Miguel park parkway rec Montevalle Salt Creek Recreation Center Parkway otay parkway pool Norman Park Chula Vista Woman's Club Parkway aquatics parkway salt creek Otay Parkway aquatica Parkway Gymnasium Loma Verde Aquatic Center Otay parkway	Heritage Recreation Center Montevalle Recreation Center Loma Verde Aquatic Center Veterans Recreation Center Mt. San Miguel Park Parkway Community Center Montevalle Recreation Center Salt Creek Recreation Center Parkway Otay Recreation Center Parkway Aquatic Center Norman Park Senior Center Chula Vista Women's Club Parkway Aquatic Center Parkway Salt Creek Recreation Center Otay Recreation Center Parkway Salt Creek Recreation Center Parkway Aquatic Center Parkway Aquatic Center Parkway Aquatic Center Parkway Aquatic Center Parkway Gymnasium Loma Verde Aquatic Center	Other
646 647 648 649 650 651 652 653 654 655 656 657 668 661 662 663 664 665 666 667	heritage Montevalle Loma Verde Aquatic Center Park by veterans school Mt San Miguel park parkway rec Montevalle Salt Creek Recreation Center Parkway otay parkway pool Norman Park Chula Vista Woman's Club Parkway aquatics parkway salt creek Otay Parkway aquatica Parkway Gymnasium Loma Verde Aquatic Center Otay parkway Gimnasium	Heritage Recreation Center Montevalle Recreation Center Loma Verde Aquatic Center Veterans Recreation Center Mt. San Miguel Park Parkway Community Center Montevalle Recreation Center Salt Creek Recreation Center Parkway Otay Recreation Center Parkway Aquatic Center Norman Park Senior Center Chula Vista Women's Club Parkway Aquatic Center Parkway Salt Creek Recreation Center Otay Recreation Center Parkway Salt Creek Recreation Center Parkway Loma Verde Aquatic Center Parkway Gymnasium Loma Verde Aquatic Center Otay Recreation Center Parkway Park or Other	Other
646 647 648 649 650 651 652 653 654 655 656 657 658 660 661 662 663 664 665 666 667	heritage Montevalle Loma Verde Aquatic Center Park by veterans school Mt San Miguel park parkway rec Montevalle Salt Creek Recreation Center Parkway otay parkway pool Norman Park Chula Vista Woman's Club Parkway aquatics parkway salt creek Otay Parkway aquatica Parkway Gymnasium Loma Verde Aquatic Center Otay parkway Gimnasium Parkway Aquatic Center	Heritage Recreation Center Montevalle Recreation Center Loma Verde Aquatic Center Veterans Recreation Center Mt. San Miguel Park Parkway Community Center Montevalle Recreation Center Salt Creek Recreation Center Parkway Otay Recreation Center Parkway Aquatic Center Norman Park Senior Center Chula Vista Women's Club Parkway Aquatic Center Parkway Salt Creek Recreation Center Otay Recreation Center Parkway Salt Creek Recreation Center Parkway Salt Creek Recreation Center Otay Recreation Center Parkway Aquatic Center Parkway Aquatic Center Parkway Gymnasium Loma Verde Aquatic Center Otay Recreation Center Parkway Park or Other Parkway Aquatic Center	Other
646 647 648 649 650 651 652 653 654 655 656 657 668 661 662 663 664 665 666 667 668	heritage Montevalle Loma Verde Aquatic Center Park by veterans school Mt San Miguel park parkway rec Montevalle Salt Creek Recreation Center Parkway otay parkway pool Norman Park Chula Vista Woman's Club Parkway aquatics parkway salt creek Otay Parkway aquatica Parkway Gymnasium Loma Verde Aquatic Center Otay parkway Gimnasium Parkway Aquatic Center Loma Verde	Heritage Recreation Center Montevalle Recreation Center Loma Verde Aquatic Center Veterans Recreation Center Mt. San Miguel Park Parkway Community Center Montevalle Recreation Center Salt Creek Recreation Center Parkway Otay Recreation Center Parkway Aquatic Center Norman Park Senior Center Chula Vista Women's Club Parkway Aquatic Center Parkway Salt Creek Recreation Center Parkway Salt Creek Recreation Center Parkway Salt Creek Recreation Center Parkway Aquatic Center Parkway Aquatic Center Parkway Aquatic Center Parkway Gymnasium Loma Verde Aquatic Center Parkway Park or Other Parkway Aquatic Center Parkway Aquatic Center	Other
646 647 648 649 650 651 652 653 654 655 656 657 668 661 662 663 664 665 666 667 668	heritage Montevalle Loma Verde Aquatic Center Park by veterans school Mt San Miguel park parkway rec Montevalle Salt Creek Recreation Center Parkway otay parkway pool Norman Park Chula Vista Woman's Club Parkway aquatics parkway salt creek Otay Parkway aquatica Parkway Gymnasium Loma Verde Aquatic Center Otay parkway Gimnasium Parkway Aquatic Center Loma Verde Salt creek	Heritage Recreation Center Montevalle Recreation Center Loma Verde Aquatic Center Veterans Recreation Center Mt. San Miguel Park Parkway Community Center Montevalle Recreation Center Salt Creek Recreation Center Parkway Otay Recreation Center Parkway Aquatic Center Norman Park Senior Center Chula Vista Women's Club Parkway Aquatic Center Parkway Salt Creek Recreation Center Otay Recreation Center Parkway Salt Creek Recreation Center Otay Recreation Center Parkway Aquatic Center Parkway Aquatic Center Parkway Aquatic Center Parkway Gymnasium Loma Verde Aquatic Center Otay Recreation Center Parkway Park or Other Parkway Aquatic Center Loma Verde Salt Creek Recreation Center	Other
646 647 648 649 650 651 652 653 654 655 656 657 668 661 662 663 664 665 666 667 668 669 670 671	heritage Montevalle Loma Verde Aquatic Center Park by veterans school Mt San Miguel park parkway rec Montevalle Salt Creek Recreation Center Parkway otay parkway pool Norman Park Chula Vista Woman's Club Parkway aquatics parkway salt creek Otay Parkway aquatica Parkway Gymnasium Loma Verde Aquatic Center Otay parkway Gimnasium Parkway Aquatic Center Loma Verde Salt creek Montevalle	Heritage Recreation Center Montevalle Recreation Center Loma Verde Aquatic Center Veterans Recreation Center Mt. San Miguel Park Parkway Community Center Montevalle Recreation Center Salt Creek Recreation Center Parkway Otay Recreation Center Parkway Aquatic Center Norman Park Senior Center Chula Vista Women's Club Parkway Aquatic Center Parkway Salt Creek Recreation Center Parkway Salt Creek Recreation Center Parkway Aquatic Center Parkway Aquatic Center Parkway Aquatic Center Parkway Aquatic Center Parkway Gymnasium Loma Verde Aquatic Center Otay Recreation Center Parkway Park or Other Parkway Aquatic Center Loma Verde Salt Creek Recreation Center	
646 647 648 649 650 651 652 653 654 655 656 657 658 660 661 662 663 664 665 666 667 668 669 670 671	heritage Montevalle Loma Verde Aquatic Center Park by veterans school Mt San Miguel park parkway rec Montevalle Salt Creek Recreation Center Parkway otay parkway pool Norman Park Chula Vista Woman's Club Parkway aquatics parkway salt creek Otay Parkway aquatica Parkway Gymnasium Loma Verde Aquatic Center Otay parkway Gimnasium Parkway Aquatic Center Loma Verde Salt creek Montevalle Recreation Swimming	Heritage Recreation Center Montevalle Recreation Center Loma Verde Aquatic Center Veterans Recreation Center Mt. San Miguel Park Parkway Community Center Montevalle Recreation Center Salt Creek Recreation Center Parkway Otay Recreation Center Parkway Aquatic Center Norman Park Senior Center Chula Vista Women's Club Parkway Aquatic Center Parkway Salt Creek Recreation Center Parkway Salt Creek Recreation Center Parkway Salt Creek Recreation Center Otay Recreation Center Parkway Aquatic Center Parkway Aquatic Center Parkway Gymnasium Loma Verde Aquatic Center Otay Recreation Center Parkway Park or Other Parkway Aquatic Center Loma Verde Salt Creek Recreation Center Montevalle Recreation Center	Other Swimming/Aquatic Facilities
646 647 648 649 650 651 652 653 654 655 656 657 658 660 661 662 663 664 665 666 667 668 669 670 671 672	heritage Montevalle Loma Verde Aquatic Center Park by veterans school Mt San Miguel park parkway rec Montevalle Salt Creek Recreation Center Parkway otay parkway pool Norman Park Chula Vista Woman's Club Parkway aquatics parkway salt creek Otay Parkway aquatica Parkway Gymnasium Loma Verde Aquatic Center Otay parkway Gimnasium Parkway Aquatic Center Loma Verde Salt creek Montevalle	Heritage Recreation Center Montevalle Recreation Center Loma Verde Aquatic Center Veterans Recreation Center Mt. San Miguel Park Parkway Community Center Montevalle Recreation Center Salt Creek Recreation Center Parkway Otay Recreation Center Parkway Aquatic Center Norman Park Senior Center Chula Vista Women's Club Parkway Aquatic Center Parkway Salt Creek Recreation Center Parkway Salt Creek Recreation Center Parkway Aquatic Center Parkway Aquatic Center Parkway Aquatic Center Parkway Aquatic Center Parkway Gymnasium Loma Verde Aquatic Center Otay Recreation Center Parkway Park or Other Parkway Aquatic Center Loma Verde Salt Creek Recreation Center	

676	park way	Parkway	
	Veterans	Veterans Recreation Center	
	Parkway	Parkway	
	Veterens	Veterans Recreation Center	
	Mt. San Miguel	Mt. San Miguel Park	N
	Veteran's Park	Park or Other	Veterans Park
	Salt Creek Recreation Center	Salt Creek Recreation Center	
	Parkway	Parkway	
	Loma verde aquatic center	Loma Verde Aquatic Center	
	Mt. San Miguel	Mt. San Miguel Park	
	Salt Creek Recreation Center	Salt Creek Recreation Center	
687	park	Park or Other	Parks
688	Parkway	Parkway	
688			
689	Loma Verde	Loma Verde	
690	parkway aquatic ctr	Parkway Aquatic Center	
	Montevalle Recreation Center	Montevalle Recreation Center	
692	Loma Verde Aquatics	Loma Verde Aquatic Center	
	Montevalle	Montevalle Recreation Center	
	montevalle	Montevalle Recreation Center	
	climbing Mt. Miguel. Let thjose pesk		
	After care program	Park or Other	Other
	otay	Otay Recreation Center	0.1101
	Montevalle	Montevalle Recreation Center	
	Salt Creek	Salt Creek Recreation Center	
	San Miguel Park	Mt. San Miguel Park	
	Montevalle	Montevalle Recreation Center	
	Loma Pool		
		Loma Verde Aquatic Center	
	Veterans	Veterans Recreation Center	
	Montevalle	Montevalle Recreation Center	
	Otay Rec center	Otay Recreation Center	
	Soccer Fields	Soccer Fields	
	Montevalle	Montevalle Recreation Center	
	Veteran	Veterans Recreation Center	
	Parkway	Parkway	
	Parkway	Parkway	
	Loma Verde	Loma Verde	
712	Loma Verde Montevalle	Loma Verde Montevalle Recreation Center	
712 713	Loma Verde Montevalle Loma Verde	Loma Verde Montevalle Recreation Center Loma Verde	
712 713 714	Loma Verde Montevalle Loma Verde Montevalle	Loma Verde Montevalle Recreation Center Loma Verde Montevalle Recreation Center	
712 713 714 715	Loma Verde Montevalle Loma Verde Montevalle SALT CREEK	Loma Verde Montevalle Recreation Center Loma Verde Montevalle Recreation Center Salt Creek Recreation Center	
712 713 714 715 716	Loma Verde Montevalle Loma Verde Montevalle SALT CREEK Heritage	Loma Verde Montevalle Recreation Center Loma Verde Montevalle Recreation Center Salt Creek Recreation Center Heritage Recreation Center	
712 713 714 715 716 717	Loma Verde Montevalle Loma Verde Montevalle SALT CREEK Heritage Montevalle	Loma Verde Montevalle Recreation Center Loma Verde Montevalle Recreation Center Salt Creek Recreation Center Heritage Recreation Center Montevalle Recreation Center	
712 713 714 715 716 717 718	Loma Verde Montevalle Loma Verde Montevalle SALT CREEK Heritage Montevalle Norman Park Senior Center	Loma Verde Montevalle Recreation Center Loma Verde Montevalle Recreation Center Salt Creek Recreation Center Heritage Recreation Center Montevalle Recreation Center Norman Park Senior Center	
712 713 714 715 716 717 718 719	Loma Verde Montevalle Loma Verde Montevalle SALT CREEK Heritage Montevalle Norman Park Senior Center Youth sports	Loma Verde Montevalle Recreation Center Loma Verde Montevalle Recreation Center Salt Creek Recreation Center Heritage Recreation Center Montevalle Recreation Center Norman Park Senior Center Park or Other	Other
712 713 714 715 716 717 718 719	Loma Verde Montevalle Loma Verde Montevalle SALT CREEK Heritage Montevalle Norman Park Senior Center Youth sports Veterans	Loma Verde Montevalle Recreation Center Loma Verde Montevalle Recreation Center Salt Creek Recreation Center Heritage Recreation Center Montevalle Recreation Center Norman Park Senior Center	Other
712 713 714 715 716 717 718 719 720 721	Loma Verde Montevalle Loma Verde Montevalle SALT CREEK Heritage Montevalle Norman Park Senior Center Youth sports Veterans Mount San Miguel softball fields	Loma Verde Montevalle Recreation Center Loma Verde Montevalle Recreation Center Salt Creek Recreation Center Heritage Recreation Center Montevalle Recreation Center Norman Park Senior Center Park or Other	Other
712 713 714 715 716 717 718 719 720 721	Loma Verde Montevalle Loma Verde Montevalle SALT CREEK Heritage Montevalle Norman Park Senior Center Youth sports Veterans Mount San Miguel softball fields Salt Creek	Loma Verde Montevalle Recreation Center Loma Verde Montevalle Recreation Center Salt Creek Recreation Center Heritage Recreation Center Montevalle Recreation Center Norman Park Senior Center Park or Other Veterans Recreation Center	Other
712 713 714 715 716 717 718 719 720 721 722 723	Loma Verde Montevalle Loma Verde Montevalle SALT CREEK Heritage Montevalle Norman Park Senior Center Youth sports Veterans Mount San Miguel softball fields Salt Creek Mt San miguel	Loma Verde Montevalle Recreation Center Loma Verde Montevalle Recreation Center Salt Creek Recreation Center Heritage Recreation Center Montevalle Recreation Center Montevalle Recreation Center Norman Park Senior Center Park or Other Veterans Recreation Center Mt. San Miguel Park	Other
712 713 714 715 716 717 718 719 720 721 722 723	Loma Verde Montevalle Loma Verde Montevalle SALT CREEK Heritage Montevalle Norman Park Senior Center Youth sports Veterans Mount San Miguel softball fields Salt Creek	Loma Verde Montevalle Recreation Center Loma Verde Montevalle Recreation Center Salt Creek Recreation Center Heritage Recreation Center Montevalle Recreation Center Montevalle Recreation Center Norman Park Senior Center Park or Other Veterans Recreation Center Mt. San Miguel Park Salt Creek Recreation Center	Other
712 713 714 715 716 717 718 719 720 721 722 723 724 725	Loma Verde Montevalle Loma Verde Montevalle SALT CREEK Heritage Montevalle Norman Park Senior Center Youth sports Veterans Mount San Miguel softball fields Salt Creek Mt San miguel Parkway Community Center Parkway	Loma Verde Montevalle Recreation Center Loma Verde Montevalle Recreation Center Salt Creek Recreation Center Heritage Recreation Center Montevalle Recreation Center Montevalle Recreation Center Norman Park Senior Center Park or Other Veterans Recreation Center Mt. San Miguel Park Salt Creek Recreation Center Mt. San Miguel Park	Other
712 713 714 715 716 717 718 719 720 721 722 723 724 725	Loma Verde Montevalle Loma Verde Montevalle SALT CREEK Heritage Montevalle Norman Park Senior Center Youth sports Veterans Mount San Miguel softball fields Salt Creek Mt San miguel Parkway Community Center	Loma Verde Montevalle Recreation Center Loma Verde Montevalle Recreation Center Salt Creek Recreation Center Heritage Recreation Center Montevalle Recreation Center Montevalle Recreation Center Norman Park Senior Center Park or Other Veterans Recreation Center Mt. San Miguel Park Salt Creek Recreation Center Mt. San Miguel Park Parkway Community Center	Other Swimming/Aquatic Facilities
712 713 714 715 716 717 718 719 720 721 722 723 724 725 726	Loma Verde Montevalle Loma Verde Montevalle SALT CREEK Heritage Montevalle Norman Park Senior Center Youth sports Veterans Mount San Miguel softball fields Salt Creek Mt San miguel Parkway Community Center Parkway Swimming Pools Heritage,	Loma Verde Montevalle Recreation Center Loma Verde Montevalle Recreation Center Salt Creek Recreation Center Heritage Recreation Center Montevalle Recreation Center Montevalle Recreation Center Norman Park Senior Center Park or Other Veterans Recreation Center Mt. San Miguel Park Salt Creek Recreation Center Mt. San Miguel Park Parkway Community Center Parkway	
712 713 714 715 716 717 718 719 720 721 722 723 724 725 726	Loma Verde Montevalle Loma Verde Montevalle SALT CREEK Heritage Montevalle Norman Park Senior Center Youth sports Veterans Mount San Miguel softball fields Salt Creek Mt San miguel Parkway Community Center Parkway Swimming Pools Heritage,	Loma Verde Montevalle Recreation Center Loma Verde Montevalle Recreation Center Salt Creek Recreation Center Heritage Recreation Center Montevalle Recreation Center Montevalle Recreation Center Norman Park Senior Center Park or Other Veterans Recreation Center Mt. San Miguel Park Salt Creek Recreation Center Mt. San Miguel Park Parkway Community Center Parkway Park or Other	
712 713 714 715 716 717 718 719 720 721 722 723 724 725 726 727	Loma Verde Montevalle Loma Verde Montevalle SALT CREEK Heritage Montevalle Norman Park Senior Center Youth sports Veterans Mount San Miguel softball fields Salt Creek Mt San miguel Parkway Community Center Parkway Swimming Pools	Loma Verde Montevalle Recreation Center Loma Verde Montevalle Recreation Center Salt Creek Recreation Center Heritage Recreation Center Montevalle Recreation Center Montevalle Recreation Center Norman Park Senior Center Park or Other Veterans Recreation Center Mt. San Miguel Park Salt Creek Recreation Center Mt. San Miguel Park Parkway Community Center Parkway Park or Other Heritage Recreation Center	
712 713 714 715 716 717 718 719 720 721 722 723 724 725 726 727 728	Loma Verde Montevalle Loma Verde Montevalle SALT CREEK Heritage Montevalle Norman Park Senior Center Youth sports Veterans Mount San Miguel softball fields Salt Creek Mt San miguel Parkway Community Center Parkway Swimming Pools Heritage, Salt Creek Recreation Center montevalle	Loma Verde Montevalle Recreation Center Loma Verde Montevalle Recreation Center Salt Creek Recreation Center Heritage Recreation Center Montevalle Recreation Center Montevalle Recreation Center Park or Other Veterans Recreation Center Mt. San Miguel Park Salt Creek Recreation Center Mt. San Miguel Park Parkway Community Center Parkway Park or Other Heritage Recreation Center Salt Creek Recreation Center Salt Creek Recreation Center	
712 713 714 715 716 717 718 719 720 721 722 723 724 725 726 727 728 729	Loma Verde Montevalle Loma Verde Montevalle SALT CREEK Heritage Montevalle Norman Park Senior Center Youth sports Veterans Mount San Miguel softball fields Salt Creek Mt San miguel Parkway Community Center Parkway Swimming Pools Heritage, Salt Creek Recreation Center montevalle Salt Creek	Loma Verde Montevalle Recreation Center Loma Verde Montevalle Recreation Center Salt Creek Recreation Center Heritage Recreation Center Montevalle Recreation Center Montevalle Recreation Center Norman Park Senior Center Park or Other Veterans Recreation Center Mt. San Miguel Park Salt Creek Recreation Center Mt. San Miguel Park Parkway Community Center Parkway Park or Other Heritage Recreation Center Salt Creek Recreation Center Salt Creek Recreation Center Salt Creek Recreation Center	
712 713 714 715 716 717 718 719 720 721 722 723 724 725 726 727 728 729 730	Loma Verde Montevalle Loma Verde Montevalle SALT CREEK Heritage Montevalle Norman Park Senior Center Youth sports Veterans Mount San Miguel softball fields Salt Creek Mt San miguel Parkway Community Center Parkway Swimming Pools Heritage, Salt Creek Recreation Center montevalle Salt Creek Salt Creek Salt Creek	Loma Verde Montevalle Recreation Center Loma Verde Montevalle Recreation Center Salt Creek Recreation Center Heritage Recreation Center Montevalle Recreation Center Montevalle Recreation Center Park or Other Veterans Recreation Center Mt. San Miguel Park Salt Creek Recreation Center Mt. San Miguel Park Parkway Community Center Parkway Park or Other Heritage Recreation Center Salt Creek Recreation Center	
712 713 714 715 716 717 718 719 720 721 722 723 724 725 726 727 728 729 730 731	Loma Verde Montevalle Loma Verde Montevalle SALT CREEK Heritage Montevalle Norman Park Senior Center Youth sports Veterans Mount San Miguel softball fields Salt Creek Mt San miguel Parkway Community Center Parkway Swimming Pools Heritage, Salt Creek Recreation Center montevalle Salt Creek Salt Creek Salt Creek Salt Creek Salt Creek Salt Creek	Loma Verde Montevalle Recreation Center Loma Verde Montevalle Recreation Center Salt Creek Recreation Center Heritage Recreation Center Montevalle Recreation Center Montevalle Recreation Center Park or Other Veterans Recreation Center Mt. San Miguel Park Salt Creek Recreation Center Mt. San Miguel Park Parkway Community Center Parkway Park or Other Heritage Recreation Center Salt Creek Recreation Center	
712 713 714 715 716 717 718 719 720 721 722 723 724 725 726 727 728 729 730 731 732 733	Loma Verde Montevalle Loma Verde Montevalle SALT CREEK Heritage Montevalle Norman Park Senior Center Youth sports Veterans Mount San Miguel softball fields Salt Creek Mt San miguel Parkway Community Center Parkway Swimming Pools Heritage, Salt Creek Recreation Center montevalle Salt Creek Salt Creek Salt Creek Salt Creek Salt Creek Center Cent	Loma Verde Montevalle Recreation Center Loma Verde Montevalle Recreation Center Salt Creek Recreation Center Heritage Recreation Center Montevalle Recreation Center Montevalle Recreation Center Park or Other Veterans Recreation Center Mt. San Miguel Park Salt Creek Recreation Center Mt. San Miguel Park Parkway Community Center Parkway Park or Other Heritage Recreation Center Salt Creek Recreation Center	
712 713 714 715 716 717 718 719 720 721 722 723 724 725 726 727 728 729 730 731 732 733	Loma Verde Montevalle Loma Verde Montevalle SALT CREEK Heritage Montevalle Norman Park Senior Center Youth sports Veterans Mount San Miguel softball fields Salt Creek Mt San miguel Parkway Community Center Parkway Swimming Pools Heritage, Salt Creek Recreation Center montevalle Salt Creek Salt Creek Salt Creek Salt Creek Center Montevalle Salt Creek	Loma Verde Montevalle Recreation Center Loma Verde Montevalle Recreation Center Salt Creek Recreation Center Heritage Recreation Center Montevalle Recreation Center Montevalle Recreation Center Park or Other Veterans Recreation Center Mt. San Miguel Park Salt Creek Recreation Center Mt. San Miguel Park Parkway Community Center Parkway Community Center Parkway Park or Other Heritage Recreation Center Salt Creek Recreation Center Veterans Recreation Center Loma Verde Montevalle Recreation Center	
712 713 714 715 716 717 718 719 720 721 722 723 724 725 726 727 728 729 730 731 732 733 734 735	Loma Verde Montevalle Loma Verde Montevalle SALT CREEK Heritage Montevalle Norman Park Senior Center Youth sports Veterans Mount San Miguel softball fields Salt Creek Mt San miguel Parkway Community Center Parkway Swimming Pools Heritage, Salt Creek Recreation Center montevalle Salt Creek Salt Creek Salt Creek Salt Creek Salt Creek Center Cent	Loma Verde Montevalle Recreation Center Loma Verde Montevalle Recreation Center Salt Creek Recreation Center Heritage Recreation Center Montevalle Recreation Center Montevalle Recreation Center Park or Other Veterans Recreation Center Mt. San Miguel Park Salt Creek Recreation Center Mt. San Miguel Park Parkway Community Center Parkway Park or Other Heritage Recreation Center Salt Creek Recreation Center	

727	Veterans	Veterans Recreation Center	
	Montevalle	Montevalle Recreation Center	
	Veterans	Veterans Recreation Center	
	Salt Creek	Salt Creek Recreation Center	
	senior center		
		Norman Park Senior Center	Tiarra Nava Dark
	Tierra nova park Loma Verde	Park or Other Loma Verde	Tierra Nova Park
	Montevalle	Montevalle Recreation Center	
	Adult softball diamonds Montevalle	Adult baseball/softball fields	
	Salt Creek	Montevalle Recreation Center Salt Creek Recreation Center	
	Park Way Community Center	Parkway Community Center	
	Parkway Rec	Parkway Community Center	
	Salt creek	Salt Creek Recreation Center	
	Heritage recreation center	Heritage Recreation Center	
	Parkway Aquatic Centrr	Parkway Aquatic Center	
	Salt Creek	Salt Creek Recreation Center	
	Mountain Hawk Park	Park or Other	Mountain Hawk Park
	Parkway Aquatic Center	Parkway Aquatic Center	Mountain Hawk Falk
	Veterans	Veterans Recreation Center	
	Parkway	Parkway	
	Salt Creek	Salt Creek Recreation Center	
	Parkway	Parkway	
	Montevalle	Montevalle Recreation Center	
	Salt Creek	Salt Creek Recreation Center	
	Heritage	Heritage Recreation Center	
	parkway community	Parkway Community Center	
	Heritage Recreation Center	Heritage Recreation Center	
	MONTEVALLE	Montevalle Recreation Center	
	Motevalle	Montevalle Recreation Center	
	Mountvalle	Montevalle Recreation Center	
768	Montevalle	Montevalle Recreation Center	
	Montevalle Veterans	Montevalle Recreation Center Veterans Recreation Center	
769	Montevalle Veterans Loma Verde		
769 770	Veterans	Veterans Recreation Center	
769 770 771	Veterans Loma Verde	Veterans Recreation Center Loma Verde	
769 770 771 772	Veterans Loma Verde Montevalle	Veterans Recreation Center Loma Verde Montevalle Recreation Center	
769 770 771 772 773	Veterans Loma Verde Montevalle Montevalle	Veterans Recreation Center Loma Verde Montevalle Recreation Center Montevalle Recreation Center	
769 770 771 772 773 774	Veterans Loma Verde Montevalle Montevalle Adult Softball Leagues	Veterans Recreation Center Loma Verde Montevalle Recreation Center Montevalle Recreation Center Adult baseball/softball fields	
769 770 771 772 773 774 775	Veterans Loma Verde Montevalle Montevalle Adult Softball Leagues Parkway community center	Veterans Recreation Center Loma Verde Montevalle Recreation Center Montevalle Recreation Center Adult baseball/softball fields Parkway Community Center	
769 770 771 772 773 774 775 776	Veterans Loma Verde Montevalle Montevalle Adult Softball Leagues Parkway community center Soccer fields Heritage, soccer fields	Veterans Recreation Center Loma Verde Montevalle Recreation Center Montevalle Recreation Center Adult baseball/softball fields Parkway Community Center Soccer Fields Heritage Recreation Center Soccer Fields	
769 770 771 772 773 774 775 776 777	Veterans Loma Verde Montevalle Montevalle Adult Softball Leagues Parkway community center Soccer fields Heritage, soccer fields Montevalle	Veterans Recreation Center Loma Verde Montevalle Recreation Center Montevalle Recreation Center Adult baseball/softball fields Parkway Community Center Soccer Fields Heritage Recreation Center Soccer Fields Montevalle Recreation Center	
769 770 771 772 773 774 775 776 777 778	Veterans Loma Verde Montevalle Montevalle Adult Softball Leagues Parkway community center Soccer fields Heritage, soccer fields Montevalle Parkway Aquatic Center	Veterans Recreation Center Loma Verde Montevalle Recreation Center Montevalle Recreation Center Adult baseball/softball fields Parkway Community Center Soccer Fields Heritage Recreation Center Soccer Fields	
769 770 771 772 773 774 775 776 777 778 779	Veterans Loma Verde Montevalle Montevalle Adult Softball Leagues Parkway community center Soccer fields Heritage, soccer fields Montevalle Parkway Aquatic Center Loma Verde	Veterans Recreation Center Loma Verde Montevalle Recreation Center Montevalle Recreation Center Adult baseball/softball fields Parkway Community Center Soccer Fields Heritage Recreation Center Soccer Fields Montevalle Recreation Center	
769 770 771 772 773 774 775 776 777 778 779 780 781	Veterans Loma Verde Montevalle Montevalle Adult Softball Leagues Parkway community center Soccer fields Heritage, soccer fields Montevalle Parkway Aquatic Center Loma Verde Parkway	Veterans Recreation Center Loma Verde Montevalle Recreation Center Montevalle Recreation Center Adult baseball/softball fields Parkway Community Center Soccer Fields Heritage Recreation Center Soccer Fields Montevalle Recreation Center Parkway Aquatic Center Loma Verde Parkway	
769 770 771 772 773 774 775 776 777 778 779 780 781	Veterans Loma Verde Montevalle Montevalle Adult Softball Leagues Parkway community center Soccer fields Heritage, soccer fields Montevalle Parkway Aquatic Center Loma Verde Parkway hiking trails	Veterans Recreation Center Loma Verde Montevalle Recreation Center Montevalle Recreation Center Adult baseball/softball fields Parkway Community Center Soccer Fields Heritage Recreation Center Soccer Fields Montevalle Recreation Center Parkway Aquatic Center Loma Verde Parkway Park or Other	Other
769 770 771 772 773 774 775 776 777 778 779 780 781 782 783	Veterans Loma Verde Montevalle Montevalle Adult Softball Leagues Parkway community center Soccer fields Heritage, soccer fields Montevalle Parkway Aquatic Center Loma Verde Parkway hiking trails soccer	Veterans Recreation Center Loma Verde Montevalle Recreation Center Montevalle Recreation Center Adult baseball/softball fields Parkway Community Center Soccer Fields Heritage Recreation Center Soccer Fields Montevalle Recreation Center Parkway Aquatic Center Loma Verde Parkway Park or Other Soccer fields	Other
769 770 771 772 773 774 775 776 777 778 779 780 781 782 783	Veterans Loma Verde Montevalle Montevalle Adult Softball Leagues Parkway community center Soccer fields Heritage, soccer fields Montevalle Parkway Aquatic Center Loma Verde Parkway hiking trails soccer Salt Creek	Veterans Recreation Center Loma Verde Montevalle Recreation Center Montevalle Recreation Center Adult baseball/softball fields Parkway Community Center Soccer Fields Heritage Recreation Center Soccer Fields Montevalle Recreation Center Parkway Aquatic Center Loma Verde Parkway Park or Other Soccer fields Salt Creek Recreation Center	Other
769 770 771 772 773 774 775 776 777 778 779 780 781 782 783 784	Veterans Loma Verde Montevalle Montevalle Adult Softball Leagues Parkway community center Soccer fields Heritage, soccer fields Montevalle Parkway Aquatic Center Loma Verde Parkway hiking trails soccer Salt Creek	Veterans Recreation Center Loma Verde Montevalle Recreation Center Montevalle Recreation Center Adult baseball/softball fields Parkway Community Center Soccer Fields Heritage Recreation Center Soccer Fields Montevalle Recreation Center Parkway Aquatic Center Loma Verde Parkway Park or Other Soccer fields Salt Creek Recreation Center Veterans Recreation Center	Other
769 770 771 772 773 774 775 776 777 778 779 780 781 782 783 784 785	Veterans Loma Verde Montevalle Montevalle Adult Softball Leagues Parkway community center Soccer fields Heritage, soccer fields Montevalle Parkway Aquatic Center Loma Verde Parkway hiking trails soccer Salt Creek Veterans	Veterans Recreation Center Loma Verde Montevalle Recreation Center Montevalle Recreation Center Adult baseball/softball fields Parkway Community Center Soccer Fields Heritage Recreation Center Soccer Fields Montevalle Recreation Center Parkway Aquatic Center Loma Verde Parkway Park or Other Soccer fields Salt Creek Recreation Center Veterans Recreation Center	Other
769 770 771 772 773 774 775 776 777 778 779 780 781 782 783 784 785	Veterans Loma Verde Montevalle Montevalle Adult Softball Leagues Parkway community center Soccer fields Heritage, soccer fields Montevalle Parkway Aquatic Center Loma Verde Parkway hiking trails soccer Salt Creek Veterans Veterans soccer fields	Veterans Recreation Center Loma Verde Montevalle Recreation Center Montevalle Recreation Center Adult baseball/softball fields Parkway Community Center Soccer Fields Heritage Recreation Center Soccer Fields Montevalle Recreation Center Parkway Aquatic Center Loma Verde Parkway Park or Other Soccer fields Salt Creek Recreation Center Veterans Recreation Center Veterans Recreation Center Soccer Fields	Other
769 770 771 772 773 774 775 776 777 778 779 780 781 782 783 784 785 786	Veterans Loma Verde Montevalle Montevalle Adult Softball Leagues Parkway community center Soccer fields Heritage, soccer fields Montevalle Parkway Aquatic Center Loma Verde Parkway hiking trails soccer Salt Creek Veterans Veterans soccer fields Norman Park	Veterans Recreation Center Loma Verde Montevalle Recreation Center Montevalle Recreation Center Adult baseball/softball fields Parkway Community Center Soccer Fields Heritage Recreation Center Soccer Fields Montevalle Recreation Center Parkway Aquatic Center Loma Verde Parkway Park or Other Soccer fields Salt Creek Recreation Center Veterans Recreation Center Veterans Recreation Center Soccer Fields Norman Park Senior Center	Other
769 770 771 772 773 774 775 776 777 778 779 780 781 782 783 784 785 786 787	Veterans Loma Verde Montevalle Montevalle Adult Softball Leagues Parkway community center Soccer fields Heritage, soccer fields Montevalle Parkway Aquatic Center Loma Verde Parkway hiking trails soccer Salt Creek Veterans Veterans soccer fields Norman Park soccer	Veterans Recreation Center Loma Verde Montevalle Recreation Center Montevalle Recreation Center Adult baseball/softball fields Parkway Community Center Soccer Fields Heritage Recreation Center Soccer Fields Montevalle Recreation Center Parkway Aquatic Center Loma Verde Parkway Park or Other Soccer fields Salt Creek Recreation Center Veterans Recreation Center Veterans Recreation Center Soccer Fields Norman Park Senior Center	Other
769 770 771 772 773 774 775 776 777 778 779 780 781 782 783 784 785 786 787 788	Veterans Loma Verde Montevalle Montevalle Adult Softball Leagues Parkway community center Soccer fields Heritage, soccer fields Montevalle Parkway Aquatic Center Loma Verde Parkway hiking trails soccer Salt Creek Veterans Veterans Veterans soccer fields Norman Park soccer Montevalle	Veterans Recreation Center Loma Verde Montevalle Recreation Center Montevalle Recreation Center Adult baseball/softball fields Parkway Community Center Soccer Fields Heritage Recreation Center Soccer Fields Montevalle Recreation Center Parkway Aquatic Center Loma Verde Parkway Park or Other Soccer fields Salt Creek Recreation Center Veterans Recreation Center Veterans Recreation Center Veterans Recreation Center Soccer Fields Norman Park Senior Center Soccer fields Montevalle Recreation Center	Other
769 770 771 772 773 774 775 776 777 778 779 780 781 782 783 784 785 786 787 788	Veterans Loma Verde Montevalle Montevalle Adult Softball Leagues Parkway community center Soccer fields Heritage, soccer fields Montevalle Parkway Aquatic Center Loma Verde Parkway hiking trails soccer Salt Creek Veterans Veterans Soccer fields Norman Park soccer Montevalle soccer fields	Veterans Recreation Center Loma Verde Montevalle Recreation Center Montevalle Recreation Center Adult baseball/softball fields Parkway Community Center Soccer Fields Heritage Recreation Center Soccer Fields Montevalle Recreation Center Parkway Aquatic Center Loma Verde Parkway Park or Other Soccer fields Salt Creek Recreation Center Veterans Recreation Center Veterans Recreation Center Veterans Recreation Center Soccer Fields Norman Park Senior Center Soccer fields Montevalle Recreation Center Soccer Fields	Other
769 770 771 772 773 774 775 776 777 778 779 780 781 782 783 784 785 786 787 788 789 790	Veterans Loma Verde Montevalle Montevalle Adult Softball Leagues Parkway community center Soccer fields Heritage, soccer fields Montevalle Parkway Aquatic Center Loma Verde Parkway hiking trails soccer Salt Creek Veterans Veterans Veterans soccer fields Norman Park soccer Montevalle soccer fields Salt Creek	Veterans Recreation Center Loma Verde Montevalle Recreation Center Montevalle Recreation Center Adult baseball/softball fields Parkway Community Center Soccer Fields Heritage Recreation Center Soccer Fields Montevalle Recreation Center Parkway Aquatic Center Loma Verde Parkway Park or Other Soccer fields Salt Creek Recreation Center Veterans Recreation Center Veterans Recreation Center Veterans Recreation Center Soccer Fields Norman Park Senior Center Soccer fields Montevalle Recreation Center Soccer Fields Montevalle Recreation Center	Other
769 770 771 772 773 774 775 776 777 778 779 780 781 782 783 784 785 786 787 788 789 790	Veterans Loma Verde Montevalle Montevalle Adult Softball Leagues Parkway community center Soccer fields Heritage, soccer fields Montevalle Parkway Aquatic Center Loma Verde Parkway hiking trails soccer Salt Creek Veterans Veterans Veterans soccer fields Norman Park soccer Montevalle soccer fields Salt Creek Haven't tried or visited enough to rai	Veterans Recreation Center Loma Verde Montevalle Recreation Center Montevalle Recreation Center Adult baseball/softball fields Parkway Community Center Soccer Fields Heritage Recreation Center Soccer Fields Montevalle Recreation Center Parkway Aquatic Center Loma Verde Parkway Park or Other Soccer fields Salt Creek Recreation Center Veterans Recreation Center Veterans Recreation Center Veterans Recreation Center Soccer Fields Norman Park Senior Center Soccer fields Montevalle Recreation Center Soccer Fields Montevalle Recreation Center Soccer Fields Salt Creek Recreation Center	Other
769 770 771 772 773 774 775 776 777 778 779 780 781 782 783 784 785 786 787 788 789 790 791	Veterans Loma Verde Montevalle Montevalle Adult Softball Leagues Parkway community center Soccer fields Heritage, soccer fields Montevalle Parkway Aquatic Center Loma Verde Parkway hiking trails soccer Salt Creek Veterans Veterans Veterans soccer fields Norman Park soccer Montevalle soccer fields Salt Creek Haven't tried or visited enough to ra Parkway	Veterans Recreation Center Loma Verde Montevalle Recreation Center Montevalle Recreation Center Adult baseball/softball fields Parkway Community Center Soccer Fields Heritage Recreation Center Soccer Fields Montevalle Recreation Center Parkway Aquatic Center Loma Verde Parkway Park or Other Soccer fields Salt Creek Recreation Center Veterans Recreation Center Veterans Recreation Center Veterans Recreation Center Soccer Fields Norman Park Senior Center Soccer fields Montevalle Recreation Center Soccer Fields Salt Creek Recreation Center Soccer Fields Soccer Fields Montevalle Recreation Center Soccer Fields Salt Creek Recreation Center	
769 770 771 772 773 774 775 776 777 778 779 780 781 782 783 784 785 786 787 788 789 790 791 792 793	Veterans Loma Verde Montevalle Montevalle Adult Softball Leagues Parkway community center Soccer fields Heritage, soccer fields Montevalle Parkway Aquatic Center Loma Verde Parkway hiking trails soccer Salt Creek Veterans Veterans veterans soccer fields Norman Park soccer Montevalle soccer fields Salt Creek Haven't tried or visited enough to ra Parkway Aquatic	Veterans Recreation Center Loma Verde Montevalle Recreation Center Montevalle Recreation Center Adult baseball/softball fields Parkway Community Center Soccer Fields Heritage Recreation Center Soccer Fields Montevalle Recreation Center Parkway Aquatic Center Loma Verde Parkway Park or Other Soccer fields Salt Creek Recreation Center Veterans Recreation Center Veterans Recreation Center Veterans Recreation Center Soccer Fields Norman Park Senior Center Soccer fields Montevalle Recreation Center Soccer Fields Salt Creek Recreation Center Soccer Fields Soccer Fields Montevalle Recreation Center Soccer Fields Salt Creek Recreation Center NA Parkway Park or Other	Other Swimming/Aquatic Facilities
769 770 771 772 773 774 775 776 777 778 779 780 781 782 783 784 785 786 787 788 789 790 791 792 793	Veterans Loma Verde Montevalle Montevalle Adult Softball Leagues Parkway community center Soccer fields Heritage, soccer fields Montevalle Parkway Aquatic Center Loma Verde Parkway hiking trails soccer Salt Creek Veterans Veterans Veterans soccer fields Norman Park soccer Montevalle soccer fields Salt Creek Haven't tried or visited enough to ra Parkway Aquatic Chula Vista Womens	Veterans Recreation Center Loma Verde Montevalle Recreation Center Montevalle Recreation Center Adult baseball/softball fields Parkway Community Center Soccer Fields Heritage Recreation Center Soccer Fields Montevalle Recreation Center Parkway Aquatic Center Loma Verde Parkway Park or Other Soccer fields Salt Creek Recreation Center Veterans Recreation Center Veterans Recreation Center Veterans Recreation Center Soccer Fields Norman Park Senior Center Soccer fields Montevalle Recreation Center Soccer Fields Salt Creek Recreation Center Soccer Fields Montevalle Recreation Center Soccer Fields Salt Creek Recreation Center NA Parkway Park or Other Chula Vista Women's Club	
769 770 771 772 773 774 775 776 777 778 779 780 781 782 783 784 785 786 787 788 789 790 791 792 793 794 795	Veterans Loma Verde Montevalle Montevalle Adult Softball Leagues Parkway community center Soccer fields Heritage, soccer fields Montevalle Parkway Aquatic Center Loma Verde Parkway hiking trails soccer Salt Creek Veterans Veterans veterans soccer fields Norman Park soccer Montevalle soccer fields Salt Creek Haven't tried or visited enough to ra Parkway Aquatic	Veterans Recreation Center Loma Verde Montevalle Recreation Center Montevalle Recreation Center Adult baseball/softball fields Parkway Community Center Soccer Fields Heritage Recreation Center Soccer Fields Montevalle Recreation Center Parkway Aquatic Center Loma Verde Parkway Park or Other Soccer fields Salt Creek Recreation Center Veterans Recreation Center Veterans Recreation Center Veterans Recreation Center Soccer Fields Norman Park Senior Center Soccer fields Montevalle Recreation Center Soccer Fields Salt Creek Recreation Center Soccer Fields Soccer Fields Montevalle Recreation Center Soccer Fields Salt Creek Recreation Center NA Parkway Park or Other	

799	Parkway Aquatic Center	Parkway Aquatic Center	
800	Loma Verde	Loma Verde	
801	J Street Marina	Park or Other	J Street Marina
	Norman Center	Norman Park Senior Center	
803	Heritage	Heritage Recreation Center	
804	Veterans	Veterans Recreation Center	
	parks	Park or Other	Parks
806	Parkway Community Center	Parkway Community Center	
807	pool and arthritis classes	Park or Other	Swimming/Aquatic Facilities
808	Loma Verde Aquatic Center	Loma Verde Aquatic Center	
809	playground	Park or Other	Other
810	soccer fields	Soccer Fields	
811	aquatic	Park or Other	Swimming/Aquatic Facilities
812	Montevalle	Montevalle Recreation Center	
813	womens fitness class	Park or Other	Other
814	Parkway	Parkway	
815	Parkway Pool	Parkway Aquatic Center	
816	Montevalle	Montevalle Recreation Center	

Number	2nd Choice Responses	2nd Choice Categories	2nd Choice park or other
1	montivalle	Montevalle Recreation Center	
	Memorial Bowl	Memorial Bowl	
3	Salt Creek	Salt Creek Recreation Center	
4	Zumba	Park or Other	Other
5	Youth sports	Park or Other	Other
6	Zumba	Park or Other	Other
7	Loma Verde	Loma Verde	
8	Soccer	Soccer Fields	
9	No Answer	NA	
10	No Answer	NA	
11	Swimming	Park or Other	Swimming/Aquatic Facilities
	No Answer	NA	
	Park Mt. miguel	Mt. San Miguel Park	
	Loma Verde	Loma Verde	
	Parks	Park or Other	Parks
	Woman's Club	Chula Vista Woman's Club	
17	No Answer	NA	
18	No Answer	NA	
19	No Answer	NA	
20	No Answer	NA	
21	No Answer	NA	
22	No Answer	NA	
23	Veterans	Veterans Recreation Center	
24	Parkway Community	Parkway Community Center	
25	CV Woman's Center	Chula Vista Woman's Club	
26	Pet class	Park or Other	Other
27	Chula Vista Womans	Chula Vista Woman's Club	
28	Heritage Rec Center	Heritage Recreation Center	
29	No Answer	NA	
30	Acrylic	Park or Other	Other
31	Roar Park	Park or Other	Rohr Park
	No Answer	NA	
	Norman Center	Norman Park Senior Center	
	Chula Vista Woman's Club	Chula Vista Woman's Club	
35	Salt Creek Rec.	Salt Creek Recreation Center	
	No Answer	NA	
	Norman Park senior center	Norman Park Senior Center	
	Norman Park Center	Norman Park Senior Center	
	CV woman's club	Chula Vista Woman's Club	
	Norman Park Senior	Norman Park Senior Center	
	Norman	Norman Park Senior Center	
	Loma Verde Recreation Center	Loma Verde Recreation Center	
	Memorial Park	Memorial Bowl	
	Memorial Bowl	Memorial Bowl	
	Loma Verde Aquatic	Loma Verde Aquatic Center	
	Loma Verde	Loma Verde	
	No Answer	NA	
	No Answer	NA	
	No Answer	NA	
	Veterans	Veterans Recreation Center	
56	Parkway	Parkway	

	Lawa Manda Amada	I V A	
	Loma Verde Aquatic	Loma Verde Aquatic Center	
	Heritage Rec Center	Heritage Recreation Center	
	Otay	Otay Recreation Center	
	Heritage Rec	Heritage Recreation Center	
	Heritage	Heritage Recreation Center	
	Heritage	Heritage Recreation Center	
	Veterans Rec	Veterans Recreation Center	
64	Parkway Community	Parkway Community Center	
65	Loma Verde Rec Center	Loma Verde Recreation Center	
66	No Answer	NA	
67	Parkway Center	Parkway	
	No Answer	NA	
	Loma Verde	Loma Verde	
	Loma Verde Recreational Center	Loma Verde Recreation Center	
	Veterans	Veterans Recreation Center	
	Parkway	Parkway	
	Veterans Rec Center	Veterans Recreation Center	
	Loma Verde Recreation Center	Loma Verde Recreation Center	
			+
	Parkway Aquatic Center No Answer	Parkway Aquatic Center	
		NA	
	No Answer	NA	
	Parkway Aquatic Center	Parkway Aquatic Center	
	Soccer	Soccer Fields	
	Otay	Otay Recreation Center	
	No Answer	NA	
82	Parkway Aquatic	Parkway Aquatic Center	
83	Library	Park or Other	Other
84	CV Woman's Club	Chula Vista Woman's Club	
85	No Answer	NA	
86	Norman Park Senior Center	Norman Park Senior Center	
	Norman Park Senior Ctr.	Norman Park Senior Center	
88	CV Woman's Club	Chula Vista Woman's Club	
88 89	CV Woman's Club No Answer	Chula Vista Woman's Club NA	
88 89 90	CV Woman's Club No Answer Norman Park Sr. Ctr.	Chula Vista Woman's Club NA Norman Park Senior Center	
88 89 90 91	CV Woman's Club No Answer Norman Park Sr. Ctr. No Answer	Chula Vista Woman's Club NA Norman Park Senior Center NA	
88 89 90 91 92	CV Woman's Club No Answer Norman Park Sr. Ctr. No Answer No Answer	Chula Vista Woman's Club NA Norman Park Senior Center NA NA	
88 89 90 91 92 93	CV Woman's Club No Answer Norman Park Sr. Ctr. No Answer No Answer CV Woman's Club	Chula Vista Woman's Club NA Norman Park Senior Center NA NA Chula Vista Woman's Club	
88 89 90 91 92 93	CV Woman's Club No Answer Norman Park Sr. Ctr. No Answer No Answer CV Woman's Club No Answer	Chula Vista Woman's Club NA Norman Park Senior Center NA NA Chula Vista Woman's Club NA	
88 89 90 91 92 93 94 95	CV Woman's Club No Answer Norman Park Sr. Ctr. No Answer No Answer CV Woman's Club No Answer No Answer	Chula Vista Woman's Club NA Norman Park Senior Center NA NA Chula Vista Woman's Club NA NA	
88 89 90 91 92 93 94 95	CV Woman's Club No Answer Norman Park Sr. Ctr. No Answer No Answer CV Woman's Club No Answer No Answer No Answer No Answer	Chula Vista Woman's Club NA Norman Park Senior Center NA NA Chula Vista Woman's Club NA NA NA	
88 89 90 91 92 93 94 95 96	CV Woman's Club No Answer Norman Park Sr. Ctr. No Answer No Answer CV Woman's Club No Answer No Answer No Answer No Answer No Answer No Answer	Chula Vista Woman's Club NA Norman Park Senior Center NA NA Chula Vista Woman's Club NA NA NA NA NA NA NORMANA NA NORMANA NORM	
88 89 90 91 92 93 94 95 96 97	CV Woman's Club No Answer Norman Park Sr. Ctr. No Answer No Answer CV Woman's Club No Answer No Answer No Answer No Answer No Answer No Answer Norman Center No Answer	Chula Vista Woman's Club NA Norman Park Senior Center NA NA Chula Vista Woman's Club NA NA NA NA NA NORMA NA NORMA NA NORMA NA NORMA NA NORMA NA	
88 89 90 91 92 93 94 95 96 97 98	CV Woman's Club No Answer Norman Park Sr. Ctr. No Answer No Answer CV Woman's Club No Answer	Chula Vista Woman's Club NA Norman Park Senior Center NA NA Chula Vista Woman's Club NA NA NA NA NA NA NOrman Park Senior Center NA NA	
88 89 90 91 92 93 94 95 96 97 98 99	CV Woman's Club No Answer Norman Park Sr. Ctr. No Answer No Answer CV Woman's Club No Answer No Answer No Answer No Answer No Answer No Answer Norman Center No Answer No Answer No Answer No Answer	Chula Vista Woman's Club NA Norman Park Senior Center NA NA Chula Vista Woman's Club NA NA NA NA NA NOrman Park Senior Center NA NA NA	
88 89 90 91 92 93 94 95 96 97 98 99	CV Woman's Club No Answer Norman Park Sr. Ctr. No Answer No Answer CV Woman's Club No Answer No Answer No Answer No Answer No Answer Norman Center No Answer	Chula Vista Woman's Club NA Norman Park Senior Center NA NA Chula Vista Woman's Club NA NA NA NA NA NOrman Park Senior Center NA NA NA NA NA NA	
88 89 90 91 92 93 94 95 96 97 98 99 100 101	CV Woman's Club No Answer Norman Park Sr. Ctr. No Answer No Answer CV Woman's Club No Answer No Answer No Answer No Answer No Answer Norman Center No Answer No Answer No Answer No Answer No Answer CV Woman's Club	Chula Vista Woman's Club NA Norman Park Senior Center NA NA Chula Vista Woman's Club NA NA NA NOrman Park Senior Center NA NA NA NA NA NA NA NA Chula Vista Woman's Club	
88 89 90 91 92 93 94 95 96 97 98 99 100 101	CV Woman's Club No Answer Norman Park Sr. Ctr. No Answer No Answer CV Woman's Club No Answer No Answer No Answer No Answer Norman Center No Answer No Answer No Answer CV Woman's Club No Answer	Chula Vista Woman's Club NA Norman Park Senior Center NA NA Chula Vista Woman's Club NA NA NA NOrman Park Senior Center NA	
88 89 90 91 92 93 94 95 96 97 98 99 100 101 102 103	CV Woman's Club No Answer Norman Park Sr. Ctr. No Answer No Answer CV Woman's Club No Answer CV Woman's Club No Answer	Chula Vista Woman's Club NA Norman Park Senior Center NA NA Chula Vista Woman's Club NA NA NA Norman Park Senior Center NA	
88 89 90 91 92 93 94 95 96 97 98 99 100 101 102 103 104 105	CV Woman's Club No Answer Norman Park Sr. Ctr. No Answer No Answer CV Woman's Club No Answer Vo Answer No Answer Mo Answer Mo Answer	Chula Vista Woman's Club NA Norman Park Senior Center NA NA Chula Vista Woman's Club NA NA NA NORMA NA NORMA NA	
88 89 90 91 92 93 94 95 96 97 98 99 100 101 102 103 104 105 106	CV Woman's Club No Answer Norman Park Sr. Ctr. No Answer No Answer CV Woman's Club No Answer Vo Answer No Answer	Chula Vista Woman's Club NA Norman Park Senior Center NA NA Chula Vista Woman's Club NA NA NA Norman Park Senior Center NA	
88 89 90 91 92 93 94 95 96 97 98 99 100 101 102 103 104 105 106	CV Woman's Club No Answer Norman Park Sr. Ctr. No Answer No Answer CV Woman's Club No Answer Vo Answer No Answer Mo Answer Mo Answer	Chula Vista Woman's Club NA Norman Park Senior Center NA NA Chula Vista Woman's Club NA NA NA NORMA NA NORMA NA	
88 89 90 91 92 93 94 95 96 97 98 99 100 101 102 103 104 105 106	CV Woman's Club No Answer Norman Park Sr. Ctr. No Answer No Answer CV Woman's Club No Answer Vo Answer No Answer	Chula Vista Woman's Club NA Norman Park Senior Center NA NA Chula Vista Woman's Club NA NA NA Norman Park Senior Center NA Chula Vista Woman's Club	
88 89 90 91 92 93 94 95 96 97 98 99 100 101 102 103 104 105 106 107	CV Woman's Club No Answer Norman Park Sr. Ctr. No Answer No Answer CV Woman's Club No Answer Vo Answer No Answer CV Woman's Club No Answer Memorial Park Woman's club Loma Verde Aquatic	Chula Vista Woman's Club NA Norman Park Senior Center NA NA Chula Vista Woman's Club NA NA NA Norman Park Senior Center NA NA NA NA NA NA NA NA NA Chula Vista Woman's Club NA NA Chula Vista Woman's Club NA NA NA Chula Vista Woman's Club NA	
88 89 90 91 92 93 94 95 96 97 98 99 100 101 102 103 104 105 106 107 108	CV Woman's Club No Answer Norman Park Sr. Ctr. No Answer No Answer CV Woman's Club No Answer Vo Answer No Answer Vo Woman's Club No Answer Memorial Park Woman's club Loma Verde Aquatic No Answer	Chula Vista Woman's Club NA Norman Park Senior Center NA NA Chula Vista Woman's Club NA NA NA NOrman Park Senior Center NA NA NA NA NA NA NA NA NA Chula Vista Woman's Club NA NA Chula Vista Woman's Club NA	
88 89 90 91 92 93 94 95 96 97 98 99 100 101 102 103 104 105 106 107 108 109 110	CV Woman's Club No Answer Norman Park Sr. Ctr. No Answer No Answer CV Woman's Club No Answer Vo Answer No Answer CV Woman's Club No Answer Memorial Park Woman's club Loma Verde Aquatic No Answer	Chula Vista Woman's Club NA Norman Park Senior Center NA NA Chula Vista Woman's Club NA NA NA Norman Park Senior Center NA NA NA NA NA NA NA NA Chula Vista Woman's Club NA NA Chula Vista Woman's Club NA	
88 89 90 91 92 93 94 95 96 97 98 99 100 101 102 103 104 105 106 107 108 109 110	CV Woman's Club No Answer Norman Park Sr. Ctr. No Answer No Answer CV Woman's Club No Answer CV Woman's Club No Answer Memorial Park Woman's club Loma Verde Aquatic No Answer No Answer No Answer No Answer	Chula Vista Woman's Club NA Norman Park Senior Center NA NA Chula Vista Woman's Club NA NA NA Norman Park Senior Center NA NA NA NA NA NA NA Chula Vista Woman's Club NA NA NA NA Chula Vista Woman's Club NA	
88 89 90 91 92 93 94 95 96 97 98 99 100 101 102 103 104 105 106 107 108 109 110 111	CV Woman's Club No Answer Norman Park Sr. Ctr. No Answer No Answer CV Woman's Club No Answer Memorial Park Woman's club Loma Verde Aquatic No Answer No Answer No Answer No Answer	Chula Vista Woman's Club NA Norman Park Senior Center NA NA Chula Vista Woman's Club NA NA NA NORMAN NA Chula Vista Woman's Club NA Chula Vista Woman's Club NA	
88 89 90 91 92 93 94 95 96 97 98 99 100 101 102 103 104 105 106 107 108 109 110 111	CV Woman's Club No Answer Norman Park Sr. Ctr. No Answer No Answer CV Woman's Club No Answer Memorial Park Woman's club Loma Verde Aquatic No Answer No Answer No Answer No Answer No Answer	Chula Vista Woman's Club NA Norman Park Senior Center NA NA Chula Vista Woman's Club NA NA NA NORMAN NA NA NA NA NA NA NA NA NA Chula Vista Woman's Club NA	
88 89 90 91 92 93 94 95 96 97 98 99 100 101 102 103 104 105 106 107 108 109 110 111 112 113	CV Woman's Club No Answer Norman Park Sr. Ctr. No Answer No Answer CV Woman's Club No Answer Memorial Park Woman's club Loma Verde Aquatic No Answer	Chula Vista Woman's Club NA Norman Park Senior Center NA NA Chula Vista Woman's Club NA NA NA Norman Park Senior Center NA NA NA NA Chula Vista Woman's Club NA NA NA Chula Vista Woman's Club NA NA NA Chula Vista Woman's Club Loma Verde Aquatic Center NA	
88 89 90 91 92 93 94 95 96 97 98 99 100 101 102 103 104 105 106 107 108 109 110 111 111 112 113 114	CV Woman's Club No Answer Norman Park Sr. Ctr. No Answer No Answer CV Woman's Club No Answer Memorial Park Woman's club Loma Verde Aquatic No Answer	Chula Vista Woman's Club NA Norman Park Senior Center NA NA Chula Vista Woman's Club NA NA NA Norman Park Senior Center NA NA NA NA Chula Vista Woman's Club NA NA NA Chula Vista Woman's Club NA NA NA Chula Vista Woman's Club Loma Verde Aquatic Center NA	
88 89 90 91 92 93 94 95 96 97 98 99 100 101 102 103 104 105 106 107 108 109 110 111 111 112 113 114 115 116	CV Woman's Club No Answer Norman Park Sr. Ctr. No Answer No Answer CV Woman's Club No Answer Memorial Park Woman's club Loma Verde Aquatic No Answer	Chula Vista Woman's Club NA Norman Park Senior Center NA NA Chula Vista Woman's Club NA NA NA NORMAN NA Chula Vista Woman's Club NA	
88 89 90 91 92 93 94 95 96 97 98 99 100 101 102 103 104 105 106 107 108 109 110 111 111 112 113 114 115 116 117	CV Woman's Club No Answer Norman Park Sr. Ctr. No Answer No Answer CV Woman's Club No Answer Memorial Park Woman's club Loma Verde Aquatic No Answer	Chula Vista Woman's Club NA Norman Park Senior Center NA NA Chula Vista Woman's Club NA NA NA Norman Park Senior Center NA NA NA NA Chula Vista Woman's Club NA NA NA Chula Vista Woman's Club NA NA NA Chula Vista Woman's Club Loma Verde Aquatic Center NA	

110	No Answer	INA	
	Salt Creek	Salt Creek Recreation Center	
	Heritage	Heritage Recreation Center	
	Veterans	<u> </u>	
		Veterans Recreation Center	
	No Answer	NA	
	Heritage	Heritage Recreation Center	
	Veterans	Veterans Recreation Center	
	No Answer	NA	
	Soccer fields	Soccer Fields	
	Heritage	Heritage Recreation Center	
	Special events	Park or Other	Other
133	No Answer	NA	
	Veterans	Veterans Recreation Center	
135	No Answer	NA	
136	No Answer	NA	
137	Otay Rec.	Otay Recreation Center	
138	Youth baseball/ softbal	Youth Baseball/softball diamonds	
139	Soccer fields	Soccer Fields	
140	Chula Vista Womans Club	Chula Vista Woman's Club	
141	No Answer	NA	
142	Heritage	Heritage Recreation Center	
	soccer fields	Soccer Fields	
	No Answer	NA	
	Montevalle Recreation Center	Montevalle Recreation Center	
	Otay	Otay Recreation Center	
	Otay	Otay Recreation Center	
	Heritage	Heritage Recreation Center	
	No Answer	NA	
	Montevalle Recreation Center	Montevalle Recreation Center	
	Norman Park Center	Norman Park Senior Center	
	No Answer	NA	
	Salt Creek	Salt Creek Recreation Center	
	Heritage recreation	Heritage Recreation Center	
	Hertitage Recreation Center	Heritage Recreation Center	
	mountain hawk	Park or Other	Mountain Hawk Park
	Heritage recreation center	Heritage Recreation Center	Woditalii i lawk i aik
	health and wellness	Park or Other	Other
	More activities for disabled adults	Park or Other	Other
	Keep them all!	Park or Other	Other
	Heritage		Other
	Heritage Recreation Center	Heritage Recreation Center	+
	No Answer	Heritage Recreation Center NA	+
	No Answer	INA	
	Park way aquatic center		+
		Parkway Aquatic Center Youth Baseball/softball diamonds	+
	Youth Baseball/softball diamonds	Veterans Recreation Center	
	Veterans Parkway Aguatic Contor		+
	Parkway Aquatic Center	Parkway Aquatic Center	
	No Answer	NA NA	
	No Answer	NA NA	
	No Answer	NA	-
	Salt Creek Rec Center	Salt Creek Recreation Center	-
	Montevalle	Montevalle Recreation Center	
1 174		N D I O I O I	
	Norman Center	Norman Park Senior Center	<u> </u>
175	Norman Center Memorial Bowl	Memorial Bowl	M · D ·
175 176	Norman Center Memorial Bowl Marina Park	Memorial Bowl Park or Other	Marina Park
175 176 177	Norman Center Memorial Bowl Marina Park Parkway Aquatic	Memorial Bowl Park or Other Parkway Aquatic Center	Marina Park
175 176 177 178	Norman Center Memorial Bowl Marina Park Parkway Aquatic Veterans Rec. Center	Memorial Bowl Park or Other Parkway Aquatic Center Veterans Recreation Center	Marina Park
175 176 177 178 179	Norman Center Memorial Bowl Marina Park Parkway Aquatic	Memorial Bowl Park or Other Parkway Aquatic Center	Marina Park Other

181	Gym	Park or Other	Other
	Loma Verde	Loma Verde	Other
	salt creek	Salt Creek Recreation Center	
	Loma Verde Aquatic	Loma Verde Aquatic Center	
	Heritage	Heritage Recreation Center	
	Montevalle	Montevalle Recreation Center	
	All Seasons park	Park or Other	All Seasons Park
	Parkway Aquatic Center	Parkway Aquatic Center	
	All parks	Park or Other	Parks
	Parkway Aquatic Center	Parkway Aquatic Center	
	J Street Park	Park or Other	J Street Marina
192	Memorial	Memorial Bowl	
193	Veterans Recreation Center	Veterans Recreation Center	
194	Parkway Gym	Parkway Gymnasium	
195	No Answer	NA	
196	Veterans	Veterans Recreation Center	
	No Answer	NA	
	Any that offer the programs we're loc	Park or Other	Other
	Lima Aquatic Center	Loma Verde Aquatic Center	00.
	Soccer fields	Soccer Fields	
	Heritage	Heritage Recreation Center	
	Montevalle	Montevalle Recreation Center	
	beach	Park or Other	Othor
			Other
	parkway	Parkway	
	No Answer	NA	
	Montevalle	Montevalle Recreation Center	
	Memorial Bowl	Memorial Bowl	
	montevalle	Montevalle Recreation Center	
209	No Answer	NA	
210	Salt Creek	Salt Creek Recreation Center	
211	No Answer	NA	
212	MacKenzie Creek	Park or Other	MacKenzie Creek Park
	MacKenzie Creek Loma Verde Rec	Park or Other Loma Verde Recreation Center	MacKenzie Creek Park
213	Loma Verde Rec		MacKenzie Creek Park
213 214	Loma Verde Rec Parkway plaza	Loma Verde Recreation Center Parkway	MacKenzie Creek Park
213 214 215	Loma Verde Rec Parkway plaza Salt Creek	Loma Verde Recreation Center Parkway Salt Creek Recreation Center	
213 214 215 216	Loma Verde Rec Parkway plaza Salt Creek Baseball	Loma Verde Recreation Center Parkway Salt Creek Recreation Center Park or Other	MacKenzie Creek Park Other
213 214 215 216 217	Loma Verde Rec Parkway plaza Salt Creek Baseball Montevalle	Loma Verde Recreation Center Parkway Salt Creek Recreation Center Park or Other Montevalle Recreation Center	
213 214 215 216 217 218	Loma Verde Rec Parkway plaza Salt Creek Baseball Montevalle Norman Park	Loma Verde Recreation Center Parkway Salt Creek Recreation Center Park or Other Montevalle Recreation Center Norman Park Senior Center	
213 214 215 216 217 218 219	Loma Verde Rec Parkway plaza Salt Creek Baseball Montevalle Norman Park Loma Verde recreation	Loma Verde Recreation Center Parkway Salt Creek Recreation Center Park or Other Montevalle Recreation Center Norman Park Senior Center Loma Verde Recreation Center	
213 214 215 216 217 218 219 220	Loma Verde Rec Parkway plaza Salt Creek Baseball Montevalle Norman Park Loma Verde recreation salt creek	Loma Verde Recreation Center Parkway Salt Creek Recreation Center Park or Other Montevalle Recreation Center Norman Park Senior Center Loma Verde Recreation Center Salt Creek Recreation Center	
213 214 215 216 217 218 219 220 221	Loma Verde Rec Parkway plaza Salt Creek Baseball Montevalle Norman Park Loma Verde recreation salt creek veterans rec center	Loma Verde Recreation Center Parkway Salt Creek Recreation Center Park or Other Montevalle Recreation Center Norman Park Senior Center Loma Verde Recreation Center Salt Creek Recreation Center Veterans Recreation Center	
213 214 215 216 217 218 219 220 221	Loma Verde Rec Parkway plaza Salt Creek Baseball Montevalle Norman Park Loma Verde recreation salt creek veterans rec center Heritage	Loma Verde Recreation Center Parkway Salt Creek Recreation Center Park or Other Montevalle Recreation Center Norman Park Senior Center Loma Verde Recreation Center Salt Creek Recreation Center Veterans Recreation Center Heritage Recreation Center	
213 214 215 216 217 218 219 220 221 222 223	Loma Verde Rec Parkway plaza Salt Creek Baseball Montevalle Norman Park Loma Verde recreation salt creek veterans rec center Heritage loma verde	Loma Verde Recreation Center Parkway Salt Creek Recreation Center Park or Other Montevalle Recreation Center Norman Park Senior Center Loma Verde Recreation Center Salt Creek Recreation Center Veterans Recreation Center Heritage Recreation Center Loma Verde	
213 214 215 216 217 218 219 220 221 222 223	Loma Verde Rec Parkway plaza Salt Creek Baseball Montevalle Norman Park Loma Verde recreation salt creek veterans rec center Heritage loma verde parkway gym	Loma Verde Recreation Center Parkway Salt Creek Recreation Center Park or Other Montevalle Recreation Center Norman Park Senior Center Loma Verde Recreation Center Salt Creek Recreation Center Veterans Recreation Center Heritage Recreation Center Loma Verde Parkway Gymnasium	
213 214 215 216 217 218 219 220 221 222 223 224 225	Loma Verde Rec Parkway plaza Salt Creek Baseball Montevalle Norman Park Loma Verde recreation salt creek veterans rec center Heritage loma verde parkway gym Parkway aquatics	Loma Verde Recreation Center Parkway Salt Creek Recreation Center Park or Other Montevalle Recreation Center Norman Park Senior Center Loma Verde Recreation Center Salt Creek Recreation Center Veterans Recreation Center Heritage Recreation Center Loma Verde Parkway Gymnasium Parkway Aquatic Center	
213 214 215 216 217 218 219 220 221 222 223 224 225 226	Loma Verde Rec Parkway plaza Salt Creek Baseball Montevalle Norman Park Loma Verde recreation salt creek veterans rec center Heritage loma verde parkway gym Parkway aquatics No Answer	Loma Verde Recreation Center Parkway Salt Creek Recreation Center Park or Other Montevalle Recreation Center Norman Park Senior Center Loma Verde Recreation Center Salt Creek Recreation Center Veterans Recreation Center Heritage Recreation Center Loma Verde Parkway Gymnasium Parkway Aquatic Center NA	
213 214 215 216 217 218 219 220 221 222 223 224 225 226	Loma Verde Rec Parkway plaza Salt Creek Baseball Montevalle Norman Park Loma Verde recreation salt creek veterans rec center Heritage loma verde parkway gym Parkway aquatics No Answer Veterans	Loma Verde Recreation Center Parkway Salt Creek Recreation Center Park or Other Montevalle Recreation Center Norman Park Senior Center Loma Verde Recreation Center Salt Creek Recreation Center Veterans Recreation Center Heritage Recreation Center Loma Verde Parkway Gymnasium Parkway Aquatic Center NA Veterans Recreation Center	
213 214 215 216 217 218 219 220 221 222 223 224 225 226 227 228	Loma Verde Rec Parkway plaza Salt Creek Baseball Montevalle Norman Park Loma Verde recreation salt creek veterans rec center Heritage loma verde parkway gym Parkway aquatics No Answer Veterans Memorial Park	Loma Verde Recreation Center Parkway Salt Creek Recreation Center Park or Other Montevalle Recreation Center Norman Park Senior Center Loma Verde Recreation Center Salt Creek Recreation Center Veterans Recreation Center Heritage Recreation Center Loma Verde Parkway Gymnasium Parkway Aquatic Center NA Veterans Recreation Center Memorial Bowl	
213 214 215 216 217 218 219 220 221 222 223 224 225 226 227 228	Loma Verde Rec Parkway plaza Salt Creek Baseball Montevalle Norman Park Loma Verde recreation salt creek veterans rec center Heritage loma verde parkway gym Parkway aquatics No Answer Veterans Memorial Park salt creek	Loma Verde Recreation Center Parkway Salt Creek Recreation Center Park or Other Montevalle Recreation Center Norman Park Senior Center Loma Verde Recreation Center Salt Creek Recreation Center Veterans Recreation Center Heritage Recreation Center Loma Verde Parkway Gymnasium Parkway Aquatic Center NA Veterans Recreation Center Memorial Bowl Salt Creek Recreation Center	
213 214 215 216 217 218 219 220 221 222 223 224 225 226 227 228 229	Loma Verde Rec Parkway plaza Salt Creek Baseball Montevalle Norman Park Loma Verde recreation salt creek veterans rec center Heritage loma verde parkway gym Parkway aquatics No Answer Veterans Memorial Park salt creek Otay Recreation	Loma Verde Recreation Center Parkway Salt Creek Recreation Center Park or Other Montevalle Recreation Center Norman Park Senior Center Loma Verde Recreation Center Salt Creek Recreation Center Veterans Recreation Center Heritage Recreation Center Loma Verde Parkway Gymnasium Parkway Aquatic Center NA Veterans Recreation Center Memorial Bowl Salt Creek Recreation Center	
213 214 215 216 217 218 219 220 221 222 223 224 225 226 227 228 229 230 231	Loma Verde Rec Parkway plaza Salt Creek Baseball Montevalle Norman Park Loma Verde recreation salt creek veterans rec center Heritage loma verde parkway gym Parkway aquatics No Answer Veterans Memorial Park salt creek Otay Recreation Chula Vista woman's Club	Loma Verde Recreation Center Parkway Salt Creek Recreation Center Park or Other Montevalle Recreation Center Norman Park Senior Center Loma Verde Recreation Center Salt Creek Recreation Center Veterans Recreation Center Heritage Recreation Center Loma Verde Parkway Gymnasium Parkway Aquatic Center NA Veterans Recreation Center Memorial Bowl Salt Creek Recreation Center Otay Recreation Center Chula Vista Woman's Club	Other
213 214 215 216 217 218 219 220 221 222 223 224 225 226 227 228 229 230 231	Loma Verde Rec Parkway plaza Salt Creek Baseball Montevalle Norman Park Loma Verde recreation salt creek veterans rec center Heritage loma verde parkway gym Parkway aquatics No Answer Veterans Memorial Park salt creek Otay Recreation	Loma Verde Recreation Center Parkway Salt Creek Recreation Center Park or Other Montevalle Recreation Center Norman Park Senior Center Loma Verde Recreation Center Salt Creek Recreation Center Veterans Recreation Center Heritage Recreation Center Loma Verde Parkway Gymnasium Parkway Aquatic Center NA Veterans Recreation Center Memorial Bowl Salt Creek Recreation Center	
213 214 215 216 217 218 219 220 221 222 223 224 225 226 227 228 229 230 231	Loma Verde Rec Parkway plaza Salt Creek Baseball Montevalle Norman Park Loma Verde recreation salt creek veterans rec center Heritage loma verde parkway gym Parkway aquatics No Answer Veterans Memorial Park salt creek Otay Recreation Chula Vista woman's Club	Loma Verde Recreation Center Parkway Salt Creek Recreation Center Park or Other Montevalle Recreation Center Norman Park Senior Center Loma Verde Recreation Center Salt Creek Recreation Center Veterans Recreation Center Heritage Recreation Center Loma Verde Parkway Gymnasium Parkway Aquatic Center NA Veterans Recreation Center Memorial Bowl Salt Creek Recreation Center Otay Recreation Center Chula Vista Woman's Club	Other Rohr Park
213 214 215 216 217 218 219 220 221 222 223 224 225 226 227 228 229 230 231 232	Loma Verde Rec Parkway plaza Salt Creek Baseball Montevalle Norman Park Loma Verde recreation salt creek veterans rec center Heritage Ioma verde parkway gym Parkway aquatics No Answer Veterans Memorial Park salt creek Otay Recreation Chula Vista woman's Club Rohr	Loma Verde Recreation Center Parkway Salt Creek Recreation Center Park or Other Montevalle Recreation Center Norman Park Senior Center Loma Verde Recreation Center Salt Creek Recreation Center Veterans Recreation Center Heritage Recreation Center Loma Verde Parkway Gymnasium Parkway Aquatic Center NA Veterans Recreation Center Memorial Bowl Salt Creek Recreation Center Otay Recreation Center Chula Vista Woman's Club Park or Other	Other
213 214 215 216 217 218 219 220 221 222 223 224 225 226 227 228 229 230 231 232	Loma Verde Rec Parkway plaza Salt Creek Baseball Montevalle Norman Park Loma Verde recreation salt creek veterans rec center Heritage Ioma verde parkway gym Parkway aquatics No Answer Veterans Memorial Park salt creek Otay Recreation Chula Vista woman's Club Rohr Ioma verde	Loma Verde Recreation Center Parkway Salt Creek Recreation Center Park or Other Montevalle Recreation Center Norman Park Senior Center Loma Verde Recreation Center Salt Creek Recreation Center Veterans Recreation Center Heritage Recreation Center Loma Verde Parkway Gymnasium Parkway Aquatic Center NA Veterans Recreation Center Memorial Bowl Salt Creek Recreation Center Otay Recreation Center Chula Vista Woman's Club Park or Other Loma Verde	Other Rohr Park
213 214 215 216 217 218 219 220 221 222 223 224 225 226 227 228 229 230 231 232 233 234 235	Loma Verde Rec Parkway plaza Salt Creek Baseball Montevalle Norman Park Loma Verde recreation salt creek veterans rec center Heritage Ioma verde parkway gym Parkway aquatics No Answer Veterans Memorial Park salt creek Otay Recreation Chula Vista woman's Club Rohr Ioma verde Park Montevalle	Loma Verde Recreation Center Parkway Salt Creek Recreation Center Park or Other Montevalle Recreation Center Norman Park Senior Center Loma Verde Recreation Center Salt Creek Recreation Center Veterans Recreation Center Heritage Recreation Center Loma Verde Parkway Gymnasium Parkway Aquatic Center NA Veterans Recreation Center Memorial Bowl Salt Creek Recreation Center Otay Recreation Center Chula Vista Woman's Club Park or Other Loma Verde Park or Other	Other Rohr Park
213 214 215 216 217 218 219 220 221 222 223 224 225 226 227 228 229 230 231 232 233 234 235 236	Loma Verde Rec Parkway plaza Salt Creek Baseball Montevalle Norman Park Loma Verde recreation salt creek veterans rec center Heritage Ioma verde parkway gym Parkway aquatics No Answer Veterans Memorial Park salt creek Otay Recreation Chula Vista woman's Club Rohr Ioma verde Park Montevalle No Answer	Loma Verde Recreation Center Parkway Salt Creek Recreation Center Park or Other Montevalle Recreation Center Norman Park Senior Center Loma Verde Recreation Center Salt Creek Recreation Center Veterans Recreation Center Heritage Recreation Center Loma Verde Parkway Gymnasium Parkway Aquatic Center NA Veterans Recreation Center Memorial Bowl Salt Creek Recreation Center Otay Recreation Center Chula Vista Woman's Club Park or Other Loma Verde Park or Other Montevalle Recreation Center	Other Rohr Park
213 214 215 216 217 218 219 220 221 222 223 224 225 226 227 228 229 230 231 232 233 234 235 236 237	Loma Verde Rec Parkway plaza Salt Creek Baseball Montevalle Norman Park Loma Verde recreation salt creek veterans rec center Heritage loma verde parkway gym Parkway aquatics No Answer Veterans Memorial Park salt creek Otay Recreation Chula Vista woman's Club Rohr loma verde Park Montevalle No Answer	Loma Verde Recreation Center Parkway Salt Creek Recreation Center Park or Other Montevalle Recreation Center Norman Park Senior Center Loma Verde Recreation Center Salt Creek Recreation Center Veterans Recreation Center Heritage Recreation Center Loma Verde Parkway Gymnasium Parkway Aquatic Center NA Veterans Recreation Center Memorial Bowl Salt Creek Recreation Center Otay Recreation Center Chula Vista Woman's Club Park or Other Loma Verde Park or Other Montevalle Recreation Center NA Loma Verde	Other Rohr Park
213 214 215 216 217 218 219 220 221 222 223 224 225 226 227 228 229 230 231 232 233 234 235 236 237	Loma Verde Rec Parkway plaza Salt Creek Baseball Montevalle Norman Park Loma Verde recreation salt creek veterans rec center Heritage loma verde parkway gym Parkway aquatics No Answer Veterans Memorial Park salt creek Otay Recreation Chula Vista woman's Club Rohr loma verde Park Montevalle No Answer loma verde No Answer	Loma Verde Recreation Center Parkway Salt Creek Recreation Center Park or Other Montevalle Recreation Center Norman Park Senior Center Loma Verde Recreation Center Salt Creek Recreation Center Veterans Recreation Center Heritage Recreation Center Loma Verde Parkway Gymnasium Parkway Aquatic Center NA Veterans Recreation Center Memorial Bowl Salt Creek Recreation Center Otay Recreation Center Chula Vista Woman's Club Park or Other Loma Verde Park or Other Montevalle Recreation Center NA Loma Verde NA	Other Rohr Park
213 214 215 216 217 218 219 220 221 222 223 224 225 226 227 228 229 230 231 231 232 233 234 235 236 237	Loma Verde Rec Parkway plaza Salt Creek Baseball Montevalle Norman Park Loma Verde recreation salt creek veterans rec center Heritage loma verde parkway gym Parkway aquatics No Answer Veterans Memorial Park salt creek Otay Recreation Chula Vista woman's Club Rohr loma verde Park Montevalle No Answer loma verde No Answer Parkway	Loma Verde Recreation Center Parkway Salt Creek Recreation Center Park or Other Montevalle Recreation Center Norman Park Senior Center Loma Verde Recreation Center Salt Creek Recreation Center Veterans Recreation Center Heritage Recreation Center Loma Verde Parkway Gymnasium Parkway Aquatic Center NA Veterans Recreation Center Memorial Bowl Salt Creek Recreation Center Otay Recreation Center Chula Vista Woman's Club Park or Other Loma Verde Park or Other Montevalle Recreation Center NA Loma Verde NA Parkway	Other Rohr Park
213 214 215 216 217 218 219 220 221 222 223 224 225 226 227 228 229 230 231 232 233 234 235 236 237 238 239 240	Loma Verde Rec Parkway plaza Salt Creek Baseball Montevalle Norman Park Loma Verde recreation salt creek veterans rec center Heritage loma verde parkway gym Parkway aquatics No Answer Veterans Memorial Park salt creek Otay Recreation Chula Vista woman's Club Rohr loma verde Park Montevalle No Answer loma verde No Answer Veterans	Loma Verde Recreation Center Parkway Salt Creek Recreation Center Park or Other Montevalle Recreation Center Norman Park Senior Center Loma Verde Recreation Center Salt Creek Recreation Center Veterans Recreation Center Heritage Recreation Center Loma Verde Parkway Gymnasium Parkway Aquatic Center NA Veterans Recreation Center Memorial Bowl Salt Creek Recreation Center Otay Recreation Center Chula Vista Woman's Club Park or Other Loma Verde Park or Other Montevalle Recreation Center NA Loma Verde NA Parkway Salt Creek Recreation Center	Other Rohr Park
213 214 215 216 217 218 219 220 221 222 223 224 225 226 227 228 229 230 231 232 233 234 235 236 237 238 239 240 241	Loma Verde Rec Parkway plaza Salt Creek Baseball Montevalle Norman Park Loma Verde recreation salt creek veterans rec center Heritage loma verde parkway gym Parkway aquatics No Answer Veterans Memorial Park salt creek Otay Recreation Chula Vista woman's Club Rohr loma verde Park Montevalle No Answer loma verde No Answer Parkway	Loma Verde Recreation Center Parkway Salt Creek Recreation Center Park or Other Montevalle Recreation Center Norman Park Senior Center Loma Verde Recreation Center Salt Creek Recreation Center Veterans Recreation Center Heritage Recreation Center Loma Verde Parkway Gymnasium Parkway Aquatic Center NA Veterans Recreation Center Memorial Bowl Salt Creek Recreation Center Otay Recreation Center Chula Vista Woman's Club Park or Other Loma Verde Park or Other Montevalle Recreation Center NA Loma Verde NA Parkway Salt Creek Recreation Center	Other Rohr Park

2/13	Heritage Recreation Center	Heritage Recreation Center	
	No Answer	NA	
		Parkway Gymnasium	
	Golf	Park or Other	Other
	Montevalle	Montevalle Recreation Center	Otilei
	Parkway all parks	Parkway Park or Other	Parks
	Chula Vista Woman's club	Chula Vista Woman's Club	Faiks
	Soccer Fields	Soccer Fields	
		Parkway Aquatic Center	
	Veterans	Veterans Recreation Center	
	Loma Verde Aquatic	Loma Verde Aquatic Center	Other
	Yoga Loma Verde	Park or Other	Other
		Loma Verde	
	Memorial Bowl	Memorial Bowl	
	No Answer	NA	
		Montevalle Recreation Center	
	Mountain Hawk Park	Park or Other	Mountain Hawk Park
	Parkway Gymnasium - OPEN to pub		
		Salt Creek Recreation Center	
		Mt. San Miguel Park	
		Memorial Bowl	
	Parks	Park or Other	Parks
	Salt creek gym	Salt Creek Recreation Center	
	veterans rec center	Veterans Recreation Center	
	No Answer	NA	
269	Loma Verde Aquatic Center	Loma Verde Aquatic Center	
	Park view community center	Park or Other	Other
	No Answer	NA	
	Salt Creek Recreation Center	Salt Creek Recreation Center	
	Salt Creek Recreation Center	Salt Creek Recreation Center	
	Parkway Aquatic Center	Parkway Aquatic Center	
	parkway aquatic	Parkway Aquatic Center	
	Any near 91910	Park or Other	Parks
	No Answer	NA	
278		Park or Other	Chula Vista Community Park
	Chula Vista Park (next to Eastlake H		
279	montevalle	Montevalle Recreation Center	, ,
279 280	montevalle Youth baseball	Montevalle Recreation Center Youth Baseball/softball diamonds	, ,
279 280 281	montevalle Youth baseball Parkway Community	Montevalle Recreation Center Youth Baseball/softball diamonds Parkway Community Center	
279 280 281 282	montevalle Youth baseball Parkway Community No Answer	Montevalle Recreation Center Youth Baseball/softball diamonds Parkway Community Center NA	
279 280 281 282 283	montevalle Youth baseball Parkway Community No Answer Rec centers	Montevalle Recreation Center Youth Baseball/softball diamonds Parkway Community Center NA Park or Other	Other
279 280 281 282 283 284	montevalle Youth baseball Parkway Community No Answer Rec centers Adult baseball	Montevalle Recreation Center Youth Baseball/softball diamonds Parkway Community Center NA Park or Other Adult Baseball/Softball Diamonds	
279 280 281 282 283 284 285	montevalle Youth baseball Parkway Community No Answer Rec centers Adult baseball No Answer	Montevalle Recreation Center Youth Baseball/softball diamonds Parkway Community Center NA Park or Other Adult Baseball/Softball Diamonds NA	
279 280 281 282 283 284 285 286	montevalle Youth baseball Parkway Community No Answer Rec centers Adult baseball No Answer Soccer field	Montevalle Recreation Center Youth Baseball/softball diamonds Parkway Community Center NA Park or Other Adult Baseball/Softball Diamonds NA Soccer Fields	
279 280 281 282 283 284 285 286 287	montevalle Youth baseball Parkway Community No Answer Rec centers Adult baseball No Answer Soccer field Salt Creek center	Montevalle Recreation Center Youth Baseball/softball diamonds Parkway Community Center NA Park or Other Adult Baseball/Softball Diamonds NA Soccer Fields Salt Creek Recreation Center	
279 280 281 282 283 284 285 286 287 288	montevalle Youth baseball Parkway Community No Answer Rec centers Adult baseball No Answer Soccer field Salt Creek center Loma Verde	Montevalle Recreation Center Youth Baseball/softball diamonds Parkway Community Center NA Park or Other Adult Baseball/Softball Diamonds NA Soccer Fields Salt Creek Recreation Center Loma Verde	
279 280 281 282 283 284 285 286 287 288	montevalle Youth baseball Parkway Community No Answer Rec centers Adult baseball No Answer Soccer field Salt Creek center Loma Verde Parkway Rec.	Montevalle Recreation Center Youth Baseball/softball diamonds Parkway Community Center NA Park or Other Adult Baseball/Softball Diamonds NA Soccer Fields Salt Creek Recreation Center Loma Verde Parkway Community Center	
279 280 281 282 283 284 285 286 287 288 289	montevalle Youth baseball Parkway Community No Answer Rec centers Adult baseball No Answer Soccer field Salt Creek center Loma Verde Parkway Rec. Salt Creek	Montevalle Recreation Center Youth Baseball/softball diamonds Parkway Community Center NA Park or Other Adult Baseball/Softball Diamonds NA Soccer Fields Salt Creek Recreation Center Loma Verde Parkway Community Center Salt Creek Recreation Center	
279 280 281 282 283 284 285 286 287 288 289 290	montevalle Youth baseball Parkway Community No Answer Rec centers Adult baseball No Answer Soccer field Salt Creek center Loma Verde Parkway Rec. Salt Creek Heritage	Montevalle Recreation Center Youth Baseball/softball diamonds Parkway Community Center NA Park or Other Adult Baseball/Softball Diamonds NA Soccer Fields Salt Creek Recreation Center Loma Verde Parkway Community Center Salt Creek Recreation Center Heritage Recreation Center	
279 280 281 282 283 284 285 286 287 288 289 290 291	montevalle Youth baseball Parkway Community No Answer Rec centers Adult baseball No Answer Soccer field Salt Creek center Loma Verde Parkway Rec. Salt Creek Heritage Parkway Gym	Montevalle Recreation Center Youth Baseball/softball diamonds Parkway Community Center NA Park or Other Adult Baseball/Softball Diamonds NA Soccer Fields Salt Creek Recreation Center Loma Verde Parkway Community Center Salt Creek Recreation Center Heritage Recreation Center Parkway Gymnasium	
279 280 281 282 283 284 285 286 287 288 289 290 291 292	montevalle Youth baseball Parkway Community No Answer Rec centers Adult baseball No Answer Soccer field Salt Creek center Loma Verde Parkway Rec. Salt Creek Heritage Parkway Gym Loma Verde Recreation	Montevalle Recreation Center Youth Baseball/softball diamonds Parkway Community Center NA Park or Other Adult Baseball/Softball Diamonds NA Soccer Fields Salt Creek Recreation Center Loma Verde Parkway Community Center Salt Creek Recreation Center Heritage Recreation Center Parkway Gymnasium Loma Verde Recreation Center	
279 280 281 282 283 284 285 286 287 288 289 290 291 292 293	montevalle Youth baseball Parkway Community No Answer Rec centers Adult baseball No Answer Soccer field Salt Creek center Loma Verde Parkway Rec. Salt Creek Heritage Parkway Gym Loma Verde Recreation Heritage	Montevalle Recreation Center Youth Baseball/softball diamonds Parkway Community Center NA Park or Other Adult Baseball/Softball Diamonds NA Soccer Fields Salt Creek Recreation Center Loma Verde Parkway Community Center Salt Creek Recreation Center Heritage Recreation Center Parkway Gymnasium Loma Verde Recreation Center Heritage Recreation Center	
279 280 281 282 283 284 285 286 287 288 299 290 291 292 293 294 295	montevalle Youth baseball Parkway Community No Answer Rec centers Adult baseball No Answer Soccer field Salt Creek center Loma Verde Parkway Rec. Salt Creek Heritage Parkway Gym Loma Verde Recreation Heritage Loma Verde Recreation Center	Montevalle Recreation Center Youth Baseball/softball diamonds Parkway Community Center NA Park or Other Adult Baseball/Softball Diamonds NA Soccer Fields Salt Creek Recreation Center Loma Verde Parkway Community Center Salt Creek Recreation Center Heritage Recreation Center Parkway Gymnasium Loma Verde Recreation Center Heritage Recreation Center Heritage Recreation Center Loma Verde Recreation Center Heritage Recreation Center Loma Verde Recreation Center	
279 280 281 282 283 284 285 286 287 288 290 291 292 293 294 295	montevalle Youth baseball Parkway Community No Answer Rec centers Adult baseball No Answer Soccer field Salt Creek center Loma Verde Parkway Rec. Salt Creek Heritage Parkway Gym Loma Verde Recreation Heritage Loma Verde Recreation Center OTAY Rec	Montevalle Recreation Center Youth Baseball/softball diamonds Parkway Community Center NA Park or Other Adult Baseball/Softball Diamonds NA Soccer Fields Salt Creek Recreation Center Loma Verde Parkway Community Center Salt Creek Recreation Center Heritage Recreation Center Parkway Gymnasium Loma Verde Recreation Center Heritage Recreation Center Heritage Recreation Center Loma Verde Recreation Center Heritage Recreation Center Loma Verde Recreation Center Loma Verde Recreation Center	
279 280 281 282 283 284 285 286 287 288 299 291 292 293 294 295 296	montevalle Youth baseball Parkway Community No Answer Rec centers Adult baseball No Answer Soccer field Salt Creek center Loma Verde Parkway Rec. Salt Creek Heritage Parkway Gym Loma Verde Recreation Heritage Loma Verde Recreation Center OTAY Rec monte valle	Montevalle Recreation Center Youth Baseball/softball diamonds Parkway Community Center NA Park or Other Adult Baseball/Softball Diamonds NA Soccer Fields Salt Creek Recreation Center Loma Verde Parkway Community Center Salt Creek Recreation Center Heritage Recreation Center Heritage Recreation Center Parkway Gymnasium Loma Verde Recreation Center Heritage Recreation Center Heritage Recreation Center Under Verde Recreation Center Loma Verde Recreation Center Loma Verde Recreation Center Loma Verde Recreation Center Otay Recreation Center Montevalle Recreation Center	
279 280 281 282 283 284 285 286 287 288 299 291 292 293 294 295 296 297	montevalle Youth baseball Parkway Community No Answer Rec centers Adult baseball No Answer Soccer field Salt Creek center Loma Verde Parkway Rec. Salt Creek Heritage Parkway Gym Loma Verde Recreation Heritage Loma Verde Recreation Center OTAY Rec monte valle Loma Verde	Montevalle Recreation Center Youth Baseball/softball diamonds Parkway Community Center NA Park or Other Adult Baseball/Softball Diamonds NA Soccer Fields Salt Creek Recreation Center Loma Verde Parkway Community Center Salt Creek Recreation Center Heritage Recreation Center Heritage Recreation Center Parkway Gymnasium Loma Verde Recreation Center Heritage Recreation Center Heritage Recreation Center Unma Verde Recreation Center Loma Verde Recreation Center Loma Verde Recreation Center Montevalle Recreation Center Loma Verde	
279 280 281 282 283 284 285 286 287 288 299 291 292 293 294 295 296 297 298	montevalle Youth baseball Parkway Community No Answer Rec centers Adult baseball No Answer Soccer field Salt Creek center Loma Verde Parkway Rec. Salt Creek Heritage Parkway Gym Loma Verde Recreation Heritage Loma Verde Recreation Center OTAY Rec monte valle Loma Verde Otay park	Montevalle Recreation Center Youth Baseball/softball diamonds Parkway Community Center NA Park or Other Adult Baseball/Softball Diamonds NA Soccer Fields Salt Creek Recreation Center Loma Verde Parkway Community Center Salt Creek Recreation Center Heritage Recreation Center Heritage Recreation Center Parkway Gymnasium Loma Verde Recreation Center Heritage Recreation Center Heritage Recreation Center Uma Verde Recreation Center Cotay Recreation Center Montevalle Recreation Center Loma Verde Otay Recreation Center	
279 280 281 282 283 284 285 286 287 288 289 290 291 292 293 294 295 296 297 298 299 300	montevalle Youth baseball Parkway Community No Answer Rec centers Adult baseball No Answer Soccer field Salt Creek center Loma Verde Parkway Rec. Salt Creek Heritage Parkway Gym Loma Verde Recreation Heritage Loma Verde Recreation Center OTAY Rec monte valle Loma Verde Otay park Youth Baseball Diamonds	Montevalle Recreation Center Youth Baseball/softball diamonds Parkway Community Center NA Park or Other Adult Baseball/Softball Diamonds NA Soccer Fields Salt Creek Recreation Center Loma Verde Parkway Community Center Salt Creek Recreation Center Heritage Recreation Center Heritage Recreation Center Parkway Gymnasium Loma Verde Recreation Center Heritage Recreation Center Heritage Recreation Center Uma Verde Recreation Center Cotay Recreation Center Montevalle Recreation Center Loma Verde Otay Recreation Center Vouth Baseball/softball diamonds	
279 280 281 282 283 284 285 286 287 288 289 290 291 292 293 294 295 296 297 298 299 300 301	montevalle Youth baseball Parkway Community No Answer Rec centers Adult baseball No Answer Soccer field Salt Creek center Loma Verde Parkway Rec. Salt Creek Heritage Parkway Gym Loma Verde Recreation Heritage Loma Verde Recreation Center OTAY Rec monte valle Loma Verde Otay park Youth Baseball Diamonds montevalle	Montevalle Recreation Center Youth Baseball/softball diamonds Parkway Community Center NA Park or Other Adult Baseball/Softball Diamonds NA Soccer Fields Salt Creek Recreation Center Loma Verde Parkway Community Center Salt Creek Recreation Center Heritage Recreation Center Uma Verde Recreation Center Heritage Recreation Center Homa Verde Recreation Center Loma Verde Recreation Center Otay Recreation Center Loma Verde Otay Recreation Center Youth Baseball/softball diamonds Montevalle Recreation Center	Other
279 280 281 282 283 284 285 286 287 288 289 290 291 292 293 294 295 296 297 298 299 300 301 302	montevalle Youth baseball Parkway Community No Answer Rec centers Adult baseball No Answer Soccer field Salt Creek center Loma Verde Parkway Rec. Salt Creek Heritage Parkway Gym Loma Verde Recreation Heritage Loma Verde Recreation Center OTAY Rec monte valle Loma Verde Otay park Youth Baseball Diamonds montevalle Rice Canyon	Montevalle Recreation Center Youth Baseball/softball diamonds Parkway Community Center NA Park or Other Adult Baseball/Softball Diamonds NA Soccer Fields Salt Creek Recreation Center Loma Verde Parkway Community Center Salt Creek Recreation Center Heritage Recreation Center Heritage Recreation Center Parkway Gymnasium Loma Verde Recreation Center Heritage Recreation Center Heritage Recreation Center Uma Verde Recreation Center Homa Verde Recreation Center Loma Verde Recreation Center Otay Recreation Center Montevalle Recreation Center Loma Verde Otay Recreation Center Youth Baseball/softball diamonds Montevalle Recreation Center Park or Other	
279 280 281 282 283 284 285 286 287 288 289 290 291 292 293 294 295 296 297 298 299 300 301 302 303	montevalle Youth baseball Parkway Community No Answer Rec centers Adult baseball No Answer Soccer field Salt Creek center Loma Verde Parkway Rec. Salt Creek Heritage Parkway Gym Loma Verde Recreation Heritage Loma Verde Recreation Center OTAY Rec monte valle Loma Verde Otay park Youth Baseball Diamonds montevalle	Montevalle Recreation Center Youth Baseball/softball diamonds Parkway Community Center NA Park or Other Adult Baseball/Softball Diamonds NA Soccer Fields Salt Creek Recreation Center Loma Verde Parkway Community Center Salt Creek Recreation Center Heritage Recreation Center Uma Verde Recreation Center Heritage Recreation Center Homa Verde Recreation Center Loma Verde Recreation Center Otay Recreation Center Loma Verde Otay Recreation Center Youth Baseball/softball diamonds Montevalle Recreation Center	Other

205	Veterans Rec Ctr.	Veterans Recreation Center	
	Montevalle	Montevalle Recreation Center	
	No Answer	NA	
	No Answer	NA	
	Loma verde	Loma Verde	Di Di Di
	Discovery Rice Canyon	Park or Other	Discovery Rice Canyon Park
311		NA	
	gimnasio parkway	Parkway Gymnasium	
	Memorial Bowl	Memorial Bowl	
	No Answer	NA	
315	heritage	Heritage Recreation Center	
316	Loma Verde	Loma Verde	
317	Montevalle	Montevalle Recreation Center	
318	Montevalle	Montevalle Recreation Center	
319	Parkway Community Center	Parkway Community Center	
320	No Answer	NA	
321	Montevalle	Montevalle Recreation Center	
	Memorial Bowl	Memorial Bowl	
	Montevalle	Montevalle Recreation Center	
	parkway aquatic center	Parkway Aquatic Center	
	Centro Recreativo LOma Verde	Loma Verde Recreation Center	
	Salk Creek	Salt Creek Recreation Center	
	Loma Verde Recreation Center	Loma Verde Recreation Center	
	Parkway	Parkway	
	No Answer	NA	
		Parkway	
	Parkway	NA	
	No Answer		
	Norman Park	Norman Park Senior Center	
	Memorial Bowl	Memorial Bowl	
	Veterans Recreation	Veterans Recreation Center	
	Montevalle	Montevalle Recreation Center	
	Parkway	Parkway	
3371	Open Space Preserves	Park or Other	Other
338	Arts, drawing	Park or Other	Other
338 339	LOMA VERDE AQUATIC CENTER	Loma Verde Aquatic Center	Other
338 339 340	LOMA VERDE AQUATIC CENTER Montevalle	Loma Verde Aquatic Center Montevalle Recreation Center	Other
338 339 340 341	LOMA VERDE AQUATIC CENTER Montevalle loma verde aquatics	Loma Verde Aquatic Center Montevalle Recreation Center Loma Verde Aquatic Center	Other
338 339 340 341 342	LOMA VERDE AQUATIC CENTER Montevalle loma verde aquatics No Answer	Loma Verde Aquatic Center Montevalle Recreation Center Loma Verde Aquatic Center NA	Other
338 339 340 341 342 343	LOMA VERDE AQUATIC CENTER Montevalle loma verde aquatics No Answer Rec centers	Loma Verde Aquatic Center Montevalle Recreation Center Loma Verde Aquatic Center NA Park or Other	Other
338 339 340 341 342 343 344	LOMA VERDE AQUATIC CENTER Montevalle loma verde aquatics No Answer Rec centers Veterans Recreation	Loma Verde Aquatic Center Montevalle Recreation Center Loma Verde Aquatic Center NA Park or Other Veterans Recreation Center	
338 339 340 341 342 343 344	LOMA VERDE AQUATIC CENTER Montevalle loma verde aquatics No Answer Rec centers	Loma Verde Aquatic Center Montevalle Recreation Center Loma Verde Aquatic Center NA Park or Other Veterans Recreation Center Otay Recreation Center	
338 339 340 341 342 343 344 345 346	LOMA VERDE AQUATIC CENTER Montevalle loma verde aquatics No Answer Rec centers Veterans Recreation Otay Recreation Center (Centro Rec Salt Creek	Loma Verde Aquatic Center Montevalle Recreation Center Loma Verde Aquatic Center NA Park or Other Veterans Recreation Center Otay Recreation Center Salt Creek Recreation Center	
338 339 340 341 342 343 344 345 346 347	LOMA VERDE AQUATIC CENTER Montevalle loma verde aquatics No Answer Rec centers Veterans Recreation Otay Recreation Center (Centro Rec Salt Creek Loma Verde Aquatic Center	Loma Verde Aquatic Center Montevalle Recreation Center Loma Verde Aquatic Center NA Park or Other Veterans Recreation Center Otay Recreation Center	
338 339 340 341 342 343 344 345 346 347	LOMA VERDE AQUATIC CENTER Montevalle loma verde aquatics No Answer Rec centers Veterans Recreation Otay Recreation Center (Centro Rec Salt Creek	Loma Verde Aquatic Center Montevalle Recreation Center Loma Verde Aquatic Center NA Park or Other Veterans Recreation Center Otay Recreation Center Salt Creek Recreation Center	
338 339 340 341 342 343 344 345 346 347 348 349	LOMA VERDE AQUATIC CENTER Montevalle loma verde aquatics No Answer Rec centers Veterans Recreation Otay Recreation Center (Centro Rec Salt Creek Loma Verde Aquatic Center Parkway Gym Parkway Rec.	Loma Verde Aquatic Center Montevalle Recreation Center Loma Verde Aquatic Center NA Park or Other Veterans Recreation Center Otay Recreation Center Salt Creek Recreation Center Loma Verde Aquatic Center Parkway Gymnasium Parkway Community Center	
338 339 340 341 342 343 344 345 346 347 348 349	LOMA VERDE AQUATIC CENTER Montevalle loma verde aquatics No Answer Rec centers Veterans Recreation Otay Recreation Center (Centro Rec Salt Creek Loma Verde Aquatic Center Parkway Gym	Loma Verde Aquatic Center Montevalle Recreation Center Loma Verde Aquatic Center NA Park or Other Veterans Recreation Center Otay Recreation Center Salt Creek Recreation Center Loma Verde Aquatic Center Parkway Gymnasium	
338 339 340 341 342 343 344 345 346 347 348 349 350 351	LOMA VERDE AQUATIC CENTER Montevalle loma verde aquatics No Answer Rec centers Veterans Recreation Otay Recreation Center (Centro Rec Salt Creek Loma Verde Aquatic Center Parkway Gym Parkway Rec. Mt. San Miguel Loma Verde	Loma Verde Aquatic Center Montevalle Recreation Center Loma Verde Aquatic Center NA Park or Other Veterans Recreation Center Otay Recreation Center Salt Creek Recreation Center Loma Verde Aquatic Center Parkway Gymnasium Parkway Community Center	
338 339 340 341 342 343 344 345 346 347 348 349 350 351	LOMA VERDE AQUATIC CENTER Montevalle loma verde aquatics No Answer Rec centers Veterans Recreation Otay Recreation Center (Centro Rec Salt Creek Loma Verde Aquatic Center Parkway Gym Parkway Rec. Mt. San Miguel	Loma Verde Aquatic Center Montevalle Recreation Center Loma Verde Aquatic Center NA Park or Other Veterans Recreation Center Otay Recreation Center Salt Creek Recreation Center Loma Verde Aquatic Center Parkway Gymnasium Parkway Community Center Mt. San Miguel Park	
338 339 340 341 342 343 344 345 346 347 348 349 350 351	LOMA VERDE AQUATIC CENTER Montevalle loma verde aquatics No Answer Rec centers Veterans Recreation Otay Recreation Center (Centro Rec Salt Creek Loma Verde Aquatic Center Parkway Gym Parkway Rec. Mt. San Miguel Loma Verde	Loma Verde Aquatic Center Montevalle Recreation Center Loma Verde Aquatic Center NA Park or Other Veterans Recreation Center Otay Recreation Center Salt Creek Recreation Center Loma Verde Aquatic Center Parkway Gymnasium Parkway Community Center Mt. San Miguel Park Loma Verde	
338 339 340 341 342 343 344 345 346 347 348 349 350 351 352 353	LOMA VERDE AQUATIC CENTER Montevalle loma verde aquatics No Answer Rec centers Veterans Recreation Otay Recreation Center (Centro Rec Salt Creek Loma Verde Aquatic Center Parkway Gym Parkway Rec. Mt. San Miguel Loma Verde No Answer	Loma Verde Aquatic Center Montevalle Recreation Center Loma Verde Aquatic Center NA Park or Other Veterans Recreation Center Otay Recreation Center Salt Creek Recreation Center Loma Verde Aquatic Center Parkway Gymnasium Parkway Community Center Mt. San Miguel Park Loma Verde NA	
338 339 340 341 342 343 344 345 346 347 348 349 350 351 352 353	LOMA VERDE AQUATIC CENTER Montevalle loma verde aquatics No Answer Rec centers Veterans Recreation Otay Recreation Center (Centro Rec Salt Creek Loma Verde Aquatic Center Parkway Gym Parkway Rec. Mt. San Miguel Loma Verde No Answer No Answer	Loma Verde Aquatic Center Montevalle Recreation Center Loma Verde Aquatic Center NA Park or Other Veterans Recreation Center Otay Recreation Center Salt Creek Recreation Center Loma Verde Aquatic Center Parkway Gymnasium Parkway Community Center Mt. San Miguel Park Loma Verde NA NA	
338 339 340 341 342 343 344 345 346 347 348 349 350 351 352 353 354 355	LOMA VERDE AQUATIC CENTER Montevalle loma verde aquatics No Answer Rec centers Veterans Recreation Otay Recreation Center (Centro Rec Salt Creek Loma Verde Aquatic Center Parkway Gym Parkway Rec. Mt. San Miguel Loma Verde No Answer No Answer Loma Verde Aquatic heritage	Loma Verde Aquatic Center Montevalle Recreation Center Loma Verde Aquatic Center NA Park or Other Veterans Recreation Center Otay Recreation Center Salt Creek Recreation Center Loma Verde Aquatic Center Parkway Gymnasium Parkway Community Center Mt. San Miguel Park Loma Verde NA NA Loma Verde Aquatic Center	
338 339 340 341 342 343 344 345 346 347 348 349 350 351 352 353 354 355	LOMA VERDE AQUATIC CENTER Montevalle Ioma verde aquatics No Answer Rec centers Veterans Recreation Otay Recreation Center (Centro Rec Salt Creek Loma Verde Aquatic Center Parkway Gym Parkway Rec. Mt. San Miguel Loma Verde No Answer No Answer Loma Verde Aquatic heritage No Answer	Loma Verde Aquatic Center Montevalle Recreation Center Loma Verde Aquatic Center NA Park or Other Veterans Recreation Center Otay Recreation Center Salt Creek Recreation Center Loma Verde Aquatic Center Parkway Gymnasium Parkway Community Center Mt. San Miguel Park Loma Verde NA NA Loma Verde Aquatic Center Heritage Recreation Center	
338 339 340 341 342 343 344 345 346 347 348 349 350 351 352 353 354 355 356 357	LOMA VERDE AQUATIC CENTER Montevalle Ioma verde aquatics No Answer Rec centers Veterans Recreation Otay Recreation Center (Centro Rec Salt Creek Loma Verde Aquatic Center Parkway Gym Parkway Rec. Mt. San Miguel Loma Verde No Answer No Answer Loma Verde Aquatic heritage No Answer Montevalle	Loma Verde Aquatic Center Montevalle Recreation Center Loma Verde Aquatic Center NA Park or Other Veterans Recreation Center Otay Recreation Center Salt Creek Recreation Center Loma Verde Aquatic Center Parkway Gymnasium Parkway Community Center Mt. San Miguel Park Loma Verde NA NA Loma Verde Aquatic Center Heritage Recreation Center NA Montevalle Recreation Center	
338 339 340 341 342 343 344 345 346 347 348 349 350 351 352 353 354 355 356 357	LOMA VERDE AQUATIC CENTER Montevalle loma verde aquatics No Answer Rec centers Veterans Recreation Otay Recreation Center (Centro Rec Salt Creek Loma Verde Aquatic Center Parkway Gym Parkway Rec. Mt. San Miguel Loma Verde No Answer No Answer Loma Verde Aquatic heritage No Answer Montevalle veterans	Loma Verde Aquatic Center Montevalle Recreation Center Loma Verde Aquatic Center NA Park or Other Veterans Recreation Center Otay Recreation Center Salt Creek Recreation Center Loma Verde Aquatic Center Parkway Gymnasium Parkway Community Center Mt. San Miguel Park Loma Verde NA NA Loma Verde Aquatic Center Heritage Recreation Center NA Montevalle Recreation Center Veterans Recreation Center	Other
338 339 340 341 342 343 344 345 346 347 348 349 350 351 352 353 354 355 356 357 358	LOMA VERDE AQUATIC CENTER Montevalle Ioma verde aquatics No Answer Rec centers Veterans Recreation Otay Recreation Center (Centro Rec Salt Creek Loma Verde Aquatic Center Parkway Gym Parkway Rec. Mt. San Miguel Loma Verde No Answer No Answer Loma Verde Aquatic heritage No Answer Montevalle veterans Chula Vista community	Loma Verde Aquatic Center Montevalle Recreation Center Loma Verde Aquatic Center NA Park or Other Veterans Recreation Center Otay Recreation Center Salt Creek Recreation Center Loma Verde Aquatic Center Parkway Gymnasium Parkway Community Center Mt. San Miguel Park Loma Verde NA NA Loma Verde Aquatic Center Heritage Recreation Center NA Montevalle Recreation Center Veterans Recreation Center Park or Other	
338 339 340 341 342 343 344 345 346 347 348 349 350 351 352 353 354 355 356 357 358 359	LOMA VERDE AQUATIC CENTER Montevalle Ioma verde aquatics No Answer Rec centers Veterans Recreation Otay Recreation Center (Centro Rec Salt Creek Loma Verde Aquatic Center Parkway Gym Parkway Rec. Mt. San Miguel Loma Verde No Answer No Answer Loma Verde Aquatic heritage No Answer Montevalle veterans Chula Vista community Salt creek	Loma Verde Aquatic Center Montevalle Recreation Center Loma Verde Aquatic Center NA Park or Other Veterans Recreation Center Otay Recreation Center Salt Creek Recreation Center Loma Verde Aquatic Center Parkway Gymnasium Parkway Community Center Mt. San Miguel Park Loma Verde NA NA Loma Verde Aquatic Center Heritage Recreation Center NA Montevalle Recreation Center Veterans Recreation Center Park or Other Salt Creek Recreation Center	Other
338 339 340 341 342 343 344 345 346 347 348 349 350 351 352 353 354 355 356 357 358 359 360 361	LOMA VERDE AQUATIC CENTER Montevalle loma verde aquatics No Answer Rec centers Veterans Recreation Otay Recreation Center (Centro Rec Salt Creek Loma Verde Aquatic Center Parkway Gym Parkway Rec. Mt. San Miguel Loma Verde No Answer No Answer Loma Verde Aquatic heritage No Answer Montevalle veterans Chula Vista community Salt creek Otay Rec Center	Loma Verde Aquatic Center Montevalle Recreation Center Loma Verde Aquatic Center NA Park or Other Veterans Recreation Center Otay Recreation Center Salt Creek Recreation Center Loma Verde Aquatic Center Parkway Gymnasium Parkway Community Center Mt. San Miguel Park Loma Verde NA NA Loma Verde Aquatic Center Heritage Recreation Center NA Montevalle Recreation Center Veterans Recreation Center Park or Other Salt Creek Recreation Center Otay Recreation Center	Other
338 339 340 341 342 343 344 345 346 347 348 349 350 351 352 353 354 355 356 357 358 359 360 361 362	LOMA VERDE AQUATIC CENTER Montevalle Ioma verde aquatics No Answer Rec centers Veterans Recreation Otay Recreation Center (Centro Rec Salt Creek Loma Verde Aquatic Center Parkway Gym Parkway Rec. Mt. San Miguel Loma Verde No Answer No Answer Loma Verde Aquatic heritage No Answer Montevalle veterans Chula Vista community Salt creek Otay Rec Center	Loma Verde Aquatic Center Montevalle Recreation Center Loma Verde Aquatic Center NA Park or Other Veterans Recreation Center Otay Recreation Center Salt Creek Recreation Center Loma Verde Aquatic Center Parkway Gymnasium Parkway Community Center Mt. San Miguel Park Loma Verde NA NA Loma Verde Aquatic Center Heritage Recreation Center NA Montevalle Recreation Center Veterans Recreation Center Park or Other Salt Creek Recreation Center Otay Recreation Center	Other
338 339 340 341 342 343 344 345 346 347 348 349 350 351 352 353 354 355 356 357 358 359 360 361 362 363	LOMA VERDE AQUATIC CENTER Montevalle loma verde aquatics No Answer Rec centers Veterans Recreation Otay Recreation Center (Centro Rec Salt Creek Loma Verde Aquatic Center Parkway Gym Parkway Rec. Mt. San Miguel Loma Verde No Answer No Answer Loma Verde Aquatic heritage No Answer Montevalle veterans Chula Vista community Salt creek Otay Rec Center MONTEVALLE Veterans Recreation Center	Loma Verde Aquatic Center Montevalle Recreation Center Loma Verde Aquatic Center NA Park or Other Veterans Recreation Center Otay Recreation Center Salt Creek Recreation Center Loma Verde Aquatic Center Parkway Gymnasium Parkway Community Center Mt. San Miguel Park Loma Verde NA NA Loma Verde Aquatic Center Heritage Recreation Center Heritage Recreation Center Veterans Recreation Center Park or Other Salt Creek Recreation Center Otay Recreation Center Montevalle Recreation Center Montevalle Recreation Center Otay Recreation Center Montevalle Recreation Center	Other
338 339 340 341 342 343 344 345 346 347 348 349 350 351 352 353 354 355 356 357 358 359 360 361 362 363	LOMA VERDE AQUATIC CENTER Montevalle loma verde aquatics No Answer Rec centers Veterans Recreation Otay Recreation Center (Centro Rec Salt Creek Loma Verde Aquatic Center Parkway Gym Parkway Rec. Mt. San Miguel Loma Verde No Answer No Answer Loma Verde Aquatic heritage No Answer Montevalle veterans Chula Vista community Salt creek Otay Rec Center MONTEVALLE Veterans Recreation Center No Answer	Loma Verde Aquatic Center Montevalle Recreation Center Loma Verde Aquatic Center NA Park or Other Veterans Recreation Center Otay Recreation Center Salt Creek Recreation Center Loma Verde Aquatic Center Parkway Gymnasium Parkway Community Center Mt. San Miguel Park Loma Verde NA NA Loma Verde Aquatic Center Heritage Recreation Center Heritage Recreation Center Veterans Recreation Center Park or Other Salt Creek Recreation Center Otay Recreation Center Montevalle Recreation Center Otay Recreation Center Montevalle Recreation Center Veterans Recreation Center Veterans Recreation Center Otay Recreation Center Montevalle Recreation Center Veterans Recreation Center	Other
338 339 340 341 342 343 344 345 346 347 348 349 350 351 352 353 354 355 356 357 358 359 360 361 362 363 364 365	LOMA VERDE AQUATIC CENTER Montevalle loma verde aquatics No Answer Rec centers Veterans Recreation Otay Recreation Center (Centro Rec Salt Creek Loma Verde Aquatic Center Parkway Gym Parkway Rec. Mt. San Miguel Loma Verde No Answer No Answer Loma Verde Aquatic heritage No Answer Montevalle veterans Chula Vista community Salt creek Otay Rec Center MONTEVALLE Veterans Recreation Center	Loma Verde Aquatic Center Montevalle Recreation Center Loma Verde Aquatic Center NA Park or Other Veterans Recreation Center Otay Recreation Center Salt Creek Recreation Center Loma Verde Aquatic Center Parkway Gymnasium Parkway Community Center Mt. San Miguel Park Loma Verde NA NA Loma Verde Aquatic Center Heritage Recreation Center Heritage Recreation Center Veterans Recreation Center Park or Other Salt Creek Recreation Center Otay Recreation Center Montevalle Recreation Center Montevalle Recreation Center Otay Recreation Center Montevalle Recreation Center	Other

367	Otay Recreation	Otay Recreation Center	
	Montevalle Rec	Montevalle Recreation Center	
	Loma Verde	Loma Verde	
	Salt Creek	Salt Creek Recreation Center	
	Salk Creek	Salt Creek Recreation Center	
	Loma Verde Pool		
		Loma Verde Aquatic Center	
	No Answer	NA	
	salt creeek	Salt Creek Recreation Center	
	montevalle	Montevalle Recreation Center	
	No Answer	NA	
	No Answer	NA	
	Salt Creek Recreation Cnter	Salt Creek Recreation Center	
	Montevalle	Montevalle Recreation Center	
	park	Park or Other	Other
	Youth baseball	Youth Baseball/softball diamonds	
	Montevalle	Montevalle Recreation Center	
383	Loma Verde Aquatic Center	Loma Verde Aquatic Center	
384	Mt San Miguel	Mt. San Miguel Park	
385	Otay center	Otay Recreation Center	
	Mountain hawk	Park or Other	Mountain Hawk Park
	Veterans	Veterans Recreation Center	
	No Answer	NA	
	Soccer fields	Soccer Fields	
	Veterans Parl	Veterans Recreation Center	
	woman	Chula Vista Woman's Club	
	Heritage	Heritage Recreation Center	
	Heritage	Heritage Recreation Center	
	Montevalle Recreation Center	Montevalle Recreation Center	
	Salt creek	Salt Creek Recreation Center	
	Parkway Pool	Parkway Aquatic Center	
	Heritage	Heritage Recreation Center	
J 397	ineniade	Inemage Recreation Center	
398	Montevalle Park	Montevalle Recreation Center	
398 399	Montevalle Park Soccer fields	Montevalle Recreation Center Soccer Fields	
398 399 400	Montevalle Park Soccer fields Heritage	Montevalle Recreation Center Soccer Fields Heritage Recreation Center	Mindiana II. Dada
398 399 400 401	Montevalle Park Soccer fields Heritage Windingwalk park	Montevalle Recreation Center Soccer Fields Heritage Recreation Center Park or Other	Windingwalk Park
398 399 400 401 402	Montevalle Park Soccer fields Heritage Windingwalk park No Answer	Montevalle Recreation Center Soccer Fields Heritage Recreation Center Park or Other NA	Windingwalk Park
398 399 400 401 402 403	Montevalle Park Soccer fields Heritage Windingwalk park No Answer montevalle	Montevalle Recreation Center Soccer Fields Heritage Recreation Center Park or Other NA Montevalle Recreation Center	Windingwalk Park
398 399 400 401 402 403 404	Montevalle Park Soccer fields Heritage Windingwalk park No Answer montevalle Norman Center	Montevalle Recreation Center Soccer Fields Heritage Recreation Center Park or Other NA Montevalle Recreation Center Norman Park Senior Center	Windingwalk Park
398 399 400 401 402 403 404 405	Montevalle Park Soccer fields Heritage Windingwalk park No Answer montevalle Norman Center Loma Verde	Montevalle Recreation Center Soccer Fields Heritage Recreation Center Park or Other NA Montevalle Recreation Center Norman Park Senior Center Loma Verde	Windingwalk Park
398 399 400 401 402 403 404 405 406	Montevalle Park Soccer fields Heritage Windingwalk park No Answer montevalle Norman Center Loma Verde soccer fields	Montevalle Recreation Center Soccer Fields Heritage Recreation Center Park or Other NA Montevalle Recreation Center Norman Park Senior Center Loma Verde Soccer Fields	Windingwalk Park
398 399 400 401 402 403 404 405 406	Montevalle Park Soccer fields Heritage Windingwalk park No Answer montevalle Norman Center Loma Verde soccer fields Salt Creek	Montevalle Recreation Center Soccer Fields Heritage Recreation Center Park or Other NA Montevalle Recreation Center Norman Park Senior Center Loma Verde Soccer Fields Salt Creek Recreation Center	Windingwalk Park
398 399 400 401 402 403 404 405 406 407 408	Montevalle Park Soccer fields Heritage Windingwalk park No Answer montevalle Norman Center Loma Verde soccer fields Salt Creek No Answer	Montevalle Recreation Center Soccer Fields Heritage Recreation Center Park or Other NA Montevalle Recreation Center Norman Park Senior Center Loma Verde Soccer Fields Salt Creek Recreation Center NA	
398 399 400 401 402 403 404 405 406 407 408	Montevalle Park Soccer fields Heritage Windingwalk park No Answer montevalle Norman Center Loma Verde soccer fields Salt Creek No Answer Youth sports	Montevalle Recreation Center Soccer Fields Heritage Recreation Center Park or Other NA Montevalle Recreation Center Norman Park Senior Center Loma Verde Soccer Fields Salt Creek Recreation Center NA Park or Other	Windingwalk Park Other
398 399 400 401 402 403 404 405 406 407 408 409	Montevalle Park Soccer fields Heritage Windingwalk park No Answer montevalle Norman Center Loma Verde soccer fields Salt Creek No Answer Youth sports Loma Verde aquatic center	Montevalle Recreation Center Soccer Fields Heritage Recreation Center Park or Other NA Montevalle Recreation Center Norman Park Senior Center Loma Verde Soccer Fields Salt Creek Recreation Center NA Park or Other Loma Verde Aquatic Center	Other
398 399 400 401 402 403 404 405 406 407 408 409 410	Montevalle Park Soccer fields Heritage Windingwalk park No Answer montevalle Norman Center Loma Verde soccer fields Salt Creek No Answer Youth sports Loma Verde aquatic center	Montevalle Recreation Center Soccer Fields Heritage Recreation Center Park or Other NA Montevalle Recreation Center Norman Park Senior Center Loma Verde Soccer Fields Salt Creek Recreation Center NA Park or Other Loma Verde Aquatic Center	
398 399 400 401 402 403 404 405 406 407 408 409 410 411	Montevalle Park Soccer fields Heritage Windingwalk park No Answer montevalle Norman Center Loma Verde soccer fields Salt Creek No Answer Youth sports Loma Verde aquatic center Mtn hawk Loma Verde Aquatic Center	Montevalle Recreation Center Soccer Fields Heritage Recreation Center Park or Other NA Montevalle Recreation Center Norman Park Senior Center Loma Verde Soccer Fields Salt Creek Recreation Center NA Park or Other Loma Verde Aquatic Center Park or Other Loma Verde Aquatic Center	Other
398 399 400 401 402 403 404 405 406 407 408 409 410 411 412 413	Montevalle Park Soccer fields Heritage Windingwalk park No Answer montevalle Norman Center Loma Verde soccer fields Salt Creek No Answer Youth sports Loma Verde aquatic center Mtn hawk Loma Verde Aquatic Center Loma verde aquatic	Montevalle Recreation Center Soccer Fields Heritage Recreation Center Park or Other NA Montevalle Recreation Center Norman Park Senior Center Loma Verde Soccer Fields Salt Creek Recreation Center NA Park or Other Loma Verde Aquatic Center Park or Other Loma Verde Aquatic Center Loma Verde Aquatic Center Loma Verde Aquatic Center Loma Verde Aquatic Center	Other
398 399 400 401 402 403 404 405 406 407 408 409 410 411 412 413	Montevalle Park Soccer fields Heritage Windingwalk park No Answer montevalle Norman Center Loma Verde soccer fields Salt Creek No Answer Youth sports Loma Verde aquatic center Mtn hawk Loma Verde Aquatic Center Loma verde aquatic Parkway	Montevalle Recreation Center Soccer Fields Heritage Recreation Center Park or Other NA Montevalle Recreation Center Norman Park Senior Center Loma Verde Soccer Fields Salt Creek Recreation Center NA Park or Other Loma Verde Aquatic Center Park or Other Loma Verde Aquatic Center Loma Verde Aquatic Center Park or Other Loma Verde Aquatic Center Loma Verde Aquatic Center Loma Verde Aquatic Center Parkway	Other
398 399 400 401 402 403 404 405 406 407 408 409 410 411 412 413 414	Montevalle Park Soccer fields Heritage Windingwalk park No Answer montevalle Norman Center Loma Verde soccer fields Salt Creek No Answer Youth sports Loma Verde aquatic center Mtn hawk Loma Verde Aquatic Center Loma verde aquatic Parkway Park	Montevalle Recreation Center Soccer Fields Heritage Recreation Center Park or Other NA Montevalle Recreation Center Norman Park Senior Center Loma Verde Soccer Fields Salt Creek Recreation Center NA Park or Other Loma Verde Aquatic Center Loma Verde Aquatic Center Park or Other Loma Verde Aquatic Center Loma Verde Aquatic Center Parkway Park or Other	Other
398 399 400 401 402 403 404 405 406 407 408 409 410 411 412 413 414 415	Montevalle Park Soccer fields Heritage Windingwalk park No Answer montevalle Norman Center Loma Verde soccer fields Salt Creek No Answer Youth sports Loma Verde aquatic center Mtn hawk Loma Verde Aquatic Center Loma verde aquatic Parkway Park Salt Creek	Montevalle Recreation Center Soccer Fields Heritage Recreation Center Park or Other NA Montevalle Recreation Center Norman Park Senior Center Loma Verde Soccer Fields Salt Creek Recreation Center NA Park or Other Loma Verde Aquatic Center Park or Other Loma Verde Aquatic Center Loma Verde Aquatic Center Park or Other Loma Verde Aquatic Center Loma Verde Aquatic Center Loma Verde Aquatic Center Parkway	Other Mountain Hawk Park
398 399 400 401 402 403 404 405 406 407 408 409 410 411 412 413 414 415 416	Montevalle Park Soccer fields Heritage Windingwalk park No Answer montevalle Norman Center Loma Verde soccer fields Salt Creek No Answer Youth sports Loma Verde aquatic center Mtn hawk Loma Verde Aquatic Center Loma verde aquatic Parkway Park Salt Creek No Answer	Montevalle Recreation Center Soccer Fields Heritage Recreation Center Park or Other NA Montevalle Recreation Center Norman Park Senior Center Loma Verde Soccer Fields Salt Creek Recreation Center NA Park or Other Loma Verde Aquatic Center Park or Other Loma Verde Aquatic Center Loma Verde Aquatic Center Park or Other Loma Verde Aquatic Center Loma Verde Aquatic Center Parkway Park or Other Salt Creek Recreation Center NA	Other Mountain Hawk Park
398 399 400 401 402 403 404 405 406 407 408 409 410 411 412 413 414 415 416 417	Montevalle Park Soccer fields Heritage Windingwalk park No Answer montevalle Norman Center Loma Verde soccer fields Salt Creek No Answer Youth sports Loma Verde aquatic center Mtn hawk Loma Verde Aquatic Center Loma verde aquatic Parkway Park Salt Creek No Answer No Answer	Montevalle Recreation Center Soccer Fields Heritage Recreation Center Park or Other NA Montevalle Recreation Center Norman Park Senior Center Loma Verde Soccer Fields Salt Creek Recreation Center NA Park or Other Loma Verde Aquatic Center Loma Verde Aquatic Center Park or Other Loma Verde Aquatic Center Park or Other Loma Verde Aquatic Center Loma Verde Aquatic Center Parkway Park or Other Salt Creek Recreation Center NA NA	Other Mountain Hawk Park
398 399 400 401 402 403 404 405 406 407 408 409 410 411 412 413 414 415 416 417	Montevalle Park Soccer fields Heritage Windingwalk park No Answer montevalle Norman Center Loma Verde soccer fields Salt Creek No Answer Youth sports Loma Verde aquatic center Mtn hawk Loma Verde Aquatic Center Loma verde aquatic Parkway Park Salt Creek No Answer	Montevalle Recreation Center Soccer Fields Heritage Recreation Center Park or Other NA Montevalle Recreation Center Norman Park Senior Center Loma Verde Soccer Fields Salt Creek Recreation Center NA Park or Other Loma Verde Aquatic Center Loma Verde Aquatic Center Park or Other Loma Verde Aquatic Center Park or Other Soccer Fields Salt Creek Recreation Center NA Park or Other Loma Verde Aquatic Center Loma Verde Aquatic Center Salt Creek Recreation Center Parkway Park or Other Salt Creek Recreation Center NA NA Parkway Aquatic Center	Other Mountain Hawk Park
398 399 400 401 402 403 404 405 406 407 408 409 410 411 412 413 414 415 416 417 418	Montevalle Park Soccer fields Heritage Windingwalk park No Answer montevalle Norman Center Loma Verde soccer fields Salt Creek No Answer Youth sports Loma Verde aquatic center Mtn hawk Loma Verde Aquatic Center Loma verde aquatic Parkway Park Salt Creek No Answer No Answer	Montevalle Recreation Center Soccer Fields Heritage Recreation Center Park or Other NA Montevalle Recreation Center Norman Park Senior Center Loma Verde Soccer Fields Salt Creek Recreation Center NA Park or Other Loma Verde Aquatic Center Loma Verde Aquatic Center Park or Other Loma Verde Aquatic Center Park or Other Loma Verde Aquatic Center Loma Verde Aquatic Center Parkway Park or Other Salt Creek Recreation Center NA NA	Other Mountain Hawk Park
398 399 400 401 402 403 404 405 406 407 408 409 410 411 412 413 414 415 416 417 418 419	Montevalle Park Soccer fields Heritage Windingwalk park No Answer montevalle Norman Center Loma Verde soccer fields Salt Creek No Answer Youth sports Loma Verde aquatic center Mtn hawk Loma Verde Aquatic Center Loma verde aquatic Parkway Park Salt Creek No Answer No Answer	Montevalle Recreation Center Soccer Fields Heritage Recreation Center Park or Other NA Montevalle Recreation Center Norman Park Senior Center Loma Verde Soccer Fields Salt Creek Recreation Center NA Park or Other Loma Verde Aquatic Center Loma Verde Aquatic Center Park or Other Loma Verde Aquatic Center Park or Other Soccer Fields Salt Creek Recreation Center NA Park or Other Loma Verde Aquatic Center Loma Verde Aquatic Center Salt Creek Recreation Center Parkway Park or Other Salt Creek Recreation Center NA NA Parkway Aquatic Center	Other Mountain Hawk Park
398 399 400 401 402 403 404 405 406 407 408 409 410 411 412 413 414 415 416 417 418 419 420 421	Montevalle Park Soccer fields Heritage Windingwalk park No Answer montevalle Norman Center Loma Verde soccer fields Salt Creek No Answer Youth sports Loma Verde aquatic center Mtn hawk Loma Verde Aquatic Center Loma verde aquatic Parkway Park Salt Creek No Answer Youth sports Conter Loma Verde Aquatic Center Loma verde aquatic Parkway Park Salt Creek No Answer No Answer Voterans Recreation Center San miguel	Montevalle Recreation Center Soccer Fields Heritage Recreation Center Park or Other NA Montevalle Recreation Center Norman Park Senior Center Loma Verde Soccer Fields Salt Creek Recreation Center NA Park or Other Loma Verde Aquatic Center Park or Other Loma Verde Aquatic Center Park or Other Loma Verde Aquatic Center Park or Other Soccer Fields Salt Creek Recreation Center Park or Other Loma Verde Aquatic Center Loma Verde Aquatic Center Parkway Park or Other Salt Creek Recreation Center NA NA Parkway Aquatic Center Veterans Recreation Center	Other Mountain Hawk Park
398 399 400 401 402 403 404 405 406 407 408 409 410 411 412 413 414 415 416 417 418 419 420 421	Montevalle Park Soccer fields Heritage Windingwalk park No Answer montevalle Norman Center Loma Verde soccer fields Salt Creek No Answer Youth sports Loma Verde aquatic center Mtn hawk Loma Verde Aquatic Center Loma verde aquatic Parkway Park Salt Creek No Answer No Answer Vouth sports Conter Co	Montevalle Recreation Center Soccer Fields Heritage Recreation Center Park or Other NA Montevalle Recreation Center Norman Park Senior Center Loma Verde Soccer Fields Salt Creek Recreation Center NA Park or Other Loma Verde Aquatic Center Loma Verde Aquatic Center Park or Other Loma Verde Aquatic Center Park or Other Soccer Fields Salt Creek Recreation Center NA Park or Other Loma Verde Aquatic Center Loma Verde Aquatic Center Loma Verde Aquatic Center Parkway Park or Other Salt Creek Recreation Center NA NA Parkway Aquatic Center Veterans Recreation Center Mt. San Miguel Park Parkway	Other Mountain Hawk Park
398 399 400 401 402 403 404 405 406 407 408 409 410 411 412 413 414 415 416 417 418 419 420 421 422 423	Montevalle Park Soccer fields Heritage Windingwalk park No Answer montevalle Norman Center Loma Verde soccer fields Salt Creek No Answer Youth sports Loma Verde aquatic center Mtn hawk Loma Verde Aquatic Center Loma verde aquatic Parkway Park Salt Creek No Answer No Answer Vouth sports Conter Co	Montevalle Recreation Center Soccer Fields Heritage Recreation Center Park or Other NA Montevalle Recreation Center Norman Park Senior Center Loma Verde Soccer Fields Salt Creek Recreation Center NA Park or Other Loma Verde Aquatic Center Park or Other Loma Verde Aquatic Center Park or Other Soccer Fields Salt Creek Recreation Center NA Park or Other Loma Verde Aquatic Center Loma Verde Aquatic Center Parkway Park or Other Salt Creek Recreation Center NA NA Parkway Aquatic Center Veterans Recreation Center Mt. San Miguel Park	Other Mountain Hawk Park
398 399 400 401 402 403 404 405 406 407 408 409 410 411 412 413 414 415 416 417 418 419 420 421 422 423 424	Montevalle Park Soccer fields Heritage Windingwalk park No Answer montevalle Norman Center Loma Verde soccer fields Salt Creek No Answer Youth sports Loma Verde aquatic center Mtn hawk Loma Verde Aquatic Center Loma verde aquatic Parkway Park Salt Creek No Answer No Answer Vouth sports Loma Verde Aquatic Center Loma verde aquatic Parkway Park Salt Creek No Answer No Answer San miguel parkway Heritage No Answer	Montevalle Recreation Center Soccer Fields Heritage Recreation Center Park or Other NA Montevalle Recreation Center Norman Park Senior Center Loma Verde Soccer Fields Salt Creek Recreation Center NA Park or Other Loma Verde Aquatic Center Loma Verde Aquatic Center Park or Other Loma Verde Aquatic Center Park or Other Loma Verde Aquatic Center Salt Creek Recreation Center Parkway Park or Other Salt Creek Recreation Center NA NA Parkway Aquatic Center Veterans Recreation Center Mt. San Miguel Park Parkway Heritage Recreation Center NA	Other Mountain Hawk Park
398 399 400 401 402 403 404 405 406 407 408 409 410 411 412 413 414 415 416 417 418 419 420 421 422 423 424	Montevalle Park Soccer fields Heritage Windingwalk park No Answer montevalle Norman Center Loma Verde soccer fields Salt Creek No Answer Youth sports Loma Verde aquatic center Mtn hawk Loma Verde Aquatic Center Loma verde aquatic Parkway Park Salt Creek No Answer No Answer Vouth sports Loma Verde Aquatic Center Loma verde aquatic Parkway Park Salt Creek No Answer No Answer No Answer Parkway aquatic center Veterans Recreation Center San miguel parkway Heritage No Answer	Montevalle Recreation Center Soccer Fields Heritage Recreation Center Park or Other NA Montevalle Recreation Center Norman Park Senior Center Loma Verde Soccer Fields Salt Creek Recreation Center NA Park or Other Loma Verde Aquatic Center Loma Verde Aquatic Center Park or Other Loma Verde Aquatic Center Park or Other Salt Creek Recreation Center Parkway Park or Other Salt Creek Recreation Center NA NA Parkway Aquatic Center Veterans Recreation Center Mt. San Miguel Park Parkway Heritage Recreation Center NA Heritage Recreation Center	Other Mountain Hawk Park
398 399 400 401 402 403 404 405 406 407 408 409 410 411 412 413 414 415 416 417 418 419 420 421 422 423 424 425 426	Montevalle Park Soccer fields Heritage Windingwalk park No Answer montevalle Norman Center Loma Verde soccer fields Salt Creek No Answer Youth sports Loma Verde aquatic center Mtn hawk Loma Verde Aquatic Center Loma verde aquatic Parkway Park Salt Creek No Answer No Answer Vo Answer Salt Creek No Answer No Answer No Answer No Answer Parkway aquatic center Veterans Recreation Center San miguel parkway Heritage No Answer Heritage Salt Creek	Montevalle Recreation Center Soccer Fields Heritage Recreation Center Park or Other NA Montevalle Recreation Center Norman Park Senior Center Loma Verde Soccer Fields Salt Creek Recreation Center NA Park or Other Loma Verde Aquatic Center Loma Verde Aquatic Center Park or Other Loma Verde Aquatic Center Park or Other Loma Verde Aquatic Center Parkway Park or Other Salt Creek Recreation Center NA NA Parkway Aquatic Center Veterans Recreation Center Wt. San Miguel Park Parkway Heritage Recreation Center NA Heritage Recreation Center Salt Creek Recreation Center	Other Mountain Hawk Park
398 399 400 401 402 403 404 405 406 407 408 409 410 411 412 413 414 415 416 417 418 419 420 421 422 423 424 425 426 427	Montevalle Park Soccer fields Heritage Windingwalk park No Answer montevalle Norman Center Loma Verde soccer fields Salt Creek No Answer Youth sports Loma Verde aquatic center Mtn hawk Loma Verde Aquatic Center Loma verde aquatic Parkway Park Salt Creek No Answer No Answer Vouth sports Loma Verde Aquatic Center Loma verde aquatic Parkway Park Salt Creek No Answer No Answer No Answer Parkway aquatic center Veterans Recreation Center San miguel parkway Heritage No Answer	Montevalle Recreation Center Soccer Fields Heritage Recreation Center Park or Other NA Montevalle Recreation Center Norman Park Senior Center Loma Verde Soccer Fields Salt Creek Recreation Center NA Park or Other Loma Verde Aquatic Center Park or Other Loma Verde Aquatic Center Park or Other Loma Verde Aquatic Center Park or Other Salt Creek Recreation Center Parkway Park or Other Salt Creek Recreation Center NA NA Parkway Aquatic Center Veterans Recreation Center Mt. San Miguel Park Parkway Heritage Recreation Center NA Heritage Recreation Center Salt Creek Recreation Center Salt Creek Recreation Center	Other Mountain Hawk Park

420	Parkway Pool	Parkway Aguatic Contor	
	Heritage	Parkway Aquatic Center Heritage Recreation Center	
	Loma Verde Pool	Loma Verde Aquatic Center	
	heritage	Heritage Recreation Center	
	Montevalle	Montevalle Recreation Center	
	Salt Creek	Salt Creek Recreation Center	
	Otay	Otay Recreation Center	
	Woman's Club	Chula Vista Woman's Club	
	Norman Park Center	Norman Park Senior Center	
	Montevalle Park	Montevalle Recreation Center	
	No Answer	NA	
440	veterans park	Veterans Recreation Center	
441	Sunset park	Park or Other	Sunset Park
442	Ioma verde	Loma Verde	
443	Parkway gym	Parkway Gymnasium	
444	chula vista	Park or Other	Chula Vista Community Park
445	eucalyptus park	Park or Other	eucalyptus park
	Salt Creek Recreation Center	Salt Creek Recreation Center	<u> </u>
	Salt creek	Salt Creek Recreation Center	
	Loma Verde	Loma Verde	
	Veteras recreation center	Veterans Recreation Center	
	No Answer	NA	
	Salt Creek	Salt Creek Recreation Center	1
	Heritage	Heritage Recreation Center	
	Salt Creek	Salt Creek Recreation Center	
	Pool	Park or Other	Curimming/Aguatia Facilities
	Montevalle		Swimming/Aquatic Facilities
		Montevalle Recreation Center	
	No Answer	NA	
457	Mt. San Miguel Park (Parque Monte		
	Montevalle	Montevalle Recreation Center	
	heritage	Heritage Recreation Center	
	Veterans	Veterans Recreation Center	
	Heritage	Heritage Recreation Center	
	Veterans	Veterans Recreation Center	
	Montevalle	Montevalle Recreation Center	
	Salt Creek	Salt Creek Recreation Center	
_		ID 1 0:1	Haritana Dark
	Heritage Park	Park or Other	Heritage Park
466	mountain hawk park	Park or Other Park or Other	Mountain Hawk Park
466			
466 467 468	mountain hawk park voyager Loma verde rec ctr	Park or Other	Mountain Hawk Park
466 467 468	mountain hawk park voyager	Park or Other Park or Other	Mountain Hawk Park
466 467 468 469 470	mountain hawk park voyager Loma verde rec ctr Softball fields parkway	Park or Other Park or Other Loma Verde Recreation Center Softball fields Parkway	Mountain Hawk Park
466 467 468 469 470	mountain hawk park voyager Loma verde rec ctr Softball fields	Park or Other Park or Other Loma Verde Recreation Center Softball fields	Mountain Hawk Park
466 467 468 469 470 471	mountain hawk park voyager Loma verde rec ctr Softball fields parkway	Park or Other Park or Other Loma Verde Recreation Center Softball fields Parkway	Mountain Hawk Park
466 467 468 469 470 471 472	mountain hawk park voyager Loma verde rec ctr Softball fields parkway No Answer	Park or Other Park or Other Loma Verde Recreation Center Softball fields Parkway NA	Mountain Hawk Park
466 467 468 469 470 471 472 473	mountain hawk park voyager Loma verde rec ctr Softball fields parkway No Answer Loma Verde Center and pool No Answer	Park or Other Park or Other Loma Verde Recreation Center Softball fields Parkway NA Loma Verde Aquatic Center	Mountain Hawk Park
466 467 468 469 470 471 472 473 474	mountain hawk park voyager Loma verde rec ctr Softball fields parkway No Answer Loma Verde Center and pool	Park or Other Park or Other Loma Verde Recreation Center Softball fields Parkway NA Loma Verde Aquatic Center NA	Mountain Hawk Park
466 467 468 469 470 471 472 473 474 475	mountain hawk park voyager Loma verde rec ctr Softball fields parkway No Answer Loma Verde Center and pool No Answer Montevalle community park Parkway Gymnasium	Park or Other Park or Other Loma Verde Recreation Center Softball fields Parkway NA Loma Verde Aquatic Center NA Montevalle Recreation Center Parkway	Mountain Hawk Park
466 467 468 469 470 471 472 473 474 475 476	mountain hawk park voyager Loma verde rec ctr Softball fields parkway No Answer Loma Verde Center and pool No Answer Montevalle community park Parkway Gymnasium Heritage	Park or Other Park or Other Loma Verde Recreation Center Softball fields Parkway NA Loma Verde Aquatic Center NA Montevalle Recreation Center Parkway Heritage Recreation Center	Mountain Hawk Park
466 467 468 469 470 471 472 473 474 475 476	mountain hawk park voyager Loma verde rec ctr Softball fields parkway No Answer Loma Verde Center and pool No Answer Montevalle community park Parkway Gymnasium Heritage Loma Verde	Park or Other Park or Other Loma Verde Recreation Center Softball fields Parkway NA Loma Verde Aquatic Center NA Montevalle Recreation Center Parkway Heritage Recreation Center Loma Verde	Mountain Hawk Park
466 467 468 469 470 471 472 473 474 475 476 477	mountain hawk park voyager Loma verde rec ctr Softball fields parkway No Answer Loma Verde Center and pool No Answer Montevalle community park Parkway Gymnasium Heritage Loma Verde Loma Verde Loma Verde	Park or Other Park or Other Loma Verde Recreation Center Softball fields Parkway NA Loma Verde Aquatic Center NA Montevalle Recreation Center Parkway Heritage Recreation Center Loma Verde Loma Verde Loma Verde	Mountain Hawk Park
466 467 468 469 470 471 472 473 474 475 476 477 478	mountain hawk park voyager Loma verde rec ctr Softball fields parkway No Answer Loma Verde Center and pool No Answer Montevalle community park Parkway Gymnasium Heritage Loma Verde Loma Verde No Answer	Park or Other Park or Other Loma Verde Recreation Center Softball fields Parkway NA Loma Verde Aquatic Center NA Montevalle Recreation Center Parkway Heritage Recreation Center Loma Verde Loma Verde NA	Mountain Hawk Park
466 467 468 469 470 471 472 473 474 475 476 477 478 479	mountain hawk park voyager Loma verde rec ctr Softball fields parkway No Answer Loma Verde Center and pool No Answer Montevalle community park Parkway Gymnasium Heritage Loma Verde Loma Verde No Answer No Answer	Park or Other Park or Other Loma Verde Recreation Center Softball fields Parkway NA Loma Verde Aquatic Center NA Montevalle Recreation Center Parkway Heritage Recreation Center Loma Verde Loma Verde NA NA	Mountain Hawk Park
466 467 468 469 470 471 472 473 474 475 476 477 478 479 480 481	mountain hawk park voyager Loma verde rec ctr Softball fields parkway No Answer Loma Verde Center and pool No Answer Montevalle community park Parkway Gymnasium Heritage Loma Verde Loma Verde No Answer No Answer No Answer	Park or Other Park or Other Loma Verde Recreation Center Softball fields Parkway NA Loma Verde Aquatic Center NA Montevalle Recreation Center Parkway Heritage Recreation Center Loma Verde Loma Verde NA NA Parkway	Mountain Hawk Park Voyager Park
466 467 468 469 470 471 472 473 474 475 476 477 478 479 480 481	mountain hawk park voyager Loma verde rec ctr Softball fields parkway No Answer Loma Verde Center and pool No Answer Montevalle community park Parkway Gymnasium Heritage Loma Verde Loma Verde No Answer No Answer No Answer	Park or Other Park or Other Loma Verde Recreation Center Softball fields Parkway NA Loma Verde Aquatic Center NA Montevalle Recreation Center Parkway Heritage Recreation Center Loma Verde Loma Verde NA NA Parkway Park or Other	Mountain Hawk Park
466 467 468 469 470 471 472 473 474 475 476 477 478 479 480 481 482 483	mountain hawk park voyager Loma verde rec ctr Softball fields parkway No Answer Loma Verde Center and pool No Answer Montevalle community park Parkway Gymnasium Heritage Loma Verde Loma Verde No Answer No Answer No Answer Parkway silverwing park Veterans Recreation Center (Centro	Park or Other Park or Other Loma Verde Recreation Center Softball fields Parkway NA Loma Verde Aquatic Center NA Montevalle Recreation Center Parkway Heritage Recreation Center Loma Verde Loma Verde NA NA Parkway Park or Other Veterans Recreation Center	Mountain Hawk Park Voyager Park
466 467 468 469 470 471 472 473 474 475 476 477 478 479 480 481 482 483	mountain hawk park voyager Loma verde rec ctr Softball fields parkway No Answer Loma Verde Center and pool No Answer Montevalle community park Parkway Gymnasium Heritage Loma Verde Loma Verde No Answer No Answer No Answer Parkway silverwing park Veterans Recreation Center (Centro Soccer fields	Park or Other Park or Other Loma Verde Recreation Center Softball fields Parkway NA Loma Verde Aquatic Center NA Montevalle Recreation Center Parkway Heritage Recreation Center Loma Verde Loma Verde NA NA Parkway Park or Other Veterans Recreation Center Soccer Fields	Mountain Hawk Park Voyager Park
466 467 468 469 470 471 472 473 474 475 476 477 478 479 480 481 482 483 484	mountain hawk park voyager Loma verde rec ctr Softball fields parkway No Answer Loma Verde Center and pool No Answer Montevalle community park Parkway Gymnasium Heritage Loma Verde Loma Verde No Answer No Answer No Answer Parkway silverwing park Veterans Recreation Center (Centro Soccer fields Salt Creek	Park or Other Park or Other Loma Verde Recreation Center Softball fields Parkway NA Loma Verde Aquatic Center NA Montevalle Recreation Center Parkway Heritage Recreation Center Loma Verde Loma Verde NA NA NA Parkway Park or Other Veterans Recreation Center Soccer Fields Salt Creek Recreation Center	Mountain Hawk Park Voyager Park
466 467 468 469 470 471 472 473 474 475 476 477 478 479 480 481 482 483 484	mountain hawk park voyager Loma verde rec ctr Softball fields parkway No Answer Loma Verde Center and pool No Answer Montevalle community park Parkway Gymnasium Heritage Loma Verde Loma Verde No Answer No Answer Verde No Answer No Answer Parkway silverwing park Veterans Recreation Center (Centro Soccer fields Salt Creek Salt Creek Recreation Center	Park or Other Park or Other Loma Verde Recreation Center Softball fields Parkway NA Loma Verde Aquatic Center NA Montevalle Recreation Center Parkway Heritage Recreation Center Loma Verde Loma Verde Verde NA NA Parkway Park or Other Veterans Recreation Center Soccer Fields Salt Creek Recreation Center	Mountain Hawk Park Voyager Park
466 467 468 469 470 471 472 473 474 475 476 477 478 479 480 481 482 483 484 485 486	mountain hawk park voyager Loma verde rec ctr Softball fields parkway No Answer Loma Verde Center and pool No Answer Montevalle community park Parkway Gymnasium Heritage Loma Verde Loma Verde No Answer No Answer No Answer Verde No Answer Soccer fields Salt Creek Salt Creek Recreation Center Parkway	Park or Other Park or Other Loma Verde Recreation Center Softball fields Parkway NA Loma Verde Aquatic Center NA Montevalle Recreation Center Parkway Heritage Recreation Center Loma Verde Loma Verde NA NA Parkway Park or Other Veterans Recreation Center Soccer Fields Salt Creek Recreation Center Parkway	Mountain Hawk Park Voyager Park
466 467 468 469 470 471 472 473 474 475 476 477 478 480 481 482 483 484 485 486 487	mountain hawk park voyager Loma verde rec ctr Softball fields parkway No Answer Loma Verde Center and pool No Answer Montevalle community park Parkway Gymnasium Heritage Loma Verde Loma Verde No Answer No Answer No Answer Socar fields Salt Creek Salt Creek Salt Creek Salt Creek Salt Creek	Park or Other Park or Other Loma Verde Recreation Center Softball fields Parkway NA Loma Verde Aquatic Center NA Montevalle Recreation Center Parkway Heritage Recreation Center Loma Verde Loma Verde NA NA Parkway Park or Other Veterans Recreation Center Soccer Fields Salt Creek Recreation Center Parkway Salt Creek Recreation Center	Mountain Hawk Park Voyager Park
466 467 468 469 470 471 472 473 474 475 476 477 478 479 480 481 482 483 484 485 486 487	mountain hawk park voyager Loma verde rec ctr Softball fields parkway No Answer Loma Verde Center and pool No Answer Montevalle community park Parkway Gymnasium Heritage Loma Verde Loma Verde No Answer No Answer No Answer Verde No Answer Soccer fields Salt Creek Salt Creek Recreation Center Parkway	Park or Other Park or Other Loma Verde Recreation Center Softball fields Parkway NA Loma Verde Aquatic Center NA Montevalle Recreation Center Parkway Heritage Recreation Center Loma Verde Loma Verde NA NA Parkway Park or Other Veterans Recreation Center Soccer Fields Salt Creek Recreation Center Parkway	Mountain Hawk Park Voyager Park

401	Darkway contar	Dorkway	ı
	Parkway center otay recreational center	Parkway Otay Recreation Center	
	otay	Otay Recreation Center Otay Recreation Center	
	veterans	Veterans Recreation Center	
	Rohr Park	Park or Other	Rohr Park
			Notifi Falk
	Parkway Recreation Center Loma verde	Parkway Community Center Loma Verde	
		Loma Verde	
	Loma verde		
	Montevalle	Montevalle Recreation Center	
	No Answer	NA	
	Parkway pool	Parkway Aquatic Center	
	No Answer	NA .	
	Salt creek	Salt Creek Recreation Center	
	montavalle	Montevalle Recreation Center	
	Salt Creek	Salt Creek Recreation Center	
	Veterans Recreation Center	Veterans Recreation Center	
	No Answer	NA	
	montgomery	Park or Other	Montgomery Park
	heritage	Heritage Recreation Center	
	Salt creek	Salt Creek Recreation Center	
	Parkway Pool	Parkway Aquatic Center	
512	Salt Creek Community Center	Salt Creek Recreation Center	
513	Salt creek	Salt Creek Recreation Center	
514	Salt Creek	Salt Creek Recreation Center	
515	Soccer	Soccer Fields	
	Parkway pool	Parkway Aquatic Center	
	parkway aquatic center	Parkway Aquatic Center	
	No Answer	NA	
	No Answer	NA	
	chula vista womans club	Chula Vista Woman's Club	
	veterans	Veterans Recreation Center	
	OTAY	Otay Recreation Center	
	No Answer	NA	
	No Answer	NA	
	Montevalle rec center	Montevalle Recreation Center	
	heritage rec	Heritage Recreation Center	
	Salt creek	Salt Creek Recreation Center	
	Montevalle	Montevalle Recreation Center	
	Montevalle Recreation Center	Montevalle Recreation Center	
	Loma Verde recreation center	Loma Verde Recreation Center	
	Parkway	Parkway	
	Marisol Park	Park or Other	Marisol Park
	heritage	Heritage Recreation Center	Wallsoff alk
	Otay	Otay Recreation Center	
	Loma Verde	Loma Verde	
	Veterans	Veterans Recreation Center	
	Parkway	Parkway	
	Parkway pool	Parkway Aquatic Center	
		Montevalle Recreation Center	
	Montevalle Salt creek		
	No Answer	Salt Creek Recreation Center	
		NA	
	heritage	Heritage Recreation Center	
	Montevalle	Montevalle Recreation Center	
	No Answer	NA Dork or Other	Cyplorer Dorl
	Explorer park	Park or Other	Explorer Park
546		NA	
	Montevalle	Montevalle Recreation Center	
548	Veterans Recreational Center	Veterans Recreation Center	
548 549	Veterans Recreational Center Montevalle	Veterans Recreation Center Montevalle Recreation Center	
548 549 550	Veterans Recreational Center Montevalle Santa Venetia Park	Veterans Recreation Center Montevalle Recreation Center Park or Other	Santa Venetia Park
548 549 550 551	Veterans Recreational Center Montevalle	Veterans Recreation Center Montevalle Recreation Center	Santa Venetia Park Other

553 Salt creek Salt Creek Recreation Center 554 heritage Heritage Recreation Center 555 No Answer NA 556 Staff - responsibility and experience Park or Other 557 Salt Creek Salt Creek Recreation Center 558 How important are recreation progra NA 559 Mt. San Miguel Mt. San Miguel Park 560 Salt creek Salt Creek Recreation Center 561 Montevalle Montevalle Recreation Center 562 Montevalle Montevalle Recreation Center 563 Mt San Miguel Mt. San Miguel Park 564 No Answer NA	
555 No Answer 556 Staff - responsibility and experience Park or Other 557 Salt Creek 53lt Creek Recreation Center 558 How important are recreation progra NA 559 Mt. San Miguel 560 Salt creek 561 Montevalle Montevalle Montevalle Recreation Center 562 Montevalle Montevalle Recreation Center 563 Mt San Miguel Mt. San Miguel Park Montevalle Recreation Center	
556 Staff - responsibility and experience Park or Other 557 Salt Creek Salt Creek Recreation Center 558 How important are recreation progra NA 559 Mt. San Miguel Mt. San Miguel Park 560 Salt creek Salt Creek Recreation Center 561 Montevalle Montevalle Recreation Center 562 Montevalle Montevalle Recreation Center 563 Mt San Miguel Mt. San Miguel Park 564 No Answer	
557 Salt Creek Salt Creek Recreation Center 558 How important are recreation progra NA 559 Mt. San Miguel Mt. San Miguel Park 560 Salt creek Salt Creek Recreation Center 561 Montevalle Montevalle Recreation Center 562 Montevalle Montevalle Recreation Center 563 Mt San Miguel Mt. San Miguel Park 564 No Answer NA	
558 How important are recreation progra NA 559 Mt. San Miguel Mt. San Miguel Park 560 Salt creek Salt Creek Recreation Center 561 Montevalle Montevalle Recreation Center 562 Montevalle Montevalle Recreation Center 563 Mt San Miguel Mt. San Miguel Park 564 No Answer NA	
559 Mt. San Miguel Mt. San Miguel Park 560 Salt creek Salt Creek Recreation Center 561 Montevalle Montevalle Recreation Center 562 Montevalle Montevalle Recreation Center 563 Mt San Miguel Mt. San Miguel Park 564 No Answer NA	
560 Salt creek Salt Creek Recreation Center 561 Montevalle Montevalle Recreation Center 562 Montevalle Montevalle Recreation Center 563 Mt San Miguel Mt. San Miguel Park 564 No Answer NA	
561 MontevalleMontevalle Recreation Center562 MontevalleMontevalle Recreation Center563 Mt San MiguelMt. San Miguel Park564 No AnswerNA	
562MontevalleMontevalle Recreation Center563Mt San MiguelMt. San Miguel Park564No AnswerNA	
563 Mt San MiguelMt. San Miguel Park564 No AnswerNA	
564 No Answer NA	
565 montevalle Montevalle Recreation Center	
566 parkway Parkway	
567 Mountain hawk park Park or Other Mountain Hawk Park	
568 Salt Creek Recreation Salt Creek Recreation Center	
569 LA Fitness (National City) Park or Other Other	
570 Veterans Veterans Recreation Center	
571 Salt Creek Salt Creek Recreation Center	
572 Heritage Park Park or Other Heritage Park	
573 Otay Recresion center Otay Recreation Center	
574 veterans Veterans Recreation Center	
575 Veterans Veterans Recreation Center	
576 San infiel ranch Park or Other Other	
577 Montevalle Montevalle Recreation Center	
578 Montevalle Recreation Center Montevalle Recreation Center	
579 Parkway Parkway	
580 parkway community center Parkway Community Center	
581 Salt Creek Salt Creek Recreation Center	
582 Loma verde rec Loma Verde Recreation Center	
583 No Answer NA	
584 Loma Verde Recreation Center Loma Verde Recreation Center	
585 No Answer NA	
586 Veterans Veterans Recreation Center	
587 Norman Center Norman Park Senior Center	
588 Veterans Veterans Recreation Center	
589 Otay Otay Recreation Center 590 MT. SAN MIGUEL PARK Mt. San Miguel Park	
591 Veterans Veterans Recreation Center 592 Ioma verde Loma Verde	
593 Heritage Heritage Recreation Center 594 Mount Hawk Park Park or Other Mountain Hawk Park	
595 Baseball fields Park or Other Other	
596 No Answer NA	
597 Montevalle Montevalle Recreation Center	
598 Veterans Veterans Recreation Center	
599 Montevalle Montevalle Recreation Center	
600 Montevalle Montevalle Recreation Center	
601 Salt Creek Center Salt Creek Recreation Center	
602 Swimming facilities Park or Other Swimming/Aquatic Facilit	ies
603 montavalle Montevalle Recreation Center	-
604 No Answer NA	
605 Salt Creek Salt Creek Recreation Center	
606 Parkway Parkway	
607 Parkway pool Parkway Aquatic Center	
608 Loma Verde pool Loma Verde Aquatic Center	
609 Heritage Heritage Recreation Center	
610 CV Woman's Club Chula Vista Woman's Club	
611 Heritage Heritage Recreation Center	
612 Montevalle Montevalle Recreation Center	
613 Saltcreek Salt Creek Recreation Center	
614 Parkway pool Parkway Aquatic Center	

615	Parkway Aquatic Center	Parkway Aquatia Contar	
616	montevalle	Parkway Aquatic Center Montevalle Recreation Center	+
	Heritage	Heritage Recreation Center	
		ŭ	
	Loma Verde	Loma Verde	
	Salt Creek	Salt Creek Recreation Center	
	otay	Otay Recreation Center	
	Salt Creek	Salt Creek Recreation Center	
	Montevalle	Montevalle Recreation Center	
	Parkway Gym	Parkway Gymnasium	
	Montevelle	Montevalle Recreation Center	
	Otay	Otay Recreation Center	
626	Parkway	Parkway	
627	Veterans	Veterans Recreation Center	
628	Montevalle	Montevalle Recreation Center	
629	Loma Verde	Loma Verde	
630	No Answer	NA	
	Veterens	Veterans Recreation Center	
	loma verde	Loma Verde	
	Salt creek	Salt Creek Recreation Center	
	Mt. San Miguel	Mt. San Miguel Park	
	Veterans	Veterans Recreation Center	
636		Voterano recication center	
	Parkway Aqua/Comm & Gym	Parkway	
	SAlt Creek Recreation Center	Salt Creek Recreation Center	
	San Miguel	Mt. San Miguel Park	
	Montevalle	Montevalle Recreation Center	
	Salt Creek	Salt Creek Recreation Center	
	veterans	Veterans Recreation Center	
	No Answer	NA	
	Salt Creek	Salt Creek Recreation Center	
	soccer	Soccer Fields	
645	montevalle	Montevalle Recreation Center	
646	No Answer	NA	
647	Salt Creek	Salt Creek Recreation Center	
648	Soccer Fields	Soccer Fields	
649	Mountain hawk park	Park or Other	Mountain Hawk Park
650	Montevalle park and Rex center	Montevalle Recreation Center	
	otay rec	Otay Recreation Center	
	Heritage	Heritage Recreation Center	
	Montevalle Recreation Center	Montevalle Recreation Center	
	Women's club	Chula Vista Woman's Club	
	Ioma verde	Loma Verde	
	loma verde pool		
	loma verde pool Chula Vista Womens Club	Loma Verde Aquatic Center	
657	Chula Vista Womens Club	Loma Verde Aquatic Center Chula Vista Woman's Club	
657 658	Chula Vista Womens Club Parkway Community Center	Loma Verde Aquatic Center Chula Vista Woman's Club Parkway Community Center	
657 658 659	Chula Vista Womens Club Parkway Community Center Parkways community center	Loma Verde Aquatic Center Chula Vista Woman's Club Parkway Community Center Parkway Community Center	
657 658 659 660	Chula Vista Womens Club Parkway Community Center Parkways community center Ioma verde	Loma Verde Aquatic Center Chula Vista Woman's Club Parkway Community Center Parkway Community Center Loma Verde	
657 658 659 660 661	Chula Vista Womens Club Parkway Community Center Parkways community center loma verde montvalle	Loma Verde Aquatic Center Chula Vista Woman's Club Parkway Community Center Parkway Community Center Loma Verde Montevalle Recreation Center	
657 658 659 660 661 662	Chula Vista Womens Club Parkway Community Center Parkways community center loma verde montvalle Parkway	Loma Verde Aquatic Center Chula Vista Woman's Club Parkway Community Center Parkway Community Center Loma Verde Montevalle Recreation Center Parkway	
657 658 659 660 661 662 663	Chula Vista Womens Club Parkway Community Center Parkways community center loma verde montvalle Parkway No Answer	Loma Verde Aquatic Center Chula Vista Woman's Club Parkway Community Center Parkway Community Center Loma Verde Montevalle Recreation Center Parkway NA	
657 658 659 660 661 662 663	Chula Vista Womens Club Parkway Community Center Parkways community center loma verde montvalle Parkway No Answer Montevalle	Loma Verde Aquatic Center Chula Vista Woman's Club Parkway Community Center Parkway Community Center Loma Verde Montevalle Recreation Center Parkway NA Montevalle Recreation Center	
657 658 659 660 661 662 663 664	Chula Vista Womens Club Parkway Community Center Parkways community center Ioma verde montvalle Parkway No Answer Montevalle Heritage Rec Center	Loma Verde Aquatic Center Chula Vista Woman's Club Parkway Community Center Parkway Community Center Loma Verde Montevalle Recreation Center Parkway NA Montevalle Recreation Center Heritage Recreation Center	
657 658 659 660 661 662 663 664 665	Chula Vista Womens Club Parkway Community Center Parkways community center loma verde montvalle Parkway No Answer Montevalle Heritage Rec Center Loma Verde	Loma Verde Aquatic Center Chula Vista Woman's Club Parkway Community Center Parkway Community Center Loma Verde Montevalle Recreation Center Parkway NA Montevalle Recreation Center Heritage Recreation Center Loma Verde	
657 658 659 660 661 662 663 664 665 666	Chula Vista Womens Club Parkway Community Center Parkways community center Ioma verde montvalle Parkway No Answer Montevalle Heritage Rec Center Loma Verde Ioma verde	Loma Verde Aquatic Center Chula Vista Woman's Club Parkway Community Center Parkway Community Center Loma Verde Montevalle Recreation Center Parkway NA Montevalle Recreation Center Heritage Recreation Center Loma Verde Loma Verde	
657 658 659 660 661 662 663 664 665 666 667	Chula Vista Womens Club Parkway Community Center Parkways community center loma verde montvalle Parkway No Answer Montevalle Heritage Rec Center Loma Verde loma verde Aquatic Center	Loma Verde Aquatic Center Chula Vista Woman's Club Parkway Community Center Parkway Community Center Loma Verde Montevalle Recreation Center Parkway NA Montevalle Recreation Center Heritage Recreation Center Loma Verde Loma Verde Park or Other	Swimming/Aquatic Facilities
657 658 659 660 661 662 663 664 665 666 667	Chula Vista Womens Club Parkway Community Center Parkways community center loma verde montvalle Parkway No Answer Montevalle Heritage Rec Center Loma Verde loma verde Aquatic Center Norman Park Center	Loma Verde Aquatic Center Chula Vista Woman's Club Parkway Community Center Parkway Community Center Loma Verde Montevalle Recreation Center Parkway NA Montevalle Recreation Center Heritage Recreation Center Loma Verde Loma Verde Park or Other Norman Park Senior Center	Swimming/Aquatic Facilities
657 658 659 660 661 662 663 664 665 666 667 668	Chula Vista Womens Club Parkway Community Center Parkways community center loma verde montvalle Parkway No Answer Montevalle Heritage Rec Center Loma Verde loma verde Aquatic Center Norman Park Center Veterans	Loma Verde Aquatic Center Chula Vista Woman's Club Parkway Community Center Parkway Community Center Loma Verde Montevalle Recreation Center Parkway NA Montevalle Recreation Center Heritage Recreation Center Loma Verde Loma Verde Park or Other Norman Park Senior Center Veterans Recreation Center	Swimming/Aquatic Facilities
657 658 659 660 661 662 663 664 665 666 667 668 669 670	Chula Vista Womens Club Parkway Community Center Parkways community center loma verde montvalle Parkway No Answer Montevalle Heritage Rec Center Loma Verde loma verde Aquatic Center Norman Park Center Veterans Montevalla park	Loma Verde Aquatic Center Chula Vista Woman's Club Parkway Community Center Parkway Community Center Loma Verde Montevalle Recreation Center Parkway NA Montevalle Recreation Center Heritage Recreation Center Loma Verde Loma Verde Park or Other Norman Park Senior Center Veterans Recreation Center Montevalle Recreation Center	Swimming/Aquatic Facilities
657 658 659 660 661 662 663 664 665 666 667 668 669 670	Chula Vista Womens Club Parkway Community Center Parkways community center loma verde montvalle Parkway No Answer Montevalle Heritage Rec Center Loma Verde loma verde Aquatic Center Norman Park Center Veterans Montevalla park Salt Creek	Loma Verde Aquatic Center Chula Vista Woman's Club Parkway Community Center Parkway Community Center Loma Verde Montevalle Recreation Center Parkway NA Montevalle Recreation Center Heritage Recreation Center Loma Verde Loma Verde Park or Other Norman Park Senior Center Veterans Recreation Center Montevalle Recreation Center Salt Creek Recreation Center	Swimming/Aquatic Facilities
657 658 659 660 661 662 663 664 665 666 667 668 669 670 671 672	Chula Vista Womens Club Parkway Community Center Parkways community center loma verde montvalle Parkway No Answer Montevalle Heritage Rec Center Loma Verde loma verde Aquatic Center Norman Park Center Veterans Montevalla park Salt Creek Ballet and Tap Dance Classes	Loma Verde Aquatic Center Chula Vista Woman's Club Parkway Community Center Parkway Community Center Loma Verde Montevalle Recreation Center Parkway NA Montevalle Recreation Center Heritage Recreation Center Loma Verde Loma Verde Park or Other Norman Park Senior Center Veterans Recreation Center Montevalle Recreation Center	Swimming/Aquatic Facilities Other
657 658 659 660 661 662 663 664 665 666 667 668 669 670 671 672	Chula Vista Womens Club Parkway Community Center Parkways community center loma verde montvalle Parkway No Answer Montevalle Heritage Rec Center Loma Verde loma verde Aquatic Center Norman Park Center Veterans Montevalla park Salt Creek Ballet and Tap Dance Classes No Answer	Loma Verde Aquatic Center Chula Vista Woman's Club Parkway Community Center Parkway Community Center Loma Verde Montevalle Recreation Center Parkway NA Montevalle Recreation Center Heritage Recreation Center Loma Verde Loma Verde Park or Other Norman Park Senior Center Veterans Recreation Center Montevalle Recreation Center Salt Creek Recreation Center Park or Other NA	
657 658 659 660 661 662 663 664 665 666 667 668 669 670 671 672	Chula Vista Womens Club Parkway Community Center Parkways community center loma verde montvalle Parkway No Answer Montevalle Heritage Rec Center Loma Verde loma verde Aquatic Center Norman Park Center Veterans Montevalla park Salt Creek Ballet and Tap Dance Classes	Loma Verde Aquatic Center Chula Vista Woman's Club Parkway Community Center Parkway Community Center Loma Verde Montevalle Recreation Center Parkway NA Montevalle Recreation Center Heritage Recreation Center Loma Verde Loma Verde Park or Other Norman Park Senior Center Veterans Recreation Center Montevalle Recreation Center Salt Creek Recreation Center Park or Other	

676	No Answer	INA	
	Heritage	Heritage Recreation Center	
	Veterans	Veterans Recreation Center	
	Heritage	Heritage Recreation Center	
	Soccer fields	Soccer Fields	
	Salt Creek	Salt Creek Recreation Center	
	Montevalle Recreation Center	Montevalle Recreation Center	
	Parkway	Parkway	
	No Answer	NA	
	No Answer	NA	
	Montevalle Recreation Center	Montevalle Recreation Center	
	No Answer	NA	
688	Salt Creek	Salt Creek Recreation Center	
688			
689	Loma Verde recreation	Loma Verde Recreation Center	
690	Ioma verde aquatic ctr	Loma Verde Aquatic Center	
	Salt Creek Recreation center	Salt Creek Recreation Center	
692	No Answer	NA	
	Salt creek	Salt Creek Recreation Center	
	salt creek	Salt Creek Recreation Center	
	weight room at Salt Creek	Salt Creek Recreation Center	
	No Answer	NA	
	Ioma verde	Loma Verde	
698	San Miguel Park	Mt. San Miguel Park	
	Montevalle	Montevalle Recreation Center	
700	Montevalle Park	Montevalle Recreation Center	
	Veterans	Veterans Recreation Center	
702	Parkway Pool	Parkway Aquatic Center	
	Salt creek	Salt Creek Recreation Center	
704	No Answer	NA	
705	Salt creek Rec center	Salt Creek Recreation Center	
706	Mt. San Miguel	Mt. San Miguel Park	
707	Heritage	Heritage Recreation Center	
708	Parkway	Parkway	
	No Answer	NA	
	Loma Verde	Loma Verde	
711			
/ 11	Parkway	Parkway	
712	No Answer	NA	
712 713	No Answer Veteran's	NA Veterans Recreation Center	
712 713 714	No Answer Veteran's Salt Creek	NA	
712 713 714 715	No Answer Veteran's Salt Creek MONTEVALLE	NA Veterans Recreation Center Salt Creek Recreation Center Montevalle Recreation Center	
712 713 714 715 716	No Answer Veteran's Salt Creek MONTEVALLE Veterans	NA Veterans Recreation Center Salt Creek Recreation Center Montevalle Recreation Center Veterans Recreation Center	
712 713 714 715 716 717	No Answer Veteran's Salt Creek MONTEVALLE Veterans Salt Creek	NA Veterans Recreation Center Salt Creek Recreation Center Montevalle Recreation Center Veterans Recreation Center Salt Creek Recreation Center	
712 713 714 715 716 717 718	No Answer Veteran's Salt Creek MONTEVALLE Veterans Salt Creek Park Way Memorial Bowl	NA Veterans Recreation Center Salt Creek Recreation Center Montevalle Recreation Center Veterans Recreation Center Salt Creek Recreation Center Memorial Bowl	
712 713 714 715 716 717 718 719	No Answer Veteran's Salt Creek MONTEVALLE Veterans Salt Creek Park Way Memorial Bowl Skills building	NA Veterans Recreation Center Salt Creek Recreation Center Montevalle Recreation Center Veterans Recreation Center Salt Creek Recreation Center Memorial Bowl Park or Other	Other
712 713 714 715 716 717 718 719 720	No Answer Veteran's Salt Creek MONTEVALLE Veterans Salt Creek Park Way Memorial Bowl Skills building Salt Creek	NA Veterans Recreation Center Salt Creek Recreation Center Montevalle Recreation Center Veterans Recreation Center Salt Creek Recreation Center Memorial Bowl Park or Other Salt Creek Recreation Center	Other
712 713 714 715 716 717 718 719 720 721	No Answer Veteran's Salt Creek MONTEVALLE Veterans Salt Creek Park Way Memorial Bowl Skills building Salt Creek Veterans Park	NA Veterans Recreation Center Salt Creek Recreation Center Montevalle Recreation Center Veterans Recreation Center Salt Creek Recreation Center Memorial Bowl Park or Other Salt Creek Recreation Center Veterans Recreation Center	Other
712 713 714 715 716 717 718 719 720 721	No Answer Veteran's Salt Creek MONTEVALLE Veterans Salt Creek Park Way Memorial Bowl Skills building Salt Creek Veterans Park Montevalle	NA Veterans Recreation Center Salt Creek Recreation Center Montevalle Recreation Center Veterans Recreation Center Salt Creek Recreation Center Memorial Bowl Park or Other Salt Creek Recreation Center Veterans Recreation Center Veterans Recreation Center Montevalle Recreation Center	Other
712 713 714 715 716 717 718 719 720 721 722 723	No Answer Veteran's Salt Creek MONTEVALLE Veterans Salt Creek Park Way Memorial Bowl Skills building Salt Creek Veterans Park Montevalle No Answer	NA Veterans Recreation Center Salt Creek Recreation Center Montevalle Recreation Center Veterans Recreation Center Salt Creek Recreation Center Memorial Bowl Park or Other Salt Creek Recreation Center Veterans Recreation Center Veterans Recreation Center Montevalle Recreation Center NA	Other
712 713 714 715 716 717 718 719 720 721 722 723	No Answer Veteran's Salt Creek MONTEVALLE Veterans Salt Creek Park Way Memorial Bowl Skills building Salt Creek Veterans Park Montevalle No Answer Norman Park Senior	NA Veterans Recreation Center Salt Creek Recreation Center Montevalle Recreation Center Veterans Recreation Center Salt Creek Recreation Center Memorial Bowl Park or Other Salt Creek Recreation Center Veterans Recreation Center Veterans Recreation Center Montevalle Recreation Center NA Norman Park Senior Center	Other
712 713 714 715 716 717 718 719 720 721 722 723 724 725	No Answer Veteran's Salt Creek MONTEVALLE Veterans Salt Creek Park Way Memorial Bowl Skills building Salt Creek Veterans Park Montevalle No Answer Norman Park Senior No Answer	NA Veterans Recreation Center Salt Creek Recreation Center Montevalle Recreation Center Veterans Recreation Center Salt Creek Recreation Center Memorial Bowl Park or Other Salt Creek Recreation Center Veterans Recreation Center Veterans Recreation Center Montevalle Recreation Center NA Norman Park Senior Center NA	Other
712 713 714 715 716 717 718 719 720 721 722 723 724 725	No Answer Veteran's Salt Creek MONTEVALLE Veterans Salt Creek Park Way Memorial Bowl Skills building Salt Creek Veterans Park Montevalle No Answer Norman Park Senior No Answer	NA Veterans Recreation Center Salt Creek Recreation Center Montevalle Recreation Center Veterans Recreation Center Salt Creek Recreation Center Memorial Bowl Park or Other Salt Creek Recreation Center Veterans Recreation Center Veterans Recreation Center Montevalle Recreation Center NA Norman Park Senior Center NA NA	Other
712 713 714 715 716 717 718 719 720 721 722 723 724 725 726	No Answer Veteran's Salt Creek MONTEVALLE Veterans Salt Creek Park Way Memorial Bowl Skills building Salt Creek Veterans Park Montevalle No Answer Norman Park Senior No Answer No Answer Soccer	NA Veterans Recreation Center Salt Creek Recreation Center Montevalle Recreation Center Veterans Recreation Center Salt Creek Recreation Center Memorial Bowl Park or Other Salt Creek Recreation Center Veterans Recreation Center Veterans Recreation Center Montevalle Recreation Center NA Norman Park Senior Center NA NA Soccer Fields	
712 713 714 715 716 717 718 719 720 721 722 723 724 725 726 727	No Answer Veteran's Salt Creek MONTEVALLE Veterans Salt Creek Park Way Memorial Bowl Skills building Salt Creek Veterans Park Montevalle No Answer Norman Park Senior No Answer No Answer Soccer Rohr Park	NA Veterans Recreation Center Salt Creek Recreation Center Montevalle Recreation Center Veterans Recreation Center Salt Creek Recreation Center Memorial Bowl Park or Other Salt Creek Recreation Center Veterans Recreation Center Veterans Recreation Center Montevalle Recreation Center NA Norman Park Senior Center NA NA Soccer Fields Park or Other	Other Rohr Park
712 713 714 715 716 717 718 719 720 721 722 723 724 725 726 727 728	No Answer Veteran's Salt Creek MONTEVALLE Veterans Salt Creek Park Way Memorial Bowl Skills building Salt Creek Veterans Park Montevalle No Answer Norman Park Senior No Answer No Answer Soccer Rohr Park Otay	NA Veterans Recreation Center Salt Creek Recreation Center Montevalle Recreation Center Veterans Recreation Center Salt Creek Recreation Center Memorial Bowl Park or Other Salt Creek Recreation Center Veterans Recreation Center Veterans Recreation Center Montevalle Recreation Center NA Norman Park Senior Center NA NA Soccer Fields Park or Other Otay Recreation Center	
712 713 714 715 716 717 718 719 720 721 722 723 724 725 726 727 728 729	No Answer Veteran's Salt Creek MONTEVALLE Veterans Salt Creek Park Way Memorial Bowl Skills building Salt Creek Veterans Park Montevalle No Answer Norman Park Senior No Answer No Answer Soccer Rohr Park Otay Montevalle	NA Veterans Recreation Center Salt Creek Recreation Center Montevalle Recreation Center Veterans Recreation Center Salt Creek Recreation Center Memorial Bowl Park or Other Salt Creek Recreation Center Veterans Recreation Center Veterans Recreation Center Montevalle Recreation Center NA Norman Park Senior Center NA NA Soccer Fields Park or Other Otay Recreation Center Montevalle Recreation Center	
712 713 714 715 716 717 718 719 720 721 722 723 724 725 726 727 728 729 730	No Answer Veteran's Salt Creek MONTEVALLE Veterans Salt Creek Park Way Memorial Bowl Skills building Salt Creek Veterans Park Montevalle No Answer Norman Park Senior No Answer No Answer Soccer Rohr Park Otay Montevalle No Answer	NA Veterans Recreation Center Salt Creek Recreation Center Montevalle Recreation Center Veterans Recreation Center Salt Creek Recreation Center Memorial Bowl Park or Other Salt Creek Recreation Center Veterans Recreation Center Veterans Recreation Center Montevalle Recreation Center NA Norman Park Senior Center NA NA Soccer Fields Park or Other Otay Recreation Center Montevalle Recreation Center	
712 713 714 715 716 717 718 719 720 721 722 723 724 725 726 727 728 729 730 731	No Answer Veteran's Salt Creek MONTEVALLE Veterans Salt Creek Park Way Memorial Bowl Skills building Salt Creek Veterans Park Montevalle No Answer Norman Park Senior No Answer No Answer Soccer Rohr Park Otay Montevalle No Answer Parkway Community Center	NA Veterans Recreation Center Salt Creek Recreation Center Montevalle Recreation Center Veterans Recreation Center Salt Creek Recreation Center Memorial Bowl Park or Other Salt Creek Recreation Center Veterans Recreation Center Veterans Recreation Center NA Norman Park Senior Center NA NA Soccer Fields Park or Other Otay Recreation Center Montevalle Recreation Center NA Parkway Community Center	
712 713 714 715 716 717 718 719 720 721 722 723 724 725 726 727 728 729 730 731 732 733	No Answer Veteran's Salt Creek MONTEVALLE Veterans Salt Creek Park Way Memorial Bowl Skills building Salt Creek Veterans Park Montevalle No Answer Norman Park Senior No Answer No Answer Soccer Rohr Park Otay Montevalle No Answer Parkway Community Center Salt Creek	NA Veterans Recreation Center Salt Creek Recreation Center Montevalle Recreation Center Veterans Recreation Center Salt Creek Recreation Center Memorial Bowl Park or Other Salt Creek Recreation Center Veterans Recreation Center Veterans Recreation Center Montevalle Recreation Center NA Norman Park Senior Center NA Soccer Fields Park or Other Otay Recreation Center Montevalle Recreation Center Montevalle Recreation Center Salt Creek Recreation Center Montevalle Recreation Center NA Parkway Community Center Salt Creek Recreation Center	
712 713 714 715 716 717 718 719 720 721 722 723 724 725 726 727 728 729 730 731 732 733	No Answer Veteran's Salt Creek MONTEVALLE Veterans Salt Creek Park Way Memorial Bowl Skills building Salt Creek Veterans Park Montevalle No Answer Norman Park Senior No Answer No Answer Soccer Rohr Park Otay Montevalle No Answer Parkway Community Center Salt Creek No Answer	NA Veterans Recreation Center Salt Creek Recreation Center Montevalle Recreation Center Veterans Recreation Center Salt Creek Recreation Center Memorial Bowl Park or Other Salt Creek Recreation Center Veterans Recreation Center Veterans Recreation Center Montevalle Recreation Center NA Norman Park Senior Center NA Soccer Fields Park or Other Otay Recreation Center Montevalle Recreation Center Montevalle Recreation Center Salt Creek Recreation Center NA Parkway Community Center Salt Creek Recreation Center	
712 713 714 715 716 717 718 719 720 721 722 723 724 725 726 727 728 729 730 731 732 733 734 735	No Answer Veteran's Salt Creek MONTEVALLE Veterans Salt Creek Park Way Memorial Bowl Skills building Salt Creek Veterans Park Montevalle No Answer Norman Park Senior No Answer No Answer Soccer Rohr Park Otay Montevalle No Answer Parkway Community Center Salt Creek	NA Veterans Recreation Center Salt Creek Recreation Center Montevalle Recreation Center Veterans Recreation Center Salt Creek Recreation Center Memorial Bowl Park or Other Salt Creek Recreation Center Veterans Recreation Center Veterans Recreation Center Montevalle Recreation Center NA Norman Park Senior Center NA Soccer Fields Park or Other Otay Recreation Center Montevalle Recreation Center Montevalle Recreation Center Salt Creek Recreation Center Montevalle Recreation Center NA Parkway Community Center Salt Creek Recreation Center	

737	Heritage	Heritage Recreation Center	
	Salt Creek	Salt Creek Recreation Center	
	Loma Verde Aquatic	Loma Verde Aquatic Center	
	Montevalle	Montevalle Recreation Center	
	parkway aqutic center	Parkway Aquatic Center	
	Veterans rec	Veterans Recreation Center	
	Montevalle	Montevalle Recreation Center	
	Salt Creek	Salt Creek Recreation Center	
	Harvest park	Park or Other	Harvest Park
	Salt Creek	Salt Creek Recreation Center	
	Rohr Park	Park or Other	Rohr Park
	Park Way Gymnasium	Parkway Gymnasium	
	Parkway Gym	Parkway Gymnasium	
	Monte Valle	Montevalle Recreation Center	
	Loma Verde	Loma Verde	
752	No Answer	NA	
753	No Answer	NA	
754	Salt creek recreation center	Salt Creek Recreation Center	
	Montevalle Recreation Center	Montevalle Recreation Center	
756	Loma Verde	Loma Verde	
757	No Answer	NA	
758	Montevalle	Montevalle Recreation Center	
759	Veterans	Veterans Recreation Center	
760	Salt Creek	Salt Creek Recreation Center	
761	Montevalle Park	Montevalle Recreation Center	
762	Veterans	Veterans Recreation Center	
	parkway aquatic	Parkway Aquatic Center	
764	Chula Vista Woman's Club	Chula Vista Woman's Club	
	SALT CREEK	Salt Creek Recreation Center	
	Heritage	Heritage Recreation Center	
767	Salt Creek	Salt Creek Recreation Center	
768	Parkway	Parkway	
768 769	Parkway Montevalle	Parkway Montevalle Recreation Center	
768 769 770	Parkway Montevalle Salt Creek	Parkway Montevalle Recreation Center Salt Creek Recreation Center	
768 769 770 771	Parkway Montevalle Salt Creek Salt Creek	Parkway Montevalle Recreation Center Salt Creek Recreation Center Salt Creek Recreation Center	
768 769 770 771 772	Parkway Montevalle Salt Creek Salt Creek Veterans	Parkway Montevalle Recreation Center Salt Creek Recreation Center Salt Creek Recreation Center Veterans Recreation Center	
768 769 770 771 772 773	Parkway Montevalle Salt Creek Salt Creek Veterans Veterans Rec Center	Parkway Montevalle Recreation Center Salt Creek Recreation Center Salt Creek Recreation Center Veterans Recreation Center Veterans Recreation Center	
768 769 770 771 772 773 774	Parkway Montevalle Salt Creek Salt Creek Veterans Veterans Rec Center Norman park	Parkway Montevalle Recreation Center Salt Creek Recreation Center Salt Creek Recreation Center Veterans Recreation Center Veterans Recreation Center Norman Park Senior Center	
768 769 770 771 772 773 774 775	Parkway Montevalle Salt Creek Salt Creek Veterans Veterans Rec Center Norman park Montevalle	Parkway Montevalle Recreation Center Salt Creek Recreation Center Salt Creek Recreation Center Veterans Recreation Center Veterans Recreation Center Norman Park Senior Center Montevalle Recreation Center	
768 769 770 771 772 773 774 775	Parkway Montevalle Salt Creek Salt Creek Veterans Veterans Rec Center Norman park Montevalle Veterans park and gym	Parkway Montevalle Recreation Center Salt Creek Recreation Center Salt Creek Recreation Center Veterans Recreation Center Veterans Recreation Center Norman Park Senior Center Montevalle Recreation Center Veterans Recreation Center	
768 769 770 771 772 773 774 775 776	Parkway Montevalle Salt Creek Salt Creek Veterans Veterans Rec Center Norman park Montevalle Veterans park and gym Salt Creek	Parkway Montevalle Recreation Center Salt Creek Recreation Center Salt Creek Recreation Center Veterans Recreation Center Veterans Recreation Center Norman Park Senior Center Montevalle Recreation Center Veterans Recreation Center Salt Creek Recreation Center	
768 769 770 771 772 773 774 775 776 777	Parkway Montevalle Salt Creek Salt Creek Veterans Veterans Rec Center Norman park Montevalle Veterans park and gym Salt Creek Salt creek	Parkway Montevalle Recreation Center Salt Creek Recreation Center Salt Creek Recreation Center Veterans Recreation Center Veterans Recreation Center Norman Park Senior Center Montevalle Recreation Center Veterans Recreation Center Salt Creek Recreation Center Salt Creek Recreation Center	
768 769 770 771 772 773 774 775 776 777 778	Parkway Montevalle Salt Creek Salt Creek Veterans Veterans Rec Center Norman park Montevalle Veterans park and gym Salt Creek Salt crek Terra Nova	Parkway Montevalle Recreation Center Salt Creek Recreation Center Salt Creek Recreation Center Veterans Recreation Center Veterans Recreation Center Norman Park Senior Center Montevalle Recreation Center Veterans Recreation Center Salt Creek Recreation Center Salt Creek Recreation Center Park or Other	Tierra Nova Park
768 769 770 771 772 773 774 775 776 777 778 779	Parkway Montevalle Salt Creek Salt Creek Veterans Veterans Rec Center Norman park Montevalle Veterans park and gym Salt Creek Salt crek Terra Nova Otay	Parkway Montevalle Recreation Center Salt Creek Recreation Center Salt Creek Recreation Center Veterans Recreation Center Veterans Recreation Center Norman Park Senior Center Montevalle Recreation Center Veterans Recreation Center Salt Creek Recreation Center Salt Creek Recreation Center Park or Other Otay Recreation Center	Tierra Nova Park
768 769 770 771 772 773 774 775 776 777 778 779 780 781	Parkway Montevalle Salt Creek Salt Creek Veterans Veterans Rec Center Norman park Montevalle Veterans park and gym Salt Creek Salt crek Terra Nova Otay Loma Verde	Parkway Montevalle Recreation Center Salt Creek Recreation Center Veterans Recreation Center Veterans Recreation Center Veterans Recreation Center Norman Park Senior Center Montevalle Recreation Center Veterans Recreation Center Salt Creek Recreation Center Salt Creek Recreation Center Park or Other Otay Recreation Center Loma Verde	Tierra Nova Park
768 769 770 771 772 773 774 775 776 777 778 779 780 781	Parkway Montevalle Salt Creek Salt Creek Veterans Veterans Rec Center Norman park Montevalle Veterans park and gym Salt Creek Salt creek Terra Nova Otay Loma Verde No Answer	Parkway Montevalle Recreation Center Salt Creek Recreation Center Veterans Recreation Center Veterans Recreation Center Veterans Recreation Center Norman Park Senior Center Montevalle Recreation Center Veterans Recreation Center Salt Creek Recreation Center Salt Creek Recreation Center Park or Other Otay Recreation Center Loma Verde NA	
768 769 770 771 772 773 774 775 776 777 778 779 780 781 782 783	Parkway Montevalle Salt Creek Salt Creek Veterans Veterans Rec Center Norman park Montevalle Veterans park and gym Salt Creek Salt crek Terra Nova Otay Loma Verde No Answer baseball	Parkway Montevalle Recreation Center Salt Creek Recreation Center Veterans Recreation Center Veterans Recreation Center Veterans Recreation Center Norman Park Senior Center Montevalle Recreation Center Veterans Recreation Center Salt Creek Recreation Center Salt Creek Recreation Center Salt Creek Recreation Center Dark or Other Otay Recreation Center Loma Verde NA Park or Other	Tierra Nova Park Other
768 769 770 771 772 773 774 775 776 777 778 779 780 781 782 783	Parkway Montevalle Salt Creek Salt Creek Veterans Veterans Rec Center Norman park Montevalle Veterans park and gym Salt Creek Salt creek Salt crek Terra Nova Otay Loma Verde No Answer baseball Montevalle Rec. Center	Parkway Montevalle Recreation Center Salt Creek Recreation Center Veterans Recreation Center Veterans Recreation Center Norman Park Senior Center Montevalle Recreation Center Veterans Recreation Center Salt Creek Recreation Center Salt Creek Recreation Center Salt Creek Recreation Center Dark or Other Otay Recreation Center Loma Verde NA Park or Other Montevalle Recreation Center	
768 769 770 771 772 773 774 775 776 777 778 779 780 781 782 783 784	Parkway Montevalle Salt Creek Salt Creek Veterans Veterans Rec Center Norman park Montevalle Veterans park and gym Salt Creek Salt crek Terra Nova Otay Loma Verde No Answer baseball Montevalle Rec. Center Loma Verde	Parkway Montevalle Recreation Center Salt Creek Recreation Center Veterans Recreation Center Veterans Recreation Center Veterans Recreation Center Norman Park Senior Center Montevalle Recreation Center Veterans Recreation Center Salt Creek Recreation Center Salt Creek Recreation Center Salt Creek Recreation Center Dark or Other Otay Recreation Center Loma Verde NA Park or Other Montevalle Recreation Center Loma Verde Loma Verde	
768 769 770 771 772 773 774 775 776 777 778 779 780 781 782 783 784 785	Parkway Montevalle Salt Creek Salt Creek Veterans Veterans Rec Center Norman park Montevalle Veterans park and gym Salt Creek Salt crek Terra Nova Otay Loma Verde No Answer baseball Montevalle Rec. Center Loma Verde Loma Verde Loma Verde Loma Verde	Parkway Montevalle Recreation Center Salt Creek Recreation Center Veterans Recreation Center Veterans Recreation Center Veterans Recreation Center Norman Park Senior Center Montevalle Recreation Center Veterans Recreation Center Salt Creek Recreation Center Salt Creek Recreation Center Salt Creek Recreation Center Dark or Other Otay Recreation Center Loma Verde NA Park or Other Montevalle Recreation Center Loma Verde Loma Verde Loma Verde Loma Verde Loma Verde	
768 769 770 771 772 773 774 775 776 777 778 779 780 781 782 783 784 785	Parkway Montevalle Salt Creek Salt Creek Veterans Veterans Rec Center Norman park Montevalle Veterans park and gym Salt Creek Salt crek Terra Nova Otay Loma Verde No Answer baseball Montevalle Rec. Center Loma Verde No Answer	Parkway Montevalle Recreation Center Salt Creek Recreation Center Veterans Recreation Center Veterans Recreation Center Veterans Recreation Center Norman Park Senior Center Montevalle Recreation Center Veterans Recreation Center Salt Creek Recreation Center Salt Creek Recreation Center Park or Other Otay Recreation Center Loma Verde NA Park or Other Montevalle Recreation Center Loma Verde Loma Verde Loma Verde NA	
768 769 770 771 772 773 774 775 776 777 778 779 780 781 782 783 784 785 786 787	Parkway Montevalle Salt Creek Salt Creek Veterans Veterans Rec Center Norman park Montevalle Veterans park and gym Salt Creek Salt crek Terra Nova Otay Loma Verde No Answer baseball Montevalle Rec. Center Loma Verde No Answer No Answer	Parkway Montevalle Recreation Center Salt Creek Recreation Center Veterans Recreation Center Veterans Recreation Center Veterans Recreation Center Norman Park Senior Center Montevalle Recreation Center Veterans Recreation Center Salt Creek Recreation Center Salt Creek Recreation Center Park or Other Otay Recreation Center Loma Verde NA Park or Other Montevalle Recreation Center Loma Verde Loma Verde Loma Verde NA NA NA	Other
768 769 770 771 772 773 774 775 776 777 778 779 780 781 782 783 784 785 786 787	Parkway Montevalle Salt Creek Salt Creek Veterans Veterans Rec Center Norman park Montevalle Veterans park and gym Salt Creek Salt crek Terra Nova Otay Loma Verde No Answer baseball Montevalle Rec. Center Loma Verde No Answer No Answer No Answer Rohr	Parkway Montevalle Recreation Center Salt Creek Recreation Center Veterans Recreation Center Veterans Recreation Center Veterans Recreation Center Norman Park Senior Center Montevalle Recreation Center Veterans Recreation Center Salt Creek Recreation Center Salt Creek Recreation Center Park or Other Otay Recreation Center Loma Verde NA Park or Other Montevalle Recreation Center Loma Verde Loma Verde Loma Verde NA NA Park or Other	
768 769 770 771 772 773 774 775 776 777 778 779 780 781 782 783 784 785 786 787 788 789 790	Parkway Montevalle Salt Creek Salt Creek Veterans Veterans Rec Center Norman park Montevalle Veterans park and gym Salt Creek Salt crek Terra Nova Otay Loma Verde No Answer baseball Montevalle Rec. Center Loma Verde No Answer No Answer No Answer No Answer No Answer Rohr No Answer	Parkway Montevalle Recreation Center Salt Creek Recreation Center Veterans Recreation Center Veterans Recreation Center Veterans Recreation Center Norman Park Senior Center Montevalle Recreation Center Veterans Recreation Center Salt Creek Recreation Center Salt Creek Recreation Center Park or Other Otay Recreation Center Loma Verde NA Park or Other Montevalle Recreation Center Loma Verde Loma Verde Loma Verde NA NA Park or Other NA NA Park or Other NA NA Park or Other	Other
768 769 770 771 772 773 774 775 776 777 778 779 780 781 782 783 784 785 786 787 788 789 790	Parkway Montevalle Salt Creek Salt Creek Veterans Veterans Rec Center Norman park Montevalle Veterans park and gym Salt Creek Salt crek Terra Nova Otay Loma Verde No Answer baseball Montevalle Rec. Center Loma Verde No Answer Rohr No Answer Otay Rec.	Parkway Montevalle Recreation Center Salt Creek Recreation Center Veterans Recreation Center Veterans Recreation Center Veterans Recreation Center Norman Park Senior Center Montevalle Recreation Center Veterans Recreation Center Salt Creek Recreation Center Salt Creek Recreation Center Park or Other Otay Recreation Center Loma Verde NA Park or Other Montevalle Recreation Center Loma Verde Loma Verde NA NA Park or Other NA NA Park or Other NA NA Otay Recreation Center	Other
768 769 770 771 772 773 774 775 776 777 778 779 780 781 782 783 784 785 786 787 788 789 790 791	Parkway Montevalle Salt Creek Salt Creek Veterans Veterans Rec Center Norman park Montevalle Veterans park and gym Salt Creek Salt crek Terra Nova Otay Loma Verde No Answer baseball Montevalle Rec. Center Loma Verde No Answer Otay Rec. Montevalle	Parkway Montevalle Recreation Center Salt Creek Recreation Center Veterans Recreation Center Veterans Recreation Center Veterans Recreation Center Norman Park Senior Center Montevalle Recreation Center Veterans Recreation Center Veterans Recreation Center Salt Creek Recreation Center Salt Creek Recreation Center Park or Other Otay Recreation Center Loma Verde NA Park or Other Montevalle Recreation Center Loma Verde NA NA Park or Other NA NA Park or Other NA Otay Recreation Center Montevalle Recreation Center NA Otay Recreation Center	Other
768 769 770 771 772 773 774 775 776 777 778 779 780 781 782 783 784 785 786 787 788 789 790 791 792	Parkway Montevalle Salt Creek Salt Creek Veterans Veterans Rec Center Norman park Montevalle Veterans park and gym Salt Creek Salt crek Terra Nova Otay Loma Verde No Answer baseball Montevalle Rec. Center Loma Verde No Answer Otay Rec. Montevalle No Answer	Parkway Montevalle Recreation Center Salt Creek Recreation Center Veterans Recreation Center Veterans Recreation Center Veterans Recreation Center Norman Park Senior Center Montevalle Recreation Center Veterans Recreation Center Veterans Recreation Center Salt Creek Recreation Center Salt Creek Recreation Center Park or Other Otay Recreation Center Loma Verde NA Park or Other Montevalle Recreation Center Loma Verde Loma Verde NA NA Park or Other NA Otay Recreation Center Montevalle Recreation Center Loma Verde NA Park or Other NA Otay Recreation Center Montevalle Recreation Center Montevalle Recreation Center	Other
768 769 770 771 772 773 774 775 776 777 778 779 780 781 782 783 784 785 786 787 788 789 790 791 792 793	Parkway Montevalle Salt Creek Salt Creek Veterans Veterans Rec Center Norman park Montevalle Veterans park and gym Salt Creek Salt crek Terra Nova Otay Loma Verde No Answer baseball Montevalle Rec. Center Loma Verde No Answer Otay Rec. Montevalle No Answer Loma Verde	Parkway Montevalle Recreation Center Salt Creek Recreation Center Veterans Recreation Center Veterans Recreation Center Veterans Recreation Center Norman Park Senior Center Montevalle Recreation Center Veterans Recreation Center Veterans Recreation Center Salt Creek Recreation Center Salt Creek Recreation Center Park or Other Otay Recreation Center Loma Verde NA Park or Other Montevalle Recreation Center Loma Verde NA NA Park or Other NA Otay Recreation Center Montevalle Recreation Center NA Otay Recreation Center Montevalle Recreation Center NA Otay Recreation Center Montevalle Recreation Center Montevalle Recreation Center Montevalle Recreation Center	Other Rohr Park
768 769 770 771 772 773 774 775 776 777 778 779 780 781 782 783 784 785 786 787 788 789 790 791 792 793	Parkway Montevalle Salt Creek Salt Creek Veterans Veterans Rec Center Norman park Montevalle Veterans park and gym Salt Creek Salt creek Salt crek Terra Nova Otay Loma Verde No Answer baseball Montevalle Rec. Center Loma Verde No Answer Otay Rec. Montevalle No Answer Otay Rec.	Parkway Montevalle Recreation Center Salt Creek Recreation Center Veterans Recreation Center Veterans Recreation Center Veterans Recreation Center Norman Park Senior Center Montevalle Recreation Center Veterans Recreation Center Veterans Recreation Center Veterans Recreation Center Salt Creek Recreation Center Salt Creek Recreation Center Day Recreation Center Loma Verde NA Park or Other Montevalle Recreation Center Loma Verde NA NA Park or Other NA Otay Recreation Center Montevalle Recreation Center Loma Verde NA NA Park or Other NA Otay Recreation Center Montevalle Recreation Center Montevalle Recreation Center NA Otay Recreation Center Montevalle Recreation Center Montevalle Recreation Center NA Loma Verde Park or Other	Other
768 769 770 771 772 773 774 775 776 777 778 779 780 781 782 783 784 785 786 787 788 789 790 791 792 793 794 795	Parkway Montevalle Salt Creek Salt Creek Veterans Veterans Rec Center Norman park Montevalle Veterans park and gym Salt Creek Salt crek Terra Nova Otay Loma Verde No Answer baseball Montevalle Rec. Center Loma Verde No Answer Loma Verde No Answer Loma Verde No Answer No Answer Loma Verde No Answer Otay Rec. Montevalle No Answer Loma Verde baseball Memorial Bowl	Parkway Montevalle Recreation Center Salt Creek Recreation Center Veterans Recreation Center Veterans Recreation Center Veterans Recreation Center Norman Park Senior Center Montevalle Recreation Center Veterans Recreation Center Veterans Recreation Center Salt Creek Recreation Center Salt Creek Recreation Center Park or Other Otay Recreation Center Loma Verde NA Park or Other Montevalle Recreation Center Loma Verde NA Park or Other NA Park or Other NA Otay Recreation Center Montevalle Recreation Center Loma Verde NA Park or Other NA Otay Recreation Center Montevalle Recreation Center Memorial Bowl	Other Rohr Park
768 769 770 771 772 773 774 775 776 777 778 779 780 781 782 783 784 785 786 787 788 789 790 791 792 793 794 795 796	Parkway Montevalle Salt Creek Salt Creek Veterans Veterans Rec Center Norman park Montevalle Veterans park and gym Salt Creek Salt creek Salt crek Terra Nova Otay Loma Verde No Answer baseball Montevalle Rec. Center Loma Verde No Answer Otay Rec. Montevalle No Answer Otay Rec.	Parkway Montevalle Recreation Center Salt Creek Recreation Center Veterans Recreation Center Veterans Recreation Center Veterans Recreation Center Norman Park Senior Center Montevalle Recreation Center Veterans Recreation Center Veterans Recreation Center Veterans Recreation Center Salt Creek Recreation Center Salt Creek Recreation Center Day Recreation Center Loma Verde NA Park or Other Montevalle Recreation Center Loma Verde NA NA Park or Other NA Otay Recreation Center Montevalle Recreation Center Loma Verde NA NA Park or Other NA Otay Recreation Center Montevalle Recreation Center Montevalle Recreation Center NA Otay Recreation Center Montevalle Recreation Center Montevalle Recreation Center NA Loma Verde Park or Other	Other Rohr Park

799	Montevalle Rec. Center	Montevalle Recreation Center	
800	Otay Rec.	Otay Recreation Center	
801	No Answer	NA	
802	Rohr Park	Park or Other	Rohr Park
	park	Park or Other	Parks
804	Heritage	Heritage Recreation Center	
805	class for children	Park or Other	Other
	Parks (various)	Park or Other	Parks
	No Answer	NA	
808	Parkway Gym	Parkway Gymnasium	
809	classes	Park or Other	Other
810	No Answer	NA	
811	trails to walk	Park or Other	Other
812	Loma Verde Aquatic Center	Loma Verde Aquatic Center	
813	YMCA	Park or Other	Other
814	No Answer	NA	
815	No Answer	NA	
816	Salt Creek	Salt Creek Recreation Center	

	3rd Choice Responses		3rd Choice park or other
	veterans	Veterans Recreation Center	<u> </u>
	The park behind the CV library Central.	Park or Other	Friendship Park
	Heritage	Heritage Recreation Center	
	Youth sports	Park or Other	Other
	Dance Variable program	Park or Other	Other
	Youth sports Woman's Club	Park or Other Chula Vista Woman's Club	Other
	Baseball	Park or Other	Other
	No Answer	NA	Otilei
	No Answer	NA NA	
	Gymnastics	Park or Other	Other
	No Answer	NA	Other
	Memorial Bowl	Memorial Bowl	
	Otay	Otay Recreation Center	
	Sports	Park or Other	Other
	Aquatic Centers	Park or Other	Swimming/Aquatic Facilities
	No Answer	NA	
21	No Answer	NA	
22	No Answer	NA	
23	Loma	Loma Verde	
24	Parkway Gym	Parkway Gymnasium	
	Senior	Park or Other	Other
	Community activities	Park or Other	Other
	No Answer	NA	
	Roller hockey facility - Sunset View Park	Roller hockey facility - Sunset View	/ Park
	No Answer	NA	
	Walks	Park or Other	Other
	Heritage rec.	Heritage Recreation Center	
	No Answer	NA	
	Norman Center Loma Verde Rec. Ctr.	Norman Park Senior Center	
	Parkway	Loma Verde Recreation Center Parkway	
	No Answer	NA NA	
	No Answer	NA NA	
	No Answer	NA NA	
	No Answer	NA NA	
	No Answer	NA	
	No Answer	NA	
	Memorial Bowl	Memorial Bowl	
	Norman Park Center	Norman Park Senior Center	
	No Answer	NA	
	Norman Park Senior	Norman Park Senior Center	
46	Norman	Norman Park Senior Center	
47	No Answer	NA	
	No Answer	NA	
	Loma Verde	Loma Verde	
	Memorial Bowl	Memorial Bowl	
	No Answer	NA	
	San Miguel Park	Mt. San Miguel Park	
56	Otay	Otay Recreation Center	

57	Parkway Community Center	Darkway Community Contar	
	Loma Verde Aquatic Center	Parkway Community Center Loma Verde Aquatic Center	
	Loma Verde Aquatic Certier	Loma Verde Aquatic Center	
	No Answer	NA	
	Salt Creek	Salt Creek Recreation Center	
	Loma Verde	Loma Verde	
	Parkway Rec	Parkway Community Center	
	Loma Verde Rec.	Loma Verde Recreation Center	
	Norman Park Senior Center	Norman Park Senior Center	
66	No Answer	NA	
67	Otay Center	Otay Recreation Center	
68	No Answer	NA	
69	Otay Rec	Otay Recreation Center	
70	No Answer	NA	
71	Parkway	Parkway	
72	No Answer	NA	
	Heritage Rec Center	Heritage Recreation Center	
	Parkway Aquatic	Parkway Aquatic Center	
	Hilltop Park	Park or Other	Hilltop Park
	No Answer	NA	
	No Answer	NA	
	No Answer	NA NA	
	Adult sports	Park or Other	Other
			Other
	No Answer	NA	
	No Answer	NA	
	No Answer	NA	
	CV Woman's Club	Chula Vista Woman's Club	
	Memorial Bowl	Memorial Bowl	
	No Answer	NA	
	No Answer	NA	
	Norman Park Senior Ctr.	Norman Park Senior Center	
88	Heritage Recreation Center	Heritage Recreation Center	
89	No Answer	NA	
89	No Answer Norman Park Sr. Ctr.	NA Norman Park Senior Center	
89 90		1	
90 91	Norman Park Sr. Ctr.	Norman Park Senior Center	
90 91 92	Norman Park Sr. Ctr. No Answer No Answer	Norman Park Senior Center NA NA	
90 91 92 93	Norman Park Sr. Ctr. No Answer	Norman Park Senior Center NA	
90 91 92 93 94	Norman Park Sr. Ctr. No Answer No Answer Memorial Bowl No Answer	Norman Park Senior Center NA NA Memorial Bowl NA	
89 90 91 92 93 94	Norman Park Sr. Ctr. No Answer No Answer Memorial Bowl No Answer No Answer	Norman Park Senior Center NA NA Memorial Bowl NA NA	
89 90 91 92 93 94 95	Norman Park Sr. Ctr. No Answer No Answer Memorial Bowl No Answer No Answer No Answer	Norman Park Senior Center NA NA Memorial Bowl NA NA NA	
89 90 91 92 93 94 95 96	Norman Park Sr. Ctr. No Answer No Answer Memorial Bowl No Answer No Answer No Answer No Answer Norman Center	Norman Park Senior Center NA NA Memorial Bowl NA NA NA NA NA NORMANA N	
89 90 91 92 93 94 95 96 97	Norman Park Sr. Ctr. No Answer No Answer Memorial Bowl No Answer No Answer No Answer Norman Center No Answer	Norman Park Senior Center NA NA Memorial Bowl NA NA NA NA NA NOrman Park Senior Center NA	
89 90 91 92 93 94 95 96 97 98	Norman Park Sr. Ctr. No Answer No Answer Memorial Bowl No Answer No Answer No Answer Norman Center No Answer No Answer	Norman Park Senior Center NA NA Memorial Bowl NA NA NA NA NA NOrman Park Senior Center NA NA	
89 90 91 92 93 94 95 96 97 98 99	Norman Park Sr. Ctr. No Answer No Answer Memorial Bowl No Answer No Answer No Answer Norman Center No Answer No Answer No Answer No Answer	Norman Park Senior Center NA NA Memorial Bowl NA NA NA NA NA NOrman Park Senior Center NA NA NA	
89 90 91 92 93 94 95 96 97 98 99	Norman Park Sr. Ctr. No Answer No Answer Memorial Bowl No Answer No Answer No Answer Norman Center No Answer No Answer No Answer No Answer No Answer No Answer	Norman Park Senior Center NA NA Memorial Bowl NA NA NA NA NORMAN NORMAN NA N	
89 90 91 92 93 94 95 96 97 98 99 100 101	Norman Park Sr. Ctr. No Answer No Answer Memorial Bowl No Answer No Answer No Answer No Answer Norman Center No Answer	Norman Park Senior Center NA NA Memorial Bowl NA NA NA NA Norman Park Senior Center NA	
89 90 91 92 93 94 95 96 97 98 99 100 101 102	Norman Park Sr. Ctr. No Answer No Answer Memorial Bowl No Answer No Answer No Answer Norman Center No Answer	Norman Park Senior Center NA NA Memorial Bowl NA NA NA NORMANA NORMANA NA	
89 90 91 92 93 94 95 96 97 98 99 100 101 102 103	Norman Park Sr. Ctr. No Answer No Answer Memorial Bowl No Answer No Answer No Answer Norman Center No Answer	Norman Park Senior Center NA NA Memorial Bowl NA NA NA NOrman Park Senior Center NA	
89 90 91 92 93 94 95 96 97 98 99 100 101 102 103 104	Norman Park Sr. Ctr. No Answer No Answer Memorial Bowl No Answer No Answer No Answer Norman Center No Answer	Norman Park Senior Center NA NA Memorial Bowl NA NA NA NOrman Park Senior Center NA	
89 90 91 92 93 94 95 96 97 98 99 100 101 102 103 104 105	Norman Park Sr. Ctr. No Answer No Answer Memorial Bowl No Answer No Answer No Answer Norman Center No Answer	Norman Park Senior Center NA NA Memorial Bowl NA NA NA Norman Park Senior Center NA	
89 90 91 92 93 94 95 96 97 98 99 100 101 102 103 104 105 106	Norman Park Sr. Ctr. No Answer No Answer Memorial Bowl No Answer No Answer No Answer Norman Center No Answer	Norman Park Senior Center NA NA Memorial Bowl NA NA NA Norman Park Senior Center NA	
89 90 91 92 93 94 95 96 97 98 99 100 101 102 103 104 105 106 107	Norman Park Sr. Ctr. No Answer No Answer Memorial Bowl No Answer No Answer No Answer Norman Center No Answer	Norman Park Senior Center NA NA Memorial Bowl NA NA NA Norman Park Senior Center NA	
89 90 91 92 93 94 95 96 97 98 99 100 101 102 103 104 105 106 107 108	Norman Park Sr. Ctr. No Answer No Answer Memorial Bowl No Answer	Norman Park Senior Center NA NA Memorial Bowl NA NA NA Norman Park Senior Center NA	
89 90 91 92 93 94 95 96 97 98 99 100 101 102 103 104 105 106 107 108 109	Norman Park Sr. Ctr. No Answer No Answer Memorial Bowl No Answer	Norman Park Senior Center NA NA Memorial Bowl NA NA NA Norman Park Senior Center NA	
89 90 91 92 93 94 95 96 97 98 99 100 101 102 103 104 105 106 107 108 109	Norman Park Sr. Ctr. No Answer No Answer Memorial Bowl No Answer	Norman Park Senior Center NA NA Memorial Bowl NA NA NA NORMANA NA	
89 90 91 92 93 94 95 96 97 98 99 100 101 102 103 104 105 106 107 108 109	Norman Park Sr. Ctr. No Answer No Answer Memorial Bowl No Answer	Norman Park Senior Center NA NA Memorial Bowl NA NA NA NORMAN NA N	
89 90 91 92 93 94 95 96 97 98 99 100 101 102 103 104 105 106 107 108 109 110 111	Norman Park Sr. Ctr. No Answer No Answer Memorial Bowl No Answer	Norman Park Senior Center NA NA Memorial Bowl NA NA NA NORMANA NA	
89 90 91 92 93 94 95 96 97 98 99 100 101 102 103 104 105 106 107 108 109 110 111 112	Norman Park Sr. Ctr. No Answer No Answer Memorial Bowl No Answer No Answer No Answer Norman Center No Answer	Norman Park Senior Center NA NA Memorial Bowl NA NA NA NORMAN NA N	McKenzie Creek Park
89 90 91 92 93 94 95 96 97 98 99 100 101 102 103 104 105 106 107 108 109 110 111 112	Norman Park Sr. Ctr. No Answer No Answer Memorial Bowl No Answer	Norman Park Senior Center NA NA Memorial Bowl NA NA NA NORMAN NA N	McKenzie Creek Park
89 90 91 92 93 94 95 96 97 98 99 100 101 102 103 104 105 106 107 108 109 110 111 112 113	Norman Park Sr. Ctr. No Answer No Answer Memorial Bowl No Answer	Norman Park Senior Center NA NA Memorial Bowl NA NA NA NOrman Park Senior Center NA	McKenzie Creek Park
89 90 91 92 93 94 95 96 97 98 99 100 101 102 103 104 105 106 107 108 109 110 111 112 113 114 115	Norman Park Sr. Ctr. No Answer No Answer Memorial Bowl No Answer No Answer	Norman Park Senior Center NA NA Memorial Bowl NA NA NA NORMAN NA N	McKenzie Creek Park
89 90 91 92 93 94 95 96 97 98 99 100 101 102 103 104 105 106 107 108 109 110 111 112 113 114 115 116	Norman Park Sr. Ctr. No Answer No Answer Memorial Bowl No Answer	Norman Park Senior Center NA NA Memorial Bowl NA NA NA NORMAN NA N	McKenzie Creek Park

110	No Anguar	INIA	Г
	No Answer	NA	
	Veterans	Veterans Recreation Center	
	Salt Creek	Salt Creek Recreation Center	
	Salt Creek	Salt Creek Recreation Center	
	No Answer	NA	
	Veterans	Veterans Recreation Center	
	No Answer	NA	
	No Answer	NA	
127	No Answer	NA	
128	No Answer	NA	
129	No Answer	NA	
130	Parkway aquatic center	Parkway Aquatic Center	
131	Montevalle	Montevalle Recreation Center	
132	Creative arts	Park or Other	Other
133	No Answer	NA	
134	Otay Rec.	Otay Recreation Center	
	No Answer	NA	
136	No Answer	NA	
	Salt Creek	Salt Creek Recreation Center	
	Mt. San Miguel Park	Mt. San Miguel Park	
	Otay Park	Otay Recreation Center	
	Youth Baseball	Youth baseball/softball diamonds	
	No Answer	NA	
	Veterans	Veterans Recreation Center	
	montevalle	Montevalle Recreation Center	
	No Answer	NA	
	No Answer	NA	
	Soccer fields	Soccer Fields	
	Heritage	Heritage Recreation Center	
	Norman Park Senior Ctr.	Norman Park Senior Center	
	No Answer	NA	
	Norman Park Center	Norman Park Senior Center	
	No Answer	NA NA	
	No Answer	NA	
	Montevalle	Montevalle Recreation Center	
	Loma verde aquatics	Loma Verde Aquatic Center	
	Otay Recreation center	Otay Recreation Center	
	salt creek	Salt Creek Recreation Center	
	Parkway	Parkway	
	special events	Park or Other	Other
	No Answer	NA OIL	0.11
	Keep them all!	Park or Other	Other
	Salt Creek	Salt Creek Recreation Center	
	Parkway Community Center	Parkway Community Center	
	No Answer	NA	
	No Answer	NA	
	Park way aquatic center	Parkway Aquatic Center	
	Park	Park or Other	Parks
	Salt Creek	Salt Creek Recreation Center	
	No Answer	NA	
	Parkway Aquatic Center	Parkway Aquatic Center	
	Veterans	Veterans Recreation Center	
174	No Answer	NA	
	All parks	Park or Other	Parks
	Youth baseball	Youth baseball/softball diamonds	
	Loma Verde Community Center	Loma Verde Recreation Center	
	C.V. Library	Park or Other	Other
	Parkway Gymnasium	Parkway Gymnasium	
	Parkway aquatic center	Parkway Aquatic Center	
		, ,,,,,,,,,,,,,,,,,,,,,,,,,,,,,,,,,,	i .

191	Community center	Park or Other	Other
	Parkway	Parkway	Other
	No Answer	NA	
	No Answer	NA .	
	Otay	Otay Recreation Center	
	Heritage	Heritage Recreation Center	
	Heritage		
		Heritage Recreation Center	
	Otay Rec Center	Otay Recreation Center	
	No Answer	NA :: 0	
	Parkway Community	Parkway Community Center	
	Memorial Bowl	Memorial Bowl	
	Serebon	Park or Other	Other
	Chula Vista Women's Club	Chula Vista Woman's Club	
	Soccer fields	Soccer Fields	
	No Answer	NA	
	Heritage	Heritage Recreation Center	
	No Answer	NA	
	No Answer	NA	
	Parkway Aquatic Center	Parkway Aquatic Center	
	No Answer	NA	
	No Answer	NA	
	Veterans	Veterans Recreation Center	
203	after school program	Park or Other	Other
	No Answer	NA	
205	No Answer	NA	
206	No Answer	NA	
207	Soccer Fields	Soccer Fields	
208	No Answer	NA	
209	No Answer	NA	
210	No Answer	NA	
	No Answer	NA	
	Salt Creek	Salt Creek Recreation Center	
	Soccer fields	Soccer Fields	
	Lima verde pool	Loma Verde	
	No Answer	NA	
	Parks	Park or Other	Parks
	salt creek	Salt Creek Recreation Center	r unio
	No Answer	NA	
	No Answer	NA	
	mt. san miguel park	Mt. San Miguel Park	
	parkway aquatic center	Parkway Aquatic Center	
	Aquatic	Park or Other	Swimming/Aquatic Facilities
	heritage	Heritage Recreation Center	- Cwilling/Aquate Facilities
	adult baseball/softball diamonds	Adult baseball/softball diamonds	
	Parkway Gymansium	Parkway Gymnasium	
	No Answer	NA	
	Parkway	Parkway	
	No Answer	NA	
		Parkway	
	parkway	,	
	No Answer	NA	
	Loma Verde aquatic Center	Loma Verde Aquatic Center Montevalle Recreation Center	
	Montevalle		
	norman park - i hear they have great programs	Norman Park Senior Center	
	Otay Recreation center	Otay Recreation Center	
	San Miguel	Mt. San Miguel Park	
	No Answer	NA	
	Otay	Otay Recreation Center	
	No Answer	NA	
	Montevalle	Montevalle Recreation Center	
	No Answer	NA	
	montevalle Rec Center	Montevalle Recreation Center	
ı 242	Otay Recreation Center (Centro Recreativo Ota	Otay Recreation Center	

243 Montevalle Recreation Center	Montevalle Recreation Center	
244 No Answer	NA	
245 Parkway Community Center	Parkway Community Center	
246 Farmers market		Other
	Park or Other	Other
247 Mt. San Miguel	Mt. San Miguel Park	
248 No Answer	NA	
249 No Answer	NA	
250 .	NA	
251 Otay Recreation Center	Otay Recreation Center	
252 Loma Verde Aquatic	Loma Verde Aquatic Center	
253 memorial park	Memorial Bowl	
254 Heritage	Heritage Recreation Center	
255 Strength Building Class	Park or Other	Other
256 No Answer	NA	
257 Parkway Gym	Parkway Gymnasium	
258 No Answer	NA	
259 Heritage	Heritage Recreation Center	
260 Salt Creek Park and Rec	Salt Creek Recreation Center	
261 OPEN PARKWAY POOL TO PUBLIC		Other
		Other
262 Parkway	Parkway	M
263 Mountain Hawk	Park or Other	Mountain Hawk Park
264 No Answer	NA	
265 No Answer	NA	
266 Salt creek fields	Salt Creek Recreation Center	
267 No Answer	NA	
268 No Answer	NA	
269 Parkway Community Center	Parkway Community Center	
270 Soccer fields	Soccer Fields	
271 No Answer	NA	
272 Parkway Aquatic Center	Parkway Aquatic Center	
273 Veterans Recreation Center	Veterans Recreation Center	
274 Heretage Rec Center	Heritage Recreation Center	
275 Ioma verde rec center	Loma Verde Recreation Center	
276 No Answer	NA	
277 No Answer	NA NA	
	F	_
278 Montevalle Recreation Center	Montevalle Recreation Center	
279 mt san miguel	Mt. San Miguel Park	
280 Loma Verde Aquatic Center	Loma Verde Aquatic Center	
281 Parkway Gym	Parkway Gymnasium	
282 No Answer	NA	
283 Park	Park or Other	Parks
284 Park	Park or Other	Parks
285 No Answer	NA	
286 Parkway aquatic	Parkway Aquatic Center	
287 Baseball	Park or Other	Other
288 No Answer	NA	
289 No Answer	NA	
290 No Answer	NA	
291 Parks	Park or Other	Parks
292 No Answer	NA	
293 Veterans Recreation	Veterans Recreation Center	
294 Veterans	Veterans Recreation Center	
295 Memoria Bowel	Memorial Bowl	<u> </u>
296 Norman Center	Norman Park Senior Center	
297 mt. sn miguel	Mt. San Miguel Park	
		+
298 Norman Park	Norman Park Senior Center	Othor
299 Olympicio soccer	Park or Other	Other
300 Sunset View	Park or Other	Sunset View Park
301 salt creek	Salt Creek Recreation Center	
302 Del Rey Canyon	Park or Other	Del Rey Canyon Park
	Park or Other Parkway Aquatic Center Mt. San Miguel Park	Del Rey Canyon Park

205	Otay Rec Ctr.	Otov Poorcation Contar	1
	Salt Creek	Otay Recreation Center Salt Creek Recreation Center	
	No Answer	NA	
	No Answer	NA NA	
			Luckie Welley Deyk
	Lucky Waller	Park or Other	Luckie Waller Park
	Montevalle Park	Montevalle Recreation Center	
311		NA	
	baseball juvenil	Youth baseball/softball diamonds	
	Veterans Park	Park or Other	Veterans Park
	No Answer	NA	
	No Answer	NA	
	Otay	Otay Recreation Center	
	Parkway	Parkway	
	No Answer	NA	
319	Heritage Recreation Center	Heritage Recreation Center	
320	No Answer	NA	
321	No Answer	NA	
322	Mountain Hawk Park	Park or Other	Mountain Hawk Park
323	Salt Creek	Salt Creek Recreation Center	
324	heritage recration center	Heritage Recreation Center	
	Base Ball Para Adultos Mayores	Adult baseball/softball diamonds	
	Soccer fields	Soccer Fields	
	Loma Verde Pool	Loma Verde Aquatic Center	
	otay	Otay Recreation Center	
	No Answer	NA	
	Friendship Park by civic library	Park or Other	Friendship Park
	Salt Creek Recreation	Salt Creek Recreation Center	i nenashipi ark
	Veteran's Park	Park or Other	Veterans Park
	No Answer	NA	veteraris Faik
	Mt Hawk Park	Park or Other	Mountain Hawk Park
		-	
	Ceramic classes	Park or Other	Other
	PARKWAY AQUATIC CENTER	Parkway Aquatic Center	
	Adult baseball/softball diamonds	Adult baseball/softball diamonds	Little - David
	hilltop park	Park or Other	Hilltop Park
	No Answer	NA CH	Oil
	Fields	Park or Other	Other
	Greg Rogers Park	Park or Other	Greg Rogers Park
	Countryside Park	Park or Other	Countryside Park
346	No Answer	NA	
	Salt Creek Rec Center	Salt Creek Recreation Center	
	Parkway Aquatic Center	Parkway Aquatic Center	
	Parkway Pool	Parkway Aquatic Center	M
	Mountain Hawk	Park or Other	Mountain Hawk Park
	Otay	Otay Recreation Center	
	No Answer	NA	
	No Answer	NA	
	Parkway Aquatic	Parkway Aquatic Center	
	No Answer	NA	
	No Answer	NA	
	No Answer	NA	
	Ioma verde	Loma Verde	
	Windingwalk	Park or Other	Windingwalk Park
	No Answer	NA	
	No Answer	NA	
362	No Answer	NA	
363	Chula Vista Women's Club	Chula Vista Woman's Club	
364	No Answer	NA	
	NORMAN PARK SENIOR CENTER	Norman Park Senior Center	
366	Memorial Bowl	Memorial Bowl	

267	Soccer Fields	Soccer Fields	
	Rohr Park	Park or Other	Rohr Park
	Parkway Gym	Parkway Gymnasium	NOIII Paik
	Otay Ranch	Otay Recreation Center	
	Otay Nation Otay	Otay Recreation Center	
	Heritage Rec Center	Heritage Recreation Center	
	No Answer	NA	
	Heritage	Heritage Recreation Center	
	loma verde	Loma Verde	
	No Answer	NA	
	No Answer	NA	
	Montevalle recreation Center	Montevalle Recreation Center	
	No Answer	NA	
	Baseball	Park or Other	Other
	Soccer fields	Soccer Fields	
	Saltcreek	Salt Creek Recreation Center	
	Memorial Bowl	Memorial Bowl	
	Veterans	Veterans Recreation Center	
	Swimming pool	Park or Other	Swimming/Aquatic Facilities
	Lima verde	Loma Verde	
	Heritage	Heritage Recreation Center	
	No Answer	NA	
	Parkway aquatic ctr	Parkway Aquatic Center	
	No Answer	NA	
	loma verde	Loma Verde	
392	Montavelle	Montevalle Recreation Center	
393	Loma Verde	Loma Verde	
394	No Answer	NA	
395	Heritage	Heritage Recreation Center	
396	No Answer	NA	
397	Otay	Otay Recreation Center	
398	Salt Creek	Salt Creek Recreation Center	
399	No Answer	NA	
400	Salt Creek	Salt Creek Recreation Center	
401	soccer fields	Soccer Fields	
402	No Answer	NA	
403	No Answer	NA	
404	Library (it is not included with Parks and Recre	Park or Other	Other
	No Answer	NA	
406	soccer fields	Soccer Fields	
	Mt. Miguel	Mt. San Miguel Park	
	No Answer	NA	
	Aquatics	Park or Other	Swimming/Aquatic Facilities
	Veterans Rec Center	Veterans Recreation Center	5
	Montevalle	Montevalle Recreation Center	
	Veterans Recreation Center	Veterans Recreation Center	
	Parkway aquatic	Parkway Aquatic Center	
	Otay	Otay Recreation Center	
	Veterans recreation center	Veterans Recreation Center	
	Marisol Park in my neighborhood	Park or Other	Marisol Park
	No Answer	NA	
	No Answer	NA NA	
	No Answer	NA NA	
	Chula Vista Woman's Club	Chula Vista Woman's Club	
	No Answer	NA	
	heritage	Heritage Recreation Center	
	Veterans	Veterans Recreation Center	
	No Answer	NA	
	Salt Creek	Salt Creek Recreation Center	
	Veterans Park	Park or Other	Veterans Park
		Heritage Recreation Center	veterans rank
	Heritage All bayfront parks	Park or Other	Darks
428	All paylionic parks	raik UI Ulli l i	Parks

420	No Answer	NA .	
	Montevalle	Montevalle Recreation Center	
	Otay Rec	Otay Recreation Center	
	No Answer	NA	
	Salt Creek		
		Salt Creek Recreation Center	
	Veterans	Veterans Recreation Center	
	Heritage	Heritage Recreation Center	
	Memorial Bowl	Memorial Bowl	
	Parkway	Parkway	
	Chula Vista Community Park	Park or Other	Chula Vista Community Park
	No Answer	NA	
440	saltcreek park	Salt Creek Recreation Center	
441	No Answer	NA	
442	No Answer	NA	
443	Parkway comm center	Parkway Community Center	
444	Ioma verde	Loma Verde	
445	veterans park	Park or Other	Veterans Park
	Otay Recreation Center	Otay Recreation Center	
	Loma Verde	Loma Verde	
	Salt creek	Salt Creek Recreation Center	
	Heritage recreation	Heritage Recreation Center	
	No Answer	NA	
	Parkway	Parkway	
	No Answer	NA	
	No Answer	NA .	0.1
	Family events	Park or Other	Other
	Salt creek	Salt Creek Recreation Center	
	No Answer	NA	
	No Answer	NA	
458	No Answer	NA	
459	No Answer	NA	
460	Heritage	Heritage Recreation Center	
461	Ioma verde	Loma Verde	
462	Loma verde	Loma Verde	
463	Otay Ranch	Otay Recreation Center	
	Mountain Hawk	Park or Other	Mountain Hawk Park
465	Veterans Rec Center	Veterans Recreation Center	
	montevalle rec	Montevalle Recreation Center	
	montevalle	Montevalle Recreation Center	
	Parkway rec ctr	Parkway Community Center	
	Parkway gymnasium	Parkway Gymnasium	
	salt Creek	Salt Creek Recreation Center	
	No Answer	NA	
	Heritage	Heritage Recreation Center	
	No Answer		
	San Miguel ranch	NA Mt. San Migual Bark	
	•	Mt. San Miguel Park	
	No Answer	NA	
	Montevalle	Montevalle Recreation Center	
	Veterans	Veterans Recreation Center	
	Parkway or Loma Verde Aquatic center	Parkway or Loma Verde Aquatic ce	enter
	No Answer	NA	
	No Answer	NA	
	No Answer	NA	
	otay recreation center	Otay Recreation Center	
	Adult baseball/softball diamonds (Baseball par		
484	Baseball field	Park or Other	Other
	Loma Verde Aquatic ctr	Loma Verde Aquatic Center	
	Mt. San Miguel Park	Mt. San Miguel Park	
	Otay	Otay Recreation Center	
	Rohr Park	Park or Other	Rohr Park
	SOCCER FIELDS	Soccer Fields	Non Faik
	No Answer	NA	
490	INO ALISWEI	INA	

401	No Answer	INA	T .
	heritage	Heritage Recreation Center	
	parkway	Parkway	
	salt creek	Salt Creek Recreation Center	
	Salt Creek Recreation Center	Salt Creek Recreation Center	
	Parkway Aquatics. Montevalle	Parkway Aquatic Center Montevalle Recreation Center	
	Veterans	Veterans Recreation Center	
	Heritage	Heritage Recreation Center	
	No Answer	NA	
	Veterans	Veterans Recreation Center	
	Heritage Receation Center	Heritage Recreation Center	
	No Answer	NA	
	No Answer	NA	
	salt creek	Salt Creek Recreation Center	
	Mountain hawk	Park or Other	Mountain Hawk Park
	No Answer	NA	
	Mt Miguel Park	Mt. San Miguel Park	
513	Pkwy and Ioma Verde equal.	Parkway or Loma Verde	
514	Montevalle	Montevalle Recreation Center	
515	Baseball field	Park or Other	Other
516	No Answer	NA	
517	Loma verde recreation center	Loma Verde Recreation Center	
518	No Answer	NA	
519	No Answer	NA	
520	parkway aquatic center	Parkway Aquatic Center	
	montevalle	Montevalle Recreation Center	
522	Loma Verde	Loma Verde	
523	No Answer	NA	
524	No Answer	NA	
525	No Answer	NA	
526	chula vista womens club	Chula Vista Woman's Club	
	Heritage	Heritage Recreation Center	
	Parkway	Parkway	
	Mountain Hawk Park	Park or Other	Mountain Hawk Park
	Parkway recreation center	Parkway Community Center	
	No Answer	NA	
	Montevalle	Montevalle Recreation Center	
	parkway pool	Parkway Aquatic Center	
	Parkway	Parkway	
	Heritage	Heritage Recreation Center	
	Montville	Montevalle Recreation Center	
	Veterans	Veterans Recreation Center	
	Parkway gym	Parkway Gymnasium	
	Heritage	Heritage Recreation Center	
	Soccer/basquetball field	Park or Other	Other
	No Answer	NA	0.1.01
	No Answer	NA	
	Heritage	Heritage Recreation Center	
	No Answer	NA	
	Discovery park	Park or Other	Discovery Rice Canyon Park
			Discovery Nice Carryon Park
546		NA Park or Other	Support View Dork
	Sunset view park	Park or Other	Sunset View Park
	Parkway Aquatic Center	Parkway Aquatic Center	
	soccer fields	Soccer Fields	
		Davids an Othern	Cumulata a Daule
550	Sunridge Park	Park or Other	Sunridge Park
550 551		Park or Other Montevalle Recreation Center NA	Sunridge Park

553	No Answer	INA	1
	hilltop park	Park or Other	Hilltop Park
	No Answer	NA	Timop Faik
	Cost	Park or Other	Other
	Montvale	Montevalle Recreation Center	Other
	No Answer	NA	
	Mountain Hawk	Park or Other	Mountain Hawk Park
	Herotage	Heritage Recreation Center	
	Heritage	Heritage Recreation Center	
	Mt. San Miguel	Mt. San Miguel Park	
	salt creek	Salt Creek Recreation Center	
	No Answer	NA	
	No Answer	NA	
	No Answer	NA	
	Mt San Miguel park	Mt. San Miguel Park	
	Loma Verde Aquatic	Loma Verde Aquatic Center	
	Chula Vista Library	Park or Other	Other
	Heritage	Heritage Recreation Center	
	Pools	Park or Other	Swimming/Aquatic Facilities
572	No Answer	NA	
	Montevalle	Montevalle Recreation Center	
574	No Answer	NA	
575	Loma verde	Loma Verde	
576	Sale creek	Salt Creek Recreation Center	
577	Veterans	Veterans Recreation Center	
578	Salt Creek Recreation Center	Salt Creek Recreation Center	
579	No Answer	NA	
580	No Answer	NA	
	Parks in general	Park or Other	Parks
582	Parkway community center	Parkway Community Center	
583	No Answer	NA	
584	Veterans Recreation Center	Veterans Recreation Center	
585	No Answer	NA	
	Heritage	Heritage Recreation Center	
	Parkway Community Center	Parkway Community Center	
	Loma Verde	Loma Verde	
	Park way	Parkway	
	SOCCER FIELDS	Soccer Fields	
	Loma Verde	Loma Verde	
	No Answer	NA	
593	Parkway	Parkway	
594	Parkway Gym	Parkway Gymnasium	
	Recreation centers	Park or Other	Other
	No Answer	NA Charles Contain	
	Otay Rec Ctr	Otay Recreation Center	+
	Salt Creek	Salt Creek Recreation Center Veterans Recreation Center	+
	Veterens		+
	Heritage Soccer Fields	Heritage Recreation Center Soccer Fields	+
	Recreation centers	Park or Other	Other
	salt creek	Salt Creek Recreation Center	Outel
	No Answer	NA	+
	Mountain Hawk	Park or Other	Mountain Hawk Park
	Montvalle	Montevalle Recreation Center	Woulder Lawk Falk
	Heritage park.	Heritage Recreation Center	
	Parkway recreation center	Parkway Community Center	
	Parkway recreation center Parkway	Parkway Community Center Parkway	
	Explorer Park	Park or Other	Explorer Park
	Memorial bowl	Memorial Bowl	Explorer rain
	Salt creek	Salt Creek Recreation Center	
	Veterans	Veterans Recreation Center	
	No Answer	NA	
	1110 / 1101001	1171	

615	Parkway Community Center	Parkway Community Center	-
	san miguel	Mt. San Miguel Park	
	Loma verde aquatic	Loma Verde Aquatic Center	
	No Answer	NA	
	Heritage	Heritage Recreation Center	
	parkway	Parkway	
	soccer fields	Soccer Fields	
	Heritage	Heritage Recreation Center	
	Heritage	Heritage Recreation Center	
	Heritage	Heritage Recreation Center	
	Soccer	Soccer Fields	
	Veterans	Veterans Recreation Center	
	Parkway Aquatic	Parkway Aquatic Center	
	No Answer	NA	
	Parkway pool	Parkway Aquatic Center	
	No Answer	NA	
	Monte valle	Montevalle Recreation Center	
	Parkway Gim	Parkway Gymnasium	
	Loma verde	Loma Verde	
	Salt creek	Salt Creek Recreation Center	
	Loma Verde	Loma Verde	
636		Lonia verue	
	Loma Verde Aqua/Rec	Loma Verde	
	Memorial Bowl		
		Memorial Bowl NA	
	No Answer Veterans	Veterans Recreation Center	
	Veterans	Veterans Recreation Center	
	Ioma verde	Loma Verde	
	No Answer	NA Design	
	Parkway	Parkway	
	No Answer	NA Observation Control	
	otay	Otay Recreation Center	
646	No Answer	NA	
646 647	No Answer Veterans	NA Veterans Recreation Center	
646 647 648	No Answer Veterans Montevalle Recreation Center	NA Veterans Recreation Center Montevalle Recreation Center	
646 647 648 649	No Answer Veterans Montevalle Recreation Center Heritage	NA Veterans Recreation Center Montevalle Recreation Center Heritage Recreation Center	
646 647 648 649 650	No Answer Veterans Montevalle Recreation Center Heritage Salt creek rec center	NA Veterans Recreation Center Montevalle Recreation Center Heritage Recreation Center Salt Creek Recreation Center	
646 647 648 649 650 651	No Answer Veterans Montevalle Recreation Center Heritage Salt creek rec center saltcreek rec	NA Veterans Recreation Center Montevalle Recreation Center Heritage Recreation Center Salt Creek Recreation Center Salt Creek Recreation Center	
646 647 648 649 650 651	No Answer Veterans Montevalle Recreation Center Heritage Salt creek rec center saltcreek rec Veterans	NA Veterans Recreation Center Montevalle Recreation Center Heritage Recreation Center Salt Creek Recreation Center Salt Creek Recreation Center Veterans Recreation Center	Dade
646 647 648 649 650 651 652 653	No Answer Veterans Montevalle Recreation Center Heritage Salt creek rec center saltcreek rec Veterans Parks	NA Veterans Recreation Center Montevalle Recreation Center Heritage Recreation Center Salt Creek Recreation Center Salt Creek Recreation Center Veterans Recreation Center Park or Other	Parks
646 647 648 649 650 651 652 653	No Answer Veterans Montevalle Recreation Center Heritage Salt creek rec center saltcreek rec Veterans Parks Lima Verde	NA Veterans Recreation Center Montevalle Recreation Center Heritage Recreation Center Salt Creek Recreation Center Salt Creek Recreation Center Veterans Recreation Center Park or Other Loma Verde	Parks
646 647 648 649 650 651 652 653 654	No Answer Veterans Montevalle Recreation Center Heritage Salt creek rec center saltcreek rec Veterans Parks Lima Verde heritage	NA Veterans Recreation Center Montevalle Recreation Center Heritage Recreation Center Salt Creek Recreation Center Salt Creek Recreation Center Veterans Recreation Center Park or Other Loma Verde Heritage Recreation Center	Parks
646 647 648 649 650 651 652 653 654 655	No Answer Veterans Montevalle Recreation Center Heritage Salt creek rec center saltcreek rec Veterans Parks Lima Verde heritage No Answer	NA Veterans Recreation Center Montevalle Recreation Center Heritage Recreation Center Salt Creek Recreation Center Salt Creek Recreation Center Veterans Recreation Center Park or Other Loma Verde Heritage Recreation Center NA	Parks
646 647 648 649 650 651 652 653 654 655 656	No Answer Veterans Montevalle Recreation Center Heritage Salt creek rec center saltcreek rec Veterans Parks Lima Verde heritage No Answer No Answer	NA Veterans Recreation Center Montevalle Recreation Center Heritage Recreation Center Salt Creek Recreation Center Salt Creek Recreation Center Veterans Recreation Center Park or Other Loma Verde Heritage Recreation Center NA NA	Parks
646 647 648 649 650 651 652 653 654 655 656	No Answer Veterans Montevalle Recreation Center Heritage Salt creek rec center saltcreek rec Veterans Parks Lima Verde heritage No Answer Parkway Aquatic Center	NA Veterans Recreation Center Montevalle Recreation Center Heritage Recreation Center Salt Creek Recreation Center Salt Creek Recreation Center Veterans Recreation Center Park or Other Loma Verde Heritage Recreation Center NA NA Parkway Aquatic Center	Parks
646 647 648 649 650 651 652 653 654 655 656 657 658	No Answer Veterans Montevalle Recreation Center Heritage Salt creek rec center saltcreek rec Veterans Parks Lima Verde heritage No Answer No Answer Parkway Aquatic Center Parkway gymnasium	NA Veterans Recreation Center Montevalle Recreation Center Heritage Recreation Center Salt Creek Recreation Center Salt Creek Recreation Center Veterans Recreation Center Park or Other Loma Verde Heritage Recreation Center NA NA Parkway Aquatic Center Parkway Gymnasium	Parks
646 647 648 649 650 651 652 653 654 655 656 657 658 659	No Answer Veterans Montevalle Recreation Center Heritage Salt creek rec center saltcreek rec Veterans Parks Lima Verde heritage No Answer No Answer Parkway Aquatic Center Parkway gymnasium No Answer	NA Veterans Recreation Center Montevalle Recreation Center Heritage Recreation Center Salt Creek Recreation Center Salt Creek Recreation Center Veterans Recreation Center Park or Other Loma Verde Heritage Recreation Center NA NA Parkway Aquatic Center Parkway Gymnasium NA	
646 647 648 649 650 651 652 653 654 655 656 657 658 659 660	No Answer Veterans Montevalle Recreation Center Heritage Salt creek rec center saltcreek rec Veterans Parks Lima Verde heritage No Answer No Answer Parkway Aquatic Center Parkway gymnasium No Answer softball	NA Veterans Recreation Center Montevalle Recreation Center Heritage Recreation Center Salt Creek Recreation Center Salt Creek Recreation Center Veterans Recreation Center Park or Other Loma Verde Heritage Recreation Center NA NA Parkway Aquatic Center Parkway Gymnasium NA Park or Other	Parks
646 647 648 649 650 651 652 653 654 655 656 657 658 659 660	No Answer Veterans Montevalle Recreation Center Heritage Salt creek rec center saltcreek rec Veterans Parks Lima Verde heritage No Answer No Answer Parkway Aquatic Center Parkway gymnasium No Answer softball Salt Creek	NA Veterans Recreation Center Montevalle Recreation Center Heritage Recreation Center Salt Creek Recreation Center Salt Creek Recreation Center Veterans Recreation Center Park or Other Loma Verde Heritage Recreation Center NA NA Parkway Aquatic Center Parkway Gymnasium NA Park or Other Salt Creek Recreation Center	
646 647 648 649 650 651 652 653 654 655 656 657 658 660 661 662	No Answer Veterans Montevalle Recreation Center Heritage Salt creek rec center saltcreek rec Veterans Parks Lima Verde heritage No Answer No Answer Parkway Aquatic Center Parkway gymnasium No Answer softball Salt Creek No Answer	NA Veterans Recreation Center Montevalle Recreation Center Heritage Recreation Center Salt Creek Recreation Center Salt Creek Recreation Center Veterans Recreation Center Park or Other Loma Verde Heritage Recreation Center NA NA Parkway Aquatic Center Parkway Gymnasium NA Park or Other Salt Creek Recreation Center	
646 647 648 649 650 651 652 653 654 655 656 657 658 660 661 662 663	No Answer Veterans Montevalle Recreation Center Heritage Salt creek rec center saltcreek rec Veterans Parks Lima Verde heritage No Answer No Answer Parkway Aquatic Center Parkway gymnasium No Answer softball Salt Creek No Answer Veterans	NA Veterans Recreation Center Montevalle Recreation Center Heritage Recreation Center Salt Creek Recreation Center Salt Creek Recreation Center Veterans Recreation Center Park or Other Loma Verde Heritage Recreation Center NA NA Parkway Aquatic Center Parkway Gymnasium NA Park or Other Salt Creek Recreation Center NA Veterans Recreation Center	
646 647 648 649 650 651 652 653 654 655 656 657 658 659 660 661 662 663 664	No Answer Veterans Montevalle Recreation Center Heritage Salt creek rec center saltcreek rec Veterans Parks Lima Verde heritage No Answer No Answer Parkway Aquatic Center Parkway gymnasium No Answer softball Salt Creek No Answer Veterans Parkway Aquatic Center	NA Veterans Recreation Center Montevalle Recreation Center Heritage Recreation Center Salt Creek Recreation Center Salt Creek Recreation Center Veterans Recreation Center Park or Other Loma Verde Heritage Recreation Center NA NA Parkway Aquatic Center Parkway Gymnasium NA Park or Other Salt Creek Recreation Center NA Veterans Recreation Center NA Veterans Recreation Center Parkway Aquatic Center NA Veterans Recreation Center Parkway Aquatic Center	
646 647 648 649 650 651 652 653 654 655 656 657 658 660 661 662 663 664 665	No Answer Veterans Montevalle Recreation Center Heritage Salt creek rec center saltcreek rec Veterans Parks Lima Verde heritage No Answer No Answer Parkway Aquatic Center Parkway gymnasium No Answer softball Salt Creek No Answer Veterans Parkway Aquatic Center Parkway Aquatic Center	NA Veterans Recreation Center Montevalle Recreation Center Heritage Recreation Center Salt Creek Recreation Center Salt Creek Recreation Center Veterans Recreation Center Park or Other Loma Verde Heritage Recreation Center NA NA Parkway Aquatic Center Parkway Gymnasium NA Park or Other Salt Creek Recreation Center NA Veterans Recreation Center NA Veterans Recreation Center Parkway Aquatic Center Parkway Aquatic Center NA Veterans Recreation Center Parkway Aquatic Center	
646 647 648 649 650 651 652 653 654 655 656 657 658 660 661 662 663 664 665 666	No Answer Veterans Montevalle Recreation Center Heritage Salt creek rec center saltcreek rec Veterans Parks Lima Verde heritage No Answer No Answer Parkway Aquatic Center Parkway gymnasium No Answer softball Salt Creek No Answer Veterans Parkway Aquatic Center Parkway Aquatic Center	NA Veterans Recreation Center Montevalle Recreation Center Heritage Recreation Center Salt Creek Recreation Center Salt Creek Recreation Center Veterans Recreation Center Park or Other Loma Verde Heritage Recreation Center NA NA Parkway Aquatic Center Parkway Gymnasium NA Park or Other Salt Creek Recreation Center NA Veterans Recreation Center NA Veterans Recreation Center Parkway Aquatic Center	Other
646 647 648 649 650 651 652 653 654 655 656 657 668 661 662 663 664 665 666 667	No Answer Veterans Montevalle Recreation Center Heritage Salt creek rec center saltcreek rec Veterans Parks Lima Verde heritage No Answer No Answer Parkway Aquatic Center Parkway gymnasium No Answer softball Salt Creek No Answer Veterans Parkway Aquatic Center Parkway Center Parkway Center	NA Veterans Recreation Center Montevalle Recreation Center Heritage Recreation Center Salt Creek Recreation Center Salt Creek Recreation Center Veterans Recreation Center Park or Other Loma Verde Heritage Recreation Center NA NA Parkway Aquatic Center Parkway Gymnasium NA Park or Other Salt Creek Recreation Center NA Veterans Recreation Center Parkway Gymnasium Veterans Recreation Center Parkway Aquatic Center Parkway Otay Recreation Center Park or Other	
646 647 648 649 650 651 652 653 654 655 656 657 668 661 662 663 664 665 666 667	No Answer Veterans Montevalle Recreation Center Heritage Salt creek rec center saltcreek rec Veterans Parks Lima Verde heritage No Answer No Answer Parkway Aquatic Center Parkway gymnasium No Answer softball Salt Creek No Answer Veterans Parkway Aquatic Center Parkway Center Parkway Recrease No Answer Softball Salt Creek No Answer Veterans Parkway Aquatic Center Parkway Otay Community Center Heritage Rec Center	NA Veterans Recreation Center Montevalle Recreation Center Heritage Recreation Center Salt Creek Recreation Center Salt Creek Recreation Center Veterans Recreation Center Park or Other Loma Verde Heritage Recreation Center NA NA Parkway Aquatic Center Parkway Gymnasium NA Park or Other Salt Creek Recreation Center NA Veterans Recreation Center Parkway Gymnasium Veterans Recreation Center Parkway Aquatic Center Parkway Otay Recreation Center Park or Other Heritage Recreation Center	Other
646 647 648 649 650 651 652 653 654 655 656 657 658 660 661 662 663 664 665 666 667	No Answer Veterans Montevalle Recreation Center Heritage Salt creek rec center saltcreek rec Veterans Parks Lima Verde heritage No Answer No Answer Parkway Aquatic Center Parkway gymnasium No Answer softball Salt Creek No Answer Veterans Parkway Aquatic Center Parkway Center Community Center Parkway Heritage Rec Center Heritage	NA Veterans Recreation Center Montevalle Recreation Center Heritage Recreation Center Salt Creek Recreation Center Salt Creek Recreation Center Veterans Recreation Center Park or Other Loma Verde Heritage Recreation Center NA NA Parkway Aquatic Center Parkway Gymnasium NA Park or Other Salt Creek Recreation Center NA Veterans Recreation Center Parkway Gymnasium NA Park or Other Salt Creek Recreation Center NA Veterans Recreation Center Parkway Aquatic Center Park or Other Heritage Recreation Center	Other
646 647 648 649 650 651 652 653 654 655 656 657 668 661 662 663 664 665 666 667 668	No Answer Veterans Montevalle Recreation Center Heritage Salt creek rec center saltcreek rec Veterans Parks Lima Verde heritage No Answer No Answer Parkway Aquatic Center Parkway gymnasium No Answer softball Salt Creek No Answer Veterans Parkway Aquatic Center Parkway Gymnasium No Answer softball Salt Creek No Answer Veterans Parkway Aquatic Center Parkway Aquatic Center Heritage Loma verda aquatic center	NA Veterans Recreation Center Montevalle Recreation Center Heritage Recreation Center Salt Creek Recreation Center Salt Creek Recreation Center Veterans Recreation Center Park or Other Loma Verde Heritage Recreation Center NA NA Parkway Aquatic Center Parkway Gymnasium NA Park or Other Salt Creek Recreation Center NA Veterans Recreation Center Parkway Aquatic Center Parkway Aquatic Center Parkway Aquatic Center NA Veterans Recreation Center Parkway Aquatic Center Parkway Aquatic Center Parkway Otay Recreation Center Heritage Recreation Center Heritage Recreation Center Loma Verde Aquatic Center	Other
646 647 648 649 650 651 652 653 654 655 656 657 658 660 661 662 663 664 665 666 667 668	No Answer Veterans Montevalle Recreation Center Heritage Salt creek rec center saltcreek rec Veterans Parks Lima Verde heritage No Answer No Answer Parkway Aquatic Center Parkway gymnasium No Answer softball Salt Creek No Answer Veterans Parkway Aquatic Center Parkway Center Community Center Parkway Lima Verde Lima Verde	NA Veterans Recreation Center Montevalle Recreation Center Heritage Recreation Center Salt Creek Recreation Center Salt Creek Recreation Center Veterans Recreation Center Park or Other Loma Verde Heritage Recreation Center NA NA Parkway Aquatic Center Parkway Gymnasium NA Park or Other Salt Creek Recreation Center NA Veterans Recreation Center Parkway Aquatic Center Parkway Otay Recreation Center Heritage Recreation Center Heritage Recreation Center Loma Verde Loma Verde	Other
646 647 648 649 650 651 652 653 654 655 656 657 658 660 661 662 663 664 665 666 667 668 669 670 671	No Answer Veterans Montevalle Recreation Center Heritage Salt creek rec center saltcreek rec Veterans Parks Lima Verde heritage No Answer No Answer Parkway Aquatic Center Parkway gymnasium No Answer softball Salt Creek No Answer Veterans Parkway Aquatic Center Parkway Gymnasium No Answer softball Salt Creek No Answer Veterans Parkway Aquatic Center Parkway Aquatic Center Heritage Loma verda aquatic center Loma Verde Gymnastic Classes	NA Veterans Recreation Center Montevalle Recreation Center Heritage Recreation Center Salt Creek Recreation Center Salt Creek Recreation Center Veterans Recreation Center Park or Other Loma Verde Heritage Recreation Center NA NA Parkway Aquatic Center Park or Other Salt Creek Recreation Center NA NA Parkway Aquatic Center Parkway Gymnasium NA Park or Other Salt Creek Recreation Center NA Veterans Recreation Center Parkway Aquatic Center Parkway Aquatic Center Parkway Aquatic Center Parkway Center Parkway Cotay Recreation Center Park or Other Heritage Recreation Center Heritage Recreation Center Loma Verde Park or Other	Other
646 647 648 649 650 651 652 653 654 655 656 657 658 660 661 662 663 664 665 666 667 668 669 670 671 672 673	No Answer Veterans Montevalle Recreation Center Heritage Salt creek rec center saltcreek rec Veterans Parks Lima Verde heritage No Answer No Answer Parkway Aquatic Center Parkway gymnasium No Answer softball Salt Creek No Answer Veterans Parkway Aquatic Center Parkway Center Community Center Parkway Lima Verde Lima Verde	NA Veterans Recreation Center Montevalle Recreation Center Heritage Recreation Center Salt Creek Recreation Center Salt Creek Recreation Center Veterans Recreation Center Park or Other Loma Verde Heritage Recreation Center NA NA Parkway Aquatic Center Parkway Gymnasium NA Park or Other Salt Creek Recreation Center NA Veterans Recreation Center Parkway Aquatic Center Parkway Otay Recreation Center Heritage Recreation Center Heritage Recreation Center Loma Verde Loma Verde	Other

676	No Answer	NA	ī
	Montevalle	Montevalle Recreation Center	
	Otay	Otay Recreation Center	
		,	
	No Answer	NA	
	Parkway aquatics	Parkway Aquatic Center	
	Montevalle	Montevalle Recreation Center	
	No Answer	NA	
	Montevalle	Montevalle Recreation Center	
	No Answer	NA	
	No Answer	NA	
686	Parkway Community Center	Parkway Community Center	
	No Answer	NA	
688	Veterans or Montevalle	Veterans Recreation Center	
688	Veterans or Montevalle	Montevalle Recreation Center	
689	No Answer	NA	
690	montevalle rec ctr	Montevalle Recreation Center	
691	Dolphins Pool	Park or Other	Other
	No Answer	NA	
	San miguel	Mt. San Miguel Park	
	mt miguel	Mt. San Miguel Park	
	playing frisbee at Salt Creek park on the socce		Salt Creek Park
	No Answer	NA	
	monte valle	Montevalle Recreation Center	
	McKenzie Park	Park or Other	McKenzie Creek Park
	No Answer	NA	WCRETZIE CIEEK Falk
		Park or Other	Veterans Park
	Veterans Park		veterans Park
	Heritage	Heritage Recreation Center	
	No Answer	NA OIL	
	Voyager	Park or Other	Voyager Park
	No Answer	NA	
	Soccer fields	Soccer Fields	
	Salt Creek	Salt Creek Recreation Center	
	Veterans	Veterans Recreation Center	
	Heritage	Heritage Recreation Center	
	No Answer	NA	
	Veterans	Veterans Recreation Center	
711	General Chula Vista Parks	Park or Other	Other
	No Answer	NA	
	No Answer	NA	
714	Adult baseball/softball diamonds	Adult baseball/softball diamonds	
715	HERITAGE	Heritage Recreation Center	
	No Answer	NA	
717	Soccer fields	Soccer Fields	
	No Answer	NA	
	Youth programs	Park or Other	Other
	Montevalle	Montevalle Recreation Center	
	Salt Creek	Salt Creek Recreation Center	
	No Answer	NA	
	No Answer	NA	
	Parkway Gym	Parkway Gymnasium	
	No Answer	NA	
	No Answer	NA	
	Veterans	Veterans Recreation Center	
	Veterans Recreation Center	Veterans Recreation Center	
	Veterans Necreation Center Veterans	Veterans Recreation Center	
	Memorial Bowl	Memorial Bowl	
		NA	
	No Answer Mt. Miguel Park		
	ING MICHAE PARK	Mt. San Miguel Park	1
733	Otay	Otay Recreation Center	
733 734	Otay No Answer	Otay Recreation Center NA	
733 734 735	Otay	Otay Recreation Center	

737	No Answer	INA	
	Heritage	Heritage Recreation Center	
	No Answer	NA	
	No Answer	NA	
	No Answer	NA	
	No Answer	NA	
	Salt Creek	Salt Creek Recreation Center	
	Heritage	Heritage Recreation Center	
	Parkway pool	Parkway Aquatic Center	
	Lo a Verde	Loma Verde	
	Parkway	Parkway	
	Park Way Aquatics	Parkway Aquatic Center	
	Parkway Aquatic	Parkway Aquatic Center	
	Soccer fields	Soccer Fields	
	Chula Vista woman's club	Chula Vista Woman's Club	
	No Answer	NA	
753	No Answer	NA	
	No Answer	NA	
755	Mt San Miquel Park	Mt. San Miguel Park	
756	Otay	Otay Recreation Center	
	No Answer	NA	
758	Parkway	Parkway	
759	No Answer	NA	
760	Mount San Miguel	Mt. San Miguel Park	
	No Answer	NA	
762	Montevalle	Montevalle Recreation Center	
763	soccer filed	Soccer Fields	
	Norman Park Senior Center	Norman Park Senior Center	
	VETERANS	Veterans Recreation Center	
	Salt Creek	Salt Creek Recreation Center	
	Veterans	Veterans Recreation Center	
	Salt Creek	Salt Creek Recreation Center	
	Mt San Miguel	Mt. San Miguel Park	
	No Answer	NA	
	No Answer	NA	
	Salt Creek	Salt Creek Recreation Center	
	Soccer Fields	Soccer Fields	
	No Answer	NA	
	Salt Creek	Salt Creek Recreation Center	
	Norman park	Norman Park Senior Center	
	Montevalle	Montevalle Recreation Center	
	No Answer	NA	
	No Answer	NA	
720	Veterans	Veterans Recreation Center	
700	Salt Creek	Salt Creek Recreation Center	
	No Answer	NA	
	parkway Aquatic Center	Parkway Aquatic Center	
		Mt. San Miguel Park	
	Mt. San Miguel Park Parkway	i	
	No Answer	Parkway NA	
		NA NA	
	No Answer No Answer		
		NA Park or Other	Mountain Hawk Dark
	Mountain Hawk	Park or Other	Mountain Hawk Park
	No Answer	NA	. Doub
	Roller Hockey facility	Roller hockey facility - Sunset View	v rark I
	Norman Park Senior Center	Norman Park Senior Center	
	No Answer	NA NA	
	No Answer	NA E. I.I.	
	soccer	Soccer Fields	
	Park	Park or Other	Parks
ı 797	Otay Rec. Center	Otay Recreation Center	
	No Answer	NA	

799	No Answer	NA	
800	C.V. Woman Club	Chula Vista Woman's Club	
801	No Answer	NA	
802	Salt Creek	Salt Creek Recreation Center	
	Otay Rec	Otay Recreation Center	
804	No Answer	NA	
805	No Answer	NA	
806	Memorial Bowl	Memorial Bowl	
	No Answer	NA	
808	Roller Hockey facility	Roller hockey facility - Sunset View Park	
809	No Answer	NA	
810	No Answer	NA	
	No Answer	NA	
812	Mt San Miguel Park	Mt. San Miguel Park	
813	No Answer	NA	
814	No Answer	NA	
815	No Answer	NA	
816	Rohr	Park or Other	Rohr Park
	Soccer/basquetball field	Soccer Fields	

Question 14: When choosing to visit or use a RECREATION FACILITY, what criteria would you identify as being most important to you? Check your TOP three.

answered question 849 skipped question 291

Answer Options	Response Count	Response Percent
Convenience	520	23%
Care of Facility and Infrastructure	478	21%
Strong & Secure Neighborhoods	295	13%
Variety of Recreation Uses	257	11%
Specific Functions at the Facility	245	11%
Increase Quality of Life	213	9%
Recommended by Friends and Family	125	5%
Connect with the Community	122	5%
Other	31	1%
Atmosphere	17	1%
TOTAL	2303	

Other answer options	Category	Number
Choice motivated To serve people with disabilities	Other	1
Time line of non-prime M-F 9 - 12 pm	Other	2
Norman Park Senior Center has had administrative problems for		
many years. Personnel have little interest in service and there has		
been a high turnover. Also, some fitness center users need more		
instruction.	Other	7
Staff	Other	8
All the activities that are offered are very good.	Other	11
Staff members	Other	13
Customer Service - Someone monitoring and managing the classes		
and the money for the classes; this is missing.	Other	14
Availability of classes that meet my ifamily's interests.	Other	16
Park way aquatic center	Other	17
Unavailable exclusive building for the sport of tabletennis	Other	18
parking	Other	20
Keeps children out of streets	Other	21
Safety. Recently walked West of 3rd Avenue and did feel safe. We		
live just West of I-805. All of our shopping is in East Lake because		
we feel safe and its clean, no graffiti and no drunk and drugged out		
people on the street. Further, people pile trash in front of their		
homes, many cars parked on easements and grass, front grass.		
	Other	25
NO good facilities in Northwest forgotten area	Other	27
Un lugar para seniors hispanos como el Club Amistad del Norman		
Park	Other	28
need for more facilities, more classes, need outdoor park with walk,		
run, exercise area which exists west of 805 but not east of 805		
	Other	29
many facilities are not welcoming for white people	Other	30

community and participant safety	Other	31
Well organized, those young volunteers or staff are wonderful	Other	32
East Chula vista, nicer, safer area	Other	33
get into exercise	Other	34
Safe place	Other	37
Need more information so that we can participate	Other	41
staff professionalism	Other	42
current hours of operation prevent me from being able to use salt		
creek exercise equipment	Other	43
Youth sports organizations are being charged for community		
usage(which is fine), but Chula Vista does not provide the care to		
their sports fields it needs to! We feel the city does not care about its		
youth sports programs, and only wants their funds!	Other	46
Friendly and helpful Staff	Other	48
availability of facility	Other	51
Competent and friendñy staff that enjoys their job	Other	52
none	Other	53
lights	Other	60

	Other (please specify)	Categories
	Serenity, Calm, Peaceful, No Noise, Meditation	
	amount of trees or shade available	Atmosphere
3	Clean furniture! Occasional cleaning of chairs.	Care of Facility and Infrastructure
	Cleanliness	Care of Facility and Infrastructure
	Close location, info about programs	Convenience
	location/driving distance	Convenience
	Walking distance	Convenience
	Location	Convenience
	location	Convenience
	close to my home	Convenience
	Choice motivated To serve people with disabilit	
	Time line of non-prime M-F 9 - 12 pm	Other
	Norman Park Senior Center has had administra	
8	Staff	Other
11	All the activities that are offered are very good.	Other
13	Staff members	Other
14	Customer Service - Someone monitoring and n	Other
16	Availability of classes that meet my ifamily's into	Other
17	Park way aquatic center	Other
18	Unavailable exclusive building for the sport of ta	Other
20	parking	Other
21	Keeps children out of streets	Other
25	Safety. Recently walked West of 3rd Avenue ar	Other
27	NO good facilities in Northwest forgotten area	Other
28	Un lugar para seniors hispanos como el Club A	Other
29	need for more facilities, more classes, need ou	Other
30	many facilities are not welcoming for white peo	Other
	community and participant safety	Other
32	Well organized, those young volunteers or staff	Other
33	East Chula vista, nicer, safer area	Other
34	get into exercise	Other
37	Safe place	Other
	Need more information so that we can participa	Other
42	staff professionalism	Other

	current hours of operation prevent me from bei	
	Youth sports organizations are being charged f	
	Friendly and helpful Staff	Other
	availability of facility	Other
	Competent and friendñy staff that enjoys their j	Other
	none	Other
60	lights	Other
6	Club Amistad	Specific Functions at the Facility
		On a sife Foundation and the Fourth
	Activities that are offered here	Specific Functions at the Facility
	Dancing	Specific Functions at the Facility
	Classes camps	Specific Functions at the Facility
	Disabled programs	Specific Functions at the Facility
	What they offer	Specific Functions at the Facility
	dog parks, open soccer (missing futsal! - the fe	
	pool, programs for youth and teens	Specific Functions at the Facility
	The instructors knowledge and ability to engage	
	basketball gyms	Specific Functions at the Facility
	table tennis facilities	Specific Functions at the Facility
	Quality of the turf	Specific Functions at the Facility
	therapuetic classes	Specific Functions at the Facility
	Times of the classes	Specific Functions at the Facility
	dog park	Specific Functions at the Facility
	Field Conditions ei. Playing suface	Specific Functions at the Facility
	classes available	Specific Functions at the Facility
	FITNESS & YOGA	Specific Functions at the Facility
	Fitness Center	Specific Functions at the Facility
	Having the same classes available at all the fac	•
59	swimming	Specific Functions at the Facility

Question 15: Please select the Sport, Program or Class for which you or members of your household have a need.

answered question 768 skipped question 372

Answer Options	Yes	No	Response Count	Response Percent
Learn to Swim (Aprender a nadar)	241	36	277	7%
Soccer (Youth) Soccer (juvenil)	219	59	278	6%
Health and Fitness (Salud y Fitness)	212	45	257	6%
Swim Lessons (Clases de natación)	211	35	246	6%
Performing Arts (Music, Dance) Actuación	174	49	223	5%
Recreation Swim (Natación recreativa)	170	38	208	5%
Gymnastics / Tumbling (Youth) Gimnasia /	165	57	222	5%
Water Exercise (Ejercicios acuáticos)	164	60	224	5%
Basketball (Youth) Basketball (juvenil)	163	62	225	5%
School Break Camps (Youth)	147	49	196	4%
Creative Arts (Artes creativas)	135	53	188	4%
Senior Health and Fitness (Salud y finess	135	68	203	4%
Summer Day Camp (Campamentos de	131	46	177	4%
Art for Youth (Arte juvenil)	126	52	178	4%
Satellite Programs (Archery, Mountain	113	60	173	3%
Water Safety (Seguridad en el agua)	107	53	160	3%
Tennis (Tenis)	105	63	168	3%
Martial Arts (Artes marciales)	102	64	166	3%
Therapeutic Recreation Classes	96	66	162	3%
Enrichment (Entretenimiento)	81	55	136	2%
Golf (Golf)	80	71	151	2%
Preschool (Tiny Tots) Prescolar (Tiny Tots)	78	72	150	2%
Volleyball (Youth) Volleyball (juvenil)	76	66	142	2%
Softball (Adult) Softball (adultos)	72	68	140	2%
Basketball (Adult) Basketball (adultos)	64	79	143	2%
Soccer (Adult) Soccer (adultos)	54	82	136	2%
Adaptive Sport + Deportes Adaptables	52	78	130	1%
Volleyball (Adult) Volleyball (adultos)	42	80	122	1%
Empower Hour "Mobile Recreation"	38	75	113	1%
Lacrosse (Youth) Lacrosse (juvenil)	35	74	109	1%

Question 16: Which THREE sports, programs or classes listed above do you think are most important for you and members of your household?

answered question skipped question

634 506

1st Categories	Count	Percent
Recreation Swim	109	17.0%
Soccer	59	9.2%
Health and Fitness	58	9.1%
Learn to Swim	54	8.4%
Basketball	46	7.2%
Performing Arts	39	6.1%
Other	35	5.5%
Senior Health & Fitness	35	
Preschool (Tiny Tots)	23	3.6%
School Break Camps	17	2.7%
Martial Arts	16	2.5%
Tennis	15	2.3%
Basketball (Youth)	13	2.0%
Therapeutic Recreation Classes	13	2.0%
Water Exercise	11	1.7%
Creative Arts	10	1.6%
Gymnastics/Tumbling	10	1.6%
Softball	10	1.6%
Golf	9	1.4%
Satellite Programs	8	
Soccer (Youth)	8	1.3%
Volleyball	7	1.1%
Basketball (Adult)	6	0.9%
Art for Youth	5	0.8%
Soccer (Adult)	5	0.8%
Enrichment	4	
Adaptive Sport	3	
Lacrosse	3	
Softball (Adult)	3	
Water Safety	3	0.5%
NA	2	0.3%
Softball (Adult)	1	0.2%
TOTAL	640	

2nd Categories	Count	Percent
NA	105	16.4%
Recreation Swim	60	9.4%
Performing Arts	40	6.3%
Health and Fitness	36	5.6%
Basketball	35	5.5%
Learn to Swim	35	5.5%
Soccer	35	
Creative Arts	34	5.3%
Gymnastics/Tumbling	29	4.5%
School Break Camps	25	3.9%
Other	23	3.6%
Volleyball	20	3.1%
Martial Arts	17	2.7%
Softball	15	2.3%
Preschool (Tiny Tots)	14	=
Satellite Programs	14	
Enrichment	12	1.9%
Senior Health and Fitness	11	
Tennis	11	1.7%
Water Exercise	10	
Golf	9	
Soccer (Youth)	8	
Adaptive Sport	6	
Basketball (Adult)	6	
Therapeutic Recreation Classes	6	0.9%
Soccer (Adult)	5	0.8%
Water Safety	5	0.8%
Lacrosse	4	
Basketball (Youth)	2	0.3%
Softball (Adult)	2	0.3%
Softball (Adult)	2	0.3%
Biking	1	
Empower Hour	1	
Volleyball (Adult)	1	
Volleyball (Youth)	1	0.2 / 0
TOTAL	640	

3rd Categories	Count	Percent
NA	210	32.8%
Performing Arts	44	6.9%
Other	42	6.6%
Creative Arts	40	6.3%
Recreation Swim	40	6.3%
Health and Fitness	31	4.8%
Soccer	24	3.8%
Basketball	17	2.7%
Gymnastics/Tumbling	16	2.5%
Volleyball	16	2.5%
Satellite Programs	15	2.3%
School Break Camps	15	2.3%
Learn to Swim	14	2.2%
Martial Arts	14	2.2%
Tennis	14	2.2%
Enrichment	13	2.0%
Golf	13	2.0%
Preschool (Tiny Tots)	10	1.6%
Senior Health and Fitness	8	1.3%
Art for Youth	7	1.1%
Water safety	7	1.1%
Adaptive Sport	4	0.6%
Empower Hour	4	0.6%
Soccer (Youth)	4	0.6%
Softball (Adult)	4	0.6%
Water Exercise	4	0.6%
Therapeutic recreation	3	0.5%
Basketball (Adult)	2	0.3%
Softball	2	0.3%
Baseball	1	0.2%
Basketball (Youth)	1	0.2%
Volleyball (Adult)	1	0.2%
TOTAL	640	

Number	1st	1st Categories	2nd	2nd Categories
				Senior Health and
119	adaptive sports	Adaptive Sport	senoir health and fitness	Fitness
			Therapeutic Recreation	Therapeutic
462	Adaptive Sports	Adaptive Sport	Classes	Recreation Classes
	Adaptive sports	Adaptive Sport	No Answer	NA
	-			
19	Youth art	Art for Youth	Gymnastics	Gymnastics/Tumbling
	Art for youth	Art for Youth	School break camp	School Break Camps
278	art for youth	Art for Youth	creative arts	Creative Arts
354	Art for youth	Art for Youth	Swim lessons	Learn to Swim
500	Youth Art	Art for Youth	School Break Camps	School Break Camps
576	basketball	Basketball	dance	Performing Arts
211	basketball	Basketball	softball	Softball
263	Basketball	Basketball	Empower Hour	Empower Hour
44	Basketball	Basketball	Volleyball	Volleyball
286	Basketball	Basketball	Volleyball	Volleyball
377	Basketball	Basketball	Baseball	Other
97	Basketball	Basketball	Swimming	Recreation Swim
484	Basketball	Basketball	Swimming	Recreation Swim
79	Basketball	Basketball	Softball	Softball
80	Basketball	Basketball	No Answer	NA
	Basketball	Basketball	Soccer	Soccer
98	Basketball	Basketball	No Answer	NA
99	Basketball	Basketball	No Answer	NA
186	Basketball	Basketball	No Answer	NA
230	Basketball	Basketball	No Answer	NA
389	Basketball	Basketball	Tennis	Tennis
415	Basketball	Basketball	Yoga	Health and Fitness
451	Basketball	Basketball	Soccer	Soccer
458	Basketball	Basketball	Indoor Soccer	Soccer
498	Basketball	Basketball	No Answer	NA
508	Basketball	Basketball	Dance	Performing Arts
	basketball	Basketball	No Answer	NA
	basketball	Basketball	swim lessons	Learn to Swim
	Basketball	Basketball	Volleyball	Volleyball
583	Basketball	Basketball	Swimming	Recreation Swim
	basketball	Basketball	learn to swim	Learn to Swim
609	basketball	Basketball	tumbling	Gymnastics/Tumbling
	Basketball	Basketball	Ballet	Performing Arts
	Basketball	Basketball	Swimming	Recreation Swim
382	Basketball	Basketball	Gimnástica	Gymnastics/Tumbling
	basketball	Basketball	football	Other
	Basketball	Basketball	Socceer	Soccer
	Baskeball	Basketball	Softball	Softball
	Basketball	Basketball	Martial Arts	Martial Arts

438	Basketball	Basketball	Martial Arts	Martial Arts
	Basketball	Basketball	softball	Softball
324	basketball	Basketball	softball	Softball
490	basketbal	Basketball	swimming	Recreation Swim
586	Basketball	Basketball	Volleyball	Volleyball
343	Basketball	Basketball	Performing Arts	Performing Arts
473	Basketball	Basketball	Soccer	Soccer
	Basketball	Basketball	Camp	School Break Camps
	Basketball	Basketball	Soccer	Soccer
	Basketball	Basketball	Soccer	Soccer
	Basketball	Basketball	Art classes	Creative Arts
585	Basketball	Basketball	Swim	Recreation Swim
414	Adult men basketball	Basketball (Adult)	Child/youth dance class	Performing Arts
191	Basketball (Adult) Basketball (adultos)	Basketball (Adult)	Softball (Adult) Softball (adultos)	Softball (Adult)
534	Adult Basketball	Basketball (Adult)	Youth Basketball	Basketball (Youth)
	Basketball (Adult) Basketball (adultos)	Basketball (Adult)	Softball (Adult) Softball (adultos)	Softball (Adult)
501	Adult basketball Basketball - My 19 year old	Basketball (Adult)	Youth swim	Recreation Swim
468		Basketball (Adult)	Preschool - Tiny Tots	Preschool (Tiny Tots)
91	Youth basketball	Basketball (Youth)	Learn to swim	Learn to Swim
547	Basketball (Youth)	Basketball (Youth)	Recreation Swim	Recreation Swim
100	Basketball youth	Basketball (Youth)	No Answer	NA
248	youth basketball	Basketball (Youth)	No Answer	NA
317	Basketball youth	Basketball (Youth)	Performing arts	Performing Arts
398	teen basketball	Basketball (Youth)	youth volleyball	Volleyball (Youth)
565	Youth basketball	Basketball (Youth)	Camps	School Break Camps
542	Youth Basketball	Basketball (Youth)	Youth Soccer	Soccer (Youth)
349	Youth bball	Basketball (Youth)	Youth swim and adult lapswim at Parkway	Recreation Swim
81	Youth basketball	Basketball (Youth)	Adult softball	Softball (Adult)
433	Youth Basketball	Basketball (Youth)	Adult Softball	Softball (Adult)

519	youth basketball	Basketball (Youth)	adult basketball	Basketball (Adult)
		,		, ,
	Kids basketball	Basketball (Youth)		Soccer (Youth)
	Creative Arts	Creative Arts	Performing Arts	Performing Arts
229	Art	Creative Arts	Performing	Performing Arts
			Performing arts - I would	
			take a dance class if there	
			was one for my age group	
	Creative arts	Creative Arts	(18)	Performing Arts
	creative arts	Creative Arts	swim	Recreation Swim
	Creative arts	Creative Arts	Water exercise	Water Exercise
	adult art	Creative Arts	No Answer	NA
489	I .	Creative Arts	No Answer	NA
619	creative arts	Creative Arts	satelite program	Satellite Programs
	Arts- pottery Creative arts	Creative Arts Creative Arts	Boot camp for kids/ sports Water exercise	Health and Fitness Water Exercise
	Enrichment	Enrichment	Performing arts	Performing Arts
	Enrichment	Enrichment	Arts	Creative Arts
	Emicimiem	Lincillient	Aits	Creative Arts
500	enrichment classes which allow kindergartenersONE	Freidonaut	art which allows kindergarteners (vast majority limit to age 7 and	One of the Auto
	cooking class)	Enrichment	up)	Creative Arts
	Enrichment	Enrichment	Soccer	Soccer
	golf	Golf	baseball	Other
	golf	Golf	sailing	satellite Programs
	Golf	Golf	Health and Fitness	Health and Fitness
	Golf	Golf	Basketball	Basketball
	Golf	Golf	No Answer	NA
	Golf	Golf	Basketball	Basketball
	Golf	Golf	Swimming	Recreation Swim
195	golf	Golf	Fitness	Health and Fitness
562	Golf	Golf	Preschool	Preschool (Tiny Tots)
149	Gymnastics	Gymnastics/Tumbl ing	Swim classes	Learn to Swim
I	I	Gymnastics/Tumbl		
279	gymnastics	ing	swimming	Recreation Swim
		Gymnastics/Tumbl	<u> </u>	
	gymnastics gymnastics	Gymnastics/Tumbling	swimming arts	Creative Arts
172	gymnastics	Gymnastics/Tumbl ing Gymnastics/Tumbl	arts	Creative Arts
172		Gymnastics/Tumbl ing Gymnastics/Tumbl ing	<u> </u>	
172 155	gymnastics	Gymnastics/Tumbl ing Gymnastics/Tumbl	arts	Creative Arts

		Gymnastics/Tumbl		
52	Gymnastics	ing	Recreational swim	Recreation Swim
187	gymnastics	Gymnastics/Tumbling	soccer	Soccer
306	Gymnastics	Gymnastics/Tumbling	Summer Day Camps	School Break Camps
300	Cymnastics	Gymnastics/Tumbl	Odminer Day Camps	Ochool Break Camps
158	gymnastics	ing	soccer	Soccer
503	Gymnastics	Gymnastics/Tumbling	BMX	Biking
	Health classes		Cuimming	Recreation Swim
200	nealth classes	Health and Fitness	Swiming	Recreation Swim
141	health and fitness	Health and Fitness	swimming	Recreation Swim
	Health and Fitness for Seniors	Health and Fitness	Lap Swimming for Seniors	Recreation Swim
	Health and Fitness for			
339	Seniors	Health and Fitness	Lap Swimming for Seniors	Recreation Swim
568	Health and Fitness	Health and Fitness	Creative Arts	Creative Arts
593	Gym	Health and Fitness	Basketball	Basketball
506	health and fitness	Health and Fitness	swim lessons	Learn to Swim
363	dance workouts - belly dance, zumba, cize workout	Health and Fitness	kayaking @ otay lakes	Satellite Programs
16	Health and fitness	Health and Fitness	Aquatic exercise	Water Exercise
454	fitness	Health and Fitness	water exercise	Water Exercise
95	Zumba	Health and Fitness	Ballet	Performing Arts
7	Health and fitness	Health and Fitness	No Answer	NA
9	Exercise	Health and Fitness	Dance	Performing Arts
21	Yoga	Health and Fitness	Health welfare	Health and Fitness
22	Fitness	Health and Fitness	No Answer	NA
23	Fitness	Health and Fitness	No Answer	NA
24	Exercise	Health and Fitness	Yoga	Health and Fitness
33	Exercise	Health and Fitness	Yoga	Health and Fitness
38	Health and fitness	Health and Fitness	No Answer	NA

	I	T		1
41	Health and fitness	Health and Fitness	Water safety	Water Safety
74	Fitness	Health and Fitness	No Answer	NA
128	Gentle Yoga	Health and Fitness	No Answer	NA
132	Fitness	Health and Fitness	No Answer	NA
207	Health and Fitness	Health and Fitness	No Answer	NA
226	Health and fitness	Health and Fitness	No Answer	NA
245	health and fitness	Health and Fitness	No Answer	NA
272	yoga	Health and Fitness	swim lessons	Learn to Swim
289	exercise programs near bonita long canyon	Health and Fitness	No Answer	NA
319	Tai Chi	Health and Fitness	Yoga	Health and Fitness
348	Health and fitness	Health and Fitness	No Answer	NA
413	Fitness center	Health and Fitness	No Answer	NA
475	Health & Fitness	Health and Fitness	Creative Arts	Creative Arts
518	Health and Fitness	Health and Fitness	Learn to Swim	Learn to Swim
566	Yoga	Health and Fitness	No Answer	NA
610	fitness class	Health and Fitness	No Answer	NA
617	yoga	Health and Fitness	No Answer	NA
20	Health and fitness for seniors	Health and Fitness	Summer camp	School Break Camps
321	Health and fitness	Health and Fitness	Yoga	Health and Fitness
441	Yoga	Health and Fitness	Water aerobics	Water Exercise
515	Zumba	Health and Fitness	Tennis	Tennis
243	Health Fitness	Health and Fitness	Learn to Swim	Learn to Swim
262	Heslth & Fitness	Health and Fitness	Archery	Satellite Programs
265	Working out yoga	Health and Fitness	Senior health	Senior Health and Fitness
328	Health and Fitness	Health and Fitness	Learn to Swim	Learn to Swim

	Г	ı		
6	Health	Health and Fitness	Basketball	Basketball
359	Zumba	Health and Fitness	Kickboxing	Health and Fitness
588	Health & Fitness	Health and Fitness	Recreational swimming	Recreation Swim
5	Health	Health and Fitness	Soccer	Soccer
244	health	Health and Fitness	swimming	Recreation Swim
470	Health and fitness	Health and Fitness	Martial arts	Martial Arts
113	Health and Fitness - need for disabled	Health and Fitness	Adaptive sports	Adaptive Sport
4	Health	Health and Fitness	Preschool	Preschool (Tiny Tots)
59	Fitness	Health and Fitness	Volleyball	Volleyball
86	Health and fitness	Health and Fitness	Therapudics	Therapeutic Recreation Classes
103	Health and recreation	Health and Fitness	swim	Recreation Swim
605	fitness	Health and Fitness	basketball	Basketball
203	Health & Fitness	Health and Fitness	Senior Health and Fitness	Senior Health and Fitness
138	Health and fitness	Health and Fitness	Soccer	Soccer
	Lacrosse	Lacrosse	School Break Camps	School Break Camps
352	Lacrosse	Lacrosse	Archery	Satellite Programs
	1			O a atia a /T la line a
	Lacrosse swim lessons	Lacrosse Learn to Swim	gymnastics GOLF	Gymnastics/Tumbling Golf
	Swim lessons	Learn to Swim	Art for youth	Creative Arts
32	OWIIII ICOSOIIIS	Lean to Swiiii	בונוטו אַטענוו	Olegning VIIP
556	Learning to swim	Learn to Swim	health and fitness	Health and Fitness
	swim lessons	Learn to Swim	water safety	Water Safety
	Swim lessons	Learn to Swim	Perfoming arts	Performing Arts
			<u> </u>	- g
127	swimming lessons	Learn to Swim	dance	Performing Arts
622	learn to swim	Learn to Swim	swim lessons	Learn to Swim
	Swim Lessons	Learn to Swim	Swim Lessons	Learn to Swim
	swim lessons	Learn to Swim	volleyball for adults	Volleyball (Adult)
	Swim lessons	Learn to Swim	Youth soccer	Soccer (Youth)
	Learn to Swim	Learn to Swim	recreation swim	Recreation Swim
	Learn to swim	Learn to Swim	Learn to swim	Learn to Swim
	Learn to swim	Learn to Swim	Recreation swim	Recreation Swim
	learn to swim	Learn to Swim	swimming lessons	Learn to Swim
318	Swim lessons	Learn to Swim	Dance	Performing Arts

	Г	I	T	
456	Swim lessons	Learn to Swim	Tumbling	Gymnastics/Tumbling
55	Swimming class	Learn to Swim	Gymnastics/dance	Gymnastics/Tumbling
114	Swimming lessons	Learn to Swim	Tiny tots/mommy and me classes	Preschool (Tiny Tots)
185	Swim Lessons	Learn to Swim	Camps	School Break Camps
	swim lessons	Learn to Swim	school break camps	School Break Camps
277	swim lessons	Learn to Swim	martial arts	Martial Arts
	Learn to Swim/Swim			
290	Lessons	Learn to Swim	Satellite Programs	Satellite Programs
	swimming lessons	Learn to Swim	prechool agedx activities after 5pm!!!!	Preschool (Tiny Tots)
	Swim Lesson	Learn to Swim	No Answer	NA
485	Swimlessons	Learn to Swim	No Answer	NA
	Swim lessons	Learn to Swim	No Answer	NA
544	learn to swim	Learn to Swim	No Answer	NA
546	Swim lessons	Learn to Swim	No Answer	NA
579	Swim Lessons	Learn to Swim	Volleyball	Volleyball
126	Swimming lessons	Learn to Swim	Basketball	Basketball
162	Swimming Lessons	Learn to Swim	Safety in the water	Water Safety
291	Swim Lessons	Learn to Swim	Creative Arts	Creative Arts
299	Swimming lessons	Learn to Swim	Music and arts	Performing Arts
193	Learning to swim	Learn to Swim	health and fitness	Health and Fitness
240	swimming lessons	Learn to Swim	karate do	Martial Arts
362	swim lessons	Learn to Swim	art classes	Creative Arts
467	Learn to swim	Learn to Swim	Swim lessons	Learn to Swim
511	swimming classes	Learn to Swim	art/ cooking class	Creative Arts
411	swimming lessos	Learn to Swim	exercising	Health and Fitness
404	Swim lessons	Learn to Swim	Gymnastics	Gymnastics/Tumbling
355	Swim lessons	Learn to Swim	Summer programs	School Break Camps
	more pools on the east side for swimming lessons	Learn to Swim	basketball	Basketball
	Swimming lessons	Learn to Swim	Lacrosse	Lacrosse
523	Swim Lessons	Learn to Swim	Martial Arts	Martial Arts
531	Swim lessons	Learn to Swim	School break camps	School Break Camps
	Learn to swim	Learn to Swim	Preschool	Preschool (Tiny Tots)
	Learn to Swim	Learn to Swim	Swimming Lessons	Learn to Swim
	swim class	Learn to Swim	soccer	Soccer
	learn to swim	Learn to Swim	youth soccer	Soccer (Youth)
	Swim Lessons	Learn to Swim	Golf lessons	Golf
	Swimming lessons	Learn to Swim	Soccer	Soccer
443	Learn to Swim	Learn to Swim	Recreation Swim	Recreation Swim
				•

225	Swimming lessons	Learn to Swim	Learn to swim	Learn to Swim
	Swim lessons	Learn to Swim	Tiny tots	Preschool (Tiny Tots)
	Martial Arts	Martial Arts	Soccer	Soccer
	Martial arts	Martial Arts	Soccer	Soccer
	Martial Arts	Martial Arts	Performing Arts	Performing Arts
570	Martial Arts	Martial Arts	N/A	NA
			Sand volleyball - let's	
			rototill the sand at	
			Bayside court and start a	
	Non-combative martial art		legue there - I have the	
	like Aikido	Martial Arts	net & lines.	Volleyball
	Martial arts	Martial Arts	Adult soccer	Soccer (Adult)
	Tae Kwan Do	Martial Arts	Yoga	Health and Fitness
174	Martial arts	Martial Arts	Basketball	Basketball
			Soccer for girls ages 3	
	Martial Arts	Martial Arts	and up	Soccer (Youth)
	Martial Arts	Martial Arts	Art	Creative Arts
	Martial arts	Martial Arts	Performing arts	Performing Arts
	TKD	Martial Arts	Basketball	Basketball
189	Judo	Martial Arts	Yoga	Health and Fitness
	Martial arts	Martial Arts	Gymnastics	Gymnastics/Tumbling
26	Martial arts	Martial Arts	Swim	Recreation Swim
423	Karate	Martial Arts	Tumbling	Gymnastics/Tumbling
	No Answer	NA	No Answer	NA
	No answer	NA	Creative arts	Creative Arts
	Table Tennis	Other	Health and fitness	Health and Fitness
	badminton	Other	volleyball	Volleyball
	Baseball	Other	soccer	Soccer
	Youth Softball	Other	Youth Soccer	Soccer (Youth)
320	youth sports classes	Other	swim activities	Recreation Swim
			Satellite	
			programs/biking/outdoor	
	Youth. Sports all sports	Other	actuvities	Satellite Programs
	Sports	Other	Swim	Recreation Swim
	tabletennis	Other	No Answer	NA
	Table tennis	Other	Badminton	Other
159	table tennis	Other	No Answer	NA
	Table TENNIS! not on the		l	l
161		Other	No Answer	NA
	Badminton	Other	No Answer	NA
	Table Tennis	Other	No Answer	NA
	All are important	Other	No Answer	NA
285	Youth sports	Other	No Answer	NA
	After school programs and		l	l
	camps	Other	No Answer	NA
	baseball	Other	soccer	Soccer
323	table tennis	Other	table tennis	Other

360	classes for 3 and older	Other	No Answer	NA
372	Table Tennis	Other	No Answer	NA
400	after school care	Other	No Answer	NA
	Field Conditions ei. Playing			
	suface	Other	No Answer	NA
537	Veterans	Other	Heritage	Other
625	baseball	Other	soccer	Soccer
	for the community - kids		kids and youth afterschool	
	sports	Other	activities	Other
183	sports	Other	sports	Other
	Youth programs (ANY) Children sports	Other Other	Adult programs (ANY, physical swim, etc.) Adult enrichment	Other Enrichment
463	Children sports	Other	Addit efficilitient	Ellicillient
199	sports	Other	camps	School Break Camps
247	Youth sports	Other	swimming	Recreation Swim
	Youth baseball	Other	Football	Other
160	Badminton	Other	Swimming	Recreation Swim
	Youth softball (not listed			
293	above)	Other	adaptive sport	Adaptive Sport
	Badminton	Other	basketball	Basketball
431	Ping pong single table	Other	Tennis courts	Tennis
	Ballet (dance)	Performing Arts	Swimming	Recreation Swim
85	Performing arts	Performing Arts	Swimming	Recreation Swim
	dance	Performing Arts	aquatic exercises	Water Exercise
379	Dance	Performing Arts	Yoga	Health and Fitness
520	dance	Performing Arts	swim	Recreation Swim
257	Dance	Performing Arts	Swim Lessons	Learn to Swim
51	Dance	Performing Arts	Karate	Martial Arts
253	Performing Arts	Performing Arts	Adaptive Sport	Adaptive Sport
356	Performing arts	Performing Arts	Swim lessons	Learn to Swim
54	Dance,	Performing Arts	Martial arts	Martial Arts
144	Dance	Performing Arts	No Answer	NA
	Dance	Performing Arts	Swim	Recreation Swim
	Ballet	Performing Arts	Soccer	Soccer
274	dance	Performing Arts	basketball	Basketball
	Dance	Performing Arts	Music	Performing Arts
	Performing arts	Performing Arts	Swim lessons	Learn to Swim
	Dance	Performing Arts	No Answer	NA
	performing arts	Performing Arts	No Answer	NA
	dance	Performing Arts	soccer	Soccer
120	Dance	Performing Arts	Basketball	Basketball
315	Performing Arts	Performing Arts	Youth enrichment classes	Enrichment
	Music	Performing Arts	Art	Creative Arts
	Dance	Performing Arts	Soccer	Soccer
	ballet	Performing Arts	tae kwon do	Marial Arts
	Dance / performing arts	Performing Arts	Basketball	Basketball
	Dance / performing and	i choming Arts	Dasketball	Daskotball

457	Ballet folklorico	Performing Arts	Karate	Martial Arts
400	NA	D. f A t.		O
	Music	Performing Arts	Gymnastics	Gymnastics/Tumbling
488	Dance	Performing Arts	Soccer	Soccer
535	dance	Performing Arts	tumbling	Gymnastics/Tumbling
	Performing arts	Performing Arts	Preschool	Preschool (Tiny Tots)
178	music	Performing Arts	art	Creative Arts
l	Adult Performing Arts			
461	(Dance)	Performing Arts	Tennis	Tennis
197	Music and arts	Performing Arts	Sports in general	Other
	Dance	Performing Arts	Lacrosse	Lacrosse
	Dance	Performing Arts	Swim	Recreation Swim
	Dance	Performing Arts	Basketball	Basketball
		1		
493	Performing arts	Performing Arts	Gymnastics	Gymnastics/Tumbling
	Ballet classes	Performing Arts	Basketball	Basketball
	Performing Arts Ballroom			Senior Health and
105	Dances and classes	Performing Arts	Senior health and fitness	Fitness
		Preschool (Tiny		
216	Preschool Sports	Tots)	Preschool Dance	Preschool (Tiny Tots)
		Preschool (Tiny		
148	Preschool	Tots)	Health and fitness	Health and Fitness
		Preschool (Tiny		
312	Preschool	Tots)	Swim classes	Learn to Swim
		Preschool (Tiny		
49	Tiny tots	Tots)	Karate	Martial Arts
		Preschool (Tiny		
313	preschool	Tots)	performing arts	Performing Arts
400		Preschool (Tiny	4	D. C A d.
408	tiny tots	Tots)	dance	Performing Arts
F17	Draashaal	Preschool (Tiny	Cuimmina	Degraption Curin
517	Preschool	Tots) Preschool (Tiny	Swimming	Recreation Swim
90	Tiny tots	Tots)	Painting	Creative Arts
8 9	Tilly tots	Preschool (Tiny	Fairting	Cleative Aits
102	Tiny tots	Tots)	No Answer	NA
	,	Preschool (Tiny		
151	Tiny tots	Tots)	Mountain biking	Satellite Programs
		Preschool (Tiny		
281	tiny tot	Tots)	No Answer	NA
		Preschool (Tiny		
322	Preschool	Tots)	No Answer	NA
		Preschool (Tiny		
406	Toddler classes	Tots)	Open swim	Recreation Swim
		Preschool (Tiny		
440	tiny tots	Tots)	swim	Recreation Swim

		Preschool (Tiny		
480	PreK	Tots)	No Answer	NA
100		Preschool (Tiny		
342	tiny tots	Tots)	ballet/tap	Performing Arts
	,	Preschool (Tiny	- Same Samp	i circiiii.gr
152	Tiny tots	Tots)	Learn to swim	Learn to Swim
	, , ,	Preschool (Tiny		
464	Preschool	Tots)	Swim lessons	Learn to Swim
		Preschool (Tiny		
512	tiny tots	Tots)	gymnastics	Gymnastics/Tumbling
	,	Preschool (Tiny		
101	Preschool	Tots)	Soccer	Soccer
		Preschool (Tiny		
522	Tiny Tots	Tots)	School Break Summer	School Break Camps
	-	Preschool (Tiny		
27	Preschool	Tots)	Youth	Health and Fitness
		Preschool (Tiny		
553	Tot programs	Tots)	La cross	Lacrosse
	aquaitcs	Recreation Swim	Softball	Softball
	Swimming	Recreation Swim	arts and crafts	Creative Arts
140	Swim	Recreation Swim	Soccer	Soccer
295	swim	Recreation Swim	art	Creative Arts
329	Swimming	Recreation Swim	Volleyball	Volleyball
	swim	Recreation Swim	karate	Martial Arts
569	Swimming	Recreation Swim	Health and fitness	Health and Fitness
	Swim	Recreation Swim	Gymnastics	Gymnastics/Tumbling
	Swim	Recreation Swim	Volleyball	Volleyball
	Swimming	Recreation Swim	Soccer	Soccer
	recreation swim	Recreation Swim	softball	Softball
	Swimming	Recreation Swim	Music	Performing Arts
	swimming	Recreation Swim	soccer youth	Soccer (Youth)
	Swim	Recreation Swim	Soccer	Soccer
	Natacion	Recreation Swim	Gimnasia	Health and Fitness
	Swim	Recreation Swim	Tennis	Tennis
558	swimming	Recreation Swim	arts	Creative Arts
	Swimming	Recreation Swim	Summer day camp	School Break Camps
	swimming	Recreation Swim	tennis	Tennis
	swim	Recreation Swim	art	Creative Arts
	Swimming	Recreation Swim	Dance	Performing Arts
145	Recreational swim	Recreation Swim	Performing arts	Performing Arts
004	Continu	Danis di Cont	0	Oak a al Dua di Oak
	Swim	Recreation Swim	Camp	School Break Camps
	Swimming	Recreation Swim	Dance	Performing Arts
361	Swimming	Recreation Swim	Health and fitness	Health and Fitness
	Daniel Color (M.)			
400	Recreation Swim (We want	Dograction Oction	Adult Coccer	Copper (Adult)
	better community pools!)	Recreation Swim	Adult Soccer	Soccer (Adult)
507	swimming	Recreation Swim	soccer	Soccer

536	Swim	Recreation Swim	School Break Camps	School Break Camps
	Swimming	Recreation Swim	Sports	Other
	Swimming	Recreation Swim	Tennis	Tennis
	Swimming	Recreation Swim	Dance	Performing Arts
	Recreation swim	Recreation Swim	Water exercise	Water Exercise
	swim	Recreation Swim	dance	Performing Arts
		Trooreditori ettiini		Senior Health and
563	Aquatic	Recreation Swim	Senior Yoga	Fitness
	swimming	Recreation Swim	dance	Performing Arts
	Swimming	Recreation Swim	Arts	Creative Arts
	Swimming	Recreation Swim	No Answer	NA
	swimming	Recreation Swim	No Answer	NA
	Swim	Recreation Swim	No Answer	NA
	Swim	Recreation Swim	Ballet	Performing Arts
				Senior Health and
76	Recreational swim	Recreation Swim	Senior health and fitness	Fitness
180	swimming	Recreation Swim	afterschool	Other
	Swim for exercise	Recreation Swim	Adaptive Sport Options	Adaptive Sport
232	Swimming	Recreation Swim	Soccer	Soccer
233	Rec swim (lap swim)	Recreation Swim	health and fitness	Health and Fitness
	, , ,			Senior Health and
269	Recreational swim	Recreation Swim	Senior Fitness	Fitness
			therapeutic Recreation	Therapeutic
270	Recreation Swim	Recreation Swim	Classes	Recreation Classes
331	swimming	Recreation Swim	No Answer	NA
	swimming	Recreation Swim	enrichment	Enrichment
	swim	Recreation Swim	No Answer	NA
374	Swim	Recreation Swim	No Answer	NA
				Therapeutic
380	Swim	Recreation Swim	Therapeutic exercises	Recreation Classes
	nadar	Recreation Swim	softball	Softball
442	swim	Recreation Swim	fitness class	Health and Fitness
494	swimming	Recreation Swim	No Answer	NA
514	Swimming	Recreation Swim	Youth sports	Other
524	swimming	Recreation Swim	weights at Norman Park	Health and Fitness
	swim	Recreation Swim	soccer	Soccer
	Swim	Recreation Swim	No Answer	NA
549	Swim	Recreation Swim	Soccer	Soccer
	swim	Recreation Swim	tennis	Tennis
	swimming	Recreation Swim	soccer	Soccer
	recreation swim	Recreation Swim	No Answer	NA
632	swimming	Recreation Swim	health and fitness	Health and Fitness
			Adult exercise classes,	
	Adult swim teamnot listed		like spin or pilatesnot	
	above	Recreation Swim	listed above	Health and Fitness
	Swimming	Recreation Swim	Soccer	Soccer
	natacion	Recreation Swim	karate	Martial Arts
	Swimming	Recreation Swim	Karate	Martial Arts
	Swimming	Recreation Swim	Volleyball	Volleyball
594	Swim	Recreation Swim	Basketball	Basketball

611	swimming	Recreation Swim	martial arts	Martial Arts
	swimming	Recreation Swim	gymnastics	Gymnastics/Tumbling
275	swimming	Recreation Swim	dance	Performing Arts
			Gymnastics (child 6yr	
3/0	Swim	Recreation Swim	olds)	Gymnastics/Tumbling
				Senior Health and
	Swimming	Recreation Swim	senior health and fitness	Fitness
	natacion	Recreation Swim	mtb	Other
	Swim	Recreation Swim	Soccer	Soccer
439	Swimming	Recreation Swim	Basketball	Basketball
1				
	Swimming	Recreation Swim	Gymnastics	Gymnastics/Tumbling
	Swim	Recreation Swim	Dance	Performing Arts
538	Swimming	Recreation Swim	Ballet and Tap	Performing Arts
541	Swimming	Recreation Swim	Tiny tots	Preschool (Tiny Tots)
	swimming	Recreation Swim	art	Creative Arts
	Swim	Recreation Swim	Soccer/sports	Soccer
 	- CWIIII	Trooreducti Cwiiii		000001
	Swim	Recreation Swim	Camps	School Break Camps
-		Troorediion eviiii	Campo	Control Broak Campo
			Basketball - adult at	
209	FREE SWIM	Recreation Swim	Parkway	Basketball (Adult)
	Rec Swim, Masters, and			
341	Water Polo Program	Recreation Swim	Rec Swim	Recreation Swim
	Recreational Swim	Recreation Swim	Enrichment	Enrichment
254	natación	Recreation Swim	artes	Creative Arts
283	Swimming	Recreation Swim	martial arts	Martial Arts
476	swim	Recreation Swim	art	Creative Arts
	Recreational swim	Recreation Swim	Water exercise	Water Exercise
	Swimming	Recreation Swim	Basketball	Basketball
	Swimming	Recreation Swim	Gym	Health and Fitness
	Swimming	Recreation Swim	Volleyball	Volleyball
	Natación	Recreation Swim	Soft ball	Softball
	Swimming	Recreation Swim	Basquetball	Basketball
	Swimming	Recreation Swim	Vollyball	Volleyball
218	swim	Recreation Swim	youth soccer	Soccer (Youth)
160	Doggodian Swins	De avantion Cuina	Gymnastics / Tumbling	Ourse a stice /Turnship a
103	Recreation Swim	Recreation Swim	(Youth) health and fitness (GYM	Gymnastics/Tumbling
173	recreational swimming	Recreation Swim	more convenient hours)	Health and Fitness
	aquatics	Recreation Swim	satellite Programs	Satellite Programs
	swimming	Recreation Swim	basketball	Basketball
		ooroadorr Owilli	Daditotball	Daonotball
459	Swimming	Recreation Swim	Preschool Tiny Tots	Preschool (Tiny Tots)
	swimming	Recreation Swim	lacrosse	Lacrosse
	Swimming	Recreation Swim	Softball	Softball
<u></u>			1	

63	Swim	Recreation Swim	Enrichment	Enrichment
124	Water polo	Recreation Swim	Swim and dive	Recreation Swim
	swimming	Recreation Swim	school break camps	School Break Camps
147	Biking	Satellite Programs	Performing arts	Performing Arts
460	archery	Satellite Programs	swim	Recreation Swim
136	Sailing	Satellite Programs	Windsurfing	Satellite Programs
368	Archery	Satellite Programs	No Answer	NA
620	sailing	Satellite Programs	mountain biking	Satellite Programs
53	Archery statelite Archery mountain	Satellite Programs	Gymnastics	Gymnastics/Tumbling
210	biking	Satellite Programs	golf	Golf
421	Mountain bike	Satellite Programs School Break	Basket ball	Basketball
314	Summer Camp	Camps School Break	Learn to Swim	Learn to Swim
181	Day Camps	Camps School Break	swim lessons	Learn to Swim
392	Camps	Camps School Break	enrichment	Enrichment
491	Summer camps	Camps	Volleyball	Volleyball
424	Sommer camp	School Break Camps	Arco	Other
154	Summer Camps	School Break Camps	Art for Youth	Creative Arts
628	swim break camps	School Break Camps	swim lessons	Learn to Swim
201	School Break Camps	School Break Camps	Summer Day Camps	School Break Camps
376	School Break Camps	School Break Camps	No Answer	NA
396	Camps	School Break Camps	Basketball	Basketball
416	Camps	School Break Camps	Art	Creative Arts
196	School Break Camps	School Break Camps	Basketball	Basketball
499	Summer day camps at Heritage park	School Break Camps	Gymnastic	Gymnastics/Tumbling
364	art/cooking camp	School Break Camps	ongoing art/cooking classes	Creative Arts
255	School Break Camps	School Break Camps	Summer Day Camps	School Break Camps

		School Break		1
271	School break camp	Camps	Basketball youth	Basketball (Youth)
	Concor Break camp	School Break	Busicibali youtii	Busicebuii (Toutii)
621	summer break camps	Camps	martial arts	Martial Arts
<u> </u>	cammer break camps	Senior Health &	martial arts	Wartan / tro
455	Senior Health & Fitness	Fitness	Golf	Golf
		Senior Health &	i dell	Therapeutic
337	senior health and fitness	Fitness	theraputic rec	Recreation Classes
		Senior Health &		
616	Senior Health and Fitness	Fitness	Health and Fitness	Health and Fitness
		Senior Health &		
75	Senior health and firness	Fitness	Creative arts	Creative Arts
		Senior Health &		
171	Senior health and fitness	Fitness	enrichment	Enrichment
		Senior Health &		
344	Senior Health	Fitness	Preschool	Preschool (Tiny Tots)
		Senior Health &		
481	Senior Health & Fitness	Fitness	Dance	Performing Arts
		Senior Health &		
25	Senior health and fitness	Fitness	No Answer	NA
		Senior Health &		
31	Senior	Fitness	Youth	Health and Fitness
		Senior Health &		
34	Senior health and fitness	Fitness	No Answer	NA
		Senior Health &		l
35	Senior health and fitness	Fitness	No Answer	NA
		Senior Health &	Health and safety for	Senior Health and
36	Senior health and fitness	Fitness	seniors	Fitness
	Canian basish and fitness	Senior Health &	No Anguer	l _{NIA}
37	Senior health and fitness	Fitness Senior Health &	No Answer	NA
40	Sanjar haalth	Fitness	Enrichment	Enrichment
40	Senior health	Senior Health &	Enrichment	Enrichment
67	Senior health and fitness	Fitness	Performing arts	Performing Arts
──	Seriloi Health and littless	Senior Health &	renoming arts	renorming Arts
68	Senior health and fitness	Fitness	Enrichment	Enrichment
	Oction ricality and hitross	Senior Health &	Lincillien	Liniciment
69	Senior health	Fitness	No Answer	NA
	Comor ricular	Senior Health &	110 / 110WOI	14/1
70	Senior health and wellness	Fitness	No Answer	NA
	2 3.1.0 Saidi dila Wollilooo	Senior Health &		
71	Senior health and fitness	Fitness	No Answer	NA
		Senior Health &		
72	Senior health and fitness	Fitness	No Answer	NA
		Senior Health &		
73	Senior health and fitness	Fitness	No Answer	NA
		Senior Health &		
77	Senior health and fitness	Fitness	Health and fitness	Health and Fitness
		Senior Health &		
123	Senior health and fitness	Fitness	No Answer	NA

		Senior Health &		
165	senior health	Fitness	No Answer	NA
103	Seriioi fieaitif	Senior Health &	NO Allswei	INA
170	Senior fitness	Fitness	No Answer	NA
170	Serior littless	Senior Health &	NO Allswei	INA
252	Sr. excerise classes	Fitness	Gym	Health and Fitness
202	OI. CACCIISC CIASSES	Senior Health &	Gym	ricaliti and ritiless
292	Senior Health and Fitness	Fitness	Club Activities	Other
202	Cernor Fredict and Filiness	Senior Health &	Clab / tell villes	Other
346	Senior health & fitness	Fitness	No Answer	NA
040	Cernor ricatar a narioss	Senior Health &	140 / WISWEI	TW C
300	Senior Health and Fitness	Fitness	Basket ball	Basketball
		Senior Health &	Ducket ball	Backetban
482	Senior Health and Fitness	Fitness	Water exercise	Water Exercise
		Senior Health &		
624	senior health and fitness	Fitness	creative arts	Creative Arts
		Senior Health &		
66	Senior health and fitness	Fitness	Performing arts	Performing Arts
		Senior Health &		, , ,
471	senior fitness	Fitness	swim lessons	Learn to Swim
		Senior Health &		
39	Senior health and fitness	Fitness	Senior crafts	Creative Arts
		Senior Health &		
288	Senior Health and Fitness	Fitness	Enrichment	Enrichment
156	Soccer	Soccer	Gym	Health and Fitness
242	Soccer	Soccer	Volleyball	Volleyball
	Soccer	Soccer	Camps	School Break Camps
334	Soccer	Soccer	Language Class	Enrichment
			Satellite Programs	
			(Archery, Mountain Biking	
			and Sailing) Programas	
			satélite (tiro con arco	
257	a a a a u fi a l d a	C	bicicleta de montaña,	Catallita Duamuana
	soccer fields	Soccer	velear)	Satellite Programs
	Soccer Soccer	Soccer Soccer	Tennis Basketball	Tennis Basketball
	Soccer	Soccer	Swim	Recreation Swim
	Soccer	Soccer	Mountain biking	Satellite Programs
	soccer	Soccer	softball	Softball
	Soccer	Soccer	Swimming	Recreation Swim
	Soccer	Soccer	Basketball	Basketball
	recreation soccer	Soccer	swim	Recreation Swim
	Soccer	Soccer	Swim lessons	Learn to Swim
	Soccer	Soccer	t ball	Other
	Soccer	Soccer	Basketball	Basketball
	Soccer	Soccer	Volleyball	Volleyball
11	Soccer	Soccer	Adult basketball	Basketball (Adult)
14	Soccer	Soccer	Gymnasticsnutrition	Gymnastics/Tumbling
104	soccer	Soccer	basketball	Basketball

107	Soccer	Soccer	No Answer	NA
	Soccer	Soccer	No Answer	NA
	Soccer	Soccer	No Answer	NA
	Soccer	Soccer	No Answer	NA
	Soccer	Soccer	No Answer	NA
	Soccer	Soccer	Baseball/Softball	Softball
	Soccer	Soccer	No Answer	NA
	soccer	Soccer	No Answer	NA
631	soccer	Soccer	No Answer	NA
169	Soccer	Soccer	Swimming	Recreation Swim
220	Soccer	Soccer	Baseball	Other
284	soccer	Soccer	tumbling	Gymnastics/Tumbling
301	Soccer	Soccer	Swimming Pools	Recreation Swim
613	soccer	Soccer	gymnastics	Gymnastics/Tumbling
	Soccer	Soccer	Gymnastics	Gymnastics/Tumbling
302	Soccer	Soccer	Music	Performing Arts
528	Soccer	Soccer	Swim	Recreation Swim
630	soccer	Soccer	dance	Performing Arts
371	soccer	Soccer	basketball	Basketball
516	soccer	Soccer	dance	Performing Arts
198	Soccer	Soccer	Tennis	Tennis
217	Soccer	Soccer	Basketball	Basketball
298	soccer	Soccer	gymnastics	Gymnastics/Tumbling
429	Soccer	Soccer	Tiny tots	Preschool (Tiny Tots)
497	Soccer	Soccer	Softball	Softball
564	Soccer	Soccer	Gymnastics	Gymnastics/Tumbling
615	soccer	Soccer	basketball	Basketball
548	Soccer	Soccer	Swim	Recreation Swim
	Soccer (youth and adult)	Soccer	Swim Lessons	Learn to Swim
	Soccer	Soccer	Swim	Recreation Swim
	Soccer	Soccer	Swim	Recreation Swim
	Soccer	Soccer	Volleyball	Volleyball
	soccer	Soccer	golf	Golf
574	Soccer	Soccer	Swimming	Recreation Swim
137	Soccer	Soccer	Art for youth	Creative Arts
	soccer	Soccer	gymnastics	Gymnastics/Tumbling
	soccer	Soccer	swim	Recreation Swim
	Soccer	Soccer	Basketball	Basketball
	Indoor Soccer	Soccer	No Answer	NA
	Adult soccer	Soccer (Adult)	Swim recreation	Recreation Swim
	soccer adult	Soccer (Adult)	No Answer	NA
582	Adult soccer league	Soccer (Adult)	No Answer	NA

238	Adult indoor soccer	Soccer (Adult)	Adult basketball	Basketball (Adult)
	Soccer adult	Soccer (Adult)	Basketball adult	Basketball (Adult)
	youth soccer	Soccer (Youth)	youth aquatics	Recreation Swim
	Youth Soccer	Soccer (Youth)	Mountain Biking	Satellite Programs
	Soccer youth	Soccer (Youth)	Basketball	Basketball
		(: = = = :)		
	youth soccer	Soccer (Youth)	summer camp	School Break Camps
	balonpie juvenil (soccer)	Soccer (Youth)	gimnasio para adultos	Health and Fitness
450	youth soccer	Soccer (Youth)	No Answer	NA
			Youth softball(not listed?	
426	Youth soccer	Soccer (Youth)	Interesting)	Softball
532	youth soccer	Soccer (Youth)	adult soccer	Soccer (Adult)
	softball	Softball	camps	School Break Camps
	Softball	Softball	Swim	Recreation Swim
	Softball	Softball	War we exercise	Water Exercise
	softball	Softball	No Answer	NA
	Softball	Softball	No Answer	NA
	Softball	Softball	Volleyba;;	Volleyball
	Softball	Softball	No Answer	NA
	softball	Softball	No Answer	NA
	softball	Softball	aquatics	Other
351	softball	Softball	volleyball	Volleyball
			Senior Health and Fitness	
	Softball (Adult) Softball		(Salud y finess para la	Senior Health and
	(adultos)	Softball (Adult)	tercera edad)	Fitness
	Adult Softball	Softball (Adult)	Golf	Golf
	Adult softball	Softball (Adult)	No Answer	NA
115	Adult Softball	Softball (Adult)	Adult Basketball	Basketball (Adult)
166	Tennis	Tennis	Adult Soccer league	Soccer (Adult)
	tennis	Tennis	general interest	Other
	tennis	Tennis	swim	Recreation Swim
	Tennis	Tennis	Swimming	Recreation Swim
	Tennis	Tennis	Volleyball	Volleyball
	Tennis	Tennis	Art	Creative Arts
	Tennis	Tennis	Swimming	Recreation Swim
		. 5111110		
208	tennis for ADULTS	Tennis	swim lessons for ADULTS	Learn to Swim
	Tennis	Tennis	Golf	Golf
509	tennis	Tennis	swim	Recreation Swim
554	tennis	Tennis	water safety	Water Safety
	Tennis	Tennis	Camps	School Break Camps
604	Tennis	Tennis	Adult soccer	Soccer (Adult)
140	Tonnic	Tonnio	Motor cofoty	Motor Sofots
	Tennis	Tennis	Water safety	Water Safety
280	tennis	Tennis	baseball	Other
		Therapeutic		
40	Thoropudies	Recreation	Curim	Doorootion Cuin-
48	Therapudics recreation	Classes	Swim	Recreation Swim

	I	Therapeutic		1
		Recreation		
111	Therapeutics	Classes	Fitness	Health and Fitness
- '''	Therapeuties	Therapeutic	1 101033	ricaliti ana i liness
		Recreation		
1/13	Therapeutic programs	Classes	Art for youth	Creative Arts
143	Therapeutic programs	Therapeutic	Artion yourn	Orcative Aits
	Therapeutic recreation	Recreation		
118	clases	Classes	Learn to swim	Learn to Swim
110	Clases	Therapeutic	Learn to swim	LCarr to Owin
		Recreation		
327	theraputic classes	Classes	Enrichment	Enrichment
327	literapulic classes	Therapeutic	Linciment	Lincinient
		Recreation		
384	Therapeutic	Classes	Adaptive	Adaptive Sport
307	Therapeutic	Therapeutic	Adaptive	
		Recreation		
530	therapeutic Swim Class	Classes	Swim Lessons	Learn to Swim
330	literapeduc Owim Class	Therapeutic	SWIIII LESSOIIS	Leam to Swiiii
		Recreation		
110	theraputic basketball	Classes	No Answer	NA
110	theraputic basketball	Therapeutic	INO Allswei	INA
		Recreation		
112	Therapeutic Recreation	Classes	Day Camp	School Break Camps
112	Therapeutic Recreation	Therapeutic	Day Gamp	Ochool Break Camps
	Therapeutic Recreation	Recreation		
219	Classes	Classes	Swimming classes	Learn to Swim
	0.0000	Therapeutic	ewining classes	Loan to Owin
		Recreation		
418	therapuetic classes	Classes	No Answer	NA
	inorapadad diaecee	Therapeutic	11071101101	101
		Recreation		
603	Therapeutic recreation	Classes	Adaptive sports	Adaptive Sport
		Therapeutic	, tadpare opera	, taapare opere
		Recreation	Camps for person with	
347	Therupuetic Recreation	Classes	developmental disabilites	Other
	- p			
578	volleyball	Volleyball	gymnastics	Gymnastics/Tumbling
	Volleyball	Volleyball	No Answer	NA
	volleyball	Volleyball	No Answer	NA
		,		
106	Volleyball	Volleyball	Gymnastics	Gymnastics/Tumbling
	Volleyball	Volleyball	Softball	Softball
	Volleyball	Volleyball	Basketball	Basketball
	volleyball	Volleyball	basketball	Basketball
		 		Senior Health and
305	Water Exercise	Water Exercise	Senior Health and Fitness	Fitness
	Water exercise	Water Exercise	recreation swim	Recreation Swim
	Water exercise	Water Exercise	No Answer	NA
	Aquatic exercise	Water Exercise	No Answer	NA
	Water exercise	Water Exercise	Golf	Golf
	<u> </u>	+		

133	Water exercise	Water Exercise	golf	Golf
316	Water exercise	Water Exercise	No Answer	NA
				Therapeutic
8	Water exercise	Water Exercise	Therapudics recreation	Recreation Classes
308	Water exercise	Water Exercise	Creative arts	Creative Arts
559	Water exercise	Water Exercise	Tennis	Tennis
237	Aerobic Swim Classes	Water Exercise	Swimming Lesson	Learn to Swim
28	Water Safety	Water Safety	No Answer	NA
	Water Safety	Water Safety	Learn to Swim	Learn to Swim
260	Water Safety	Water Safety	Swimming	Recreation Swim

Number	3rd	3rd Categories
119	No answer	NA
	No answer	NA
540	No answer	NA
19	Golf	Golf
447	Danfannain a anta	Danfannain a Anta
	Performing arts	Performing Arts
2/8	performing arts Preschool	Performing Arts Preschool (Tiny Tots)
304	Prescribor	Prescribor (Tilly Tots)
500	Tennis	Tennis
576		Creative Arts
	enrichment	Enrichment
	Enrichment	Enrichment
	Golf	Golf
	Golf	Golf
	Golf	Golf
	Health and fitness	Health and Fitness
	Martial Arts	Martial Arts
	No answer	NA
	No answer	NA NA
	No answer No answer	NA NA
	No answer	NA
	No answer	NA
	No answer	NA NA
	No answer	NA
	No answer	NA
	No answer	NA
	No answer	NA
	No answer	NA
	No answer	NA
	No answer	NA
	No answer	NA
609	No answer	NA
	Flag football	Other
	Guitar	Performing Arts
	Guitar	Performing Arts
	dance	Performing Arts
	Swim	Recreation Swim
	Recreative Swim	Recreation Swim
595	Swim	Recreation Swim

438	Archery	Satellite Programs
	soccer	Soccer
	soccer	Soccer
	soccer	Soccer
	Indoor Soccer	
		Soccer
	Tennis	Tennis
4/3	Tennis	Tennis
	Tennis	Tennis
135	Volleyball	Volleyball
205	Volleyball	Volleyball
	Volleyball	Volleyball
585	Volleyball	Volleyball
414	Youth art class zumba Performing	Art for Youth
191	Arts (Music, Dance) Actuación (música y danza)	Health and Fitness
524	Swim Lessons	Learn to Swim
004	zumba Performing Arts (Music, Dance) Actuación (música y danza)	Performing Arts
501	Family swim	Recreation Swim
468	Summer Day Camps - Son	School Break Camps
91	Creative arts	Creative Arts
547	Health and Fitness	Health and Fitness
100	No answer	NA
248	No answer	NA
317	No answer	NA
398	No answer	NA
565	No answer	NA
542	Youth Football	Other
	Preschool and	
349	toddler activities	Preschool (Tiny Tots)
81	Swim	Recreation Swim
433	Mountain Biking	Satellite Programs

		T
519	youth soccer	Soccer (Youth)
	, , , , , , , , , , , , , , , , , , , ,	(1000)
373	Adult softball	Softball (Adult)
	Art for Youth	Art for Youth
229	Creative	Creative Arts
87	Health and fitness	Health and Fitness
	health and fitness	Health and Fitness
43	No answer	NA
	Adaptive classes for	
	kids whose disability	
	is physical, not	
121	cognitive	Other
	Satellite programs	Satellite Programs
	Creative arts	Creative Arts
	Sports	Other
- 555	ballet (again, limited	Ottici
	choices for	
	kindergartenersno	
	jazz or modern	
	dance even offered	
F06		Dorforming Arts
	for this age group)	Performing Arts
	School break camp basketball	School Break Camps Basketball
		Health and Fitness
	health	
	Swim Lessons	Learn to Swim
	Martial arts	Martial Arts
	No answer	NA
	No answer	NA
	No answer	NA Othor
195	Library	Other
562	Dance	Performing Arts
1/0	Art for youth	Art for Youth
1 4 9	ALLIOI YOUUI	ALLIOI TOULIT
279	art	Creative Arts
172	health and fitness	Health and Fitness
155	Swim lessons	Learn to Swim
45	No answer	NA
	-	

52	No answer	NA
187	afterschool activites	Other
306	Performing Arts	Performing Arts
158	swimming	Recreation Swim
503	Archery	Satellite Programs
266	Basketball	Basketball
141	creative arts	Creative Arts
	Creative arts and enrichment classes for Seniors Creative arts and	Creative Arts
339	enrichment classes for Seniors	Enrichment
568	Enrichment	Enrichment
593	Golf	Golf
506	gymnastics	Gymnastics/Tumbling
363	fitness workout after 5pm	Health and Fitness
16	Swimming classes	Learn to Swim
454	swim lessons	Learn to Swim
95	Martial arts	Martial Arts
7	No answer	NA
9	No answer	NA
21	No answer	NA
22	No answer	NA
23	No answer	NA
24	No answer	NA
33	No answer	NA
38	No answer	NA

		1
41	No answer	NA
74	No answer	NA
128	No answer	NA
132	No answer	NA
207	No answer	NA
226	No answer	NA
245	No answer	NA
272	No answer	NA
289	No answer	NA
319	?	NA
348	No answer	NA
413	No answer	NA
475	No answer	NA
518	No answer	NA
566	No answer	NA
610	No answer	NA
617	No answer	NA
20	Sports	Other
321	Meditation class	Other
441	Badminton	Other
515	Water	Other
243	Performing Arts	Performing Arts
262	performing arts	Performing Arts
265	Performing arts	Performing Arts
328	Preschool	Preschool (Tiny Tots)

	1	ı
6	Swimming	Recreation Swim
359	SwimA6A11:G644	Recreation Swim
588	Satellite programs	Satellite Programs
5	Summer day camp	School Break Camps
244	summer programs	School Break Camps
470	Camps	School Break Camps
113	Senior health and wellness - need for disabled too	Senior Health and Fitness
4	Soccer	Soccer
59	Soccer	Soccer
86	Soccer	Soccer
103	soccer	Soccer
605	softball	Softball
203	Water Exercise	Water Exercise
138	Water safety	Water safety
	Enrichment Gymnastics	Enrichment Gymnastics/Tumbling
352	Gymnasucs	Gymnastics/Tumbling
F22	swim	Recreation Swim
	Adaptive Sport	Adaptive Sport
	Creative art	Creative Arts
32	Creative arts and	Crodito Aito
556	Performing arts	Creative Arts
	creative arts	Creative Arts
	Enrichment	Enrichment
<u> </u>	tumbling -	
127	gymnastics	Gymnastics/Tumbling
	gymnastics	Gymnastics/Tumbling
296	Yoga Classes	Health and Fitness
	Cardio classes	Health and Fitness
581	Adult recreation	Health and Fitness
	swim lessons	Learn to Swim
	Learn to swim	Learn to Swim
	Swim lessons	Learn to Swim
	martial arts	Martial Arts
318	Karate	Martial Arts

	ı	
456	Karate	Martial Arts
55	No answer	NA
114	No answer	NA
185	No answer	NA
190	No answer	NA
	No answer	NA
290	No answer	NA
403	No answer	NA
428	No answer	NA
485	No answer	NA
	No answer	NA
	No answer	NA
	No answer	NA
579	No answer	NA
126	Baseball	Other
162	Clean parks	Other
291	Youth Sports	Other
299	Sports	Other
	Creative arts and	
193	Performing arts	Performing Arts
	dance	Performing Arts
362	performing arts	Performing Arts
467	recreation swim	Recreation Swim
511	open swim	Recreation Swim
411	biking	Satellite Programs
	Summer satellite	
404	programs	School Break Camps
355	Soccer	Soccer
	soccer	Soccer
	Soccer	Soccer
523	Soccer	Soccer
531	Soccer	Soccer
	Youth soccer	Soccer (Youth)
	Youth Soccer	Soccer (Youth)
	adult softball	Softball (Adult)
	adult softball	Softball (Adult)
	Tennis lessons	Tennis
452	Volley ball	Volleyball
443	Water Exercise	Water Exercise

225 Water safety Water safety 407 Water safety Water safety 304 Basketball Basketball 383 Creative art Creative Arts 432 Swim Lessons Learn to Swim 570 N/A N/A	
304 Basketball Basketball 383 Creative art Creative Arts 432 Swim Lessons Learn to Swim	
383 Creative art Creative Arts 432 Swim Lessons Learn to Swim	
432 Swim Lessons Learn to Swim	
570 Ν/Δ Ν/Λ	
212 No answer NA	
221 No answer NA	
599 No answer NA	
174 Baseball Other	
Dance for youth	
606 ages 3 Performing Arts	
202 Tiny Tots Preschool (Tiny To	ots)
47 Swim Recreation Swim	
58 Swimming Recreation Swim	
189 Swimming Recreation Swim	
580 Swimming Recreation Swim	
26 Biking Satellite Programs	
423 Volley ball Volleyball	
Creative and	
Performing Arts Creative Arts	
327 No answer NA 131 Basketball Basketball	
131 Basketball Basketball Basketball	
446 Basketball Basketball	
345 Golf Golf	
320 health and fitness Health and Fitness	
J20 Health and hitness Health and Fittless	1
Swimming/lessons/a	
479 ctivities Learn to Swim	
561 Martial arts Martial Arts	
129 No answer NA	
130 No answer NA	
159 No answer NA	
100,100,100	
161 No answer NA	
161 No answer NA	
161 No answer NA 164 No answer NA	
161 No answer NA 164 No answer NA 213 No answer NA	
161 No answer NA 164 No answer NA 213 No answer NA 256 No answer NA	
161 No answer NA 164 No answer NA 213 No answer NA 256 No answer NA	
161 No answer NA 164 No answer NA 213 No answer NA 256 No answer NA 285 No answer NA	

360	No answer	NA
	No answer	NA
	No answer	NA
 	1.10 01101101	
472	No answer	NA
	No answer	NA
	No answer	NA
020	140 di ISWCI	
182	adult sports	Other
	activities	Other
	Family events	
	(Downtown Chula	
447	Vista)	Other
	Adult sports	Other
199	biking	Satellite Programs
	<u> </u>	Senior Health and
247	senior fitnes	Fitness
	Soccer	Soccer
	Tennis	Tennis
293	theraputic recreation	Therapeutic recreation
	volleyball	Volleyball
	Water exercise	Water Exercise
	Basketball	Basketball
	Creative arts	Creative Arts
176	arts	Creative Arts
379	Arts and crafts	Creative Arts
520		Creative Arts
257	Empower Hour	Empower Hour
	Gymnastics	Gymnastics/Tumbling
	Gymnastics /	_
	Tumbling	Gymnastics/Tumbling
356	Martial arts	Martial Arts
54	No answer	NA
144	No answer	NA
	No answer	NA
	No answer	NA
274	No answer	NA
	No answer	NA
120	Water	Other
	Sports	Other
	Dance	Performing Arts
	Performing arts	Performing Arts
	mexican folk dance	Performing Arts
246	Preschool	Preschool (Tiny Tots)

457	Swimming	Recreation Swim
707	Ownning	recreation owim
466	Swimming	Recreation Swim
	Swim	Recreation Swim
535	swimming	Recreation Swim
157	Satellite programs	Satellite Programs
	satellite program	Satellite Programs
461	Satellite Programs	Satellite Programs
	Senior health and	Senior Health and
197	fitness	Fitness
236	soccer	Soccer
435	Soccer	Soccer
591	Tennis	Tennis
	Volleyball	Volleyball
592	Volleyball	Volleyball
105	Enrichment	Enrichment
216	Adult- Basketball	Basketball (Adult)
148	Creative arts	Creative Arts
312	Art classes	Creative Arts
	7 11 1 0 1 0 0 0 0 0	O Gally O 7 li to
49	Gymnastics	Gymnastics/Tumbling
	,	-,
313	health and fitness	Health and Fitness
408	health and fitness	Health and Fitness
E17	Fitnese	Health and Fitness
317	Fitness	i icaiui aiiu Filliess
20	No answer	NA
- 39	140 answer	1 1 1 1
102	No answer	NA
151	No answer	NA
281	No answer	NA
322	No answer	NA
- UZZ	anowor	1.4.3
406	No answer	NA
+50		
440	No answer	NA

480	No answer	NA
342	sports of all sorts	Other
152	Performing arts	Performing Arts
464	dance	Performing Arts
512	swimming	Recreation Swim
101	School break camps	School Break Camps
522	Camps	School Break Camps
27	Senior	Senior Health and Fitness
	Senior health	Senior Health and Fitness
	adaptive sports	Adaptive Sport
	adaptive sports	Adaptive Sport
	Basketball	Basketball
	basketball	Basketball
	Basketball	Basketball
	basquetball	Basketball
569	Basketball	Basketball
	Basketball	Basketball
	Basketball	Basketball
	Arts	Creative Arts
214	creative arts	Creative Arts
	Arts	Creative Arts
350	art	Creative Arts
369		Creative Arts
	Arte	Creative Arts
	Creative Arts	Creative Arts
558	cooking	Creative Arts
	Empower hour	Empower Hour
	empower hour	Empower Hour
	enrichment	Enrichment
	Enrichment	Enrichment
145	Golf	Golf
	Golf	Golf
	Gymnastics	Gymnastics/Tumbling
361	Gymnastics	Gymnastics/Tumbling
400	0	
	Gymnastics	Gymnastics/Tumbling
507	gymnastics	Gymnastics/Tumbling

536	Gymnastics	Gymnastics/Tumbling
	Aerobics	Health and Fitness
	Health	Health and Fitness
	Health	Health and Fitness
	Health and fitness	Health and Fitness
	health/fitness	Health and Fitness
427	nealth/illiless	rieditir and Fittless
563	Gym	Health and Fitness
	judo	Martial Arts
	Martial Arts	Martial Arts
	No answer	NA
	No answer	NA
	No answer	NA
04	No answer	NA
76	No answer	NA
269	No answer	NA
270	No answer	NA
	No answer	NA
335	No answer	NA
340	No answer	NA
374	No answer	NA
380	No answer	NA
412	No answer	NA
442	No answer	NA
494	No answer	NA
514	No answer	NA
524	No answer	NA
	No answer	NA
539	No answer	NA
	No answer	NA
589	No answer	NA
612	No answer	NA
627	No answer	NA
632	No answer	NA
	Dog training classes-	
	-not listed above	Other
	Baseball	Other
437	baseball	Other
448	Baseball	Other
	Football	Other
594	Open fields	Other

611	sports	Other	
258	performing arts	Performing Arts	
	music	Performing Arts	
		- · · · · · · · · · · · · · · · · · · ·	
370	Dance (6yr olds)	Performing Arts	
393	performing arts	Performing Arts	
	musica y dansa	Performing Arts	
399	Dance	Performing Arts	
439	Theatre	Performing Arts	
	Dancing	Performing Arts	
478	Music	Performing Arts	
538	Piano classes	Performing Arts	
		-	
	Performing arts	Performing Arts	
	dance	Performing Arts	
584	dance	Performing Arts	
	Creative and		
	Performing Arts	Performing Arts	
	Parkway POOL!!		
	OPEN IT TO FREE		
209	SWIM	Recreation Swim	
341	Lap Swim	Recreation Swim	
282	Satellite Programs	Satellite Programs	
	-	-	
254	school breaks camps	School Break Camps	
	camp	School Break Camps	
	school break		
476	program	School Break Camps	
	Senior health and	Senior Health and	
60	fitness	Fitness	
17	Soccer	Soccer	
62	Soccer	Soccer	
	Soccer	Soccer	
397	Soccer	Soccer	
	Soccer	Soccer	
	Soccer	Soccer	
	adult softball	Softball (Adult)	
		, ,	
163	Tennis	Tennis	
	tennis classes	Tennis	
	Tennis	Tennis	
234	volleyball	Volleyball	
459	Volleyball	Volleyball	
597	volleyball	Volleyball Water Exercise	

63	Water safety	Water safety	
	Life guard training	Water Safety	
	water safety	Water safety	
147	Creative arts	Creative Arts	
460	art	Creative Arts	
136	No answer	NA	
368	No answer	NA	
620	hiking	Other	
53	Biking	Satellite Programs	
210	tennis	Tennis	
421	Vollyball	Volleyball	
314	Adaptive Sport	Adaptive Sport	
181	art classes	Creative Arts	
392	art	Creative Arts	
491	Creative arts	Creative Arts	
424	Golf	Golf	
154	Health and Fitness	Health and Fitness	
628	health and fitness	Health and Fitness	
201	No answer	NA	
376	No answer	NA	
396	No answer	NA	
416	SPorts	Other	
196	Adult Salsa Classes	Performing Arts	
499	Preschool	Preschool (Tiny Tots)	
364	swim	Recreation Swim	
255	Soccer	Soccer	

	Г	1	
271	Soccer youth	Soccer (Youth)	
621	water safety	Water safety	
455	Art for Youth	Art for Youth	
337	creative arts	Creative Arts	
616	Creative Arts	Creative Arts	
75	Enrichment	Enrichment	
171	fitness	Health and Fitness	
344	Learn to Swim	Learn to Swim	
481	Learn to Swim	Learn to Swim	
25	No answer	NA	
31	No answer	NA	
34	No answer	NA	
35	No answer	NA	
36	No answer	NA	
37	No answer	NA	
40	No answer	NA	
67	No answer	NA	
68	No answer	NA	
69	No answer	NA	
70	No answer	NA	
71	No answer	NA	
72	No answer	NA	
73	No answer	NA	
77	No answer	NA	
123	No answer	NA	

		I
165	No answer	NA
170	No answer	NA
252	No answer	NA
292	No answer	NA
346	No answer	NA
300	Dance	Performing Arts
482	Dance	Performing Arts
624	performing arts	Performing Arts
66	Swim	Recreation Swim
471	school break camps	School Break Camps Senior Health and
39	Senior enrichment	Fitness
	Theraupetic recreation classes	Therapeutic recreation
	Basketball	Basketball
242	Basketball	Basketball
15	Art	Creative Arts
334	Cooking Class	Creative Arts
357	Creative Arts (Artes creativas)	Creative Arts
602	,	Creative Arts
	Empower hour	Empower Hour
	Enrichment	Enrichment
	Golf	Golf
	golf	Golf
	Golf	Golf
	Gymnastics	Gymnastics/Tumbling
224	Martial arts	Martial Arts
10	No answer	NA
11	No answer	NA
	No answer	NA
104	No answer	NA

107	No answer	NA	
	No answer	NA	
	No answer	NA	
	No answer	NA	
	No answer	NA	
	Baseball	Other	
220	Football	Other	
284	baseball	Other	
301	baseball	Other	
613	aquatics	Other	
	Performing arts,		
18	dance, music	Performing Arts	
	Dance	Performing Arts	
	Dance	Performing Arts	
	acting	Performing Arts	
	preschool	Preschool (Tiny Tots)	
	1.		
	preschool	Preschool (Tiny Tots) Recreation Swim	
	Swimming		
217	Rec swim	Recreation Swim	
		D	
298	swim	Recreation Swim	
	Swimming	Recreation Swim	
497	Swimming	Recreation Swim	
	Swimming	Recreation Swim	
	swimming	Recreation Swim	
548	Mountain Bike	Satellite Programs	
	School Break Camps	School Break Camps	
	Summer Camp	School Break Camps	
	Softball	Softball	
96	Yennis	Tennis	
410	tennis	Tennis	
574	Tennis	Tennis	
	Therapeutic		
137	-	Therapeutic recreation	
184	volleyball	Volleyball	
	volleyball	Volleyball	
	Volleyball	Volleyball	
	No answer	NA	
200		Martial Arts	
	Martial Arts	Martial Arts NA	
241		Martial Arts NA NA	

238	Adult lap swimming	Recreation Swim	
	Volleyball adult	Volleyball (Adult)	
272	art for youth	Art for Youth	
	Youth Baseball	Baseball	
167	Art	Creative Arts	
	enrichment	Enrichment	
	clases de natacion	Learn to Swim	
450	No answer	NA	
	Interesting youth		
	softball isn't listed?	Other	
532	swim	Recreation Swim	
	art for youth	Art for Youth	
188	Health	Health and Fitness	
30	No answer	NA	
235	No answer	NA	
	little league	Other	
	swimming	Recreation Swim	
 	Ownining	rtooroation owiiii	
378	No answer	NA	
	No answer	NA	
	No answer	NA	
	Open Gym Play	Other	
	Adult Basketball	0 31101	
166	league	Basketball (Adult)	
634	arts	Creative Arts	
	golf	Golf	
	Cycling	Health and Fitness	
	Fitness	Health and Fitness	
	Tae Kwon do	Martial Arts	
	martial arts	Martial Arts	
100	martial arts	Iviai dal Al G	
200	No answer	NA	
	No answer	NA	
	No answer	NA	
	pre school	Preschool (Tiny Tots)	
554	hie sellon	FIESCHOOL (THIS TOLS)	
205	Swim	Recreation Swim	
		Recreation Swim	
004	Swimming	Necreation Swiff	
140	Cohool brook same	School Prock Cores	
	School break camps	School Break Camps	
280	soccer	Soccer	
		A . 6 . 36 . 11	
<u> 48</u>	Art for youth	Art for Youth	

	T		
111	Basketball	Basketball	
143	Youth basketball	Basketball (Youth)	
118	Enrichment	Enrichment	
<u> </u>	Lincinicit	Linionnent	
327	health and fitness	Health and Fitness	
204	Health	Health and Fitness	
304	пеаш	nealth and Fitness	
	Learn to Swim		
530	Classes	Learn to Swim	
440			
110	No answer	NA	
112	No answer	NA	
219	No answer	NA	
418	No answer	NA	
410	140 dilowei	TV	
603	No answer	NA	
2/17	Parents night out	Other	
34/	n arents mynt out	Jaio	
578	health and fitness	Health and Fitness	
93	No answer	NA	
600	No answer	NA	
400	Need of Special	Oil	
	needs classes	Other	
	Baseball Swim	Other Recreation Swim	
	swimming	Recreation Swim	
207			
305	Creative Arts	Creative Arts	
	health and fitness	Health and Fitness	
	No answer	NA	
	No answer	NA	
L 65	No answer	NA	

133	No answer	NA
316	No answer	NA
8	Performing arts	Performing Arts
308	Rec.swim	Recreation Swim
559	Sailing	Satellite Programs
		Senior Health and
237	Senior Health	Fitness
28	No answer	NA
332	Preschool	Preschool (Tiny Tots)
260	Water Polo	Recreation Swim

Question 17: When choosing to participate in a sport, program or class, what THREE criteria would you identify as being most important to your household?

answered question 2621 skipped question 334

Answer Options	Response Percent	Response Count
Affordable/ Value	24%	619
Convenient Location	22%	579
Quality of Instructors	12%	318
Quality of Program	10%	254
Health & Fitness	8%	216
Quality of Facility	8%	215
Need for Physical Exercise	6%	159
Family/Friends Participate	5%	139
Socialization	4%	93
Other (please specify)	1%	29

Other responses	Number
socialization is very important to me, but because I can only speak English and other participants prefer to speak Spanish, it is often a very lonely experience. I was once told by a classmate that if I cannot speak Spanish, I should not be living here. I retired here after a career in the Navy.	
inot be living here. Tredied here after a career in the Navy.	12
Fun	3
Rewarding	4
Pertinent, not everything has to be for the under 17 or 70 crowd	8
need more parks and recreation centers	9
need to feel like it is welcoming to all people including english speakers	10
I don't want city sports programs. Just rent and maintain the fields for residents and let us pay for better programs.	21
The need/want to play the sport	24
access to pools for high school sports since schools do not	
have pools	28
Zumba	32
open gym	34

Question 18: For Teens Ages 13-17, What do you typically do from 3pm-7pm during the weekdays?

What activities would you be interested in?

What is your primary method of transportation between 3pm-7pm during the answered question

skipped question

216 924

What do you typically do from 3pm-7pm during the weekdays?	Categories	Percent
Dance	2	0.84%
Music	2	0.84%
Work	9	3.77%
After School Activities	21	8.79%
At home	28	11.72%
Other	29	12.13%
Homework	72	30.13%
Sports/Fitness	76	31.80%
TOTAL	239	

What activities would you be interested		
in?	Categories	Percent
Enrichment classes	8	4.819%
Music	9	5.422%
Dance	12	7.229%
Fitness	12	7.229%
Art	14	8.434%
Other	20	12.048%
Swimming/Water Sports	26	15.663%
Sports	65	39.157%
TOTAL	166	

What is your primary method of transportation between 3pm-7pm during the weekdays?	Categories	Percent
Car	142	79.33%
Bicycle	1	0.56%
Bus	8	4.47%
Multiple	17	9.50%
Walking	11	6.15%
TOTAL WITHOUT NO RESPONSE	179	

Number	What do you typically do from 3pm-7pm during the weekdays?	Categories
	Homework	Homework
132	sports practice	Sports/Fitness
29		No Response
	go to aunts	At home
	Homework	Homework
5	Nothing	No Response
6	Homework, leadership	After School Activities
16		No Response
	Work	Work
84	homework	Homework
87		No Response
175		No Response
2	At home	At home
	Nothing.	Other
8	Homework	Homework
9	Homework, walk, games	Other
10	Homework, study, stay home	At home
12	Sports	Sports/Fitness
15	Club activities	After School Activities
17		No Response
19		No Response
22	Guitar class, homework, see tv	After School Activities
26	Nothing	No Response
27		No Response
28		No Response
30	Homework	Homework
32	Basketball practice	Sports/Fitness
	Youth activity	After School Activities
34	Youth activities	After School Activities
36		No Response
37	exercise, swiming	Sports/Fitness
38	-	No Response
42		
44	none right now	No Response
45	Health Fitness	Sports/Fitness
50	Library	Other
	Homework, eat, play	Homework
	YMCA, Swimming,	Other
	Activities	After School Activities
55	home work and hose shores	Homework
56	homework and watch tv	Homework
66	Homework and robotics	Homework
	Homework	Homework
76	15 years old	Other
	movies	Other
	play basketball	Sports/Fitness
	Dance boxing practices	Sports/Fitness
	V 1	

83	Drive my kids to other pools outside of our	Adult
	swim practice	Sports/Fitness
	work	Work
	Work	Work
101		No Response
	Albion Soccer	Sports/Fitness
106	Athletics. Aquatic sports. Fitness	Sports/Fitness
	go to library	Other
112	Listen music	Other
116	homework or watch tv	Homework
	Travel home from school/work. Ride bikes/	
	taekwondo, soccer,	Sports/Fitness
	Homework, jiujitsu	Sports/Fitness
	sports for exceptional athletes	Sports/Fitness
	Homework then try to find activities	Homework
	Homework, watch TV	Other
	rest, snack, tv, dinner, shower, bed	At home
	Homework, swimming	Sports/Fitness
	Lunch, soccer practice	Sports/Fitness
	Stay at home and play 1hr on computer	At home
	Basketball	Sports/Fitness
	Soccer Practice	Sports/Fitness
	Gym	Sports/Fitness
	rest	Other
	Basketball	Sports/Fitness
	school/home work	Homework
	Club sports swimming baseball	Sports/Fitness
	work	Work
	Homework	Homework
	homework/play basketball	Homework
	Practice sports or music	Sports/Fitness
	Nothing	No Response
	Homework and practice Soccer	Homework
	work then soccer or park with son	Adult
190		
	reading, homework, walking	Homework
	Soccer & football practice	Sports/Fitness
	Work	Work
	playing at home	At home
	homework, dinner, exercise	Sports/Fitness
205	- , ,	No Response
	homework / relax	Homework
	sleep	Other
	park	Other
213	•	No Response
	dance	Dance
	Homework practice basketball	Homework
	School	Other
	After school programs and soccer practice	Sports/Fitness
	Do homework and be with family	Homework
	Homework	Homework
<u> </u>	TOTALOTTO	. 10.110410110

61	Llamawark 9 abaraa	Homework
	Homework & chores	
	Go home	At home
	Homework, dinner	Homework
	homework, walk the dog	Sports/Fitness
	Drive my boys to soccer & dinner.	Adult
	after school activities	After School Activities
	Casi nada	At home
	Work or go running	Sports/Fitness
	extracurricular activites	After School Activities
	Homework, basketball, video games	Homework
	Nothing	No Response
	coach soccer	Sports/Fitness
102	Gymnastics, Music, Sports	Sports/Fitness
	NA	No Response
	practice sports	Sports/Fitness
	water polo	Sports/Fitness
	ymca 6 to 6 program	Other
	Homework and soccer	Homework
	Cross Country practice	Sports/Fitness
	homework	Homework
	study	Homework
	Sports Practices, gym, crossfit	Sports/Fitness
	homework	Homework
	high school sports, volunteer tutoring, eat ju	
	School-based sports, homework	Sports/Fitness
	watch tv	Other
	homework and chores	Homework
	N/A	No Response
	n/a	No Response
	N/A	No Response
138		No Response
142		No Response
	N/A	No Response
157		No Response
186		No Response
	NA Na antico	No Response
	No aplica	No Response Homework
	Studies, dinner and walking	
	Sports	Sports/Fitness
	Homework robotic team at school sports	Homework Sports/Fitness
	Homework, robotic team at school, sports	Sports/Fitness
	homework and sports dance after school	Sports/Fitness Dance
	Himework	Homework
	Sports	Sports/Fitness
	video games, YouTube videos, TV	Other
	Basketball, Flag Football practice, Robotics	
	Sports, homework	Sports/Fitness
	homework and eat	Homework
	Softball or soccer practice	Sports/Fitness
	·	•
	practice	Sports/Fitness

113	study	Homework
	Homework	Homework
	sports	Sports/Fitness
	Watch tv	Other
	Homework	Homework
	Play soccer	Sports/Fitness
	Chores,homework	Homework
	Boy Scouts, sports	After School Activities
	skate, surf, workout	Sports/Fitness
	Soccer practice, homework	Homework
	Homework, watch tv, after school activities	
	After school activities	After School Activities
	Homework	Homework
	read and run m-w-f	Sports/Fitness
95		No Response
	Stay home and do homework	Homework
	Kids homeworks and after school programs	
	Therapy or park	Other
	Homework and dinner	Homework
60	homework, soccer practice	Sports/Fitness
181	Volleyball at High School	Sports/Fitness
	this survey just got too long	No Response
	Sleep	At home
	Work, library	Work
	Activities, dance	After School Activities
	Work, take kids to park, church	Adult
	Soccer practice and homework	Sports/Fitness
108	Homework/ eat dinner	At home
47		No Response
59	homework	Homework
63	Participate in extra curricular sports-Footba	Sports/Fitness
68	homework and with friends	Homework
100	go home	At home
187	homework and gymnastics	Homework
	Homework and Social Media	Homework
69	homework/sports practice	Sports/Fitness
24	After school club and homework	Homework
54	homework. bball practice, tennis practive	Sports/Fitness
72	extracurricular school activities	After School Activities
133	Homework, BB practice, video games, slee	Homework
167	homework	Homework
179	Go home	At home
70	homework	Homework
43	Water polo practice	Sports/Fitness
1		No Response
	After school programs and soccer practice	
	Homework, leadership	Homework
	Homework, walk, games	Homework
	Homework, walk, games	Sports/Fitness
	Homework, study, stay home	Homework
10		

11	Homework, study	Homework
13		No Response
	Sleep	At home
	Stay home	At home
	Soccer	Sports/Fitness
	Guitar class, homework, see tv	Homework
22		
	After school club and homework	After School Activities
	After school program	After School Activities
	Basketball	Sports/Fitness
	Homework and dinner	At home
42		
46	Do homework and be with family	At home
	Doing exercise, playing outside	Sports/Fitness
50		·
51	Homework, eat, play	Other
52	, ,,	
54	homework. bball practice, tennis practive	Homework
	home work and hose shores	At home
55		
56	homework and watch tv	Other
58	high school sports, volunteer tutoring, eat ju	Other
58		
60	homework, soccer practice	Homework
61	Homework & chores	At home
62	N/A	No Response
63		
66	Homework and robotics	After School Activities
68	homework and with friends	Other
68		
69	homework/sports practice	Homework
71	Chores,homework	At home
	Work, take kids to park, church	Adult
	Homework, robotic team at school, sports	After School Activities
80	Homework, robotic team at school, sports	Homework
81		
81		
	Homework practice basketball	Sports/Fitness
84		
84		
	homework and sports	Homework
	after school program	After School Activities
	work	Work
	violin	Music
	School-based sports, homework	Homework
94		No Response
	Homework and sports	Sports/Fitness
	Studies, dinner and walking	At home
	Studies, dinner and walking	Sports/Fitness
99		
103		

105	h amanuada and ant	A + h a a
	homework and eat	At home
105	Daalaakali Elan Earkhall anastiaa Dahatia	After Colored Assisting
	Basketball, Flag Football practice, Robotics	
	Homework/ eat dinner	Homework
	Homework, watch tv, after school activities	
	Homework, watch tv, after school activities	
	homework or watch tv	Other
118		
118	11	
	Homework, jiujitsu	Homework
	homework, walk the dog	Homework
128		A 1 1:
	mis ninios son mas chicos	Adult
	Homework, dinner	At home
	Homework, BB practice, video games, slee	
	Homework, BB practice, video games, slee	·
	Homework, watch TV	Homework
	Homework, swimming	Homework
	Soccer practice, homework	Sports/Fitness
	Lunch, soccer practice	Other
149		No Response
	Sports, homework	Homework
	Sports, homework	Homework
	Sports, homework	Sports/Fitness
	Martial arts	Sports/Fitness
	Kids homeworks and after school programs	Homework
156		
	Soccer practice and homework	Homework
	Homework, basketball, video games	Other
	Homework, basketball, video games	Sports/Fitness
	Gymnastics, Music, Sports	Music
	My kids play Volleyball	Sports/Fitness
165		No Response
	Homework and Social Media	Other
169		
171		
171		0 . /5:
	homework/play basketball	Sports/Fitness
	Practice sports or music	Other
177		
177		
177	read and mus we f	Other
	read and run m-w-f	Other
183	Mode or an anamina	NA/ and a
	Work or go running	Work
	Homework and practice Soccer	Sports/Fitness
	homework and gymnastics	Sports/Fitness
	reading, homework, walking	Sports/Fitness
191	D. O. da	0 1-/5"
	Boy Scouts, sports	Sports/Fitness
L 196	Homework and soccer	Sports/Fitness

196		
197	sports	Sports/Fitness
197	sports	Sports/Fitness
199	home	At home
201	study	Homework
203	watch tv	At home
204	homework, dinner, exercise	At home
204	homework, dinner, exercise	Homework
206	work	Work
207		No Response
208	homework and chores	At home
208		No Response
209	homework / relax	At home
211	go to pool	Sports/Fitness
212		No Response

Number	What activities would you be interested in?	Categories
	Basketball, soccer	Sports
	basketball, volleyball	Sports
29		
	swimming, arts and crafts	Art
	Chess	Other
	Swimming	Swimming/Water Sports
	Sports	Sports
16		
	Martial Arts	Sports
	tennis, music, arts	Sports
87		
	basketball for age groups 13-17	Sports
2		No response
7		
8		No response
	Sports	Sports
10	Dance, music	Dance
	Volleyball	Sports
15		No response
17		
19		
22	Code, technology, piano	Music
26	Archery, dodgeball	Sports
27	-	-
28		
30	Fitness classes	Fitness
32	Hip hop dancing	Dance
33		
34		
36		
37		No response
38		
42	High school sports/ BoyScouts	Sports
44	play tabletennis	Sports
45	Table Tennis	Sports
50	Swim, water safety, golf, tennis	Swimming/Water Sports
51	, ,	No response
52	Sports, Farmers Market	Sports
	Sports	Sports
	dance, therauphetic for kids with d	
56	-	No response
66		No response
73		No response
	Football	Sports
	sports	Sports
78		
81		Music

83	Aquatics	Swimming/Water Sports
	sewing classes	Enrichment classes
89		Limerinent diasses
	Kids day	Other
101		0 11.01
	Albion Soccer nearby	Sports
	More Gyms. More programs at the	
110		Art
	Track and firld	Sports
	swim lessons	Swimming/Water Sports
	Swimming, gymnastics, dance	Swimming/Water Sports
119		5
120		No response
	Dance classes	Dance
	painting cartoon drawing	Art
135	Swimming	Swimming/Water Sports
	dance classes	Dance
	Debate or pablic speaking, stem pr	
140	Senior activities	Other
	Judo	Sports
145		No response
146		
	Baseball	Sports
	sports	Sports
166		No response
168		
	Water polo 101	Swimming/Water Sports
	tumbling swimming crafts	Sports
	Dance	Dance
176		
177	Volleyball, music, art, Pilates	Sports
182	Softball, basketball	Sports
	Zumba	Fitness
188	sports for 4-5yrs old	Sports
	Basketball	Sports
191	tennis, swimming	Sports
192	Gymnastics	Sports
	Not sure	No response
202		•
204	all	Other
205	swim	Swimming/Water Sports
209	none at this time	No response
210	sleeping	Other
	swim, playgrounds	Swimming/Water Sports
213		
215		No response
82	Swimming	Swimming/Water Sports
124	Basketball and gymnastics bit befo	Sports
4		No response
46	Sports like soccer	Sports
	crossfit	Fitness
	-	

193 robotics	
130 Youth sports 128 swimming, acting Other 1 Soccer, baseball, movies in the pa Sports 152 cooking classes Enrichment classes 131 Basket ball Sports 184 Running or soccer for my little boy Sports 150 open to new ideas No response 160 No response 20 Working No response 114 creative arts Art 162 Music programs Music 41 216 180 access to more pools closer to hor Swimming/Water Sport 195 outdoor sports Sports 196 Volleyball and modeling Sports No response	
128 swimming, acting 1 Soccer, baseball, movies in the pa Sports 152 cooking classes 131 Basket ball Sports 184 Running or soccer for my little boy Sports 150 open to new ideas No response 160 No response 20 Working No response 114 creative arts Art 162 Music programs Music 41 216 180 access to more pools closer to hor Swimming/Water Sport 195 outdoor sports Sports 196 Volleyball and modeling Sports No response	
1 Soccer, baseball, movies in the pa Sports 152 cooking classes Enrichment classes 131 Basket ball Sports 184 Running or soccer for my little boy Sports 150 open to new ideas No response 160 No response 20 Working No response 114 creative arts Art 162 Music programs Music 41 216 180 access to more pools closer to hor Swimming/Water Sport 195 outdoor sports Sports 196 Volleyball and modeling Sports 117 No response	
152 cooking classes Enrichment classes 131 Basket ball Sports 184 Running or soccer for my little boy Sports 150 open to new ideas No response 160 No response 20 Working No response 114 creative arts Art 162 Music programs Music 41 216 180 access to more pools closer to hor Swimming/Water Sport 195 outdoor sports Sports 196 Volleyball and modeling Sports 117 No response	
131 Basket ball Sports 184 Running or soccer for my little boy Sports 150 open to new ideas No response 160 No response 20 Working No response 114 creative arts Art 162 Music programs Music 41 216 180 access to more pools closer to hor Swimming/Water Sport 195 outdoor sports Sports 196 Volleyball and modeling Sports 117 No response	
184 Running or soccer for my little boy Sports 150 open to new ideas No response 160 No response 20 Working No response 114 creative arts Art 162 Music programs Music 41 216 180 access to more pools closer to hor Swimming/Water Sport 195 outdoor sports Sports 196 Volleyball and modeling Sports 117 No response	
150 open to new ideas No response 160 No response 20 Working No response 114 creative arts Art 162 Music programs Music 41 216 180 access to more pools closer to hor Swimming/Water Sport 195 outdoor sports Sports 196 Volleyball and modeling Sports 117 No response	
160 No response 20 Working No response 114 creative arts Art 162 Music programs Music 41 216 180 access to more pools closer to hor Swimming/Water Sport 195 outdoor sports Sports 196 Volleyball and modeling Sports 117 No response	
20 Working No response 114 creative arts Art 162 Music programs Music 41 216 180 access to more pools closer to hor Swimming/Water Sport 195 outdoor sports Sports 196 Volleyball and modeling Sports 117 No response	
114 creative arts Art 162 Music programs Music 41 216 180 access to more pools closer to hor Swimming/Water Spor 195 outdoor sports Sports 196 Volleyball and modeling Sports 117 No response	
162 Music programs Music 41 216 180 access to more pools closer to hor Swimming/Water Spor 195 outdoor sports Sports 196 Volleyball and modeling Sports 117 No response	
41 216 180 access to more pools closer to hor Swimming/Water Sport 195 outdoor sports Sports 196 Volleyball and modeling Sports 117 No response	
216 180 access to more pools closer to hor Swimming/Water Spor 195 outdoor sports Sports 196 Volleyball and modeling Sports 117 No response	
180 access to more pools closer to hor Swimming/Water Sport 195 outdoor sports Sports 196 Volleyball and modeling Sports 117 No response	
195 outdoor sportsSports196 Volleyball and modelingSports117No response	5
196 Volleyball and modeling Sports 117 No response	_
No response	
ı ızındance iDance	
200	
173 Hiking Fitness	
214 gaming Other	
58 futsal, a good rec swim Sports	
92 Golf Sports	
123 basquetball Sports	
208 art, fitness Fitness	
65 N/A No response	
79 n/a No response	
102 N/A No response	
138 N/A No response	
142 N/A No response	
143 N/A No response	
157 n/a No response	
186 n/a No response	
57 NA No response	
148 No aplica No response	
98 Swimming or something a family w Swimming/Water Spor	3
94 competitive soccer, swimming Sports	
97 Spanish classes, enrichment class Enrichment classes	
80 Homework Other	
85 volleyball Sports	
93 cooking Enrichment classes	
126 No response	
154 Sports Sports	
99 foosball, guitar lessons Music	
107 Science, Computers, Robotics, an Enrichment classes	
153 Swimming / water polo, volleyball Swimming/Water Spor	3
105 physical sports gymnastics dance Sports	
109	
111 martial arts, mixed martial arts Fitness	

113	basketball	Sports
	Lacrosse	Sports
	soccer, language, art	Sports
	Art	Art
	Volleyball, lacrosse, basketball	Sports
	Play soccer	Sports
71	l lay 30ccci	No response
194	art	Art
	skate park, workout room	Fitness
139	skate park, workout room	1 111633
115		
	Exercise, workout, zumba, anythin	Fitness
	Some sort of physical activity	Fitness
	dance	
95		Dance
	Tennis, music	Charta
		Sports
	golf, team or individual competition	
	Art classes	Art
	Music	Music
	indoor soccer, volleyball, gymnasti	
	Swimming	Swimming/Water Sports
	this survey just got too long	No response
189		
74	_	
	Dance	Dance
	Soccer	Sports
	Volleyball for younger kids	Sports
	Cooking classes	Enrichment classes
47		
	swimming	Swimming/Water Sports
	Basketball, LaCrosse, Football, We	
	arts, computer games	Enrichment classes
	not sure	No response
187		Art
	Swiming and other sports and active	
	organized afterschool clubs: pick t	
24		No response
	bball	Sports
	sports events	Sports
	Basketball	Sports
	sports	Sports
	Tutoring	Other
	golf	Sports
	Swim and dive	Swimming/Water Sports
1	Soccer, baseball, movies in the pa	
4		No response
6		No response
9		No response
9		No response
10		No response
10	Dance, music	Music

11	Gymnastics	Sports
	Camps	Other
14		
18		
21		
22		No response
	Code, technology, piano	Other
24	3,,,,	No response
25	Car	No response
35		No response
40		No response
42	High school sports/ BoyScouts	Other
46	·	No response
49		No response
50	Swim, water safety, golf, tennis	Sports
51	, , , , , , , , , , , , , , , , , , ,	No response
52	Sports, Farmers Market	Other
54		No response
55		No response
55	dance, therauphetic for kids with d	
56		No response
58		No response
58	futsal, a good rec swim	Swimming/Water Sports
60		No response
61		No response
62		·
63	Basketball, LaCrosse, Football, We	Sports
66		No response
68		No response
68	arts, computer games	Art
69		No response
71		No response
75		
80		No response
80		No response
	Music baseball basketball pre scho	
	Music baseball basketball pre scho	Other
82		No response
	tennis, music, arts	Music
	tennis, music, arts	Art
85		No response
	dance	Dance
	weekend	No response
91		
92		No response
94	competitive soccer, swimming	Swimming/Water Sports
97		No response
98		No response
98		No response
	foosball, guitar lessons	Other
<u> </u>	Tennis, music	Music

105		No response
	physical sports gymnastics dance	Dance
107	priyelear operto gyrimaetico darioc	No response
108		No response
115		140 100001100
115		
116		No response
	Swimming, gymnastics, dance	Sports
	Swimming, gymnastics, dance	Dance
120	Swimming, gymnastics, dance	No response
128		No response
	swimming, acting	Swimming/Water Sports
129	Swimming, acting	Swimming/Water Sports
130		No response
133		No response
133		No response
135		No response
137		No response
137		No response
140		No recononce
149		No response
153		No recognos
		No response
153		
153		
155		No vooronos
156		No response
	golf, team or individual competition	
159		No response
160		No response
160		No response
162		No response
163		0
	swimming	Swimming/Water Sports
169		No response
	Swiming and other sports and active	·
	tumbling swimming crafts	Swimming/Water Sports
	tumbling swimming crafts	Art
176		Navanana
177		No response
	Volleyball, music, art, Pilates	Music
	Volleyball, music, art, Pilates	Art
	Volleyball, music, art, Pilates	Fitness
178		No response
	swimming, arts and crafts	Swimming/Water Sports
184		No response
185		No response
187		No response
191		No response
	tennis, swimming	Swimming/Water Sports
194		No response
196		No response

196	Volleyball and modeling	Other
197	soccer, language, art	Enrichment classes
197	soccer, language, art	Art
199	soccer	Sports
201		
203		
204		No response
204		No response
206		
207	Heritage	No response
208		No response
208	art, fitness	Art
209		No response
211		No response
212	swim, playgrounds	Other

Number	What is your primary method of transportation between 3pm-7pm during the weekdays?	Categories
31		No response
132	adult drop off / pick up	Car
29	Auto	Car
183	auto	Car
122	Bike	Bicycle
5	Bus	Bus
6	Bus	Bus
16	Bus	Bus
67	Bus	Bus
84	bus	Bus
87	bus	Bus
175	bus, walking	Multiple
2	Car	Car
7	Car	Car
8	Car	Car
9	Car	Car
10	Car	Car
12	Car	Car
15	Car	Car
17	Car	Car
19	Car	Car
22	Car	Car
26	Car	Car
27	Car	Car
28	Car	Car
30	Car	Car
32	Car	Car
33	Car	Car
34	Car	Car
36	Car	Car
37	car	Car
	Car	Car
77		Car
	car	Car
81	Car	Car
		-

02		Cor
	car	Car
101		Car
104		Car
106		Car
110		Car
	Car	Car
116		Car
118		Car
119		Car
	Car	Car
	Car	Car
134		Car
135		Car
136		Car
	Car	Car
	CAr	Car
	Car	Car
145		Car
146		Car
	Car	Car
164		Car
166		Car
168		Car
170		Car
171		Car
	Car	Car
176		Car
	Car	Car
	Car	Car
	Car	Car
188		Car
	Car	Car
191		Car
	Car	Car
	Car	Car
202		Car
204		Car
205		Car
209		Car
210		Car
212		Car
213		Car
215		Car
	Car	Car
	Car	Car
	Car or bus	Multiple
46	Car or bus	Multiple
	car or walk	Multiple

61	Car or walking	Multiple
	Car pool	Multiple
	Car, bike and walk	Multiple
	car, walk	Multiple
	Car.	Car
	carr,buss,skateboard,bike	Multiple
	Carro	Car
184		Car
	drive	Car
	Drive	Car
	Driving	Car
	driving	Car
	Driving	Car
	family	Car
	family	Car
180	family car	Car
	family transportation	Car
195	Family vehicle	Car
117	Friends or family	Car
	mom	Car
	mom	Car
	Mom or dad	Car
	mom taxi	Car
	mom, friends, walk	Multiple
38	Mom's car	Car
	mom's car	Car
	mom's car	Car
	N/A	No response
157		No response
186		No response
	NA NA	No response
	No aplica	No response
	Our SUV	Car
	own car	Car
	Own car	Car
	Parent	Car
	parent drop off / pick up	Car
	Parent or Grandparent vehicle	Car
	Parent who never stops driving between	
	parents	Car
	parents	Car
111	•	Car
	paronio	Jui

112	parents	Car	
	Parents	Car	
	Parents car		
		Car Car	
	parents drive		
	parents pick me up or the bus Parents, or sister	Multiple	
	Personal car	Car	
		Car	
	Personal car	Car	
	Pick up POV	Car	
		Car	
	Private Auto	Car	
103	Private auto by parents	Car	
	private automobile	Car	
	Private car	Car	
	Private car	Car	
	riding bike, walking	Multiple	
	School Bus	Bus	
	this survey just got too long	No response	
	Tries to catch bus	Bus	
	Trolley, car	Multiple	
	Van	Car	
	Vehicle	Car	
	Vehicle	Car	
108	Veterans park	No response	
	Walk	Walking	
187	walk or parent	Multiple	
	Walk or parent vehicle	Multiple	
	walk/bike	Multiple	
	Walking	Walking	
	walking	Walking	
	Ŭ	Walking	
	walking	Walking	
	walking	Walking	
	Walking	Walking	
	walking or bike	Multiple	
	Water polo	No response	
1			
4			
6			
9			
9			
10			
10			

11	
13	
14	
18	
21	
22	
22	
24	
24 25	
35	
40	
42	
46	
49	
50 51	
52	
52 54	
55	
55 56	
50	
58	
58	
60	
61	
62	
63	
66	
68	
68	
69	
71	
75	
80	
80	
81	
81	
82	
84	
84	
85	
88	
90	
91	
92	
94	
97	
98	
98	
99	
103	

105	
105	
105 107	
108	
115	
115	
116	
118	
118	
120	
128	
128	
129	
130	
133	
133	
135	
137	
139	
140	
149	
153	
153	
153	
155	
156	
156	
159	
160	
160	
162	
163	
165	
169	
169	
171	
171	
176	
177	
177	
177	
177	
178	
183	
184	
185	
187	
191	
191	
194	
196	

196	
197	
197	
199	
201	
203	
204	
204	
206	
207	
208	
208	
209	
211	
212	

Question 19: What park would you like to see the Empower Hour program hold activities? What types of activities would you like to see offered through the Empower Hour program?

answered question 303 skipped question 837

What park would you like to see the Empower Hour program hold			
Categories	Response Count	Response Percent	
Other	65	24%	
Heritage	29	11%	
Veterans	23	8%	
Parkway	17	6%	
salt creek	16	6%	
Hilltop	15	5%	
Montevalle	15	5%	
Loma Verde	10	4%	
Rohr Park	10	4%	
Mt. San Miguel Park	9	3%	
Otay Park	9	3%	
Greg Rogers Park	8	3%	
Horizon Park	7	3%	
Cottonwood	7	3%	
All	5	2%	
Memorial Bowl	5	2%	
Friendship Park	4	1%	
Eucalyptus	4	1%	
Marina Park	4	1%	
Santa Venecia	4	1%	
Tiffany Park	4	1%	
Valle Lindo Park	4	1%	
TOTAL	274		

What types of activities would you like to see offered through the Empower			
Catagorias	Response	Response	
Categories	Count	Percent	
Sports/Fitness	128	49%	
Art/crafts	51	20%	
Other	26	10%	
Skill-building	19	7%	
Dance	16	6%	
Homework help	12	5%	
Any/all	8	3%	
TOTAL	260		

Number	What park would you like to see the Empower	Categories	Number
1	Hour program hold activities? Not sure.	No Response	1
_	Montevalle or Salt Creek	salt creek	2
	Montevalle or Salt Creek	Montevalle	
2	Workevalle of Call Greek	Workevalle	2 2 3
	Heritage	Heritage	3
	Heritage	Heritage	4
	Heritage	Heritage	5
	Otay	Otay Park	6
	J Street Park	Other	7
8	Eucalyptus	Eucalyptus	8
	Veterans	Veterans	9
10	Marina Park	Marina Park	10
12	Eastlake High School	Other	12
	J Street Park	Other	13
14	Montgomery Park	Other	14
15	Park Mt. San Miguel	Mt. San Miguel Park	15
16	-		16
16	Sunset	Other	16
17	None	No Response	17
	Municipal Park	Other	18
19	Bay Terrace Community Park	Other	19
20			20
	Memorial Park	Memorial Bowl	20 21
	Hilltop	Hilltop	21
	Eastlake park	Other	22
22			22
	Lauderbach Park	Other	23
	Otay	Otay Park	24
	Not sure	No Response	25
	Loma Verde	Loma Verde	26
	Horizon Park	Horizon Park	27
	Heritage	Heritage	28
	Veterans	Veterans	29
	Orange	Other	30
	C.V. park	Other	31
	Mackenzie Creek	Other	32
32	Diagonam Pauls	Othor	32
	Discovery Park	Other	33
	Montevalle Montevalle	Montevalle Montevalle	34
			35
36	Heritage	Heritage	36
		Canta Vanasia	36
37	Santa Venecia	Santa Venecia	37 38
		Horitage	
38	Heritage	Heritage	38 39
	Horitago	Horitago	
39 39	Heritage	Heritage	39
40			39 40

40	Tiffany Park	Tiffany Park	40
	Improve and maintain cleanliness	No Response	41
42	•	· ·	42
42	McKenzie Creek	Marina Park	42
43	Montevalle	Montevalle	43
44	Sunset	Other	44
45	Valle Lindo Park	Valle Lindo Park	45
46	NA	No Response	46
47	Loma verde recreation center	Loma Verde	47
48	Veterans park	Veterans	48
	NA	No Response	49
50			50
	Lower Econ neighborhoods	Other	50
51	Horizon's park next to Hedenkamp elementary	Horizon Park	51
	N/A	No Response	52
53	Park way aquatic center	Parkway	53
54	salt creek rec center	salt creek	54
55	Salt Creek	salt creek	55
	Parkway	Parkway	56
57	Hilltop Park	Hilltop	57
	Roar Park	Rohr Park	58
59	Hilltop Park	Hilltop	59
60	Hilltop Park	Hilltop	60
61	Hilltop	Hilltop	61
62		No Response	62
63	Memorial Bowl and Eucalyptus	Eucalyptus	63
63	Memorial Bowl and Eucalyptus	Memorial Bowl	63
	Close to CVH	Other	64
65			65
	Eucalyptus	Eucalyptus	65
66	Bay Terrace Community Park	Other	66
	South Bay, Silver Wing	Other	67
67	South Bay, Silver Wing	Other	67
	Rohr Park	Rohr Park	68
68			68
69		No Response	69
70	Not interested	No Response	70
71			71
		ļ., .	
71	Heritage	Heritage	71
71			71
72	Lima verde	Loma Verde	72
73	Palomar School, Horizon? Park (near Hedenkamp)	Other	73
73			73

73			73
73			73
74	cottonwood	Cottonwood	74
	salt creek	salt creek	75
	Otay Park	Otay Park	76
	hilltop, that will accept kids with different kinds of		
	disabilities	Hilltop	77
	Heritage and Veterans Park	Heritage	78
	Heritage and Veterans Park	Veterans	78
	n/a, the 11 year old is very busy with tae kwon do		1
	and school activities	No Response	79
	Loma Verde Park, Hiltop park	Hilltop	80
	Loma Verde Park, Hiltop park	Loma Verde	80
	Hilltop	Hilltop	81
	I don't know	No Response	82
	Salt creek	salt creek	83
	Silverwing Park	Other	84
	parkway	Parkway	85
	Mt miguel	Mt. San Miguel Park	86
	Salt Creek, Park way	salt creek	87
	Salt Creek, Park way	Parkway	87
87	Gait Greek, Fark way	Tarkway	87
	Hilltop Park	Hilltop	88
88	rintoprant	Тіштор	88
	SDGE Park @ Hilltop Ave	Other	89
	I don't know what Empower Hour Program consist	Other	
90	, ,	No Response	90
	Salt Creek	salt creek	91
91	Call Greek	Sait Greek	91
	Rohr Park	Rohr Park	92
	Lauderbach	Other	93
94	Laddorbach	No Response	94
	all of them	All	95
	Memorial Park but first you have to get rid of	7 WI	
	Homeless to make it safe.	Memorial Bowl	96
	N/A	No Response	97
	Salt Creek	salt creek	98
	West Side	Other	99
	salt creek	salt creek	100
	Don't know	No Response	101
	Friendship park	Friendship Park	102
	J street marina	Other	103
	Lauderbach Park	Other	103
	Orange Ave.	Other	105
106	orango / wo.	No Response	106
107		1.10 F (GOPOTIOC	107
	Cottonwood	Cottonwood	107
	Bay Park	Other	107
	Mt. San Miguel Park	Mt. San Miguel Park	100
109	ivit. Sait iviiguel Faik	IVII. Saii iviiguei Paik	109

110			110
110	Heritage	Heritage	110
111	n/a	No Response	111
112	montevalle	Montevalle	112
113	Otay Park	Otay Park	113
114			114
114	Parkway	Parkway	114
115	TerraNova Park	Other	115
116	loma verde recreational center	Loma Verde	116
117	All the parks	All	117
118		No Response	118
119	Santa Venetia	Santa Venecia	119
120	friendship park	Friendship Park	120
	Tiffany	Tiffany Park	121
	I've not heard of this being offered	No Response	122
123		· ·	123
123	Loma verde	Loma Verde	123
124	Bonita- rhor	Rohr Park	124
125	At a pool on the eastside	Other	125
126	·	No Response	126
127	Friendship Park	Friendship Park	127
	Mt. San Miguel	Mt. San Miguel Park	128
	Some park in east chula vista	Other	129
	there is a Rec Center very near our school, no		
	need near us	No Response	130
	Countryside park	Cottonwood	131
	All seasons park	Other	132
	Eucalyptus / Parkway	Eucalyptus	133
	Eucalyptus / Parkway	Parkway	133
	Loma Verde	Loma Verde	134
135	Loma Verde	Loma Verde	135
136	Valle Lindo Park	Valle Lindo Park	136
137	Marina	Marina Park	137
138	heritage	Heritage	138
139			139
139	one near 91915	Other	139
140	Montevalle	Montevalle	140
141	montevalle	Montevalle	141
142			142
142			142
142	Greg Rogers	Greg Rogers Park	142
143	Voyager	Other	143
	Horizon Park	Horizon Park	144
145	Mt San Miguel	Mt. San Miguel Park	145
146	Dog park on tth	Other	146
	Veterans	Veterans	147
	Herritage	Heritage	148
	Sunridge	Other	149
149			149
	Horizon Park	Horizon Park	150
151			151

	Salt creek	salt creek	151
	All seasons	Other	152
152			152
153	Heritage	Heritage	153
154	Santa Venetia would be a perfect place!	Santa Venecia	154
	Heritage	Heritage	155
155		Tieritage	155
	Heritage	Heritage	156
130	Tientage	Tieritage	130
157			157
157			157
157	Heritage	Heritage	157
	Hilltop Park	Hilltop	158
	N/A - Sounds like a great program!	No Response	159
	Veterans park	Veterans	160
160			160
161	Veterans	Veterans	161
162	gregg rodgers	Greg Rogers Park	162
163	Heritage	Heritage	163
164	Friendship Park	Friendship Park	164
	Empower hour eventually becomes playtime and not as structures as rec sports. It is not enough veterans	No Response Veterans	165 166
	Veterans	Veterans	167
168		Veterans	168
	Norman Park Senior Center	Other	168
100	Park by Civic center library or in downtown Chula	Other	100
169	or at Rosebank elementary	Other	169
	Park by Civic center library or in downtown Chula		
169	or at Rosebank elementary	Other	169
170	otay park	Otay Park	170
	Veterans	Veterans	171
	Veterans, heritage	Veterans	172
	Veterans, heritage	Heritage	172
173		Ĭ	173
	by Hilltop midle school	Hilltop	173
	Tiffany Park	Tiffany Park	174
	Montgomery	Other	175
	parkway center	Parkway	176
	No opinion	No Response	177
178	•	1	178
	Heritage	Heritage	178
179		<u> </u>	179
	Hilltop	Hilltop	179
	Veterans	Veterans	180
	Mt. San Miguel Park or San Miguel Park	Mt. San Miguel Park	181
182		3	182

182	parkway	Parkway	182
	Montevalle	Montevalle	183
184	Loma verde	Loma Verde	184
185	Mt. Miguel	Mt. San Miguel Park	185
	heritage	Heritage	186
	Memorial Bowl	Memorial Bowl	187
	Veterans	Veterans	188
189			189
	en el de los ninios	Other	189
189			189
	Park near Camarena elementary	Other	190
	Chula Vista	Other	191
	montevalle, salt creek	Montevalle	192
	montevalle, salt creek	salt creek	192
	does not apply to my due to my child being 5	No Response	193
	Horizon	Horizon Park	194
101	across the street from Hilltop middle school.	TIONZOTT CIN	104
195	unsure of park name.	Hilltop	195
	i ambivalent	No Response	196
197		No Response	197
	East Palomar park	Other	198
	heritage	Heritage	199
199	•	Tieritage	199
	veterans	Veterans	200
	Rogers	Greg Rogers Park	201
201	rogers	Greg Nogers Fark	201
202			202
202			202
202	Terra Nova should continue	Other	202
	Herirage	Heritage	203
	Cottonwood park	Cottonwood	204
204	•		204
	Mackenzie Creek Park	Other	205
	heritage	Heritage	206
	next to Veterans Elementary School	Veterans	207
	Salt creek	salt creek	208
208			208
208			208
	harborside	Other	209
209		Julion	209
210		No Response	210
	NA	No Response	211
	Horizon Park	Horizon Park	212
	Otay	Otay Park	212
213	City	Otay Fair	213
214	Friday afternoons at Mountain Hawk	Other	214
	Heritage Park or Rohr Park	Heritage	215
	Heritage Park or Rohr Park	Rohr Park	215
	parkway	Parkway	216
	Ipantway	i antway	210

217	Greg Rogers parks	Greg Rogers Park	217
	Feaster Elementary (PLEASE)	Other	218
	this survey just got too long	No Response	219
220		No Response	220
	San miguel	Mt. San Miguel Park	221
	Hilltop	Hilltop	222
	Otay park	Otay Park	223
	parkway	Parkway	224
	Otay	Otay Park	225
	Santa Venetia	Santa Venecia	226
	didnt know about it	No Response	227
228	Sat creek	salt creek	228
	Salt Creek	salt creek	229
230		All	230
231		5	231
231			231
	Heritage	Heritage	231
232		i i i i i i i i i i i i i i i i i i i	232
	Montvalle	Montevalle	232
	Tutoring	No Response	233
	n/a	No Response	234
	Terra Nova	Other	235
235		Guiei	235
236	1	All	236
	parkway park	Parkway	237
	Parkview	Other	238
	Heritage park	Heritage	239
239		Tieritage	239
	Voyager	Other	240
240	l	Guioi	240
241	rohr park	Rohr Park	241
			240
	Marina Park	Marina Park	242
	Sure	No Response	243
	Montevalle	Montevalle	244
245			245
	parkway	Parkway	245
246	Rohr Park	Rohr Park	246
	Continue at park by Ceterans elementary	Veterans	247
	Veterans	Veterans	248
	Montevalle	Montevalle	249
	close to main st	Other	250
250			250
	Cottonwood	Cottonwood	251
	Sunridge?	Other	252
252			252
253	parkway	Parkway	253

254	Hilltop Park	Hilltop	254
254			254
255	SDG&E	Other	255
256	explorer park	Other	256
257	any	All	257
	•		
258	Montevalle	Montevalle	258
259	Saltcreek	salt creek	259
260		No Response	260
261	Horizon Park	Horizon Park	261
	Parkway	Parkway	262
263	Otay Ranch on East Palomar near Vista Sonisa	Other	263
	parkway	Parkway	264
265	Cottonwood	Cottonwood	265
	i would like to see it at after school programs		
	too/elementary schools with no facilities like		
	montgomery.	Other	266
267			267
	Discovery	Other	267
267			267
268	Veterans	Veterans	268
	Memorial Bowl	Memorial Bowl	269
	Parkway	Parkway	270
	Veterans	Veterans	271
	Veterans, heritage	Heritage	272
	Veterans, heritage	Veterans	272
	Greg Rogers Park	Greg Rogers Park	273
	the park on naples	Greg Rogers Park	274
274			274
	Gayle L. McCandliss Park	Other	275
	Montevalle	Montevalle	276
277	Montevalle	Montevalle	277
	Rohr Park in Bonita	Rohr Park	278
	San Miguel	Mt. San Miguel Park	279
280		No Response	280
281		No Response	281
	Parkway	Parkway	282
	Mountain hawk	Other	283
	Rohr park, Bonita	Rohr Park	284
	near High Tech High	Other	285
285	NIA.	No Decrease	285
286		No Response	286
	cottonwood	Cottonwood	287
	Veteran's Park	Veterans	288
	None	No Response	289
	Heritage and Veterans	Heritage	290
	Heritage and Veterans	Veterans	290
291	Otay and Loma Verde	Otay Park	291
291	Otay and Loma Verde	Loma Verde	291

292	Salt Creek	salt creek	292
293	Greg Rogers Park	Greg Rogers Park	293
	Greg Rogers Park	Greg Rogers Park	294
	Rohr	Rohr Park	295
	West Chula Vista	Other	296
	Tiffany Park	Tiffany Park	297
	Valle Lindo	Valle Lindo Park	298
	Heritage	Heritage	299
	Veteran	Veterans	300
	Valle Lindo	Valle Lindo Park	301
302		Other	302
303	Bayfront	Other	303

What types of activities would you like to see offered	
through the Empower Hour program?	Categories
Ping pong.	Art/crafts
basketball, kickball, crafts	Art/Crafts
	No response
basketball, kickball, crafts	Sports/Fitness
Sports	Sports/Fitness
Free games	Sports/Fitness
Sports	Sports/Fitness
Срои	No response
	No response
3	No response
Aerobics	Sports/Fitness
, 10.00.00	No response
	No response
	No response
Dance	Dance
Bullee	No response
Sports, creative arts	Skill-building
Sports, creative arts	Sports/Fitness
None	No response
Notic	No response
Soccer, gymnastics	Sports/Fitness
Sports, crafts, free play	Other
Sports, crafts, free play	Other
Zumba	Sports/Fitness
Crafts, soccer, basketball	Art/Crafts
Crafts, soccer, basketball	Sports/Fitness
Claits, Soccer, basketball	No response
	No response
Arts and crafts	Art/crafts
Crafts	Art/crafts
Cidits	
	No response No response
Onen	Other
Open	
	No response
Cupative auto fina allay	No response
Creative arts, free play	Art/Crafts
Creative arts, free play	Sports/Fitness
	No response
All programs are good	Any/all
Sports and arts	Dance
Sports / free play	Art/Crafts
Sports / free play	Sports/Fitness
On an analytic in a	No response
Games, socializing	Homework help
Games, socializing	Sports/Fitness
Sports and crafts, dance	Art/Crafts
Sports and crafts, dance	Dance
Sports and crafts, dance	Sports/Fitness
Sports and movies	Other

Sports and movies	Sports/Fitness
Youth club activities	Other
Crafts, reading	Art/Crafts
Crafts, reading	Skill-building
	No response
	No response
games for little kids	Sports/Fitness
NA	No response
Gym activities	Sports/Fitness
Sports	Sports/Fitness
,	No response
Homework help and fun physical activities	Homework help
Homework help and fun physical activities	Sports/Fitness
Physical excercise	Other
,	No response
Swim and dive	Sports/Fitness
tabletennis	Sports/Fitness
Table Tennis	Sports/Fitness
Summer camps for kids, cultural exchange, science camps	·
for kids	Sports/Fitness
Organized sporting / gaming	Sports/Fitness
Crafts	Art/crafts
team sports or activities	Sports/Fitness
·	No response
Sports	Sports/Fitness
STEM / maker programs	Skill-building
Sports and crafts	Art/Crafts
Sports and crafts	Sports/Fitness
	No response
Sports and educational	Art/Crafts
Sports and educational	Sports/Fitness
Any would be great, soccer, gymnastics	Sports/Fitness
	No response
Gymnastics	Sports/Fitness
crafts/sports	Art/Crafts
crafts/sports	Sports/Fitness
Badminton	Sports/Fitness
Not interested	No response
Sports instruction (tennis, volleyball, basketball), Kids art,	
Kids dance	Art/Crafts
Sports instruction (tennis, volleyball, basketball), Kids art,	
Kids dance	Dance
Sports instruction (tennis, volleyball, basketball), Kids art,	
Kids dance	Sports/Fitness
Any	Any/all
arts and crafts, dance and sports, sportsmanship games,	
team building activities	Art/Crafts
arts and crafts, dance and sports, sportsmanship games,	
team building activities	Dance

arts and crafts, dance and sports, sportsmanship games,	
, , , , ,	Othor
team building activities	Other
arts and crafts, dance and sports, sportsmanship games,	0 . /5':
team building activities	Sports/Fitness
crafts	Art/crafts
organized sports games, fitness	Sports/Fitness
football	Sports/Fitness
	No response
	No response
	No response
	·
	No response
	No response
	No response
soccer, football, track & field, rugby	Sports/Fitness
Productive	Other
soccer, workout	Sports/Fitness
Tutoring	Homework help
	No response
	No response
	No response
educational, science, team sports	Skill-building
educational, science, team sports	Sports/Fitness
yoga, group dance, games non competitive	Dance
yoga, group dance, games non competitive	Sports/Fitness
Organized play activities	Sports/Fitness
	No response
Arts & Robotic's	Art/Crafts
Arts & Robotic's	Skill-building
sports	Sports/Fitness
fitness	Sports/Fitness
Frisbee	Sports/Fitness
all you mentioned plus new ones	Any/all
all you mentioned plus new ones	Ally/all
Toi Chi Vogo Strongth building classes	Cnarta/Fitnasa
Tai-Chi, Yoga, Strength building classes.	Sports/Fitness
N/A	No response
sports, games	Sports/Fitness
Kickball	Sports/Fitness
golf tennis mountain biking soccer	Sports/Fitness
Don't know	No response
Cardiovascular activities	Sports/Fitness
	No response
	No response
Family participation	Art/crafts
Interactive physical Ed through music and then perform	Homework help
Crafts, youth sports	Art/Crafts
Crafts, youth sports	Sports/Fitness
Soccer or football	Sports/Fitness
COCCO OF FOOLDAIN	No response
	Ligo response

Games or Art	Sports/Fitness
Games or Art	Sports/Fitness
n/a	No response
	•
local theatre.	Sports/Fitness
14 :	No response
Music sports	Art/crafts
Music sports	Sports/Fitness
	No response
gimnasia,basketball	Sports/Fitness
	No response
tennis/ball skills	Sports/Fitness
	No response
artes	Art/crafts
Multiple sports	Sports/Fitness
I've not heard of this being offered	No response
performing arts and arts martials	Other
performing arts and arts martials	Sports/Fitness
	No response
	No response
homework assitance	Homework help
	No response
Mentorship and life SKILLS	Skill-building
Yoga, pilates	Sports/Fitness
roga, pilates	oports/1 titless
currently what is offered looks great	Other
Currently what is offered looks great	No response
	No response
	No response
	No response
	No response
	No response
gymnastics	Sports/Fitness
	No response
	No response
art, dance,	Art/crafts
art, dance,	Dance
	No response
fitness for adults	Sports/Fitness
Sports, music and arts	Dance
Sports, music and arts	Skill-building
Sports, music and arts	Sports/Fitness
	No response
Martial Arts/Soccer	Sports/Fitness
	No response
Art program	Art/crafts
baseball, football	Sports/Fitness
Robotica, ciencia,	Other
Creative play/art	Art/Crafts
Creative play/art	Other
Arts	Art/crafts
Art, and languages	Art/crafts
rit, and languages	Airciaits

Sports and crafts Sports and crafts Sports and crafts Sports Sports/Fitness No response foosball, soccer, origami, kendama, crafts using recyclables/trash Sports & crafts No response No response No response Youth yoga Sports & crafts No response Youth yoga Sports & crafts No response Health and fitnes Art/crafts Sports & crafts Sports & crafts Sports & crafts Sports & crafts No response Sports & crafts Sports &	Art, and languages	Skill-building
Sports and crafts foosball, soccer, origami, kendama, crafts using recyclables/trash Sports & crafts Sports/Fitness Any/all Homework help, reading, physical activity, social game play No response Sports/Fitness No response Sports/Fitness Art/Crafts Sports/Fitness Art/Crafts Sports/Fitness Art/Crafts Sports/Fitness Over the line Sports/Fitness Art/Crafts Sports/Fitness Art/Crafts Art/Cra		
foosball, soccer, origami, kendama, crafts using recyclables/trash Sports & crafts Art/crafts Sports & crafts Any/all homework help, reading, physical activity, social game play Kill-building No response No response Roiltar and crafts Guitar and crafts Sports/Fitness Albion Soccer Sports/Fitness Albion Soccer Sports/Fitness Soccer, Sports/Fitness Soccer, Sports/Fitness Soccer, Sports/Fitness Soccer, Sports/Fitness Art/Crafts preschool art and intro to ball sports Art/Crafts preschool art and intro to ball sports Youth yoga Sports/Fitness Sports/Fitness No response Health and fitness art, like painting, dance classes art, like painting, dance classes Games, sporting goods tennis crafts No response Art/crafts No opinion Art/crafts No response Art/crafts Art/crafts Art/crafts No presponse Art/crafts No opinion No response Art/crafts No opinion Art/crafts No opinion Art/crafts No response Art/crafts No response Art/crafts No response Art/crafts No opinion Art/crafts No opinion Art/crafts No response Art/crafts No response Art/crafts No opinion Art/crafts No response Art/crafts No opinion Art/crafts No response Art/crafts No opinion Art/crafts No response Art/crafts No opinion Art/crafts No response Art/crafts N	•	
foosball, soccer, origami, kendama, crafts using recyclables/trash Sports & crafts Sports & cr	oports and craits	-
recyclables/trash Sports & crafts No response No response Preschool art and intro to ball sports Sports & crafts No response Art/Crafts Sports & crafts No response Art/crafts Art/crafts Art/crafts Art/crafts Art/crafts Art/crafts No opinion No response Art/crafts Art/crafts No opinion No response Art/crafts Art/crafts No opinion No response Art/crafts Art/crafts Art/crafts Art/crafts No opinion No response Art/crafts Art/crafts No opinion No response Art/crafts Art/crafts Art/crafts Art/crafts Art/crafts Art/crafts No opinion No response Art/crafts Art/crafts Art/crafts Art/crafts No opinion No response Art/crafts	foosball saccor origami kondama orafts using	No response
Sports & crafts Any/all homework help, reading, physical activity, social game play homework help, reading, physical activity, social game play Sports/Fitness No response No response Skill-building Guitar and crafts Sports/Fitness Sports/Fitness Sports/Fitness Sports/Fitness Sports/Fitness Sports/Fitness Soccer Sports/Fitness Soccer, Sports/Fitness Socter, Sports/Fitness Socter, Sports/Fitness Socter, Sports/Fitness Sports/Fitness No response Preschool art and intro to ball sports Sports/Fitness No response Preschool art and intro to ball sports Sports/Fitness No response Ant/Crafts Preschool art and intro to ball sports Sports/Fitness Ant/Crafts Sports/Fitness Ant/Crafts No response Health and fitness Ant/crafts Ant/crafts Ant, like painting, dance classes Ant, like painting, dance classes Ant, like painting, dance classes Ant, like painting, problem solving Ant, team building, problem solving Ant, team building, problem solving Skill-building Running/Gymnastics/Dance/Soccer Sports/Fitness No response All enrichment programs and those listed above Any/all		Donos
Sports & crafts any Any/all homework help, reading, physical activity, social game play homework help, reading, physical activity, social game play homework help, reading, physical activity, social game play Sports/Fitness homework help, reading, physical activity, social game play No response No response No response Guitar and crafts Skill-building Guitar and crafts Sports/Fitness Albion Soccer Sports/Fitness Albion Soccer Sports/Fitness Sports/Fitness Sports/Fitness Orcer, Sports/Fitness Organized rec sports days. Make it like Club TC and include younger kids too No response No response No response preschool art and intro to ball sports Preschool art and intro to ball sports Sports/Fitness Over the line Sports/Fitness Over the line Sports/Fitness Art/crafts Art/crafts art, like painting. dance classes Art/crafts Art/crafts Art, like painting. dance classes Games, sporting goods tennis Sports/Fitness Crafts No response Art/crafts Art/crafts No response Art/crafts No popinion Art/crafts Art/crafts No popinion Art/crafts Art/crafts Art/crafts Art/crafts Art/crafts No popinion Art/crafts No popinion Art/crafts Art/cra		
any Any/all homework help, reading, physical activity, social game play Homework help homework help, reading, physical activity, social game play Sports/Fitness homework help, reading, physical activity, social game play Skill-building No response No response Skill-building No response No response Sports/Fitness Sports/Fitness Sports/Fitness Sports/Fitness Sports/Fitness Soccer, Sports/Fitness Organized rec sports days. Make it like Club TC and include younger kids too No response No response No response No response Preschool art and intro to ball sports Sports/Fitness No response Youth yoga Sports/Fitness No response Health and fitness Art/crafts No response Health and fitness art, like painting, dance classes art, like painting, dance classes Sports/Fitness tennis Cames, sporting goods Sports/Fitness tennis Sports/Fitness tennis Sports/Fitness Art/crafts No opinion Art/crafts No response Art/crafts No response Art/crafts Art/crafts No opinion Art/crafts Art/cr	•	
homework help, reading, physical activity, social game play homework help, reading, physical activity, social game play homework help, reading, physical activity, social game play No response No response No response Guitar and crafts Skill-building Guitar and crafts Skill-building Guitar and crafts Sports/Fitness Albion Soccer Sports/Fitness Soccer, Sports/Fitness No response No response No response Art/Crafts preschool art and intro to ball sports Sports/Fitness No response Youth yoga Sports/Fitness No response No response Health and fitness Art, like painting, dance classes tennis Sports/Fitness Sports/Fitness Tafts No opion Art/crafts No response Art/crafts Art/crafts Art/crafts Art/crafts Art/crafts Art/crafts Art/crafts Art/crafts Art, team building, problem solving Art/crafts Art, team building, problem solving Running/Gymnastics/Dance/Soccer Sports/Fitness No response All enrichment programs and those listed above Any/all	•	
homework help, reading, physical activity, social game play homework help, reading, physical activity, social game play No response No response No response Skill-building No response Guitar and crafts Albion Soccer Sports/Fitness Albion Soccer Sports/Fitness Soccer, Sports/Fitness Soccer, Sports/Fitness Socrer, Sports/Fitness Organized rec sports days. Make it like Club TC and include younger kids too No response No response Preschool art and intro to ball sports Preschool art and intro to ball sports Preschool art and intro to ball sports No response Youth yoga Sports/Fitness No response No response Health and fitness art, like painting, dance classes art, like painting, dance classes tennis Cafts Art/crafts No opinion Art/crafts Art/crafts No response No response No response Art/crafts Sports/Fitness Crafts Art/crafts Art/crafts No response Art/crafts No response Art/crafts A	any	Any/all
homework help, reading, physical activity, social game play Skill-building No response No response Skill-building Guitar and crafts Skill-building Guitar and crafts Sports/Fitness Albion Soccer Sports/Fitness Sports/Fitness Sports/Fitness Sports/Fitness Soccer, Sports/Fitness Sports/Fitness Soccer, Sports/Fitness Sports/Fitness Soccer, Sports/Fitness No response No response No response Preschool art and intro to ball sports Art/Crafts Sports/Fitness No response Sports/Fitness No response Sports/Fitness No response Sports/Fitness No response Sports/Fitness Art/Crafts Sports/Fitness Sports/Fitness Sports/Fitness Sports/Fitness Sports/Fitness Art/Crafts Sports/Fitness Sports/Fitness Art/Crafts Sports/Fitness Sports/F	homework help, reading, physical activity, social game play	Homework help
Roitar and crafts Guitar and crafts Albion Soccer Sports/Fitness Albion Soccer Sports/Fitness Soccer, Sports/Fitness Organized rec sports days. Make it like Club TC and include younger kids too Sports/Fitness No response No response No response No response Youth yoga Sports/Fitness No response No response No response Health and fitness Sports/Fitness art, like painting. dance classes Art/crafts art, like painting. dance classes Sports/Fitness tennis Sports/Fitness crafts Art/crafts No opinion No response Art/crafts No opinion No response Art/crafts No response Sports/Fitness Sports/Fitness Crafts Art/crafts No response Art/crafts No opinion No response Art/crafts No opinion No response Art/crafts No opinion No response Art/crafts No response All enrichment programs and those listed above Any/all	homework help, reading, physical activity, social game play	Sports/Fitness
Guitar and crafts Guitar and crafts Skill-building Guitar and crafts Sports/Fitness Albion Soccer Sports/Fitness Soccer, Sports/Fitness Sports/Fitness Organized rec sports days. Make it like Club TC and include younger kids too No response No response No response No response No response Preschool art and intro to ball sports Sports/Fitness No response Youth yoga Sports/Fitness No response No response No response Health and fitness Sports/Fitness art, like painting. dance classes Art/crafts art, like painting. dance classes Games, sporting goods Sports/Fitness crafts Art/crafts No opinion No response Art/crafts No response Sports/Fitness Crafts Art/crafts No opinion No response Art/crafts No response Sports/Fitness Crafts Art/crafts No opinion No response Art/crafts A	homework help, reading, physical activity, social game play	
Guitar and crafts Guitar and crafts Sports/Fitness Albion Soccer Sports/Fitness Physical sports soccer etc Sports/Fitness Soccer, Sports/Fitness Soccer, Sports/Fitness Exercise, reading, crafts - coordinate with Library Sports/Fitness Organized rec sports days. Make it like Club TC and include younger kids too No response Preschool art and intro to ball sports Preschool art and intro to ball sports Preschool art and intro to ball sports Sports/Fitness No response Vouth yoga Sports/Fitness No response No response Health and fitness Art/crafts Art/crafts Art/crafts Art, like painting. dance classes Art, like painting. dance classes Games, sporting goods tennis Sports/Fitness crafts Art/crafts No opinion Art/crafts No response Art/crafts No response Art/crafts No opinion Art/crafts No response Art/crafts No response Sports/Fitness Crafts Art/crafts No opinion Art/crafts No response Art/crafts No response Art/crafts No response Art/crafts No opinion Art/crafts No response Art/crafts No response Art/crafts No response Art/crafts No opinion Art/crafts No response Art/crafts No response Art/crafts Art/crafts No response Art/crafts Art/crafts No response Art/crafts Art/craft		
Guitar and crafts Albion Soccer Sports/Fitness Physical sports soccer etc Sports/Fitness Soccer, Sports/Fitness Soccer, Sports/Fitness Soccer, Sports/Fitness Soccer, Sports/Fitness Soccer, Sports/Fitness Soccer, Sports/Fitness Exercise, reading, crafts - coordinate with Library Organized rec sports days. Make it like Club TC and include younger kids too No response No response Preschool art and intro to ball sports Preschool art and intro to ball sports Sports/Fitness No response Youth yoga Sports/Fitness No response No response Health and fitness Art/crafts Art/crafts art, like painting. dance classes Art, like painting. dance classes Sports/Fitness stennis Sports/Fitness tennis Sports/Fitness crafts No opinion No response Art/crafts No opinion No response Art, team building, problem solving Running/Gymnastics/Dance/Soccer Running/Gymnastics/Dance/Soccer Sports/Fitness not sure No response All enrichment programs and those listed above Any/all	Cuitar and arate	
Albion Soccer physical sports soccer etc Sports/Fitness Soccer, Sports/Fitness Exercise, reading, crafts - coordinate with Library Organized rec sports days. Make it like Club TC and include younger kids too No response No response Preschool art and intro to ball sports No response Youth yoga Sports/Fitness No response No response Health and fitness art, like painting. dance classes art, like painting. dance classes art, like painting dance classes forms, sporting goods tennis Sports/Fitness crafts Art/crafts No opinion No response art, team building, problem solving Running/Gymnastics/Dance/Soccer Running/Gymnastics/Dance/Soccer Sports/Fitness not sure No response All enrichment programs and those listed above Any/all		· ·
physical sports soccer etc Sports/Fitness Soccer, Sports/Fitness Exercise, reading, crafts - coordinate with Library Organized rec sports days. Make it like Club TC and include younger kids too Sports/Fitness No response No response Preschool art and intro to ball sports No response Youth yoga Sports/Fitness No response No response Health and fitness Sports/Fitness Art/crafts Art/crafts Art, like painting. dance classes Art/crafts Art, like painting. dance classes Cames, sporting goods Sports/Fitness Sports/Fitness Sports/Fitness Crafts Art/crafts No opinion No response Art, team building, problem solving Art, team building, problem solving Running/Gymnastics/Dance/Soccer Running/Gymnastics/Dance/Soccer Running/Gymnastics/Dance/Soccer Running/Gymnastics/Dance/Soccer Running/Gymnastics/Dance/Soccer No response All enrichment programs and those listed above Any/all		
Soccer, Sports/Fitness Exercise, reading, crafts - coordinate with Library Sports/Fitness Organized rec sports days. Make it like Club TC and include younger kids too Sports/Fitness No response No response preschool art and intro to ball sports Art/Crafts preschool art and intro to ball sports Sports/Fitness Youth yoga Sports/Fitness Youth yoga Sports/Fitness No response Health and fitness Sports/Fitness art, like painting. dance classes Art/crafts art, like painting. dance classes Dance Games, sporting goods Sports/Fitness tennis Sports/Fitness crafts Art/crafts No opinion No response art, team building, problem solving Art/crafts art, team building, problem solving Skill-building Running/Gymnastics/Dance/Soccer Dance Running/Gymnastics/Dance/Soccer Sports/Fitness not sure No response All enrichment programs and those listed above Any/all		
Exercise, reading, crafts - coordinate with Library Organized rec sports days. Make it like Club TC and include younger kids too No response No response Preschool art and intro to ball sports Preschool art and intro to ball sports Preschool art and intro to ball sports No response Youth yoga Sports/Fitness No response Youth yoga Sports/Fitness No response Health and fitness Art/crafts Art/crafts art, like painting. dance classes art, like painting. dance classes art, like painting. dance classes Tennis Sports/Fitness Sports/Fitness Art/crafts Art/craft		
Organized rec sports days. Make it like Club TC and include younger kids too No response No response Preschool art and intro to ball sports No response Youth yoga Sports/Fitness No response No response No response No response Health and fitness Sports/Fitness art, like painting. dance classes Art/crafts art, like painting. dance classes Sports/Fitness tennis Sports/Fitness crafts Art/crafts No opinion No response Art/crafts Art/cra		
include younger kids too Sports/Fitness	Exercise, reading, crafts - coordinate with Library	Sports/Fitness
preschool art and intro to ball sports Sports/Fitness	1 7	No response
Youth yoga Sports/Fitness over the line Sports/Fitness No response No response Health and fitness Sports/Fitness art, like painting. dance classes art, like painting. dance classes Dance Games, sporting goods Sports/Fitness tennis Sports/Fitness tennis Sports/Fitness crafts Art/crafts No opinion No response art, team building, problem solving Art/crafts art, team building, problem solving Skill-building Running/Gymnastics/Dance/Soccer Running/Gymnastics/Dance/Soccer Running/Gymnastics/Dance/Soccer Running/Gymnastics/Dance/Soccer No response All enrichment programs and those listed above Any/all	preschool art and intro to ball sports	Art/Crafts
Youth yoga Sports/Fitness over the line Sports/Fitness No response No response Health and fitness Sports/Fitness art, like painting. dance classes Art/crafts art, like painting. dance classes Games, sporting goods Sports/Fitness tennis Sports/Fitness crafts Art/crafts No opinion No response art, team building, problem solving Art/crafts art, team building, problem solving Skill-building Running/Gymnastics/Dance/Soccer Dance Running/Gymnastics/Dance/Soccer Sports/Fitness not sure No response All enrichment programs and those listed above Any/all	preschool art and intro to ball sports	Sports/Fitness
over the line Sports/Fitness No response Health and fitness art, like painting. dance classes art, like painting. dance classes Art/crafts Dance Games, sporting goods Sports/Fitness tennis Sports/Fitness tennis Sports/Fitness crafts Art/crafts No opinion No response art, team building, problem solving Art/crafts art, team building, problem solving Running/Gymnastics/Dance/Soccer Running/Gymnastics/Dance/Soccer Running/Gymnastics/Dance/Soccer All enrichment programs and those listed above Any/all		No response
over the line Sports/Fitness No response Health and fitness art, like painting. dance classes art, like painting. dance classes Art/crafts Dance Games, sporting goods Sports/Fitness tennis Sports/Fitness tennis Sports/Fitness crafts Art/crafts No opinion No response art, team building, problem solving Art/crafts art, team building, problem solving Running/Gymnastics/Dance/Soccer Running/Gymnastics/Dance/Soccer Running/Gymnastics/Dance/Soccer All enrichment programs and those listed above Any/all	Youth yoga	Sports/Fitness
No response Health and fitness Sports/Fitness art, like painting. dance classes Art/crafts Dance Games, sporting goods tennis crafts No opinion Art/crafts No opinion Art/crafts No opinion Art/crafts No in response Art/crafts No pinion Art/crafts No pinion Art/crafts Roulding, problem solving Art/crafts Art	, ,	-
Health and fitness Sports/Fitness art, like painting. dance classes Art/crafts art, like painting. dance classes Dance Games, sporting goods Sports/Fitness tennis Sports/Fitness crafts Art/crafts No opinion No response art, team building, problem solving Art/crafts art, team building, problem solving Skill-building Running/Gymnastics/Dance/Soccer Running/Gymnastics/Dance/Soccer Sports/Fitness not sure All enrichment programs and those listed above Art/crafts		•
Health and fitness art, like painting. dance classes Art/crafts art, like painting. dance classes Dance Games, sporting goods Sports/Fitness tennis Sports/Fitness crafts Art/crafts No opinion No response art, team building, problem solving Art/crafts art, team building, problem solving Running/Gymnastics/Dance/Soccer Running/Gymnastics/Dance/Soccer Running/Gymnastics/Dance/Soccer All enrichment programs and those listed above Art/crafts		
art, like painting. dance classes art, like painting. dance classes Dance Games, sporting goods Sports/Fitness tennis Crafts No opinion No response art, team building, problem solving Art/crafts art, team building, problem solving Skill-building Running/Gymnastics/Dance/Soccer Running/Gymnastics/Dance/Soccer No response All enrichment programs and those listed above Art/crafts Art/c	Health and fitness	•
art, like painting. dance classes Games, sporting goods tennis Sports/Fitness tennis Crafts Art/crafts No opinion Art, team building, problem solving art, team building, problem solving Skill-building Running/Gymnastics/Dance/Soccer Running/Gymnastics/Dance/Soccer All enrichment programs and those listed above Dance Any/all		
Games, sporting goods tennis Sports/Fitness tennis Sports/Fitness crafts Art/crafts No opinion No response art, team building, problem solving Art/crafts art, team building, problem solving Skill-building Running/Gymnastics/Dance/Soccer Running/Gymnastics/Dance/Soccer Sports/Fitness not sure All enrichment programs and those listed above Any/all		
tennis Sports/Fitness crafts Art/crafts No opinion No response art, team building, problem solving Art/crafts art, team building, problem solving Skill-building Running/Gymnastics/Dance/Soccer Dance Running/Gymnastics/Dance/Soccer Sports/Fitness not sure No response All enrichment programs and those listed above Any/all		
crafts No opinion No response art, team building, problem solving Art/crafts Art/crafts Art/crafts Art/crafts Art/crafts Skill-building Running/Gymnastics/Dance/Soccer Running/Gymnastics/Dance/Soccer Sports/Fitness not sure All enrichment programs and those listed above Art/crafts No response Any/all		•
No opinion art, team building, problem solving Art/crafts art, team building, problem solving Running/Gymnastics/Dance/Soccer Running/Gymnastics/Dance/Soccer Running/Gymnastics/Dance/Soccer No response All enrichment programs and those listed above No response		
art, team building, problem solving art, team building, problem solving Skill-building Running/Gymnastics/Dance/Soccer Dance Running/Gymnastics/Dance/Soccer Sports/Fitness not sure All enrichment programs and those listed above Art/crafts Skill-building Skill-building Nance Sports/Fitness No response Any/all		
art, team building, problem solving Running/Gymnastics/Dance/Soccer Running/Gymnastics/Dance/Soccer Sports/Fitness not sure All enrichment programs and those listed above Skill-building Skill-building Dance Nonce Sports/Fitness No response Any/all	<u>'</u>	•
Running/Gymnastics/Dance/Soccer Dance Running/Gymnastics/Dance/Soccer Sports/Fitness not sure No response All enrichment programs and those listed above Any/all		
Running/Gymnastics/Dance/Soccer Sports/Fitness not sure No response All enrichment programs and those listed above Any/all		
not sure No response All enrichment programs and those listed above Any/all		
All enrichment programs and those listed above Any/all	Running/Gymnastics/Dance/Soccer	•
soccer y manualidades para niños Other		
	soccer y manualidades para niños	Other

	To
soccer y manualidades para niños	Sports/Fitness
Arts and crafts	Art/crafts
Basketball and voleyball	Sports/Fitness
	No response
dance	Dance
	No response
yoga	Sports/Fitness
volley ball, base ball, musica, dansa	Dance
volley ball, base ball, musica, dansa	Skill-building
volley ball, base ball, musica, dansa	Sports/Fitness
After school activities	Other
Soft ball, basket ball	Sports/Fitness
	No response
sports	Sports/Fitness
	No response
Soccer, basketball, sports	Sports/Fitness
, additionally opening	
	No response
ambivalent	No response
Homework tutoring	Homework help
Socializing	Art/crafts
dance, soccer, basketball	Dance
dance, soccer, basketball	
, ,	Sports/Fitness
anything that gets the kids envolved	Any/all
	No response
Deducted worth access and all access to a conse	
Dodgeball, youth soccer, organized camp-type games,	
craft opportunities, snack time!	Art/Crafts
craft opportunities, snack time! Dodgeball, youth soccer, organized camp-type games,	
craft opportunities, snack time! Dodgeball, youth soccer, organized camp-type games, craft opportunities, snack time!	Art/Crafts Other
craft opportunities, snack time! Dodgeball, youth soccer, organized camp-type games, craft opportunities, snack time! Dodgeball, youth soccer, organized camp-type games,	Other
craft opportunities, snack time! Dodgeball, youth soccer, organized camp-type games, craft opportunities, snack time! Dodgeball, youth soccer, organized camp-type games, craft opportunities, snack time!	Other Sports/Fitness
craft opportunities, snack time! Dodgeball, youth soccer, organized camp-type games, craft opportunities, snack time! Dodgeball, youth soccer, organized camp-type games, craft opportunities, snack time! Running, dance	Other Sports/Fitness Sports/Fitness
craft opportunities, snack time! Dodgeball, youth soccer, organized camp-type games, craft opportunities, snack time! Dodgeball, youth soccer, organized camp-type games, craft opportunities, snack time! Running, dance Games, dance, running	Other Sports/Fitness Sports/Fitness Art/crafts
craft opportunities, snack time! Dodgeball, youth soccer, organized camp-type games, craft opportunities, snack time! Dodgeball, youth soccer, organized camp-type games, craft opportunities, snack time! Running, dance Games, dance, running Games, dance, running	Other Sports/Fitness Sports/Fitness Art/crafts Skill-building
craft opportunities, snack time! Dodgeball, youth soccer, organized camp-type games, craft opportunities, snack time! Dodgeball, youth soccer, organized camp-type games, craft opportunities, snack time! Running, dance Games, dance, running	Other Sports/Fitness Sports/Fitness Art/crafts
craft opportunities, snack time! Dodgeball, youth soccer, organized camp-type games, craft opportunities, snack time! Dodgeball, youth soccer, organized camp-type games, craft opportunities, snack time! Running, dance Games, dance, running Games, dance, running	Other Sports/Fitness Sports/Fitness Art/crafts Skill-building
craft opportunities, snack time! Dodgeball, youth soccer, organized camp-type games, craft opportunities, snack time! Dodgeball, youth soccer, organized camp-type games, craft opportunities, snack time! Running, dance Games, dance, running Games, dance, running TIA CHI	Other Sports/Fitness Sports/Fitness Art/crafts Skill-building Sports/Fitness
craft opportunities, snack time! Dodgeball, youth soccer, organized camp-type games, craft opportunities, snack time! Dodgeball, youth soccer, organized camp-type games, craft opportunities, snack time! Running, dance Games, dance, running Games, dance, running TIA CHI	Other Sports/Fitness Sports/Fitness Art/crafts Skill-building Sports/Fitness Other
craft opportunities, snack time! Dodgeball, youth soccer, organized camp-type games, craft opportunities, snack time! Dodgeball, youth soccer, organized camp-type games, craft opportunities, snack time! Running, dance Games, dance, running Games, dance, running TIA CHI youth ages 6+	Other Sports/Fitness Sports/Fitness Art/crafts Skill-building Sports/Fitness Other No response
craft opportunities, snack time! Dodgeball, youth soccer, organized camp-type games, craft opportunities, snack time! Dodgeball, youth soccer, organized camp-type games, craft opportunities, snack time! Running, dance Games, dance, running Games, dance, running TIA CHI youth ages 6+ Arts, crafts, cooking for teens, tumbling	Other Sports/Fitness Sports/Fitness Art/crafts Skill-building Sports/Fitness Other No response Art/Crafts
craft opportunities, snack time! Dodgeball, youth soccer, organized camp-type games, craft opportunities, snack time! Dodgeball, youth soccer, organized camp-type games, craft opportunities, snack time! Running, dance Games, dance, running Games, dance, running TIA CHI youth ages 6+ Arts, crafts, cooking for teens, tumbling Arts, crafts, cooking for teens, tumbling	Other Sports/Fitness Sports/Fitness Art/crafts Skill-building Sports/Fitness Other No response Art/Crafts Skill-building
craft opportunities, snack time! Dodgeball, youth soccer, organized camp-type games, craft opportunities, snack time! Dodgeball, youth soccer, organized camp-type games, craft opportunities, snack time! Running, dance Games, dance, running Games, dance, running TIA CHI youth ages 6+ Arts, crafts, cooking for teens, tumbling Arts, crafts, cooking for teens, tumbling Arts, crafts, cooking for teens, tumbling	Other Sports/Fitness Sports/Fitness Art/crafts Skill-building Sports/Fitness Other No response Art/Crafts Skill-building Sports/Fitness Dance
craft opportunities, snack time! Dodgeball, youth soccer, organized camp-type games, craft opportunities, snack time! Dodgeball, youth soccer, organized camp-type games, craft opportunities, snack time! Running, dance Games, dance, running Games, dance, running TIA CHI youth ages 6+ Arts, crafts, cooking for teens, tumbling Arts, crafts, cooking for teens, tumbling Arts, crafts, cooking for teens, tumbling basketball football dance basketball football dance	Other Sports/Fitness Sports/Fitness Art/crafts Skill-building Sports/Fitness Other No response Art/Crafts Skill-building Sports/Fitness Dance Sports/Fitness
craft opportunities, snack time! Dodgeball, youth soccer, organized camp-type games, craft opportunities, snack time! Dodgeball, youth soccer, organized camp-type games, craft opportunities, snack time! Running, dance Games, dance, running Games, dance, running TIA CHI youth ages 6+ Arts, crafts, cooking for teens, tumbling Arts, crafts, cooking for teens, tumbling Arts, crafts, cooking for teens, tumbling basketball football dance	Other Sports/Fitness Sports/Fitness Art/crafts Skill-building Sports/Fitness Other No response Art/Crafts Skill-building Sports/Fitness Dance Sports/Fitness Other
craft opportunities, snack time! Dodgeball, youth soccer, organized camp-type games, craft opportunities, snack time! Dodgeball, youth soccer, organized camp-type games, craft opportunities, snack time! Running, dance Games, dance, running Games, dance, running TIA CHI youth ages 6+ Arts, crafts, cooking for teens, tumbling Arts, crafts, cooking for teens, tumbling basketball football dance basketball football dance Meditation for kids	Other Sports/Fitness Sports/Fitness Art/crafts Skill-building Sports/Fitness Other No response Art/Crafts Skill-building Sports/Fitness Dance Sports/Fitness Other No response
craft opportunities, snack time! Dodgeball, youth soccer, organized camp-type games, craft opportunities, snack time! Dodgeball, youth soccer, organized camp-type games, craft opportunities, snack time! Running, dance Games, dance, running Games, dance, running TIA CHI youth ages 6+ Arts, crafts, cooking for teens, tumbling Arts, crafts, cooking for teens, tumbling basketball football dance basketball football dance Meditation for kids Soccer, active games	Other Sports/Fitness Sports/Fitness Art/crafts Skill-building Sports/Fitness Other No response Art/Crafts Skill-building Sports/Fitness Dance Sports/Fitness Other No response Sports/Fitness Other Sports/Fitness Sports/Fitness
craft opportunities, snack time! Dodgeball, youth soccer, organized camp-type games, craft opportunities, snack time! Dodgeball, youth soccer, organized camp-type games, craft opportunities, snack time! Running, dance Games, dance, running Games, dance, running TIA CHI youth ages 6+ Arts, crafts, cooking for teens, tumbling Arts, crafts, cooking for teens, tumbling basketball football dance basketball football dance Meditation for kids Soccer, active games soccer	Other Sports/Fitness Sports/Fitness Art/crafts Skill-building Sports/Fitness Other No response Art/Crafts Skill-building Sports/Fitness Dance Sports/Fitness Other No response
craft opportunities, snack time! Dodgeball, youth soccer, organized camp-type games, craft opportunities, snack time! Dodgeball, youth soccer, organized camp-type games, craft opportunities, snack time! Running, dance Games, dance, running Games, dance, running TIA CHI youth ages 6+ Arts, crafts, cooking for teens, tumbling Arts, crafts, cooking for teens, tumbling Arts, crafts, cooking for teens, tumbling Marts, crafts, cooking for teens, tumbling Arts, crafts, cooking for teens, tumbling Soccer, crafts, dance Meditation for kids Soccer, active games soccer Agility skills that could utilized for a variety of sports like	Other Sports/Fitness Sports/Fitness Art/crafts Skill-building Sports/Fitness Other No response Art/Crafts Skill-building Sports/Fitness Dance Sports/Fitness Other No response Sports/Fitness Other Sports/Fitness Sports/Fitness Sports/Fitness
craft opportunities, snack time! Dodgeball, youth soccer, organized camp-type games, craft opportunities, snack time! Dodgeball, youth soccer, organized camp-type games, craft opportunities, snack time! Running, dance Games, dance, running Games, dance, running TIA CHI youth ages 6+ Arts, crafts, cooking for teens, tumbling Arts, crafts, cooking for teens, tumbling basketball football dance basketball football dance Meditation for kids Soccer, active games soccer	Other Sports/Fitness Sports/Fitness Art/crafts Skill-building Sports/Fitness Other No response Art/Crafts Skill-building Sports/Fitness Dance Sports/Fitness Other No response Sports/Fitness Other Sports/Fitness Sports/Fitness Sports/Fitness Sports/Fitness
craft opportunities, snack time! Dodgeball, youth soccer, organized camp-type games, craft opportunities, snack time! Dodgeball, youth soccer, organized camp-type games, craft opportunities, snack time! Running, dance Games, dance, running Games, dance, running TIA CHI youth ages 6+ Arts, crafts, cooking for teens, tumbling Arts, crafts, cooking for teens, tumbling Arts, crafts, cooking for teens, tumbling Marts, crafts, cooking for teens, tumbling Soccer, crafts, dance Meditation for kids Soccer, active games soccer Agility skills that could utilized for a variety of sports like	Other Sports/Fitness Sports/Fitness Art/crafts Skill-building Sports/Fitness Other No response Art/Crafts Skill-building Sports/Fitness Dance Sports/Fitness Other No response Sports/Fitness Other No response Sports/Fitness Sports/Fitness Sports/Fitness Sports/Fitness
craft opportunities, snack time! Dodgeball, youth soccer, organized camp-type games, craft opportunities, snack time! Dodgeball, youth soccer, organized camp-type games, craft opportunities, snack time! Running, dance Games, dance, running Games, dance, running TIA CHI youth ages 6+ Arts, crafts, cooking for teens, tumbling Arts, crafts, cooking for teens, tumbling Arts, crafts, cooking for teens, tumbling Marts, crafts, cooking for teens, tumbling Arts, crafts, cooking for teens, tumbling Soccer, crafts, dance Meditation for kids Soccer, active games soccer Agility skills that could utilized for a variety of sports like	Other Sports/Fitness Sports/Fitness Art/crafts Skill-building Sports/Fitness Other No response Art/Crafts Skill-building Sports/Fitness Dance Sports/Fitness Other No response Sports/Fitness Other Sports/Fitness Sports/Fitness Sports/Fitness Sports/Fitness

	No response
Resources	Sports/Fitness
this survey just got too long	No response
tutoring	Homework help
Cooking classes	Skill-building
Family Zumba	
	Sports/Fitness
Gimnasia	Sports/Fitness
	No response
Distriction	No response
Relay team games	Sports/Fitness
unsure	No response
Aerobic activity	Sports/Fitness
Self Development/Awareness	Sports/Fitness
art,	Art/crafts
Art, drama, sport, engineering	Art/crafts
Art, drama, sport, engineering	Skill-building
Art, drama, sport, engineering	Sports/Fitness
Homework, Recreation	Other
Homework, Recreation	Other
	No response
n/a	No response
Archery, sports, crafts	Art/crafts
Archery, sports, crafts	Sports/Fitness
	No response
golf and team or individual competition (swimming)	Sports/Fitness
Work out for teens	Sports/Fitness
Art, youth sport, etc	Art/Crafts
Art, youth sport, etc	Sports/Fitness
	No response
soccer, camp type physical activities that mobilize both	
boys and girls	Sports/Fitness
Sports, anything really. This is a great program that I would be interested in. There is a small park near our home on K and Colorado and its not the nicest place so a program like this at a different park would be welcomed!	Sports/Fitness
tilis at a different park would be welconfied:	
Dunning tonnic	No response
Running, tennis	Sports/Fitness
childern yoga / arts and crafts	Art/Crafts
childern yoga / arts and crafts	Sports/Fitness
Creative Arts	Art/crafts
More art. Right now they mainly do sports stuff. I never see art	Art/crafts
All the programs listed in Para 19	Any/all
Salt Creek	Sports/Fitness
danceartfor elementary kid	Art/Crafts
danceartfor elementary kid	Dance
	No response
sports, craft and free play	Art/Crafts
sports, craft and free play	Skill-building
run club	Sports/Fitness
1	<u> </u>

Races and other sport and art activities	Other
Races and other sport and art activities	Sports/Fitness
Traces and other sport and art activities	No response
	No response
any	Any/all
Social Skills for different age levels, Anti-Bullying, High Self-	,
Esteem	Art/crafts
Crafts	Art/crafts
piano lessons	Sports/Fitness
For kids	Other
Tutoring	Homework help
Tutoring	No response
art	Art/crafts
art	
	No response
Mixture of tutoring and arts and craft, sports	No response Homework help
Mixture of tutoring and arts and craft, sports	Other
Mixture of tutoring and arts and craft, sports	Sports/Fitness
wixture of tutoring and arts and craft, sports	
Connection	No response
Soccer	Sports/Fitness
Homework tutor	Homework help
	No response
I don't know what they offer, so it will depend.	No response
5 11 11 0 1 11	No response
Football, Soccer, and Baseball	Sports/Fitness
sports skills. arts and crafts	Art/Crafts
sports skills. arts and crafts	Sports/Fitness
Confidence building activities	Other
?	No response
Sports	Sports/Fitness
Folkloric dances from different countries, lacrosse,	
basketball	Sports/Fitness
Basketball skills, boot camp	Sports/Fitness
n/a	No response
	No response
football	Sports/Fitness
	No response
	No response
robotics, basketball	Other
robotics, basketball	Skill-building
NA	No response
soccer, something involving running	Sports/Fitness
Internet Etiquette, Social Behavior	Art/crafts
N/A	No response
	No response
senior fitness like Tai Chi	Other
-	No response
Excersize, dance, sports, science activities, live	p
presentations	Skill-building
procontations	Citili Dullaring

	No response
archery, tai chi	Sports/Fitness
fitness	Sports/Fitness
	No response
health and fitness	Sports/Fitness
Games, sports	Sports/Fitness
homework assistancee	Homework help
	No response
	No response
	No response
more participation	Other
old fashioned games/red rover, capture the flag, etc.	Sports/Fitness

Question 20: From the following list, please check ALL the ways in which you learn about Chula Vista Recreation programs, classes and/or events.

answered question 782 skipped question 358

Answer Options	Response Count	Response Percent
Website	509	28%
Nixle	75	4%
Email	319	18%
Facebook	81	5%
Newspaper	92	5%
Mail	112	6%
Family	162	9%
Friends	320	18%
Other	123	7%
TOTAL	1793	

	Response
Other Categories	Count
Info at Facility	48
NA	4
Newsletters/print advertising	16
School	22
Other	35

Number	Other (please specify)	Categories
	Announcements/fliers at the facility itself	Info at Facility
	Ask at rec centers	Info at Facility
	Boards with schedules at Norman Park	Info at Facility
	booklet from the library or rec center	Info at Facility
	Bulletin board at NPSC	Info at Facility
	drive by	Info at Facility
	Facility	Info at Facility
	facility	Info at Facility
	Facility	Info at Facility
	Facility visits	Info at Facility
	Fliers at Norman Park Senior Center	Info at Facility
	Flyer at location	Info at Facility
	flyers distributed via school, postings at recreation	Info at Facility
	Go to site.	Info at Facility
	Going to the facility	Info at Facility
	in person visits	Info at Facility
	Information at the center	Info at Facility
73	Monthly bulletins and posted flyers at the Norman	IIIIO at i aciiity
28	Senior center	Info at Facility
	Norman Center	Info at Facility
,	Norman Park Center	Info at Facility
	Norman Park Sr. Ctr.	·
	Notices at Norman Sr. Center	Info at Facility
	On site	Info at Facility
	Otay Recreation Center	Info at Facility Info at Facility
02	pamphlets at recreation centers, Salt Creek, Loma	IIIIO at Facility
40	Verde, Veterans	Info at Equility
	papers at the gym	Info at Facility Info at Facility
	Park office	Info at Facility
	postings at rec centers	Info at Facility
	Rec center	Info at Facility
	rec ctr board	·
	Recs sign display	Info at Facility Info at Facility
	Saw a flyer at the dog park	Info at Facility
	schedule from location	Info at Facility
	Scheduled classes information at center.	·
	School postings, magazines, rec center info	Info at Facility Info at Facility
	sign at facility	Info at Facility
	Signs in front of the recreation centers	Info at Facility
	Stop in and look	Info at Facility
	Visit facility	Info at Facility
	Visiting SaltCreek	Info at Facility
	visiting sattereek	Info at Facility
	Visiting the site	
	Walk in at rec center	Info at Facility
		Info at Facility
	Walk in to facility nearby	Info at Facility
	Walk into Rec centers and see flyers	Info at Facility
53	Walk up	Info at Facility

	well-ing by you sty way bays to went to look for	1
	walking by rec ctr - you have to want to look for	
40	information - havent seen any mailers but we dont	
	have kids right now	Info at Facility
	When visiting facilities/ flyers	Info at Facility
6		NA
	Family magazine	Newsletters/print advertising
	flyer	Newsletters/print advertising
	Flyers	Newsletters/print advertising
	Flyers	Newsletters/print advertising
	flyers in the community	Newsletters/print advertising
	HOA newsletters	Newsletters/print advertising
	HPC monthly newsletters	Newsletters/print advertising
	Magazine	Newsletters/print advertising
	Newsletter	Newsletters/print advertising
	Norman Park Senior Center Newsletter	Newsletters/print advertising
	Print flyer	Newsletters/print advertising
	resource fair flyer	Newsletters/print advertising
	San Diego Family Magazine	Newsletters/print advertising
	flyers brought home by kids in school	School
	flyers distributed via school, postings at recreation	
	facility	School
	Flyers from school	School
	Peachjar flyers from school	School
	School	School
	school	School
	School	School
	School	School
	school	School
	school	School
	School (peach jar)	School
	School Districts	School
	School email announcements	School
	School flyer	School
	School flyer	School
	school flyers	School
	School flyers	School
	School flyers	School
	School message	School
	School notes	School
	School postings, magazines, rec center info	School
	selpa, school.	School
	Catalogue.	Other
	Commercials	Other
	co-workers	Other
	CV Connections	Other
	Elks Fair	Other
	festival	Other
122	Gil Contrerus, Principal / Rec. Manager	Other

121	Harbor Fest	Other
123	Harbor Fest and banners	Other
54	Harbor festival	Other
50	Hard to find out even when you actively search	Other
	I investigated fitness facilities when moving to this area	Other
	Library	Other
	Library	Other
	live in area	Other
	Live near park	Other
	Looking for them	Other
	Marquee	Other
107	Mobile App.	Other
	Need to do more outreach in neighborhoods that are	
	economically challenged	Other
	None. Didn't know about others	NA
	Our Church	Other
	peachjar	Other
	Peachtree, visiting site	Other
	Publicity is extremely poor	Other
	Regional center	Other
	signs	Other
	TAVA	Other
	Television	Other
_	Television	Other
89	this survey just got too longv	NA
	Used to receive catalog by mail but have not for a long	
	time.	NA
	Walk	Other
57	walking	Other
	Website, but other than that we dont really hear about	
	it. I went online to look up swimming lessons because I	
	took swimming lessons at Parkway as a kid, otherwise	
	I would have never known.	Other
	word of mouth	Other
	Work	Other
85	Youth sports council meetings	Other

Question 21: From the following list, please check ALL the reasons that prevent you from participating in recreation programs and activities

answered question skipped question

2087 423

Answer Options	Response Percent	Response Count
Program times are not convenient (Los	13%	274
Not enough time (No tiene tiempo)	10%	212
I do not know what programs are offered	9%	195
Program or facility not offered (No hay	9%	185
Lack of quality programs (Falta de	9%	184
Fees are too high (Las cuotas son	8%	177
Class full (Clases llenas)	8%	161
Too far from our residence (Demasiado	7%	152
Facilities are not well maintained	6%	135
Facility operating hours are not convenient	6%	116
Facilities lack the right equipment (Las	4%	90
Customer service (Servicio al cliente)	3%	69
Parking (Estacionamiento)	3%	60
Use facilities in other cities (Asiste a	2%	37
Not accessible for people with disabilities (No es accessible a personas con discapacidad)	1%	21
Public Transportation (Transporte público)	1%	19
TOTAL		2087

Question 22: Which TWO of the reasons from the question above do you think are the major reasons preventing you and members of your household from participating in recreation programs and activities?

answered question 581 skipped question 559

1st Categories	Response Count	Response Percent
Program times are not convenient	97	17%
Not enough time	96	16%
Fees are too high	74	13%
I do not know what programs are offered	70	12%
Program or facility not offered	68	12%
Too far from our residence	46	8%
Other	35	6%
Facility operating hours are inconvenient	21	4%
Class Full	20	3%
Facilities are not well maintained	19	3%
Lack of quality programs	11	2%
Customer service	8	1%
None	6	1%
Not accessible for people with disabilities	4	1%
Parking	4	1%
Public transportation	3	1%
Use facilities in other cities	2	0%
Facilities lack the right equipment	1	0%
TOTAL	585	

2nd Categories	Count	Percent
None	163	28%
Program times are not convenient	80	14%
Fees too high	48	8%
Program or facility not offered	46	8%
Too far from our residence	46	8%
Not enough time	36	6%
I do not know what programs are offered	30	5%
Class full	26	4%
Other	23	4%
Facilities are not well maintained	20	3%
Lack of quality programs	18	3%
Facility operating hours are inconvenient	16	3%
Parking	15	3%
Customer Service	7	1%
Facilities lack the right equipment	5	1%
Not accessible for people with disabilities	3	1%
Facility operating hours are not convenient	2	0%
Use facilities in other cities	2	0%
TOTAL	586	

Number	1st	1st Categories
	program times run too late	Program times are not convenient
	Program times	Program times are not convenient
422	Hours	Facility operating hours are inconvenient
	dates available for class aligning with	
	school	Program times are not convenient
	Not enough time	Not enough time
	Fees are to high for the amount of time	Fees are too high
182		Other
320		Not enough time
	Cost	Fees are too high
	Cost	Fees are too high
122	Too far from us	Too far from our residence
	_ .	N
	Time	Not enough time
	Times of classes for young school age	B
	children	Program times are not convenient
23/	finance	Fees are too high
F00	Nighting and a superior and a superior and a superior and	l de mat la social de la seconda de la secon
	Not knowing what programs are offered	I do not know what programs are offered
	Time	Not enough time
	muy lejos	Too far from our residence
	Convenient time	Program times are not convenient
	Not enough time	Not enough time
	not enough time	Not enough time
	program not offered Program Times are not convenient	Program or facility not offered
	Program times are not convenient Program times are not convenient	Program times are not convenient Program times are not convenient
	Too Far	Too far from our residence
	Too far	Too far from our residence
	Too far from our residence	Too far from our residence
	Too far from residence	Too far from our residence
	Times are not convenient	Program times are not convenient
	Program times are not convenient	Program times are not convenient
153	Class full	Class Full
	facilities hours of operation are	Oldoo i dii
	inconvenient	Facility operating hours are inconvenient
	program times not convenient	Program times are not convenient
	Programs not offered close to my home	Too far from our residence
	I'm busy until 7	Facility operating hours are inconvenient
387	no longer have a paper catalog	I do not know what programs are offered
	Operating hours	Facility operating hours are inconvenient
	Time constraints	Not enough time
	no estan entrenados para special needs	-
	programs.	Not accessible for people with disabilities
	Don't know what is available	I do not know what programs are offered
	times are not convenient for desired	
	programs	Program times are not convenient
	Not enough time	Not enough time

419	convenient times	Program times are not convenient
548	Fees	Fees are too high
444	Time	Not enough time
044	land of the constant	late and the state of the state
244	lack of information	I do not know what programs are offered
531	not offered	Program or facility not offered
107	aine o	Net an avale time
107	time	Not enough time
378	affordable	Fees are too high
	convenience	Program times are not convenient
	Distance	Too far from our residence
	Lack of knowledge	I do not know what programs are offered
	Quality of programs	Lack of quality programs
	schedule	Program times are not convenient
	Time programs offered	Program times are not convenient
	Too many activities on same day	Not enough time
	wrong times	Program times are not convenient
	availability	Program or facility not offered
	classes are full	Class Full
	Program times are not convenient	Program times are not convenient
285	Fees	Fees are too high
297	Not enough time	Not enough time
358	program times	Program times are not convenient
453	Inconvenient times	Facility operating hours are inconvenient
494	quality programs	Lack of quality programs
	Classes full	Class Full
29	Not enough time	Not enough time
377	Not enough time	Not enough time
200	Harris and annualism	
288	Hours not convenient	Facility operating hours are inconvenient
54	NOt enough time	Not enough time
		The same and a same
160	TOO FAR	Too far from our residence
456	Not enough time	Not enough time
E01	don't know what programs are offered	I do not know what programs are effected
501	don't know what programs are offered	I do not know what programs are offered
98	not enough time	Not enough time
376	Fees are too high	Fees are too high
371	not enough time	Not enough time
	not onough time	rtot onough timo

13	Times are not convenient	Program times are not convenient
13	Times are not convenient	1 Togram times are not convenient
246	Not enough time	Not enough time
	good	Other
- 552	9000	
73	Not all programs offered close to our home.	Too far from our residence
	No time	Not enough time
172	Don't know what programs are offered	I do not know what programs are offered
447	Fees are too high	Fees are too high
	Fees are too high (Las cuotas son	
	demasiado caras)	Fees are too high
	Program or facility not offered (No hay	
	programas o instalaciones)	Program or facility not offered
	Program times are not convenient	Program times are not convenient
	Program not offered	Program or facility not offered
	Don't know programs offered	I do not know what programs are offered
	Fees	Fees are too high
	Fees are to high	Fees are too high
	I don't know what programs are offered	I do not know what programs are offered
	program times (we all work full-time)	Program times are not convenient
2/4	Program times not convenient	Program times are not convenient
050		
258	times not convenient	Program times are not convenient
	Drogram hours not convenient	Dragram times are not convenient
	Program hours not convenient Fees too high	Program times are not convenient Fees are too high
	Lack Quality program	Lack of quality programs
170	Lack Quality program	Lack of quality programs
277	class full	Class Full
		oldos i dii
124	Program times not convenient	Program times are not convenient
	- 3	-3
134	lack of knowledge	I do not know what programs are offered
284	dinero	Fees are too high
104	Did not know about the programs	I do not know what programs are offered
412	time	Not enough time
	class hours	Program times are not convenient
	Class is full	Class Full
	Facility hours for the pool	Facility operating hours are inconvenient
	Do not know what perograms are offered	I do not know what programs are offered
	Fees	Fees are too high
	Not enough time	Not enough time
	Time	Not enough time
	I do not know the programs	I do not know what programs are offered
233	don't know what programs are offered	I do not know what programs are offered
557	Opportunities for Special needs community	Program or facility not offered
	Facilities are not well maintained	Facilities are not well maintained
	Not enough time	Not enough time
	Not enough time, not enough classes	Not enough time
130	riot ondagn time, not endagn classes	140t Griough time

541	not well maintained	Facilities are not well maintained
	Public transportation	Public transportation
	program times are not convenient for me	Program times are not convenient
	busy lifestyle	Not enough time
	Programs not offered	Program or facility not offered
	Times not convenient	Program times are not convenient
	classes are always full	Class Full
	customer service	Customer service
	Inconvenient times	Facility operating hours are inconvenient
	does not programs that are offerred	I do not know what programs are offered
	lack of choices offered for our age group for the classes we are interested in (NO gymnastics classes, jazz or modern dance, few choices for cooking and art)	
	g ,	Program or facility not offered
	Season are spaced out too long	Program times are not convenient
	Time	Not enough time
	Fees	Fees are too high
	Not informed	I do not know what programs are offered
	times	Program times are not convenient
399	Not clean	Facilities are not well maintained
8	fees to high	Fees are too high
18	Times	Program times are not convenient
19	fees are too high	Fees are too high
32	Not enough time	Not enough time
69	Not enough time	Not enough time
88	Affordability	Fees are too high
447	I dont know what programs	l do not know what programs are effected
	I dont know what programa Time	I do not know what programs are offered
		Not enough time
294	program time	Program times are not convenient
315	Program times are not convenient	Program times are not convenient
391	Too far from home	Too far from our residence
429	customer service	Customer service
561	Program not offered	Program or facility not offered
570	Not enough time	Not enough time
	too busy	Not enough time
	My family can only participate on the weekendss	Program times are not convenient

280	My sonson's are not interesred	Program or facility not offered
	don't offer classes I'm looking for close to	
193	my house 91915	Too far from our residence
386	Too far from our house	Too far from our residence
14	conflict with family schedule	Program times are not convenient
	,	
71	Lack of quality	Lack of quality programs
120	no time	Not enough time
120	no unie	Not enough time
236	not enough time	Not enough time
200		
262	edad	Program or facility not offered
	Safety	Other
	El costo de las clases	Fees are too high
	Programs not available	Program or facility not offered
	We don't have ANY proper pools on the	
349	EAST side	Program or facility not offered
208	Fees	Fees are too high
31	Program times not convenient	Program times are not convenient
555	Busy work schedules	Not enough time
33	activity not offered	Program or facility not offered
47	program times not convenient	Program times are not convenient
331	Lack of maintenence	Facilities are not well maintained
	Class full	Class Full
426	Availability of times for lap swimming	Program or facility not offered
	One of my sons loves club soccer, but rec	
	soccer was key in getting him interested.	Other Clara Full
	Class Full	Class Full
	Fees are too expensive	Fees are too high
	I do not know what programs are offered	I do not know what programs are offered
	I don't know what programs are offered	I do not know what programs are offered
	Program not offered Program times	Program times are not convenient
	Program times Program times are not convenient	Program times are not convenient Program times are not convenient
	Programs not offered	Program or facility not offered
	Too far	Too far from our residence
	Program times (toddler activities)	Program times are not convenient
	Lack of quality	Lack of quality programs
	Time	Not enough time
		Trot onough timo
304	Not accessible for people with disabilities	Not accessible for people with disabilities

	no hay mucha promocion para las	
	actividades	I do not know what programs are offered
	Costco alto	Fees are too high
	affordability	Fees are too high
	Cost	Fees are too high
	Time of classes	<u> </u>
	Fees	Program times are not convenient
		Fees are too high
	I don't know about programs	I do not know what programs are offered
	Time	Not enough time
	Cost	Fees are too high
	times offered	Program times are not convenient
	times offered not convenient	Program times are not convenient
	Fees- Norman Park Senior Center needs	
	to be a non fee place for seniors.	Fees are too high
	Do not know what programs are offered	I do not know what programs are offered
	Age	Program or facility not offered
	I didn't know what was offered	I do not know what programs are offered
	No interest in available programs	Program or facility not offered
	Time	Not enough time
327	time	Not enough time
497	Work full time	Program times are not convenient
254	Inconvenience of program time	Program times are not convenient
21	n/a	Other
549	they do not know about programs	Customer service
	Regular information about classes,	
137	registration and hours	Other
	9	
418	far from home	Too far from our residence
296	no accessible for people with disabillities	Not accessible for people with disabilities
	No available court time	Class Full
	-	
529	No accessible gym equipment,	Not accessible for people with disabilities
	57 - 11: 11 - 	p p
161	Not offered at convenient times	Program times are not convenient
	prices are too high	Fees are too high
	Don't know about programs	I do not know what programs are offered
	The website didn't answer all my questions	
	in the program, not sure to contact or talk	
553		Customer service
	none	None
	Classes are full	Class Full
	Classes are rain	0.000 1 011
573	time	Not enough time
3/3	unic	inot chough time
132	Price	Fees are too high
132	FIICE	Fees are too high

119	No program	Program or facility not offered
183	Recreation cost too high	Fees are too high
	3	3
26	Too far from our residence	Too far from our residence
359	Distance of facility	Too far from our residence
	Program time is not convenient	Program times are not convenient
	Location and affordability	Too far from our residence
	Activity location	Too far from our residence
	Class is full	Class Full
	Facility not offered	Program or facility not offered
	Fees are too high	Fees are too high
	Fees too high for some classes (soccer)	Fees are too high
	full classes	Class Full
	I do not know what programs are offered	I do not know what programs are offered
	Not enough time	Not enough time
	Parking	Parking
	Program not offered	Program or facility not offered
	program not offered	Program or facility not offered
	Program time not convenient	Program times are not convenient
	program times	Program times are not convenient
	Program times not convenient	Program times are not convenient
	times not too flexible	Program times are not convenient
	Too far from our residence	Too far from our residence
22	Too far from residence	Too far from our residence
	Program times offered too late,interrupt	
	family dinner	Program times are not convenient
4	Class full	Class Full
	Times are not convenient- specifically the	
	Preschool times. Some of them are during	
	the day and I wish the same activities were	
5/4	offered Friday- Sunday.	Program times are not convenient
200	Work	Due average time as a very most as a very serient
390	VVOIK	Program times are not convenient
261	Price	Fees are too high
301	FIICE	l ees are too nign
533	Time of classes	Program times are not convenient
	maintenace	Facilities are not well maintained
	TOO FAR	Too far from our residence
	transportation	Other
	Not enough time	Not enough time
	Too far from home	Too far from our residence
	Customer service	Customer service
37	Fees	Fees are too high
	no time	Not enough time
	Gym time is not complimentary to my	Ŭ
257	middle schoolers school schedule	Facility operating hours are inconvenient

		<u> </u>
580	program or facility not offered	Program or facility not offered
F20	nua guanna mat affa ya d	Due graces on facility mat affected
	programs not offered	Program or facility not offered
	I do not know what programs are offered	I do not know what programs are offered
	Affordability	Fees are too high
	Cost	Fees are too high
	Facilities are not maintained	Facilities are not well maintained
	I do not know what programs are offerd	I do not know what programs are offered
	Not enough time (No tiene tiemp	Not enough time
	Not knowing what is offered	I do not know what programs are offered
	Time	Not enough time
	too far	Too far from our residence
	Distance	Too far from our residence
	Swim lessons are too far away	Too far from our residence
	not offering level of class we need	Program or facility not offered
	fee classes are not affordable	Fees are too high
	Fees are too high	Fees are too high
	Parkway Pool is closed to public swim	Program or facility not offered
	Lack of interesting programs	Program or facility not offered
321	Days and times they are held	Program times are not convenient
404	Day and the first of	D
	Program not offered	Program or facility not offered
	Didn't know what programs are offered	I do not know what programs are offered
	I do not know what programs are offered	I do not know what programs are offered
	safety, comfort	Other
	Too far	Too far from our residence
	too far	Too far from our residence
	cuotas altas	Fees are too high
	conflict of time	Program times are not convenient
	cost	Fees are too high
	fees	Fees are too high
	I don't know what programs are offered	I do not know what programs are offered
	Lack of Program	Program or facility not offered
455	Lack of quality programs	Lack of quality programs
	Not enough time	Not enough time
	Not knowing what's offered	I do not know what programs are offered
	Program times	Program times are not convenient
	I don't know about program	I do not know what programs are offered
210		
040	decent accompany for a said seed-	Othor
	doesn't accomodate for special needs Program times are not convenient	Other
	I don't know what programs are offered	Program times are not convenient I do not know what programs are offered
190	i don't know what programs are offered	i do not know what programs are offered
158	Program not offered	Program or facility not offered
202	distance to facilities	Too far from our residence
292	distance to facilities	100 fat from our residence
461	Facility operating hours	Facility operating hours are inconvenient
109	Not enough time	Not enough time

		-
256	operating hours	Facility operating hours are inconvenient
57	I do not know what programs are offered	I do not know what programs are offered
537	Fees are too high	Fees are too high
53	Fees too high	Fees are too high
6	i do not know which programs or classes are offered	I do not know what programs are offered
7	lack of quality programs	Lack of quality programs
25	not enough time	Not enough time
27	parking	Parking
36	program not offered	Program or facility not offered
66	Program or facility not offered	Program or facility not offered
68	public transportation	Public transportation
79	Not enough time	Not enough time
80	I do not know what programs are offered (No conozco los programas que se ofrecen)	I do not know what programs are offered
85	classes full	Class Full
89	class full	Class Full
94	Customer Service	Customer service
108	Not enough time	Not enough time
112	Not enough time	Not enough time
151	not enough time	Not enough time
155	Parking	Parking
	Program not offered	Program or facility not offered
	lack of knowledge at the right time!!	I do not know what programs are offered
222	Programs not offered	Program or facility not offered
	Due our or Time or	Due sure at the second state of the second sta
	Program Times	Program times are not convenient
	Program times not convenient	Program times are not convenient
255	Programs and schedules not convenient	Program times are not convenient
283	Lack of quality programs	Lack of quality programs

291	Program time	Program times are not convenient
	Hours not convenient to me	Facility operating hours are inconvenient
	quality of instructors	Other
	CARMEL WILSON - HORRIBLE service &	<u> </u>
347	management!!	Customer service
	Cost	Fees are too high
	facilities maintained	Facilities are not well maintained
	Loma Verde in need of repair. Gym is hot,	
435	no air conditioning for zumba	Facilities are not well maintained
	A lot of homeless are in Park on 3rd	
436	Avenue	Other
471	Bad/rude instructor	Other
477	Time	Not enough time
480	Timing of classes conflicts with schedule	Program times are not convenient
493	cost	Fees are too high
499	Not enough time	Not enough time
	No availability	Class Full
	do not have enough for working adults	Program times are not convenient
	Your fees are not too high, we just don't	
546	have \$ sometimes	Fees are too high
	<u>.</u>	
	Not enough classes offered close to the	_ , ,
550	house	Too far from our residence
050	Times of the classes have to start after	
250	5:30, preferably 6:00.	Program times are not convenient
100	Too far	Too far from our residence
190	100 iai	100 far from our residence
50	Don't know what is going on	I do not know what programs are offered
	this survey just got too long	Other
- 55	this survey just got too long	Other
333	Better communication of programs offered	I do not know what programs are offered
	Cost of fees	Fees are too high
195		Fees are too high
	fees	Fees are too high
	fees	Fees are too high
	knowledge of programs	I do not know what programs are offered
	Time	Not enough time
	Time	Not enough time
	Program not offered	Program or facility not offered
	No Answer	None
319	Awareness of programs	I do not know what programs are offered
	· -	. 2
268	Too far from my residence	Too far from our residence
	No ride	Other

299	Class not offered	Program or facility not offered
524	programs I want not offered or	Program or facility not offered
96	Program not offered	Program or facility not offered
340	Fees	Fees are too high
60	no quality classes near us	Lack of quality programs
355	indoor soccer at salt creek gone	Program or facility not offered
468	Not enough activities in 91910	Program or facility not offered
186	Cost	Fees are too high
217	programs/activities not offered at my local centers	Too far from our residence
427	Cost	Fees are too high
114	cost	Fees are too high
403	fees	Fees are too high
133	nothing applies to my needs	Program or facility not offered
166	I DON'T KNOW WHAT PROGRAMS ARE OFFERED	I do not know what programs are offered
157	Classes full	Class Full
406	Do not know of programs	I do not know what programs are offered
313	program not offered	Program or facility not offered
510	Too far	Too far from our residence
281	Facilities not maintained	Facilities are not well maintained
63	Program not offered	Program or facility not offered
40	program not offered	Program or facility not offered
	Programs sought not offered close to home	Too far from our residence
	not enough programs	Program or facility not offered
130	time	Not enough time
	Not enough time	Not enough time
	Program times not convenient	Program times are not convenient

303	program or facility not offered	Program or facility not offered
	Program times are not convenient	Program times are not convenient
	cocst	Fees are too high
	don't know what is being offered	I do not know what programs are offered
	Don't know what programs are offered	I do not know what programs are offered
	- F - G	
	No Answer	None
	Class not offered	Program or facility not offered
	inconvenient time	Facility operating hours are inconvenient
	Program times not convenient	Program times are not convenient
	Fees	Fees are too high
	do not know what programs are offered	I do not know what programs are offered
	Fees are too high	Fees are too high
	Hours not convenient	Facility operating hours are inconvenient
	Program hours	Program times are not convenient
	Program or facility not offered	Program or facility not offered
	Program or facility not offered	Program or facility not offered
	Program times are not convenient	Program times are not convenient
	Program times are not convenient	Program times are not convenient
	Don't know programs	I do not know what programs are offered
	I do not know what programs are being	
	offered	I do not know what programs are offered
	I don't know what programs are offered	I do not know what programs are offered
	program times	Program times are not convenient
	If it is too expensive	Fees are too high
164	financial	Fees are too high
240	huov	Not analish time
	busy	Not enough time
265	don't know about them	I do not know what programs are offered
265 317	don't know about them time	I do not know what programs are offered Not enough time
265 317 415	don't know about them time Pool too far away from our house	I do not know what programs are offered Not enough time Too far from our residence
265 317 415	don't know about them time	I do not know what programs are offered Not enough time
265 317 415 438	don't know about them time Pool too far away from our house We paricipate in activities at the center	I do not know what programs are offered Not enough time Too far from our residence Other
265 317 415 438	don't know about them time Pool too far away from our house	I do not know what programs are offered Not enough time Too far from our residence
265 317 415 438	don't know about them time Pool too far away from our house We paricipate in activities at the center Not well informed of what they offer time	I do not know what programs are offered Not enough time Too far from our residence Other
265 317 415 438 322 417	don't know about them time Pool too far away from our house We paricipate in activities at the center Not well informed of what they offer time gym doesn't have good strengthening	I do not know what programs are offered Not enough time Too far from our residence Other I do not know what programs are offered Not enough time
265 317 415 438 322 417 87	don't know about them time Pool too far away from our house We paricipate in activities at the center Not well informed of what they offer time gym doesn't have good strengthening equipment	I do not know what programs are offered Not enough time Too far from our residence Other I do not know what programs are offered Not enough time Facilities lack the right equipment
265 317 415 438 322 417 87 171	don't know about them time Pool too far away from our house We paricipate in activities at the center Not well informed of what they offer time gym doesn't have good strengthening equipment Hours	I do not know what programs are offered Not enough time Too far from our residence Other I do not know what programs are offered Not enough time Facilities lack the right equipment Facility operating hours are inconvenient
265 317 415 438 322 417 87 171	don't know about them time Pool too far away from our house We paricipate in activities at the center Not well informed of what they offer time gym doesn't have good strengthening equipment Hours convinient	I do not know what programs are offered Not enough time Too far from our residence Other I do not know what programs are offered Not enough time Facilities lack the right equipment
265 317 415 438 322 417 87 171 226	don't know about them time Pool too far away from our house We paricipate in activities at the center Not well informed of what they offer time gym doesn't have good strengthening equipment Hours convinient that my kids want are not offered for their	I do not know what programs are offered Not enough time Too far from our residence Other I do not know what programs are offered Not enough time Facilities lack the right equipment Facility operating hours are inconvenient Program times are not convenient
265 317 415 438 322 417 87 171 226	don't know about them time Pool too far away from our house We paricipate in activities at the center Not well informed of what they offer time gym doesn't have good strengthening equipment Hours convinient that my kids want are not offered for their ages	I do not know what programs are offered Not enough time Too far from our residence Other I do not know what programs are offered Not enough time Facilities lack the right equipment Facility operating hours are inconvenient Program times are not convenient Program or facility not offered
265 317 415 438 322 417 87 171 226 234 263	don't know about them time Pool too far away from our house We paricipate in activities at the center Not well informed of what they offer time gym doesn't have good strengthening equipment Hours convinient that my kids want are not offered for their ages Adult soccer not held	I do not know what programs are offered Not enough time Too far from our residence Other I do not know what programs are offered Not enough time Facilities lack the right equipment Facility operating hours are inconvenient Program times are not convenient Program or facility not offered Program or facility not offered
265 317 415 438 322 417 87 171 226 234 263 306	don't know about them time Pool too far away from our house We paricipate in activities at the center Not well informed of what they offer time gym doesn't have good strengthening equipment Hours convinient that my kids want are not offered for their ages Adult soccer not held Affordability	I do not know what programs are offered Not enough time Too far from our residence Other I do not know what programs are offered Not enough time Facilities lack the right equipment Facility operating hours are inconvenient Program times are not convenient Program or facility not offered Program or facility not offered Fees are too high
265 317 415 438 322 417 87 171 226 234 263 306 375	don't know about them time Pool too far away from our house We paricipate in activities at the center Not well informed of what they offer time gym doesn't have good strengthening equipment Hours convinient that my kids want are not offered for their ages Adult soccer not held Affordability already with another rec.	I do not know what programs are offered Not enough time Too far from our residence Other I do not know what programs are offered Not enough time Facilities lack the right equipment Facility operating hours are inconvenient Program times are not convenient Program or facility not offered Program or facility not offered Fees are too high Use facilities in other cities
265 317 415 438 322 417 87 171 226 234 263 306 375	don't know about them time Pool too far away from our house We paricipate in activities at the center Not well informed of what they offer time gym doesn't have good strengthening equipment Hours convinient that my kids want are not offered for their ages Adult soccer not held Affordability already with another rec. bath	I do not know what programs are offered Not enough time Too far from our residence Other I do not know what programs are offered Not enough time Facilities lack the right equipment Facility operating hours are inconvenient Program times are not convenient Program or facility not offered Program or facility not offered Fees are too high
265 317 415 438 322 417 87 171 226 234 263 306 375	don't know about them time Pool too far away from our house We paricipate in activities at the center Not well informed of what they offer time gym doesn't have good strengthening equipment Hours convinient that my kids want are not offered for their ages Adult soccer not held Affordability already with another rec. bath Can only attend dance after work but	I do not know what programs are offered Not enough time Too far from our residence Other I do not know what programs are offered Not enough time Facilities lack the right equipment Facility operating hours are inconvenient Program times are not convenient Program or facility not offered Program or facility not offered Fees are too high Use facilities in other cities
265 317 415 438 322 417 87 171 226 234 263 306 375 434	don't know about them time Pool too far away from our house We paricipate in activities at the center Not well informed of what they offer time gym doesn't have good strengthening equipment Hours convinient that my kids want are not offered for their ages Adult soccer not held Affordability already with another rec. bath Can only attend dance after work but classes canceled because there isn't	I do not know what programs are offered Not enough time Too far from our residence Other I do not know what programs are offered Not enough time Facilities lack the right equipment Facility operating hours are inconvenient Program times are not convenient Program or facility not offered Program or facility not offered Fees are too high Use facilities in other cities Other
265 317 415 438 322 417 87 171 226 234 263 306 375 434	don't know about them time Pool too far away from our house We paricipate in activities at the center Not well informed of what they offer time gym doesn't have good strengthening equipment Hours convinient that my kids want are not offered for their ages Adult soccer not held Affordability already with another rec. bath Can only attend dance after work but classes canceled because there isn't enough children	I do not know what programs are offered Not enough time Too far from our residence Other I do not know what programs are offered Not enough time Facilities lack the right equipment Facility operating hours are inconvenient Program times are not convenient Program or facility not offered Program or facility not offered Fees are too high Use facilities in other cities Other Program times are not convenient
265 317 415 438 322 417 87 171 226 234 263 306 375 434	don't know about them time Pool too far away from our house We paricipate in activities at the center Not well informed of what they offer time gym doesn't have good strengthening equipment Hours convinient that my kids want are not offered for their ages Adult soccer not held Affordability already with another rec. bath Can only attend dance after work but classes canceled because there isn't	I do not know what programs are offered Not enough time Too far from our residence Other I do not know what programs are offered Not enough time Facilities lack the right equipment Facility operating hours are inconvenient Program times are not convenient Program or facility not offered Program or facility not offered Fees are too high Use facilities in other cities Other
265 317 415 438 322 417 87 171 226 234 263 306 375 434 443 460	don't know about them time Pool too far away from our house We paricipate in activities at the center Not well informed of what they offer time gym doesn't have good strengthening equipment Hours convinient that my kids want are not offered for their ages Adult soccer not held Affordability already with another rec. bath Can only attend dance after work but classes canceled because there isn't enough children	I do not know what programs are offered Not enough time Too far from our residence Other I do not know what programs are offered Not enough time Facilities lack the right equipment Facility operating hours are inconvenient Program times are not convenient Program or facility not offered Program or facility not offered Fees are too high Use facilities in other cities Other Program times are not convenient

235	Classes dropped - Little tikes	Program or facility not offered
	classes full	Class Full
99	classes I desire not offered	Program or facility not offered
125	Classes not close to residence	Too far from our residence
201	Cost	Fees are too high
		3
	Customer Service-More than 8 weeks	
	passed and did not receive my refund from	
341	cancelled class. I had to call and request it.	Customer service
	Do not know program schedules	I do not know what programs are offered
	Do not know what is available	I do not know what programs are offered
556	Do not know what is offered	I do not know what programs are offered
287	dont know	Other
329	Don't know about programs offered	I do not know what programs are offered
169	Don't know about them	I do not know what programs are offered
305	Don't know what programs are offered	I do not know what programs are offered
84	Employment hours at the moment	Program times are not convenient
	events not advertised or we missed them	I do not know what programs are offered
102	FAcilities MAintanied	Facilities are not well maintained
147	Facilities not kept graffiti free	Facilities are not well maintained
173	Facilities not well maintained	Facilities are not well maintained
	facility hours	Facility operating hours are inconvenient
	Facility Operating hours	Facility operating hours are inconvenient
	Far from home	Too far from our residence
	far from my house	Too far from our residence
	far from residence	Too far from our residence
	Fee to high	Fees are too high
	Fees	Fees are too high
	Fees	Fees are too high
	fees	Fees are too high
218	Fees are too high/ YMCA pool	Fees are too high
	Go to other places where they have what I	
	need, sewing group	Program or facility not offered
	Have no idea about it	I do not know what programs are offered
	Health	Other
	Health problems	Other
	Hours	Facility operating hours are inconvenient
	Hours of operation	Facility operating hours are inconvenient
	I don't know about the programs	I do not know what programs are offered
	I lived in El Cajon	Other
	I'm unaware of the programs they offer it makes it hard	I do not know what programs are offered
220		T do not know what programs are offered
474	It's important to have more parking spaces and without meters.	Parking
	lack of being informed	Parking I do not know what programs are offered
	Lack of information	I do not know what programs are offered
	Lack of information Lack of information on programs offered	I do not know what programs are offered
110	Lack of information on programs offered	T do not know what programs are offered
ء ا	Lack of information to the services offered	I do not know what programs are offered
	Lack of finiormation to the services offered	Lack of quality programs
	Lack of quality programs	Lack of quality programs
	Lack of quality programs Lack of restrooms	Other
502	Luck of restrooms	Outo

48	Lack of time	Not enough time
	limited activities for age of my child	Program or facility not offered
	Location and affordability	Fees are too high
	Maintenence at Norman Park	Facilities are not well maintained
405	Many other activities occupy our schedules	Not enough time
	Missing air conditioning	Facilities are not well maintained
	money	Fees are too high
	moved to las vegas	Other
167	my child is too young	Program or facility not offered
207	my kids don't want to	Other
	My kids would participate more if hours	
	were more convenient for working parents,	
211	like after 6PM.	Program times are not convenient
	my reason for not attending was not listed	
	above, it is hard for me to attend evening	
	classes or functions due to a lack of child	
	care options. We are a military family and	
	having one partner gone makes it difficult	
	to get out and socialize when you have	
	kids.	Other
	My wife has health issues that prevents her	
	from participating in some programs.	Other
261		Other
279		Other
	need more locations and dates for open	
324	gym for volleyball	Facility operating hours are inconvenient
000	New to Chula Vista, need to learn more	
	about programs.	I do not know what programs are offered
	Nicer area, the downtown c v	Other Other
	no beer garden	
	No open fields for us to play on. no pools at east chula vista rec centers	Program or facility not offered Program or facility not offered
392	no programs I would like or can access (lap	Flogram of facility flot offered
408	swim)	Program or facility not offered
+00	no swimming pools on eastside- to far to	1 Togram of facility flot offered
	get to the westside after work for swimming	
420	lessons	Too far from our residence
	No tennis program for adults in NW CV	Program or facility not offered
	No time	Not enough time
	No time	Not enough time
	No time	Not enough time
	No time.	Not enough time
	None	None
559	None	None
560	None	None
562	Nor enough programming	Program or facility not offered
	not available	Class Full
	Not convenient schedules	Program times are not convenient
	not enough available (day camps)	Program or facility not offered
578	Not enough evening classes	Program times are not convenient

050	Nice and the same of	ID
	Not enough facilities	Program or facility not offered
	not enough kids sign up	Other
	Not enough people sign up	Other
	Not enough programs offered	Program or facility not offered
	Not enough time	Not enough time
	Not enough time	Not enough time
	Not enough time	Not enough time
	Not enough time	Not enough time
	not enough time	Not enough time
	Not enough time	Not enough time
	not enough time	Not enough time
	not enough time	Not enough time
	not enough time	Not enough time
	Not enough time	Not enough time
	not enough time	Not enough time
	Not enough time, however we participate	Not enough time
	Not enough time, not enough classes	Program or facility not offered
	Not knowing what's offered	I do not know what programs are offered
	Other interests	Program or facility not offered
	pay(?) hour at Parkway Gym	Other
	Poor maintenance of exercise equipment	Facilities are not well maintained
	poor upkeep of fields	Facilities are not well maintained
	Prices	Fees are too high
	Prices too high when you have more than	
	one child	Fees are too high
	Program days & times nor covenient	Program times are not convenient
	Program times	Program times are not convenient
	program times	Program times are not convenient
	Program times not convenient	Program times are not convenient
	Public transportation to event.	Public transportation
	run down facilities	Facilities are not well maintained
	Salt creek indoor soccer not rebuilt yet	Other
	salt creek weight room open an	
	convenience of employees	Facility operating hours are inconvenient
	schedule	Program times are not convenient
	seems like it is only for the mexicans	Other
	Slip rent too high	Fees are too high
	table tennis needs own building/better	<u> </u>
39	facility	Facilities are not well maintained
	The activities that I would like to attend are	<u></u>
159	not at my nearest rec center	Too far from our residence
_	The classes my children are interested in	<u> </u>
	start too early in the afternoon.	Program times are not convenient
	The instructor was not very friendly	Other
	The no additional fees for senior centers!	Fees are too high
	Time	Not enough time
360	Time	Not enough time
	time	Not enough time

400	time	Not enough time
458	time	Not enough time
10	time	Not enough time
163	time	Not enough time
442	time	Not enough time
459	Time and day	Program times are not convenient
367	Time and locations not always accessible	Program times are not convenient
	Time and locations not always accessible. Time Crunch	Program times are not convenient Not enough time
	Time of classes	
		Program times are not convenient
	times	Program times are not convenient
	Times are not convienient	Program times are not convenient
	Times offered	Program times are not convenient
	times offered	Program times are not convenient
	timing	Program times are not convenient
	timing	Program times are not convenient
	Tine	Program times are not convenient
	To far	Too far from our residence
530	Too busy	Not enough time
366	Too far	Too far from our residence
199	too far	Too far from our residence
239	too far to go	Too far from our residence
95	too old, activities are more for youth	Program or facility not offered
511	Unsure of all that is offered	I do not know what programs are offered
65	Use other facilities	Use facilities in other cities
	very few classes for my childs age (4) are	
575	not held when I am off from work	Program times are not convenient
	We do not know about the facilities or	-
384	programs	I do not know what programs are offered
	You need to spend more time caring for	
470	your facilities! Preferably the fields	Facilities are not well maintained

Number	2nd	2nd Catagories
Nullibel	adequate therapeutic classes in areas of enrichment	2nd Categories
262	adequate therapeutic classes in areas of enrichment and health	Other
	Affordability	Fees too high
422	Age group	Program or facility not offered
467	age groups	Program or facility not offered
197	Age range	Program or facility not offered
	Ages for certain activities	Program or facility not offered
	already do	Other
	availability	Program or facility not offered
	Availability	Program or facility not offered
	Availability	Program or facility not offered
	Availability of classes	Program or facility not offered
122	Availability of classes	1 rogram or facility flot offered
562	Availability when there is time	Program times are not convenient
1 303	Availabling when there is time Available classes for age are.limited in our area of	i rogram umes are not convenient
452	Chula Vista	Drogram or facility not offered
	availablity	Program or facility not offered Program or facility not offered
237	avaliability	Facility operating hours are not
F22	booksthall sourts along parky or lights out parky	convenient
	basketball courts close early or lights out early	
	Being very active with school, sports, scouts	Not enough time
	caros	Other
	Class full	Class full
	Class is full	Class full
	Class not offered at a convenient location	Too far from our residence
153	Class not offered to younger children	Program or facility not offered
	classes (Ballet) get cancelled	Other
	classes are full	Class full
	Classes are full	Class full
462	classes are mainly for kids	Program or facility not offered
	classes for younger children only available during my	
	working hours	Program times are not convenient
	Classes full	Class full
365	Classes full	Class full
400		Class full
	classes full	Class full
266	Classes full by the time I discover program	Class full
	classes get cancelled not enough children or by	
	instructors	Other
390	Club sports	Not enough time

	loonsistancy in programing it a places getting	
440	consistency in programing, i.e., classes getting	Oth a r
419	cancelled, starting with session 1 but no follow up	Other
F 40		
548	Convenience	Program times are not convenient
444	Convenience	Program times are not convenient
244	convenient times	Program times are not convenient
531	convenient times	Program times are not convenient
187	convenient times, need more eve	Program times are not convenient
378	convince	Program times are not convenient
544	cost	Fees too high
	cost	•
		Fees too high
	customer service	Customer Service
	customer service	Customer Service
	Customer Service	Customer Service
285	Customer service	Customer Service
	Days or times don't work for our schedule	Program times are not convenient
	destination	Other
	Distance	Too far from our residence
	distance	Too far from our residence
504	Distance from home	Too far from our residence
29	Do not know people who participate in some	Other
		I do not know what programs are
377	Do not know the programs	offered
		I do not know what programs are
288	Do not know what programs are offered	offered
	· u	I do not know what programs are
54	Do not know what programs offered	offered
	. •	I do not know what programs are
160	DONT KNOW ABOUT THEM	offered
.30		I do not know what programs are
456	Don't know all the programs	offered
100		I do not know what programs are
501	don't know locations	offered
301	don throw rooding	I do not know what programs are
00	don't know the programs offered	offered
38	don't know the programs offered	
070	Double language in affected	I do not know what programs are
3/6	Don't know what is offered	offered
		I do not know what programs are
371	Don't know what is offered	offered

		I
	5 11	I do not know what programs are
13	Don't know what programs are offered	offered
		I do not know what programs are
	Don't know what's offered	offered
352	excited	Other
		Facility operating hours are not
	Facilities are closed during the day.	convenient
	Facilities are not maintained	Facilities are not well maintained
	Facilities are not well maintained	Facilities are not well maintained
447	Facilities are not well maintained	Facilities are not well maintained
	Facilities are not well maintained (Instalaciones en mal	
431	estado)	Facilities are not well maintained
	Facilities are not well maintained (Instalaciones en mal	
	estado)	Facilities are not well maintained
275	Facilities are not well maintaines	Facilities are not well maintained
	Facilities lack the right equipment	Facilities lack the right equipment
	Facilities not maintained	Facilities are not well maintained
	Facilities not well maintained	Facilities are not well maintained
	Facilities not well maintained	Facilities are not well maintained
	Facilities too far from my house	Too far from our residence
485	facility cleanliness	Facilities are not well maintained
274	Facility doesn't offer program	Program or facility not offered
		Facility operating hours are
258	Facility hours	inconvenient
		Facility operating hours are
5	Facility hours not convenient	inconvenient
202	Facility not maintained	Facilities are not well maintained
178	Facility not well maintained	Facilities are not well maintained
		Facility operating hours are
277	facility operating hours	inconvenient
		Facility operating hours are
124	Facility operating hours not convenient	inconvenient
	, , ,	Facility operating hours are
134	facility operating times	inconvenient
	falta de clases	Program or facility not offered
104	Far from home	Too far from our residence
	far from home	Too far from our residence
	far from home, expensive to drive far every day	Too far from our residence
	Fee	Fees too high
	Fee prices	Fees too high
	fees	Fees too high
	Fees	Fees too high
409	Fees	Fees too high
393	Fees	Fees too high
416	Fees are expensive	Fees too high
	fees are high	Fees too high
	-	-
557	Fees are high	Fees too high
	Fees are too high	Fees too high
	Fees are too high	Fees too high
	Fees are too high	Fees too high
<u> </u>		

541	fees are too high	Fees too high
	Fees are too high	Fees too high
	fees are too high for all the family	Fees too high
	fees expensive	Fees too high
	Fees high	Fees too high
	Fees high	Fees too high
	fees to high	Fees too high
	fees too high	Fees too high
	fees too high	Fees too high
	fees too high accdg to people	Fees too high
12	few swimming facilities means the classes for learning to swim filled quickly	Class full
	For mid and late games, street parking only	Parking
	Full class	Class full
	Full classes	Class full
	Full classes	Class full
	full classes	Class full
	High fees	Fees too high
	- Ng. 1000	Facility operating hours are
8	hours	inconvenient
		Facility operating hours are
18	Hours	inconvenient
	.,,,,,,,,,,,,,,,,,,,,,,,,,,,,,,,,,,,,,,	Facility operating hours are
19	hours are not convenient	inconvenient
		Facility operating hours are
32	Hours not convenient	inconvenient
		Facility operating hours are
69	Hours not convenient	inconvenient
		Facility operating hours are
88	Hours not workable	inconvenient
		Facility operating hours are
117	Hours of operation	inconvenient
	Hoy need moré clases	Class full
	I am on a strict budget	Fees too high
	¥	I do not know what programs are
315	I do not know what programs are offered	offered
		I do not know what programs are
391	I don't know about the programs	offered
		I do not know what programs are
429	I don't know what programs are offered	offered
	. •	I do not know what programs are
561	I don't know what programs are offered	offered
	. •	I do not know what programs are
570	I don't know whatbprograms are offered	offered
	I forget about this great resource- usually walk on my	I do not know what programs are
67	own	offered
140	I have a 34 years special need child and 4 and 6 yr.	Other
	, , , , , , , , , , , , , , , , , , , ,	1

280	I take a fitness class with a family member	Other
	,	
	I'm looking for water exercise, weight training, pilates	
193	and exercise classes close to where I leave 91915	Too far from our residence
386	In convenient times	Program times are not convenient
14	inconvenient hours	Program times are not convenient
	miconversione ricure	Trogram times are not convenient
71	Inconvenient times	Program times are not convenient
100		
120	inconvenient times	Program times are not convenient
236	inconvenient times	Program times are not convenient
200	meonvernent unies	I do not know what programs are
262	informacion	offered
		I do not know what programs are
270	Knowing what is available	offered
	La tarea de la escuela	Other
	Lack equipment	Facilities lack the right equipment
	and the second s	3 - 4-1-
349	Lack of adequate facilities	Program or facility not offered
		I do not know what programs are
208	Lack of advertisement	offered
		I do not know what programs are
	Lack of advertising	offered
	lack of air conditioning at Park Way	Facilities are not well maintained
	lack of equipment	Facilities lack the right equipment
	lack of equipment	Facilities lack the right equipment
331	Lack of events	Program or facility not offered
		I do not know what programs are
	Lack of information	offered
426	Lack of programs availability at closes site	Too far from our residence
307	Lack of quality instruction. Is pay compettitive enough?	Lack of quality programs
	Lack of quality programs	Lack of quality programs
	Lack of quality programs	Lack of quality programs
	Lack of quality programs	Lack of quality programs
	Lack of quality programs	Lack of quality programs
	Lack of quality programs	Lack of quality programs
41	Lack of quality programs	Lack of quality programs
	Lack of quality programs	Lack of quality programs
	Lack of quality programs	Lack of quality programs
	Lack of quality programs	Lack of quality programs
	Lack of skill dev for girls in coed sports	Program or facility not offered
	Lack of time	Not enough time
514	Lack of time to sign up for class	Not enough time
304	Lack the right euipment	Facilities lack the right equipment

521	las que me interesan siempre estan llenas	Class full
	Lejos de casa	Too far from our residence
	Location	Too far from our residence
	Location	Too far from our residence
	Location	Too far from our residence
	Location	Too far from our residence
	Location is inconvenient	Too far from our residence
	Location of facilities are sometimes far.	Too far from our residence
	Location/full. Bathroom facilities.	Too far from our residence
	locations	Too far from our residence
	locations not convenient	Too far from our residence
393	locations not convenient	100 fai from our residence
200	Maintanana	Facilities are not well maintained
	Maintenence Matenience of facilites	Facilities are not well maintained
	Money	Fees too high
327	money	Fees too high
	Most preschool classes are offered in the morning Musical instrument class not available	Program times are not convenient
		Program or facility not offered
	n/a	Other
549	need more classes	Program or facility not offered
127	Need to get motivated to GO	Other
137	Need to get motivated to GO	I do not know what programs are
110	new in town	offered
410	new in town	Not accessible for people with
206	no accessible for people with disabillities	disabilities
	No available court time	Class full
2/1	No available court time	Not accessible for people with
F20	No halp for disabled to work out	·
529	No help for disabled to work out	disabilities
161	No info on myonyono	I do not know what programs are
	No info on programs	offered
	no parking	Parking
200	No time	Not enough time
EEO	No trial alabage to about out first	Othor
	No trial classes to check out first	Other
	none	Other
111	not available	Program or facility not offered
		I do not know what programs are
573	not aware of classes	offered
		I do not know what programs are
132	Not aware of classes offered	offered

	Not clean and modern dark poorly lit bathrooms that	
119	smell	Facilities are not well maintained
	Not close to residence	Too far from our residence
26	Not convenient time	Program times are not convenient
359	not enough offered	Program or facility not offered
	Not enough programs offered for developmentally	
179	disabled in the evening and on weekends.	Program or facility not offered
200	Not enough programs/events offered	Program or facility not offered
414	Not enough time	Not enough time
379	Not enough time	Not enough time
	Not enough time	Not enough time
	Not enough time	Not enough time
	Not enough time	Not enough time
	not enough time	Not enough time
	Not enough time	Not enough time
	Not enough time	Not enough time
	Not enough time	Not enough time
	Not enough time	Not enough time
	not enough time	Not enough time
	Not enough time	Not enough time
	not enough time	Not enough time
	Not enough time	Not enough time
	not enough time	Not enough time
	Not enough time	Not enough time
22	Not enough time	Not enough time
004		
	not enough time ,homework comes first	Not enough time
4	not enough time to take child to program	Not enough time
574	Not analysh time	Not anaugh time
5/4	Not enough time.	Not enough time
306	Not good schedules for me	Program times are not convenient
390	Not good scriedules for file	I do not know what programs are
361	Not knowing all activities offered	offered
301	140t Mowning an activities offered	Shored
533	Not many classes offered to children under ages of 7	Program or facility not offered
	not offer program	Program or facility not offered
	not offered	Program or facility not offered
	not offered close to me	Too far from our residence
	Not the right program for us	Program or facility not offered
	Not updated on when new programs start, too late	Customer Service
	Not well maintained	Facilities are not well maintained
		I do not know what programs are
37	Not well publicized	offered
	only one car for family	Other
	Open gym times are not consistent not available when	Facility operating hours are
257	stated.	inconvenient

		Essilia consulta de la consulta del consulta del consulta de la consulta del consulta del consulta de la consulta del consulta de la consulta del consulta del consulta del consulta del consulta de la consulta del con
500	and the state of t	Facility operating hours are
580	operating hours	inconvenient
		Facility operating hours are
	operating hours	inconvenient
	Or the Program is not offered at all	Program or facility not offered
	Paid staff lack of knowledge/information	Customer Service
	Parking	Parking
	Parking at Park Way pool is difficult	Parking
	parking at veteran's!!	Parking
	parking is only for handicapped	Parking
	Parking meters	Parking
	Parkway gym is closed to adult basketball	Program or facility not offered
	Poor maintenance	Facilities are not well maintained
321	Poor maintenance of the centers	Facilities are not well maintained
	Porgram offerered but times not convenient	Program times are not convenient
	Price	Fees too high
	problema con el estacionamiento	Parking
	program not avail	Program or facility not offered
	program not offered	Program or facility not offered
	program not offered	Program or facility not offered
	Program not offered	Program or facility not offered
	Program Not Offered	Program or facility not offered
455	Program not offered	Program or facility not offered
	program not offered	Program or facility not offered
	Program not offered	Program or facility not offered
	Program not offered	Program or facility not offered
	Program not offered	Program or facility not offered
210	program not offered or offered at inconvenient times	Program or facility not offered
	program not offered or offered at inconvenient times	Program times are not convenient
	Program or facility not offered	Program or facility not offered
196	Program or facility not offered	Program or facility not offered
150	Dragram time	Dragram times are not convenient
130	Program time	Program times are not convenient
202	program times	Program times are not convenient
232	program unico	i rogiam umos are not convenient
461	Program times	Program times are not convenient
701	- rogram umoo	1. Togram amos are not convenient
109	Program times	Program times are not convenient
	r rogram umos	i rogram amos are not convenient

	Γ	
256	program times	Program times are not convenient
57	Program times are inconvenient	Program times are not convenient
537	Program times are not convenient	Program times are not convenient
53	Program times are not convenient	Program times are not convenient
6	program times are not convenient	Program times are not convenient
7	program times are not convenient	Program times are not convenient
25	program times are not convenient	Program times are not convenient
27	program times are not convenient	Program times are not convenient
36	program times are not convenient	Program times are not convenient
66	Program times are not convenient	Program times are not convenient
68	program times are not convenient	Program times are not convenient
79	Program times are not convenient	Program times are not convenient
80	Program times are not convenient (Los horarios de las clases no son convenientes)	Program times are not convenient
85	program times limited options	Program times are not convenient
89	program times not convenient	Program times are not convenient
94	Program times not convenient	Program times are not convenient
108	Program times not convenient	Program times are not convenient
112	Program times not convenient	Program times are not convenient
151	program times not convenient	Program times are not convenient
155	Program times not convenient	Program times are not convenient
	Program times not convenient programs	Program times are not convenient Other
	Programs are full	Class full
	r regramo di o idii	Not accessible for people with
247	Programs not accessible for disabled	disabilities
	Programs not offered	Program or facility not offered
	Programs not offered	Program or facility not offered
283	Programs times are not convenient	Program times are not convenient

201	Overliber if myanyana	Look of availar avagean
	Quality if program	Lack of quality programs
	Quality instructor-classes	Lack of quality programs
330	quality o program/equipment	Lack of quality programs
0.47	and the section of the section of	1 - 1 - 6 19
	quality of instructors	Lack of quality programs
	Quality of instructors	Lack of quality programs
430	quality of instructors within my needs	Lack of quality programs
	quality of this program and instructor not offered at	
435	Parkway	Lack of quality programs
	Quality; the YMCA is farther from home but facilites are	
	better	Lack of quality programs
	Rude staffs	Customer Service
477	Santee Sportsplex	Other
480	Saturday morning classes don't work for us	Program times are not convenient
493	schedule	Program times are not convenient
499	scheduled programs	Program times are not convenient
	Schedules	Program times are not convenient
543	some classes are too expensive	Fees too high
546	Sometimes the classes are at inconvenient times for us	Program times are not convenient
	The hours of the facility are not standard and can't	
	keep track of them. He's not convenient at salt creek.	Facility operating hours are
550	Hrs are too short.	inconvenient
250	The variety of classes for young girls is lacking.	Program or facility not offered
	There needs to be a major community recreation	
198	center near Montecito Ridge	Program or facility not offered
59	Things don't match school schedules	Program times are not convenient
59	this survey just got too long	Other
	Time	Not enough time
319	Time and Location	Too far from our residence
319	Time and Location	Program times are not convenient
268	Time classes offered	Program times are not convenient
2	Time constrants	Not enough time
		-

299	Time is inconvenient	Program times are not convenient
524	time not available for after work hours	Program times are not convenient
96	Time not offered	Program times are not convenient
340	Time of class	Program times are not convenient
60	time of classes not convenient	Program times are not convenient
355	time of events	Program times are not convenient
468	Time of events	Program times are not convenient
186	Time of events no regular working hours	Program times are not convenient
217	time of programs offered not convinient	Program times are not convenient
427	Times	Program times are not convenient
114	times	Program times are not convenient
403	times	Program times are not convenient
133	times	Program times are not convenient
166	TIMES	Program times are not convenient
157	Times are not convenient	Program times are not convenient
406	times are not convenient	Program times are not convenient
313	times aren't convenient	Program times are not convenient
510	Times inconvenient	Program times are not convenient
281	Times inconvenient	Program times are not convenient
63	Times not convenient	Program times are not convenient
40	times not convenient	Program times are not convenient
51	Times not convenient	Program times are not convenient
56	times not convinient	Program times are not convenient
130	times offered	Program times are not convenient
	Timing	Program times are not convenient
149	To Far	Too far from our residence

202	to for from our regidence	Too far from our residence
	to far from our residence	
	Too expensive to enroll all my kids (4)	Fees too high
	too far	Too far from our residence
	too far	Too far from our residence
4/6	Too far	Too far from our residence
400		
	too far away/inconvenient time	Program times are not convenient
	too far away/inconvenient time	Too far from our residence
	too far from home	Too far from our residence
	Too far from home	Too far from our residence
	Too far from house	Too far from our residence
	too far from our residence	Too far from our residence
	Too far from our residence	Too far from our residence
	Too far from our residence	Too far from our residence
	Too far from our residence	Too far from our residence
	Too far from our residence	Too far from our residence
_	Too far from our residence	Too far from our residence
	Too far from our residence	Too far from our residence
	Too far from our residence	Too far from our residence
542	Too far from residence	Too far from our residence
	Too far from residence	Too far from our residence
	Too far from residence	Too far from our residence
	too far from residence	Too far from our residence
	Too far to go	Too far from our residence
164	transportation	Other
		I do not know what programs are
240	unknowing	offered
	use facilities in other cities	Use facilities in other cities
	use facilities in other cities	Use facilities in other cities
	Volleyball facilities are too far from our house.	Too far from our residence
438	We would do more but lack the time to do so	Not enough time
		I do not know what programs are
322	What do they offer??	offered
417	what time something that conflicts with your time	Program times are not convenient
	when put daughter in tennis for 10-17, they were all 10	
	years old, no older kids	Other
	Work out room is HOT	Facilities are not well maintained
226	workers there are nice(otay rec)	Other
	No	N
	No answer	None
434	No answer	None
		l.,
	No answer	None
460	No answer	None
000	No	Nama
308	No answer	None

235	No answer	None
	No answer	None
	No answer	None
218	No answer	None
	No answer	None
486	No answer	None
220	No answer	None
	No answer	None
	No answer	None
	No answer	None
118	No answer	None
3	No answer	None

40	N.	I
	No answer	None
	No answer	None
	No answer	None
223	No answer	None
405	No answer	None
	The diletter	1.10.1.0
211	No answer	None
211	140 dilawei	TVOTIC
212	No anavor	Nama
212	No answer	None
045	NI	Nices
	No answer	None
	No answer	None
2/9	No answer	None
004		
324	No answer	None
	No answer	None
392	No answer	None
408	No answer	None
		<u> </u>
	No answer	None
578	No answer	None
	-	

382 No answer	353	No answer	None
446 No answer			
465 No answer			
S38 No answer			
332 No answer			
Mathematical Process Mathematical Process			
127 No answer			
488 No answer			
90 No answer			
272 No answer			
374 No answer			
227 No answer			
205 No answer			
253 No answer			
356 No answer			
35 No answer			
91 No answer None 457 No answer None 192 No answer None 204 No answer None 2286 No answer None 487 No answer None 342 No answer None 381 No answer None 369 No answer None 402 No answer None 402 No answer None 423 No answer None 423 No answer None 339 No answer None 339 No answer None 191 No answer None 320 No answer None 39 No answer None 191 No answer None 39 No answer None 150 No answer None 150 No answer None 100 No answer None 101 No answer None 102 No answer None 103 No answer None 104 No answer None 105 No answer None 100 None<			
457 No answer			
192 No answer			
204 No answer			
123 No answer			
286 No answer None 487 No answer None 342 No answer None 381 No answer None 402 No answer None 472 No answer None 473 No answer None 278 No answer None 339 No answer None 515 No answer None 191 No answer None 232 No answer None 39 No answer None 159 No answer None 159 No answer None 110 No answer None 110 No answer None 110 No answer None 105 No answer None 107 No answer None 108 No answer None 109 No answer None 100 No a			
487 No answer None 342 No answer None 381 No answer None 369 No answer None 402 No answer None 472 No answer None 423 No answer None 278 No answer None 339 No answer None 515 No answer None 191 No answer None 39 No answer None 39 No answer None 159 No answer None 150 No answer None			
342 No answer None 381 No answer None 369 No answer None 402 No answer None 472 No answer None 423 No answer None 278 No answer None 339 No answer None 191 No answer None 322 No answer None 39 No answer None 159 No answer None 28 No answer None 77 No answer None 81 No answer None 110 No answer None 105 No answer None 107 No answer None 108 No answer None 109 No answer None 100 No answer None 101 No answer None 102 No answer None 103 No answer None 109 No answer None 100 None None 100 None None 100 None None 100 None	286	No answer	None
342 No answer None 381 No answer None 369 No answer None 402 No answer None 472 No answer None 423 No answer None 278 No answer None 339 No answer None 191 No answer None 322 No answer None 39 No answer None 159 No answer None 159 No answer None 159 No answer None 100 No answer None 101 No answer None 102 No answer None 103 No answer None 104 No answer None 105 No answer None 107 No answer None 108 No answer None 109 No answer None 100 None None <th>40-</th> <th></th> <th></th>	40-		
381 No answer None 369 No answer None 402 No answer None 472 No answer None 423 No answer None 278 No answer None 339 No answer None 515 No answer None 191 No answer None 39 No answer None 39 No answer None 159 No answer None 28 No answer None 77 No answer None 81 No answer None 110 No answer None 194 No answer None 194 No answer None 243 No answer None 312 No answer None 368 No answer None			
369 No answer None 402 No answer None 472 No answer None 423 No answer None 278 No answer None 339 No answer None 515 No answer None 191 No answer None 39 No answer None 39 No answer None 159 No answer None 150 No answer None 150 No answer None 10 No answer None 10 No answer None 194 No answer None 243 No answer None 312 No answer None 368 No answer None			
402 No answer None 472 No answer None 423 No answer None 278 No answer None 339 No answer None 191 No answer None 232 No answer None 39 No answer None 159 No answer None 77 No answer None 81 No answer None 110 No answer None 165 No answer None 194 No answer None 243 No answer None 312 No answer None 368 No answer None			
472 No answer None 423 No answer None 278 No answer None 339 No answer None 515 No answer None 191 No answer None 39 No answer None 39 No answer None 159 No answer None 77 No answer None 110 No answer None 110 No answer None 165 No answer None 194 No answer None 243 No answer None 312 No answer None 368 No answer None			
423 No answer None 278 No answer None 339 No answer None 515 No answer None 191 No answer None 232 No answer None 39 No answer None 159 No answer None 77 No answer None 81 No answer None 110 No answer None 165 No answer None 194 No answer None 243 No answer None 312 No answer None 368 No answer None			
278 No answer None 339 No answer None 515 No answer None 191 No answer None 232 No answer None 39 No answer None 159 No answer None 77 No answer None 81 No answer None 110 No answer None 165 No answer None 194 No answer None 243 No answer None 312 No answer None 368 No answer None			
339 No answer			
515 No answer None 191 No answer None 232 No answer None 39 No answer None 159 No answer None 28 No answer None 77 No answer None 81 No answer None 110 No answer None 165 No answer None 194 No answer None 243 No answer None 312 No answer None 368 No answer None	278	No answer	None
515 No answer None 191 No answer None 232 No answer None 39 No answer None 159 No answer None 28 No answer None 77 No answer None 81 No answer None 110 No answer None 165 No answer None 194 No answer None 243 No answer None 312 No answer None 368 No answer None			
191 No answer None 232 No answer None 39 No answer None 159 No answer None 28 No answer None 77 No answer None 81 No answer None 110 No answer None 165 No answer None 194 No answer None 243 No answer None 312 No answer None 368 No answer None			
232 No answerNone39 No answerNone159 No answerNone28 No answerNone77 No answerNone81 No answerNone110 No answerNone165 No answerNone194 No answerNone243 No answerNone312 No answerNone368 No answerNone			
39 No answer None 159 No answer None 28 No answer None 77 No answer None 81 No answer None 110 No answer None 165 No answer None 194 No answer None 243 No answer None 312 No answer None 368 No answer None	191	No answer	
159 No answer None 28 No answer None 77 No answer None 81 No answer None 110 No answer None 165 No answer None 194 No answer None 243 No answer None 312 No answer None 368 No answer None	232	No answer	None
159 No answer None 28 No answer None 77 No answer None 81 No answer None 110 No answer None 165 No answer None 194 No answer None 243 No answer None 312 No answer None 368 No answer None			<u>.</u>
28 No answer None 77 No answer None 81 No answer None 110 No answer None 165 No answer None 194 No answer None 243 No answer None 312 No answer None 368 No answer None	39	No answer	None
28 No answer None 77 No answer None 81 No answer None 110 No answer None 165 No answer None 194 No answer None 243 No answer None 312 No answer None 368 No answer None			<u>.</u>
77 No answer None 81 No answer None 110 No answer None 165 No answer None 194 No answer None 243 No answer None 312 No answer None 368 No answer None	159	No answer	None
77 No answer None 81 No answer None 110 No answer None 165 No answer None 194 No answer None 243 No answer None 312 No answer None 368 No answer None			
81 No answer None 110 No answer None 165 No answer None 194 No answer None 243 No answer None 312 No answer None 368 No answer None			
110 No answer None 165 No answer None 194 No answer None 243 No answer None 312 No answer None 368 No answer None			
165 No answerNone194 No answerNone243 No answerNone312 No answerNone368 No answerNone			
194 No answerNone243 No answerNone312 No answerNone368 No answerNone			
243 No answerNone312 No answerNone368 No answerNone			
312 No answerNone368 No answerNone			
368 No answer None			
202 No anatura			
Josino ariswer Inone	383	No answer	None

400	No answer	None
458	No answer	None
10	No answer	None
163	No answer	None
442	No answer	None
459	No answer	None
207	No consum	Nico
	No answer	None
508	No answer	None
298	No answer	None
530	No answer	None
366	No answer	None
199	No answer	None
239	No answer	None
95	No answer	None
511	No answer	None
65	No answer	None
575	No answer	None
384	No answer	None
470	No answer	None

Question 23: What new activities, programs or services would

answered question 498 skipped question 642

Child	(2-5)	
Answer Options	Response Count	Response Percent
No Suggestion	43	20.0%
Sports	30	14.0%
Gymnastics	21	9.8%
Art	17	7.9%
Swimming	17	7.9%
Other	16	7.4%
Dance	15	7.0%
Preschool	14	6.5%
Martial Arts	9	4.2%
Mommy & Me Classes	8	3.7%
Fitness	5	2.3%
Music	5	2.3%
After school care/child care	4	1.9%
Performing Arts	4	1.9%
After school care/child care	4	1.9%
Language	3	1.4%
TOTAL	215	

Youth (6-12)			
Answer Options	Response Count	Response Percent	
Sports	73	23.7%	
No suggestion	40	13.0%	
Other	30	9.7%	
Art	25	8.1%	
Gymnastics	24	7.8%	
Swimming	19	6.2%	
Music	18	5.8%	
Fitness	17	5.5%	
Martial Arts	12	3.9%	
Dance	11	3.6%	
Cooking	10	3.2%	
Language	7	2.3%	
Camps	5	1.6%	
Performing Arts	5	1.6%	
Special Needs	5	1.6%	
Water Sports	4	1.3%	
After School Care	2	0.6%	
Preschool	1	0.3%	
TOTAL	308	_	

Teens (13-17)			
Answer Options	Response Count	Response Percent	
Sports	44	26.2%	
No Suggestion	29	17.26%	
Other	26	15.5%	
Art	12	7.1%	
Fitness	12	7.1%	
Music	7	4.2%	
Language	6	3.6%	
Cooking	5	3.0%	
Dance	5	3.0%	
Swimming	5	3.0%	
Water Sports	5	3.0%	
Gymnastics	4	2.4%	
Camps	2	1.2%	
Performing Arts	2	1.2%	
Martial Arts	1	0.6%	
Categories	1	0.6%	
Special Needs	1	0.6%	
After School	1	0.6%	
TOTAL	168		

Α	dult	
Answer Options	Response Count	Response Percent
Fitness	65	23.8%
No Suggestion	59	21.6%
Sports	52	19.0%
Other	23	8.4%
Dance	15	5.5%
Art	14	5.1%
Swimming	13	4.8%
Language	8	2.9%
Music	6	2.2%
Martial Arts	6	2.2%
Water Sports	4	1.5%
Special Needs	3	1.1%
Cooking	2	0.7%
Gymnastics	2	0.7%
Performing Arts	1	0.4%
TOTAL	273	

Older /	Adult	
Answer Options	Response Count	Response Percent
No Suggestion	54	35.3%
Fitness	27	17.6%
Other	25	16.3%
Sports	13	8.5%
Art	12	7.8%
Swimming	8	5.2%
Dance	6	3.9%
Cooking	2	1.3%
Music	2	1.3%
Special Needs	2	1.3%
Water Sports	1	0.7%
Language	1	0.7%
TOTAL	153	

Similar to	Number	Child (2-5) Infantes (2-5)	Categories
177 quality, affordable child care 383 after school care After school care/Child c 48 Day care so the parents can take Zumba classes After school care/Child c 470 Art Art 471 Paint Art 178 Paint Art 471 Ceramic arts Ant 471 Ceramic arts Ant 471 Ceramic arts Ant 471 Ceramic arts Ant 471 Art 471 Art 471 Art 471 Art 472 Art 473 Art 473 Art 474 Art 475 Art 475 Art 477 Art 478 Art 479 Art 479 Art 479 Art 479 Art 470 Art 4	Tamboi	Office (2-0) inferitos (2-0)	
177 quality, affordable child care 383 after school care After school care/Child c 48 Day care so the parents can take Zumba classes After school care/Child c 470 Art Art 471 Paint Art 178 Paint Art 471 Ceramic arts Ant 471 Ceramic arts Ant 471 Ceramic arts Ant 471 Ceramic arts Ant 471 Art 471 Art 471 Art 471 Art 472 Art 473 Art 473 Art 474 Art 475 Art 475 Art 477 Art 478 Art 479 Art 479 Art 479 Art 479 Art 470 Art 4			
177 quality, affordable child care 383 after school care After school care/Child c 48 Day care so the parents can take Zumba classes After school care/Child c 470 Art Art 471 Paint Art 178 Paint Art 471 Ceramic arts Ant 471 Ceramic arts Ant 471 Ceramic arts Ant 471 Ceramic arts Ant 471 Art 471 Art 471 Art 471 Art 472 Art 473 Art 473 Art 474 Art 475 Art 475 Art 477 Art 478 Art 479 Art 479 Art 479 Art 479 Art 470 Art 4			
177 quality, affordable child care 383 after school care After school care/Child c 48 Day care so the parents can take Zumba classes After school care/Child c 470 Art Art 471 Paint Art 178 Paint Art 471 Ceramic arts Ant 471 Ceramic arts Ant 471 Ceramic arts Ant 471 Ceramic arts Ant 471 Art 471 Art 471 Art 471 Art 472 Art 473 Art 473 Art 474 Art 475 Art 475 Art 477 Art 478 Art 479 Art 479 Art 479 Art 479 Art 470 Art 4	115	Child care	After school care/child care
338 after school care After school care/child of 48 by care so the parents can take Zumba classes 470 Art 471 Art 471 Art 472 Art 473 Paint 474 Art 475 Paint 475 Art 476 Art 477 Art 477 Art 477 Art 478 Art 479 Art 479 Art 470 Art 471 Ceramic arts 471 Art 471 Ceramic arts 471 Art 472 Art 473 Art 473 Art 474 Art 475 Art 476 Arts 477 Art 478 Art 479 Art 479 Art 479 Art 479 Art 470 Art 471 Art 471 Art 472 Art 473 Art 474 Art 475 Art 475 Art 477		onid date	7 that correct care/ornia care
338 after school care After school care/child of 48 by care so the parents can take Zumba classes 470 Art 471 Art 471 Art 472 Art 473 Paint 474 Art 475 Paint 475 Art 476 Art 477 Art 477 Art 477 Art 478 Art 479 Art 479 Art 470 Art 471 Ceramic arts 471 Art 471 Ceramic arts 471 Art 472 Art 473 Art 473 Art 474 Art 475 Art 476 Arts 477 Art 478 Art 479 Art 479 Art 479 Art 479 Art 470 Art 471 Art 471 Art 472 Art 473 Art 474 Art 475 Art 475 Art 477	177	quality, affordable child care	After school care/child care
420 Art 178 Paint 178 Paint 178 Paint 178 Paint 178 Paint 178 Paint 179 Paint 170 Pain			
420 Art 178 Paint Art 178 Paint Art 165 arts & crafts Art 411 Ceramic arts Art 412 Ceramic arts Art 413 Ceramic arts Art 413 Art 414 Ceramic arts Art 415 Art 416 Art 417 Art 417 Art 417 Art 418 Art 418 Family Art Art 418 Family Art Art 419 Art 419 Art 419 Art 410 Art 411 Art, swimming, gymnastics Art 410 Art 411 Art, swimming, gymnastics Art 410 Art 411 Art, swimming, gymnastics Art 410 art, music, social programs, sports intro Art 410 art, music, social programs, sports intro Art 411 Brain Art 411 Brain Art 412 Art 413 Brain Art 414 Art 415 Brain Art 416 Brain Art 417 Brain Art 417 Brain Art 418 Brain Art 419 Jess, sorts, crafts Art 419 Jess, arts, finess Art 410 Dance 410 Dance 410 Dance 410 Dance 411 Dance Ballet folkiorico, Basketball or other sports programs - from my understanding these start at 411 Brain			
178 Paint			
165 arts & crafts 411 Ceramic arts 404 arts and crafts Art 404 arts and crafts Art 306 Arts, creative classes Art 318 Family Art 176 Arts Art 318 Family Art 182 0 Art 181 141 Art, swimming, gymnastics Art 407 art, music, social programs, sports intro Art 181 arts & reading 320 Camps & Art classes to include Kindergarten (5 Year olds), Theatre classes Art 312 Camps & Art classes to include Kindergarten (5 Year olds), Theatre classes Art 312 Camps & Art classes to include Kindergarten (5 Year olds), Theatre classes Art 320 More art or abc fun 411 Dance Art 412 Dance 413 Dance 414 Dance 415 Dance 416 Dance 417 Dance 418 Dance 419 Dance 419 Dance 410 Dance 410 Dance 410 Dance 411 Dance 411 Dance 412 Dance 413 Dance 414 Dance 415 Dance 416 Dance 417 Dance 418 Dance 419 Dance 419 Dance 410 Dance 410 Dance 410 Dance 411 Dance 411 Dance 412 Dance 413 Dance 414 Dance 415 Dance 416 Dance 417 Dance 418 Dance 419 Dance 419 Dance 410 Dance 410 Dance 410 Dance 411 Dance 411 Dance 412 Dance 413 Dance 414 Dance 415 Dance 416 Dance 417 Dance 418 Dance 419 Dance 419 Dance 410 Dance 410 Dance 410 Dance 411 Dance 411 Dance 412 Dance 413 Dance 414 Dance 415 Dance 416 Dance 417 Dance 418 Dance 419 Dance 419 Dance 410 Dance 410 Dance 410 Dance 411 Dance 412 Dance 413 Dance 414 Dance 415 Dance 416 Dance 417 Dance 418 Dance 419 Dance 419 Dance 419 Dance 410 Dance 410 Dance 410 Dance 411 Dance 412 Dance 413 Dance 414 Dance 415 Dance 416 Dance 417 Dance 418 Dance 419 Dance 419 Dance 419 Dance 410 Dance 410 Dance 410 Dance 411 Dance 411 Dance 412 Dance 413 Dance 414 Dance 415 Dance 415 Dance 416 Dance 417 Dance 418 Dance 419 Dance 419 Dance 419 Dance 410 Dance 410 Dance 410 Dance 411 Dance 411 Dance 412 Dance 413 Dance 414 Dance 415 Dance 415 Dance 416 Dance 417 Dance 418 Dance 419 Dance 419 Dance 410 Dance 411 Dance 411 Dance 412 Dance 413 Dance 414 Dance 415 Dance 415 Dance 416 Dance 417 Dance 418 D			
411 Ceramic arts 404 arts and crafts 306 Arts, creative classes Art 318 Family Art Art 407 art, swimming, gymnastics Art 407 art, music, social programs, sports intro Art 407 art, music, social programs, sports intro Art 418 Tats & reading Art 419 Art 419 Art 420 Music, art Art 410 Tats, second programs, sports intro Art 411 Tats are ading Art 412 EMore art or abc fun Art 419 Yes, sports, crafts Art 419 Yes, arts, fitness Art 419 Dance Art 410 Dance Art 411 Dance Dance 418 Idance Art 411 Dance Dance 418 Idance Ballet folklorico, Basketball or other sports programs - from my understanding these start at 419 S-12 yo. 385 Dance, Swim Dance 318 Hip Hop Dance, Cheerleading, Hula Dance 319 Hip Hop Dance, Cheerleading, Hula Dance 319 Ihip Hop Dance 319 Ihip Hop Dance 319 Ihip Hop Dance 319 Dance 319 Imake Artse, hip hop & tap dancing 310 Dance 310 Ilmusic and dance, folklorico, yoga, soccer 419 Ilmusic and dance, folklorico, yoga, soccer 420 Ilmusic and dance, folklorico, yoga, soccer 430 Ilmusic and dance, folklorico, yoga, soccer 440 Ilmusic and dance, folklorico, yoga, soccer 440 Ilmusic and dance, folklorico, yoga, soccer 441 Ilmusic and dance, folklorico, yoga, soccer 442 Ilmusic and dance, folklorico, yoga, soccer 444 Ilmusic and dance, folklorico, yoga, soccer 545 Ilmusic and dance, folklorico, yoga, soccer 546 Ilmusic and dance, folklorico, yoga, soccer 547 Ilmusic and dance, folklorico, yoga, soccer 548 Ilmusic and dance, folklorico, yoga, soccer 549 Ilmusic and dance, folklorico, yoga, soccer 549 Ilmusic and dance and ance, folklorico, yoga, soccer 549 Ilmusic and dance ance, folklorico, yoga, soccer 541 Ilmusic and dance ance, folk			
404 arts and crafts 360 Arts, creative classes Art 176 Arts Art 318 Family Art 319 Family Art 319 Family Art 319 Family Art 319 Family Art 310 Family Art 311 Family Art 311 Family Art 311 Family Art 312 Family Art 313 Family Art 314 Family Art 315 Family Art 316 Family Art 317 Family Art 317 Family Art 318 Family Art 319 Family Art 310 Family Art 311 Family Art 311 Family Art 311 Family Art 312 Family Art 313 Family Art 314 Family Art 315 Family Art 315 Family Art 316 Family Art 317 Family Art 318 Family Art 318 Family Art 318 Family Art 318 Family Art 319 Family Art 310 Family Art 311 Family Art 311 Family Art 311 Family Art 312 Family Art 313 Family Art 314 Family Art 315 Family Art 315 Family Art 316 Family Art 317 Family Art 317 Family Art 318 Family Art 31			
360 Arts, creative classes Art 178 Arts Art 179 Art 170 Art 171 Art, swimming, gymnastics Art 170 Art 170 Art 170 Art 171 Art 17			
176 Arts 318 Family Art 319 QArt 314 Art, swimming, gymnastics Art 326 Music, art Art 407 art, music, social programs, sports intro Art 407 art, music, social programs, sports intro Art 319 arts & reading Art 322 Camps & Art classes to include Kindergarten (5 Year olds), Theatre classes Art 328 More art or abc fun Art 329 (Samps & Art classes to include Kindergarten (5 Year olds), Theatre classes Art 320 More art or abc fun Art 321 (Yes, sports, crafts Art 321 (Yes, sports, crafts Art 334 More dance class times Dance 188 dance Dance 188 dance Ballet folklorico, Basketball or other sports programs - from my understanding these start at 291 6-12 yo. Dance Ballet folklorico, Basketball or other sports programs - from my understanding these start at 291 6-12 yo. Dance 385 Dance, Swim Dance 301 Hip hop Dance, Cheerleading, Hula Dance 305 Hip hop Dance, Cheerleading, Hula Dance 306 Hip hop Dance, Cheerleading, Hula Dance 307 More dance timessage in morning Dance 308 Dance 309 More dance timessage in morning Dance 301 Music and dance, folklorico, yoga, soccer 302 Dance 303 Music and finess for infants ages (1-4) Fitness 304 Better children's gym Fitness 305 Mymnastics 445 Gymnastics 446 Gymnastics 347 Gymnastics 348 Gymnastics 349 Gymnastics 349 Gymnastics 340 Gymnastics 340 Gymnastics 341 Gymnastics 343 Gymnastics 344 Gymnastics 345 Gymnastics 346 Gymnastics 347 Gymnastics 348 Gymnastics 349 Gymnastics 340 Gymnastics 341 Gymnastics 341 Gymnastics 342 Hythmic gymnastics 343 Gymnastics 344 Gymnastics 345 Gymnastics 346 Gymnastics 347 Gymnastics 348 Gymnastics 349 Gymnastics 340 Gymnastics 341 Gymnastics 341 Gymnastics 342 Hythmic gymnastics 343 Gymnastics 344 Art, swimming, gymnastics 345 Gymnastics 346 Gymnastics 347 Gymnastics 348 Gymnastics 349 Gymnastics 349 Gymnastics 340 Gymnastics 341 Gymnastics 341 Gymnastics 341 Gymnastics 341 Gymnastics 342 Hythrim Gymnastics 343 Gymnastics			
318 Family Art 182 Art 182 Art 184 Art, swimming, gymnastics Art 264 Music, art Art 407 art, music, social programs, sports intro Art 181 arts & reading Art 322 Camps & Art classes to include Kindergarten (5 Year olds), Theatre classes Art 220 More art or abot fun 220 Yes, sports, crafts Art 210 Yes, sports, crafts Art 210 Yes, arts, fitness Art 211 Jance Dance Da			Art
181 141 Art 141 Art Art 264 Music, art Art 407 art, music, social programs, sports intro Art 181 arts & reading Art 322 Camps & Art classes to include Kindergarten (5 Year olds), Theatre classes Art 226 More art or abc fun Art 210 Yes, sports, crafts Art 479 yes, arts, fitness Art 344 More dance class times Dance 441 Dance Dance 168 dance Dance 431 mexican dance, jazz, ballet, hip hop, sports-soccer, basketball, karate Dance Ballet folklorico, Basketball or other sports programs - from my understanding these start at Dance 2916-1-2yo. Dance Dance 385 Dance, Swim Dance 50 Hip hop Dance 361 Hip Hop Dance, Cheerleading, Hula Dance Dance 307 More dance timessage in morning Dance 307 More dance timessage in morning Dance 343 ballet Dance 345 Tumbling and dance Dance 346 Hyes, dance, folklorico, yoga, soccer Dance <			Art
141 Art, swimming, gymnastics Art 264 Music, art 407 art, music, social programs, sports intro Art 181 arts & reading Art 322 Camps & Art classes to include Kindergarten (5 Year olds), Theatre classes Art 226 More art or abe fun Art 210 Yes, sports, crafts Art 479 yes, arts, fitness Art 479 yes, arts, fitness Art 474 Dance Dance 463 mexican dance, jazz, ballet, hip hop, sports-soccer, basketball, karate Dance Ballet folklorico, Basketball or other sports programs - from my understanding these start at 291 6-12 yo. Dance 385 Dance, Swim Dance 361 Hip Hop Dance, Cheerleading, Hula Dance 361 Hip Hop Dance, Cheerleading, Hula Dance 363 Hip Hop dance timessage in morning Dance 361 Hip hop dance timessage in morning Dance 362 Dance 363 Jallet Dance 364 Yes, dance classes Dance Dance 365 Variate, hip hop & tap dancing Dance 366 Dance 367 Karate, hip hop & tap dancing Dance 368 Dance 369 Campain of the sports programs - from my understanding these start at Dance 367 Karate, hip hop & tap dancing Dance 368 Limbing and dance Dance 369 Dance 360 Dance 370 More dance timessage in morning Dance 371 Music and dance, folklorico, yoga, soccer Dance 372 Gym Fitness 373 Gym Fitness 374 Gymnastics 375 Gymnastics 376 Gymnastics 377 Gymnastics 378 Gymnastics 379 Gymnastics 370 Gymnastics 371 Gymnastics 371 Gymnastics 372 Gymnastics 373 Gymnastics 374 Gymnastics 375 Gymnastics 376 Gymnastics 377 Gymnastics 377 Gymnastics 378 Gymnastics 379 Gymnastics 370 Gymnastics 370 Gymnastics 371 Gymnastics 371 Gymnastics 372 Gymnastics 373 Gymnastics 374 Gymnastics 375 Gymnastics 375 Gymnastics 376 Gymnastics 377 Gymnastics 377 Gymnastics 377 Gymnastics 378 Gymnastics 379 Gymnastics 379 Gymnastics 370 Gymnastics	318	Family Art	Art
264 Music, art 407 art, music, social programs, sports intro 4rt 407 art, music, social programs, sports intro 181 arts & reading 322 Camps & Art classes to include Kindergarten (5 Year olds), Theatre classes Art 226 More art or abc fun Art 210 Yes, sports, crafts Art 479 Yes, sports, crafts Art 479 Yes, sris, fitness Art 479 Yes, sris, fitness Art 471 Dance Dance Dance 441 Dance 443 Mexican dance, jazz, ballet, hip hop, sports-soccer, basketball, karate Dance Ballet folklorico, Basketball or other sports programs - from my understanding these start at 291 6-12 yo. 385 Dance, Swim Dance 381 Hip Hop Dance, Cheerleading, Hula Dance 391 Hip Hop Dance, Cheerleading, Hula Dance 391 Hip Hop Dance, Cheerleading, Hula Dance 3937 Karate, hip hop & tap dancing Dance 3937 More dance timessage in morning Dance 3938 Jallet Dance 3937 Jumbling and dance 464 Yes, dance classes Dance 490 Yes, dance, closkorico, yoga, soccer Dance 490 Yes, dance, gymnastics, acting, karate Jonce 397 Gym Fitness 397 Gym Fitness 397 Gym Fitness 479 Yes, arts, fitness Gymnastics 449 Gymnastics Gymnastics Gymnastics 194 Gymnastics Gymnastics Gymnastics Gymnastics 195 Gymnastics Gymnastics Gymnastics Jumbling and dance Gymnastics Jumbling and dance Gymnastics Gymnastics Jumbling and dance Gymnastics Gymnastics Gymnastics Jumbling and dance Gymnastics Gymnastics Gymnastics Jumbling and dance Gymnastics	182	0	Art
264 Music, art 407 art, music, social programs, sports intro 4rt 407 art, music, social programs, sports intro 181 arts & reading 322 Camps & Art classes to include Kindergarten (5 Year olds), Theatre classes Art 226 More art or abc fun Art 210 Yes, sports, crafts Art 479 Yes, sports, crafts Art 479 Yes, sris, fitness Art 479 Yes, sris, fitness Art 471 Dance Dance Dance 441 Dance 443 Mexican dance, jazz, ballet, hip hop, sports-soccer, basketball, karate Dance Ballet folklorico, Basketball or other sports programs - from my understanding these start at 291 6-12 yo. 385 Dance, Swim Dance 381 Hip Hop Dance, Cheerleading, Hula Dance 391 Hip Hop Dance, Cheerleading, Hula Dance 391 Hip Hop Dance, Cheerleading, Hula Dance 3937 Karate, hip hop & tap dancing Dance 3937 More dance timessage in morning Dance 3938 Jallet Dance 3937 Jumbling and dance 464 Yes, dance classes Dance 490 Yes, dance, closkorico, yoga, soccer Dance 490 Yes, dance, gymnastics, acting, karate Jonce 397 Gym Fitness 397 Gym Fitness 397 Gym Fitness 479 Yes, arts, fitness Gymnastics 449 Gymnastics Gymnastics Gymnastics 194 Gymnastics Gymnastics Gymnastics Gymnastics 195 Gymnastics Gymnastics Gymnastics Jumbling and dance Gymnastics Jumbling and dance Gymnastics Gymnastics Jumbling and dance Gymnastics Gymnastics Gymnastics Jumbling and dance Gymnastics Gymnastics Gymnastics Jumbling and dance Gymnastics	141	Art , swimming, gymnastics	Art
407 art, music, social programs, sports intro Art 181 arts & reading Art 322 Camps & Art classes to include Kindergarten (5 Year olds), Theatre classes Art 226 More art or abc fun Art 471 472 472 473 474 475 475 475 477 479		0.07	
181 arts & reading Art 322 Camps & Art classes to include Kindergarten (5 Year olds), Theatre classes Art 226 More art or abc fun Art 210 Yes, sports, crafts Art 479 yes, arts, fitness Art 344 More dance class times Dance 441 Dance Dance 188 dance Dance 463 mexican dance, jazz, ballet, hip hop, sports-soccer, basketball, karate Dance Ballet folklorice, Basketball or other sports programs - from my understanding these start at Dance 385 Dance, Swim Dance 50 Hip hop Dance 361 Hip Hop Dance, Cheerleading, Hula Dance Dance 375 Karate, hip hop & tap dancing Dance 307 More dance timessage in morning Dance 352 Tumbling and dance Dance 352 Tumbling and dance Dance 364 byes, dance classes Dance 307 Music and dance, folklorico, yoga, soccer Dance 490 yes, dance, gymnastics, acting, karate Dance 397 Cym Fitness 397 Gym Fitness 397 Health and fitness for infants ages (1-4) Fitness 398 Better children's gym Fitness 399 Gymnastics Gymnastics 391 Music and dance, folklorico, yoga, soccer Gym			
322 Camps & Art classes to include Kindergarten (5 Year olds), Theatre classes Art			
226 More art or abc fun Art 210 Yes, sports, crafts Art 479 yes, arts, fitness Art 344 More dance class times Dance 441 Dance Dance 463 mexican dance, jazz, ballet, hip hop, sports-soccer, basketball, karate Dance Ballet folklorico, Basketball or other sports programs - from my understanding these start at Dance 291 6-12 yo. Dance 385 Dance, Swim Dance 361 Hip hop Dance 361 Hip Hop Dance, Cheerleading, Hula Dance Dance 375 Karate, hip hop & tap dancing Dance 307 More dance timessage in morning Dance 352 Tumbling and dance Dance 464 yes, dance classes Dance 301 Music and dance, folklorico, yoga, soccer Dance 490 yes, dance, gymnastics, acting, karate Dance 397 Gym Fitness 279 health and fitness for infants ages (1-4) Fitness 301 Music and dance, folklorico, yoga, soccer Fitness 301 Music and dance, folklorico, yoga, soccer Fitness 301 Music sund dance, folklorico, yoga, soccer Fitness 301 Music and dance, folklorico, yoga, soccer Gymnastics 301 Music and dance, folklorico, yoga, soccer Gymnastics 302 dymnastics Gymnas			
210 Yes, sports, crafts 479 yes. arts, fitness Art 479 yes. arts, fitness Art Art 479 yes. arts, fitness Art			
479 yes. arts, fitness 344 More dance class times Att 344 More dance class times Dance Dance 168 dance Ballet folklorico, Basketball or other sports programs - from my understanding these start at 291 6-12 yo. 385 Dance, Swim Dance 50 Hip Hop Dance, Cheerleading, Hula Dance 375 Karate, hip hop & tap dancing Dance 375 Karate, hip hop & tap dancing Dance 376 Yes, dance classes Tumbling and dance 490 yes, dance, gymnastics, acting, karate 379 Wes, arts, fitness 370 More dance timessage in morning Dance 490 yes, dance, gymnastics, acting, karate 379 Gym Fitness 370 More dance times for infants ages (1-4) Better children's gym Fitness 371 Music and dance, folklorico, yoga, soccer Dance 490 yes, dance, gymnastics, acting, karate Ballet children's gym Fitness 371 Music and dance, folklorico, yoga, soccer Dance 490 yes, dance, gymnastics, acting, karate Ballet children's gym Fitness 379 Hitness 370 More dance timessage in morning Gymnastics 479 yes, arts, fitness Fitness 371 Gymnastics Gymnastics 372 Gymnastics Gymnastics 373 Gymnastics Gymnastics 374 Gymnastics Gymnastics 375 Gymnastics Gymnastics Gymnastics Gymnastics Gymnastics Gymnastics Tumbling and dance Gymnastics Gymnastics Gymnastics Tumbling and dance Gymnastics			
344 More dance class times 441 Dance 463 mexican dance, jazz, ballet, hip hop, sports-soccer, basketball, karate Ballet folklorico, Basketball or other sports programs - from my understanding these start at 21 6-12 yo. 385 Dance, Swim Dance 50 Hip hop Dance 375 Karate, hip hop & tap dancing More dance timessage in morning Dance 3361 Hij Hop Dance, Cheerleading, Hula Dance 377 More dance timessage in morning Dance 337 More dance timessage in morning Dance 343 ballet Dance 344 ballet Dance 352 Tumbling and dance 464 yes, dance classes Dance 369 Music and dance, folklorico, yoga, soccer 490 yes, dance, gymnastics, acting, karate 279 health and fitness for infants ages (1-4) Better children's gym Fitness 371 Music and dance, folklorico, yoga, soccer 479 yes. arts, fitness 371 Music and dance, folklorico, yoga, soccer 479 yes. arts, fitness 371 Music and dance, folklorico, yoga, soccer 479 yes. arts, fitness 371 Gymnastics 479 gymnastics Gymnastics 371 Gymnastics Gymnastics 372 Gymnastics Gymnastics 373 Gymnastics Gymnastics 374 Gymnastics Gymnastics 375 Gymnastics Gymnastics Gymnastics Tumbling and dance Gymnastics Tumbling and dance Gymnastics Gymnastics Tumbling, gymnastics Gymnastics Gymnastics Tumbling and dance Gymnastics Gymnastics Gymnastics Tumbling and dance Gymnastics Gymnastics Gymnastics Gymnastics Gymnastics Tumbling and dance Gymnastics			
441 Dance 168 dance 168 dance 169 dance 160 dance 160 dance 161 mexican dance, jazz, ballet, hip hop, sports-soccer, basketball, karate 161 mexican dance, jazz, ballet, hip hop, sports-soccer, basketball, karate 162 place 163 mexican dance, jazz, ballet, hip hop, sports-soccer, basketball, karate 164 place 165 place 165 place 165 place 165 place 166 place 166 place 166 place 167 place 167 place 167 place 168 plac			
168 dance			
### ### ##############################			Dance
Ballet folklorico, Basketball or other sports programs - from my understanding these start at 291 6-12 yo. 385 Dance, Swim Dance 50 Hip hop Dance 361 Hip Hop Dance, Cheerleading, Hula Dance 375 Karate, hip hop & tap dancing Dance 337 More dance timessage in morning Dance 343 ballet Dance 352 Tumbling and dance 464 yes, dance classes Dance 490 yes, dance, gymnastics, acting, karate Dance 397 Gym Fitness 279 health and fitness for infants ages (1-4) Fitness 479 yes. arts, fitness Fitness 301 Music and dance, folklorico, yoga, soccer Fitness 479 yes. arts, fitness 479 yes. arts, fitness 301 Music and dance, folklorico, yoga, soccer 490 yes, dance dasses Dance 397 Gym Fitness 278 health and fitness for infants ages (1-4) Fitness 479 yes. arts, fitness 479 yes. arts, fitness 479 gymnastics Gymnastics 479 Gymnastics 480 Gymnastics 490 Gymnastics 490 Gymnastics 311 Gymnastics 494 Gymnastics 495 Gymnastics 495 Gymnastics 497 Gymnastics 497 Gymnastics 498 Gymnastics 499 Gymnastics 490 Gymnastics 490 Gymnastics 491 Gymnastics 495 Gymnastics 497 Gymnastics 497 Gymnastics 498 Gymnastics 499 Gymnastics 490 Gymnastics 490 Gymnastics 491 Gymnastics 491 Gymnastics 491 Gymnastics 492 Gymnastics 493 Gymnastics 494 Gymnastics 495 Gymnastics 497 Gymnastics 497 Gymnastics 498 Gymnastics 498 Gymnastics 499 Gymnastics 490 Gymnastics 490 Gymnastics 490 Gymnastics 490 Gymnastics 490 Gymnastics 491 Art , swimming, gymnastics 494 Gymnastics 494 Gymnastics 495 Gymnastics 495 Gymnastics 497 Gymnastics			Dance
291 6-12 yo. 385 Dance, Swim Dance 50 Hip hop Dance 361 Hip Hop Dance, Cheerleading, Hula Dance 375 Karate, hip hop & tap dancing Dance 376 More dance timessage in morning Dance 377 More dance timessage in morning Dance 387 Tumbling and dance Dance 388 Dance 389 Dance 390 Dance 391 Music and dance, folklorico, yoga, soccer Dance 391 Music and dance, folklorico, yoga, soccer Dance 397 Gym Fitness 398 Better children's gym Fitness 304 Better children's gym Fitness 305 Music and dance, folklorico, yoga, soccer Fitness 306 Music and dance, folklorico, yoga, soccer Fitness 307 More Fitness 308 Better children's gym Fitness 309 Gymnastics Fitness 310 Music and dance, folklorico, yoga, soccer Fitness 311 Gymnastics Gymnastics Gymnastics 311 Gymnastics Gymnastics Gymnastics 311 Gymnastics	463	mexican dance, jazz, ballet, hip hop, sports-soccer, basketball, karate	Dance
291 6-12 yo. 385 Dance, Swim Dance 50 Hip hop Dance 361 Hip Hop Dance, Cheerleading, Hula Dance 375 Karate, hip hop & tap dancing Dance 376 More dance timessage in morning Dance 377 More dance timessage in morning Dance 387 Tumbling and dance Dance 388 Dance 389 Dance 390 Dance 391 Music and dance, folklorico, yoga, soccer Dance 391 Music and dance, folklorico, yoga, soccer Dance 397 Gym Fitness 398 Better children's gym Fitness 304 Better children's gym Fitness 305 Music and dance, folklorico, yoga, soccer Fitness 306 Music and dance, folklorico, yoga, soccer Fitness 307 More Fitness 308 Better children's gym Fitness 309 Gymnastics Fitness 310 Music and dance, folklorico, yoga, soccer Fitness 311 Gymnastics Gymnastics Gymnastics 311 Gymnastics Gymnastics Gymnastics 311 Gymnastics		Ballet folklorico, Basketball or other sports programs - from my understanding these start at	
385 Dance, Swim 50 Hip hop Dance 361 Hip Hop Dance, Cheerleading, Hula Dance 361 Hip Hop Dance, Cheerleading, Hula Dance 375 Karate, hip hop & tap dancing Dance 307 More dance timessage in morning Dance 343 ballet Dance 352 Tumbling and dance 464 yes, dance classes Dance 301 Music and dance, folklorico, yoga, soccer Dance 490 yes, dance, gymnastics, acting, karate Dance 397 Gym Fitness 279 health and fitness for infants ages (1-4) Fitness 304 Better children's gym Fitness 479 yes. arts, fitness Gymnastics 449 Gymnastics 194 Gymnastics 194 Gymnastics 263 imbling.gymnastic, tee ball soccer 391 Gymnastics 392 (fymnastics 393 Gymnastics 394 Gymnastics 395 Gymnastics 396 Gymnastics 397 Gymnastics 398 Gymnastics 399 Gymnastics 399 Gymnastics 390 Gymnastics 390 Gymnastics 390 Gymnastics 390 Gymnastics 391 Gymnastics 391 Gymnastics 392 Gymnastics 3932 frythmic gymnastics 3932 Gymnastics 3932 Gymnastics 3932 Gymnastics 3932 Gymnastics 3933 Gymnastics 3934 Gymnastics 3935 Gymnastics 3936 Gymnastics 3937 Gymnastics 3937 Gymnastics 3938 Gymnastics 3939 Gymnastics 3940 Gymnastics 395 Gymnastics 395 Gymnastics 396 Gymnastics 397 Gymnastics 397 Gymnastics 398 Gymnastics 398 Gymnastics 399 Gymnastics 399 Gymnastics 390 Gymnastics			Dance
Better children's gym			Dance
361 Hip Hop Dance, Cheerleading, Hula Dance 375 Karate, hip hop & tap dancing 307 More dance timessage in morning 343 ballet 352 Tumbling and dance 364 yes, dance classes 301 Music and dance, folklorico, yoga, soccer 397 Gym 397 Gym 398 Better children's gym 479 yes, arts, fitness 301 Music and dance, folklorico, yoga, soccer 398 Gymnastics 399 Gymnastics 301 Music and dance, folklorico, yoga, soccer 397 Gym 498 Gymnastics 479 Jes, arts, fitness 301 Music and dance, folklorico, yoga, soccer 398 Fitness 399 Gymnastics 390 Gymnastics 390 Gymnastics 391 Gymnastics 391 Gymnastics 393 Gymnastics 394 Gymnastics 395 Gymnastics 396 Gymnastics 397 Gymnastics 398 Gymnastics 399 Gymnastics 390 Gymnastics 390 Gymnastics 390 Gymnastics 390 Gymnastics 391 Gymnastics 390 Gymnastics 391 Gymnastics 392 Tumbling gymnastic, tee ball soccer 397 Gymnastics 392 Gymnastics 393 Gymnastics 393 Gymnastics 394 Gymnastics 395 Gymnastics 397 Gymnastics 397 Gymnastics 398 Gymnastics 398 Gymnastics 399 Gymnastics 399 Gymnastics 391 Gymnastics 391 Gymnastics 392 Gymnastics 393 Gymnastics 394 Gymnastics 395 Gymnastics 397 Gymnastics 397 Gymnastics 398 Gymnastics 399 Gymnastics 398 Gymnastics 399 Gymnastics 398 Gymnastics 399 Gymnastics 391 Gymnastic			
375 Karate, hip hop & tap dancing 307 More dance timessage in morning 308 ballet 352 Tumbling and dance 364 yes, dance classes 365 Dance 376 Music and dance, folklorico, yoga, soccer 377 Music and dance, folklorico, yoga, soccer 387 Gym 388 Better children's gym 398 Fitness 399 yes. arts, fitness 390 Music and dance, folklorico, yoga, soccer 397 Gym 398 Fitness 399 yes. arts, fitness 399 yes. arts, fitness 310 Music and dance, folklorico, yoga, soccer 399 Gymnastics 310 Gymnastics 311 Gymnastics			
307 More dance timessage in morning 343 ballet 352 Tumbling and dance 364 yes, dance classes 301 Music and dance, folklorico, yoga, soccer 397 Gym 490 yes, dance, gymnastics, acting, karate 397 Gym 51 Fitness 279 health and fitness for infants ages (1-4) 479 yes. arts, fitness 479 yes. arts, fitness 301 Music and dance, folklorico, yoga, soccer 490 yes, arts, fitness 310 Music and dance, folklorico, yoga, soccer 490 yes. arts, fitness 311 Gymnastics 31			
343 ballet Dance 352 Tumbling and dance Dance 464 yes, dance classes Dance 301 Music and dance, folklorico, yoga, soccer Dance 490 yes, dance, gymnastics, acting, karate Dance 397 Gym Fitness 279 health and fitness for infants ages (1-4) Fitness 304 Better children's gym Fitness 479 yes. arts, fitness 301 Music and dance, folklorico, yoga, soccer Fitness 301 Music and dance, folklorico, yoga, soccer Fitness 310 Mysic and dance, folklorico, yoga, soccer Gymnastics 449 Gymnastics 449 Gymnastics 311 Gymnastics Gymnastics 311 Gym			
Tumbling and dance 464 yes, dance classes Dance 301 Music and dance, folklorico, yoga, soccer 490 yes, dance, gymnastics, acting, karate 397 Gym Fitness 279 health and fitness for infants ages (1-4) Better children's gym Fitness 304 Better children's gym Fitness 301 Music and dance, folklorico, yoga, soccer Fitness 301 Music and dance, folklorico, yoga, soccer Fitness 449 Gymnastics Gymnastics 194 Gymnastics; Acting! Gymnastics 274 gymnastics Gymnastics 445 Gymnastics Gymnastics 456 Gymnastics Gymnastics Gymnastics 317 Gymnastics Gymnastics Gymnastics Gymnastics Gymnastics Gymnastics Gymnastics Gymnastics Gymnastics 141 Gymnastics			
464yes, dance classesDance301Music and dance, folklorico, yoga, soccerDance490yes, dance, gymnastics, acting, karateDance397GymFitness279health and fitness for infants ages (1-4)Fitness304Better children's gymFitness479yes. arts, fitnessFitness301Music and dance, folklorico, yoga, soccerFitness449GymnasticsGymnastics194Gymnastics; Acting!Gymnastics311GymnasticsGymnastics274gymnasticsGymnastics445GymnasticsGymnastics321imbling,gymnastic, tee ball soccerGymnastics321flythmic gymnasticsGymnastics332rhythmic gymnasticsGymnasticsTumbling and danceGymnastics141Art , swimming, gymnasticsGymnastics104GymnasticsGymnastics			
301 Music and dance, folklorico, yoga, soccer 490 yes, dance, gymnastics, acting, karate 397 Gym Fitness 279 health and fitness for infants ages (1-4) Better children's gym Fitness 479 yes. arts, fitness 301 Music and dance, folklorico, yoga, soccer Fitness 301 Music and dance, folklorico, yoga, soccer Fitness 449 Gymnastics Gymnastics 194 Gymnastics 311 Gymnastics 311 Gymnastics Gymnastics 274 gymnastics Gymnastics 445 Gymnastics Gymnastics 263 timbling.gymnastic, tee ball soccer 361 Gymnastics 371 Gymnastics			
490yes, dance, gymnastics, acting, karateDance397GymFitness279health and fitness for infants ages (1-4)Fitness304Better children's gymFitness479yes. arts, fitnessFitness301Music and dance, folklorico, yoga, soccerFitness449GymnasticsGymnastics194GymnasticsGymnastics311GymnasticsGymnastics274gymnasticsGymnastics445GymnasticsGymnastics263timbling,gymnastic, tee ball soccerGymnastics341Gymnastics classes at montevalle /new pool near 91914 for lessonsGymnastics332rhythmic gymnasticsGymnasticsTumbling and danceGymnastics141Art, swimming, gymnasticsGymnastics104GymnasticsGymnastics			
397 Gym Fitness 279 health and fitness for infants ages (1-4) Fitness 304 Better children's gym Fitness 479 yes. arts, fitness Fitness 301 Music and dance, folklorico, yoga, soccer Fitness 449 Gymnastics Gymnastics 194 Gymnastics; Acting! Gymnastics 311 Gymnastics Gymnastics 274 gymnastics Gymnastics 445 Gymnastics 445 Gymnastics Gymnastics 263 timbling,gymnastic, tee ball soccer Gymnastics 331 Gymnastics classes at montevalle /new pool near 91914 for lessons Gymnastics 332 rhythmic gymnastics Tumbling and dance Gymnastics 141 Art , swimming, gymnastics			
279 health and fitness for infants ages (1-4) 304 Better children's gym Fitness 479 yes. arts, fitness 510 Music and dance, folklorico, yoga, soccer Fitness 449 Gymnastics Gymnastics Gymnastics 194 Gymnastics; Acting! Gymnastics 274 gymnastics Gymnastics 445 Gymnastics			
304 Better children's gym Fitness 479 yes. arts, fitness 301 Music and dance, folklorico, yoga, soccer Fitness 449 Gymnastics Gymnastics 194 Gymnastics; Acting! Gymnastics			
479 yes. arts, fitness 301 Music and dance, folklorico, yoga, soccer 449 Gymnastics 194 Gymnastics; Acting! 311 Gymnastics 274 gymnastics 445 Gymnastics 445 Gymnastics 445 Gymnastics 36 timbling,gymnastic, tee ball soccer 37 Gymnastics classes at montevalle /new pool near 91914 for lessons 37 Gymnastics 38 Gymnastics 39 Gymnastics 40 Gymnastics 41 Gymnastics 42 Gymnastics 43 Gymnastics 43 Gymnastics 44 Gymnastics 45 Gymnastics 47 Gymnastics 48 Gymnastics 49 Gymnastics 49 Gymnastics 40 Gymnastics 40 Gymnastics 41 Art , swimming, gymnastics 41 Gymnastics 41 Gymnastics 42 Gymnastics 43 Gymnastics 44 Gymnastics 45 Gymnastics 47 Gymnastics 48 Gymnastics 49 Gymnastics 49 Gymnastics 40 Gymnastics 40 Gymnastics 40 Gymnastics 40 Gymnastics 40 Gymnastics 41 Gymnastics 41 Gymnastics 42 Gymnastics 43 Gymnastics 44 Gymnastics 45 Gymnastics 47 Gymnastics 48 Gymnastics 49 Gymnastics 49 Gymnastics 40 Gymnastics 40 Gymnastics 40 Gymnastics 41 Gymnastics 41 Gymnastics 41 Gymnastics 41 Gymnastics			
301 Music and dance, folklorico, yoga, soccer 449 Gymnastics 194 Gymnastics; Acting! 311 Gymnastics 274 gymnastics 445 Gymnastics 445 Gymnastics 445 Gymnastics 341 Gymnastics 341 Gymnastics 341 Gymnastics 341 Gymnastics 341 Gymnastics classes at montevalle /new pool near 91914 for lessons 341 Gymnastics 342 rhythmic gymnastics 343 Gymnastics 344 Art , swimming, gymnastics 345 Gymnastics 346 Gymnastics 347 Gymnastics 348 Gymnastics 349 Gymnastics 340 Gymnastics 341 Gymnastics 341 Gymnastics 342 Gymnastics 343 Gymnastics 344 Gymnastics 345 Gymnastics 346 Gymnastics 347 Gymnastics 348 Gymnastics 349 Gymnastics 340 Gymnastics 341 Gymnastics 341 Gymnastics 342 Gymnastics 343 Gymnastics 344 Gymnastics 345 Gymnastics 346 Gymnastics 347 Gymnastics 348 Gymnastics 348 Gymnastics 349 Gymnastics 340 Gymnastics 340 Gymnastics 341 Gymnastics 341 Gymnastics 341 Gymnastics 342 Gymnastics 343 Gymnastics 344 Gymnastics 345 Gymnastics 346 Gymnastics 347 Gymnastics 348 Gymnastics 348 Gymnastics 348 Gymnastics 349 Gymnastics 340 Gymnastics 340 Gymnastics 341 Gymnastics 341 Gymnastics 341 Gymnastics 342 Gymnastics 343 Gymnastics 344 Gymnastics 345 Gymnastics 346 Gymnastics 347 Gymnastics 348 Gy	304	Better children's gym	Fitness
449 Gymnastics Gymnastics 194 Gymnastics; Acting! Gymnastics 311 Gymnastics Gymnastics 274 gymnastics Gymnastics 445 Gymnastics Gymnastics 263 timbling,gymnastic, tee ball soccer Gymnastics 341 Gymnastics classes at montevalle /new pool near 91914 for lessons Gymnastics 332 rhythmic gymnastics Gymnastics Tumbling and dance Gymnastics 141 Art , swimming, gymnastics Gymnastics 104 Gymnastics Gymnastics	479	yes. arts, fitness	Fitness
449 Gymnastics Gymnastics 194 Gymnastics; Acting! Gymnastics 311 Gymnastics Gymnastics 274 gymnastics Gymnastics 445 Gymnastics Gymnastics 263 timbling,gymnastic, tee ball soccer Gymnastics 341 Gymnastics classes at montevalle /new pool near 91914 for lessons Gymnastics 332 rhythmic gymnastics Gymnastics Tumbling and dance Gymnastics 141 Art , swimming, gymnastics Gymnastics 104 Gymnastics Gymnastics	301	Music and dance, folklorico, yoga, soccer	Fitness
194 Gymnastics; Acting! Gymnastics 311 Gymnastics Gymnastics 274 gymnastics Gymnastics 445 Gymnastics Gymnastics 263 timbling,gymnastic, tee ball soccer Gymnastics 341 Gymnastics classes at montevalle /new pool near 91914 for lessons Gymnastics 332 rhythmic gymnastics Gymnastics Tumbling and dance Gymnastics 141 Art , swimming, gymnastics Gymnastics 104 Gymnastics Gymnastics			Gymnastics
311 Gymnastics Gymnastics 274 gymnastics Gymnastics 445 Gymnastics Gymnastics 263 timbling,gymnastic, tee ball soccer Gymnastics 341 Gymnastics classes at montevalle /new pool near 91914 for lessons Gymnastics 332 rhythmic gymnastics Gymnastics Tumbling and dance Gymnastics 141 Art , swimming, gymnastics Gymnastics 104 Gymnastics Gymnastics			
274 gymnastics Gymnastics 445 Gymnastics Gymnastics 263 timbling,gymnastic, tee ball soccer Gymnastics 341 Gymnastics classes at montevalle /new pool near 91914 for lessons Gymnastics 332 rhythmic gymnastics Gymnastics Tumbling and dance Gymnastics 141 Art , swimming, gymnastics Gymnastics 104 Gymnastics Gymnastics			
445 Gymnastics Gymnastics 263 timbling,gymnastic, tee ball soccer Gymnastics 341 Gymnastics classes at montevalle /new pool near 91914 for lessons Gymnastics 332 rhythmic gymnastics Gymnastics Tumbling and dance Gymnastics 141 Art , swimming, gymnastics Gymnastics 104 Gymnastics Gymnastics			,
263 timbling,gymnastic, tee ball soccer 341 Gymnastics classes at montevalle /new pool near 91914 for lessons 332 rhythmic gymnastics Tumbling and dance Gymnastics			
341 Gymnastics classes at montevalle /new pool near 91914 for lessons Gymnastics 332 rhythmic gymnastics Gymnastics Tumbling and dance Gymnastics 141 Art , swimming, gymnastics Gymnastics 104 Gymnastics Gymnastics			
332 rhythmic gymnasticsGymnasticsTumbling and danceGymnastics141 Art , swimming, gymnasticsGymnastics104 GymnasticsGymnastics			<u> </u>
Tumbling and dance Gymnastics 141 Art , swimming, gymnastics Gymnastics 104 Gymnastics Gymnastics			<u> </u>
141Art , swimming, gymnasticsGymnastics104GymnasticsGymnastics			
104 Gymnastics Gymnastics			
166 gymnastics, mommy me classes and support Gymnastics	104	Gymnastics	Gymnastics
	166	gymnastics, mommy me classes and support	Gymnastics
272 more gymnastics Gymnastics			Gymnastics
442 Soccer, golf, swimming, basketball, baseball, tennis Gymnastics	2/21		
63 Soccer, gymnastics, reading, games, etc Gymnastics		Soccer, golf, swimming, basketball, baseball, tennis	Gymnastics

222	t hall aumnostics tumbling	Cympostics
	t-ball, gymnastics, tumbling Tumbling	Gymnastics
	tumbling	Gymnastics Gymnastics
310	art, golf, gymnastics, more cooking and craft classes FOR KINDERGARTENERSwe	Gymnastics
456	cannot go until after 3 pm!	Gymnastics
	Gymnastics, karate, swim lessons	Gymnastics
	yes, dance, gymnastics, acting, karate	Gymnastics
	Languages - French, Italian, etc.	
	language class	Language Language
	sports and language at 5pm	Language
	Martial Arts	Martial Arts
	Karate	Martial Arts
	Chess, tennis, judo	Martial Arts
	Judo	Martial Arts
	Karate, hip hop & tap dancing	Martial Arts
	More sports, karate,	Martial Arts
	mexican dance, jazz, ballet, hip hop, sports-soccer, basketball, karate	Martial Arts
	Gymnastics, karate, swim lessons	Martial Arts
	yes, dance, gymnastics, acting, karate	Martial Arts
	parent and child	Mommy & Me Classes
107	paront and only	Wildining a Mc Glasses
224	Mommy & me type classes	Mommy & Me Classes
	moning a netype diacece	incining a me classes
166	gymnastics, mommy me classes and support	Mommy & Me Classes
	Mom &Me	Mommy & Me Classes
	mommy and me activities on the weekend/after work hours	Mommy & Me Classes
	Mommy and me,	Mommy & Me Classes
	Mother and child yoga/excercise	Mommy & Me Classes
	mother/baby yoga	Mommy & Me Classes
		incinning a me classes
264	Music, art	Music
	music	Music
	music lessons	Music
	art, music, social programs, sports intro	Music
	Music and dance, folklorico, yoga, soccer	Music
458		No Suggestion
294	na	No Suggestion
457		No Suggestion
348	none	No Suggestion
32	Yes	No Suggestion
496	yes	No Suggestion
212	Yes	No Suggestion
317	N/A	No Suggestion
218		No Suggestion
40	No	No Suggestion
	Yes	No Suggestion
	Yes, all necessary	No Suggestion
	Any	No Suggestion
254		No Suggestion
470		No Suggestion
	Yes	No Suggestion
466		No Suggestion
498		No Suggestion
	Yes, 4	No Suggestion
491	yes, any	No Suggestion
235	Tell me what is presently offered then ask this question	No Suggestion

200	this common instruction land	Na Cumantina
	this survey just got too long	No Suggestion
275		No Suggestion
356		No Suggestion
215		No Suggestion
140	Yes	No Suggestion
143	Yes	No Suggestion
488	yes	No Suggestion
	Yes	No Suggestion
	Yes	No Suggestion
	Yes	No Suggestion
135		No Suggestion
137		
		No Suggestion
148		No Suggestion
214		No Suggestion
220		No Suggestion
221		No Suggestion
250	yes	No Suggestion
180	Quailty Camps	Other
170	Under 2 infant classes	Other
198	More sports, socializing classes,	Other
	Building structures	Other
162	STEMS intro	Other
	manualidades e interaccion social	Other
350	better pool	Other
	Lessons on weekends	Other
290	Same classes offered after 5 for working parents	Other
	art, golf, gymnastics, more cooking and craft classes FOR KINDERGARTENERSwe	
456	cannot go until after 3 pm!	Other
63	Soccer, gymnastics, reading, games, etc	Other
407	art, music, social programs, sports intro	Other
415	Baby Sign Language, T-ball for 4-5 year olds	Other
	Chess, tennis, judo	Other
	manualidades e interaccion social	Other
103	Yes story time preschool	
	Yes, story time, preschool Camps & Art classes to include Kindergarten (5 Year olds). Theatre classes	Other
322	Camps & Art classes to include Kindergarten (5 Year olds), Theatre classes	Other Performing Arts
322 144	Camps & Art classes to include Kindergarten (5 Year olds), Theatre classes Performing arts	Other Performing Arts Performing Arts
322 144 194	Camps & Art classes to include Kindergarten (5 Year olds), Theatre classes Performing arts Gymnastics; Acting!	Other Performing Arts Performing Arts Performing Arts
322 144 194 490	Camps & Art classes to include Kindergarten (5 Year olds), Theatre classes Performing arts Gymnastics; Acting! yes, dance, gymnastics, acting, karate	Other Performing Arts Performing Arts Performing Arts Performing Arts Performing Arts
322 144 194 490 278	Camps & Art classes to include Kindergarten (5 Year olds), Theatre classes Performing arts Gymnastics; Acting! yes, dance, gymnastics, acting, karate Preschool	Other Performing Arts Performing Arts Performing Arts Performing Arts Performing Arts Preschool
322 144 194 490 278 346	Camps & Art classes to include Kindergarten (5 Year olds), Theatre classes Performing arts Gymnastics; Acting! yes, dance, gymnastics, acting, karate Preschool More preschool days	Other Performing Arts Performing Arts Performing Arts Performing Arts Performing Arts
322 144 194 490 278 346 376	Camps & Art classes to include Kindergarten (5 Year olds), Theatre classes Performing arts Gymnastics; Acting! yes, dance, gymnastics, acting, karate Preschool More preschool days Preschool Classes	Other Performing Arts Performing Arts Performing Arts Performing Arts Performing Arts Preschool
322 144 194 490 278 346 376	Camps & Art classes to include Kindergarten (5 Year olds), Theatre classes Performing arts Gymnastics; Acting! yes, dance, gymnastics, acting, karate Preschool More preschool days	Other Performing Arts Performing Arts Performing Arts Performing Arts Performing Arts Preschool Preschool
322 144 194 490 278 346 376 226	Camps & Art classes to include Kindergarten (5 Year olds), Theatre classes Performing arts Gymnastics; Acting! yes, dance, gymnastics, acting, karate Preschool More preschool days Preschool Classes More art or abc fun	Other Performing Arts Performing Arts Performing Arts Performing Arts Performing Arts Perschool Preschool Preschool
322 144 194 490 278 346 376 226	Camps & Art classes to include Kindergarten (5 Year olds), Theatre classes Performing arts Gymnastics; Acting! yes, dance, gymnastics, acting, karate Preschool More preschool days Preschool Classes More art or abc fun	Other Performing Arts Performing Arts Performing Arts Performing Arts Performing Arts Perschool Preschool Preschool
322 144 194 490 278 346 376 226	Camps & Art classes to include Kindergarten (5 Year olds), Theatre classes Performing arts Gymnastics; Acting! yes, dance, gymnastics, acting, karate Preschool More preschool days Preschool Classes	Other Performing Arts Performing Arts Performing Arts Performing Arts Performing Arts Perschool Preschool Preschool
322 144 194 490 278 346 376 226	Camps & Art classes to include Kindergarten (5 Year olds), Theatre classes Performing arts Gymnastics; Acting! yes, dance, gymnastics, acting, karate Preschool More preschool days Preschool Classes More art or abc fun arts & reading Learning the basics education, abc's, colors, etc.	Other Performing Arts Performing Arts Performing Arts Performing Arts Performing Arts Preschool Preschool Preschool Preschool Preschool Preschool
322 144 194 490 278 346 376 226 181 167	Camps & Art classes to include Kindergarten (5 Year olds), Theatre classes Performing arts Gymnastics; Acting! yes, dance, gymnastics, acting, karate Preschool More preschool days Preschool Classes More art or abc fun arts & reading Learning the basics education, abc's, colors, etc. Preschool	Other Performing Arts Performing Arts Performing Arts Performing Arts Performing Arts Preschool Preschool Preschool Preschool Preschool Preschool Preschool Preschool
322 144 194 490 278 346 376 226 181 167 153 386	Camps & Art classes to include Kindergarten (5 Year olds), Theatre classes Performing arts Gymnastics; Acting! yes, dance, gymnastics, acting, karate Preschool More preschool days Preschool Classes More art or abc fun arts & reading Learning the basics education, abc's, colors, etc. Preschool More prek	Other Performing Arts Performing Arts Performing Arts Performing Arts Performing Arts Preschool
322 144 194 490 278 346 376 226 181 167 153 386	Camps & Art classes to include Kindergarten (5 Year olds), Theatre classes Performing arts Gymnastics; Acting! yes, dance, gymnastics, acting, karate Preschool More preschool days Preschool Classes More art or abc fun arts & reading Learning the basics education, abc's, colors, etc. Preschool More prek Preschool	Other Performing Arts Performing Arts Performing Arts Performing Arts Performing Arts Preschool Preschool Preschool Preschool Preschool Preschool Preschool Preschool
322 144 194 490 278 346 376 226 181 167 153 386 147	Camps & Art classes to include Kindergarten (5 Year olds), Theatre classes Performing arts Gymnastics; Acting! yes, dance, gymnastics, acting, karate Preschool More preschool days Preschool Classes More art or abc fun arts & reading Learning the basics education, abc's, colors, etc. Preschool More prek Preschool preschool developmental milestones for children who may have special needs particularly	Other Performing Arts Performing Arts Performing Arts Performing Arts Performing Arts Preschool
322 144 194 490 278 346 376 226 181 167 153 386 147	Camps & Art classes to include Kindergarten (5 Year olds), Theatre classes Performing arts Gymnastics; Acting! yes, dance, gymnastics, acting, karate Preschool More preschool days Preschool Classes More art or abc fun arts & reading Learning the basics education, abc's, colors, etc. Preschool More prek Preschool preschool developmental milestones for children who may have special needs particularly those without a diagnosis and are unable to receive other services	Other Performing Arts Performing Arts Performing Arts Performing Arts Performing Arts Preschool
322 144 194 490 278 346 376 226 181 167 153 386 147	Camps & Art classes to include Kindergarten (5 Year olds), Theatre classes Performing arts Gymnastics; Acting! yes, dance, gymnastics, acting, karate Preschool More preschool days Preschool Classes More art or abc fun arts & reading Learning the basics education, abc's, colors, etc. Preschool More prek Preschool preschool developmental milestones for children who may have special needs particularly those without a diagnosis and are unable to receive other services Tiny Tots	Other Performing Arts Performing Arts Performing Arts Performing Arts Performing Arts Perschool Preschool
322 144 194 490 278 346 376 226 181 167 153 386 147 394 382	Camps & Art classes to include Kindergarten (5 Year olds), Theatre classes Performing arts Gymnastics; Acting! yes, dance, gymnastics, acting, karate Preschool More preschool days Preschool Classes More art or abc fun arts & reading Learning the basics education, abc's, colors, etc. Preschool More prek Preschool preschool developmental milestones for children who may have special needs particularly those without a diagnosis and are unable to receive other services Tiny Tots reading classes in the evening	Other Performing Arts Performing Arts Performing Arts Performing Arts Performing Arts Perschool Preschool
322 144 194 490 278 346 376 226 181 167 153 386 147 394 382 287	Camps & Art classes to include Kindergarten (5 Year olds), Theatre classes Performing arts Gymnastics; Acting! yes, dance, gymnastics, acting, karate Preschool More preschool days Preschool Classes More art or abc fun arts & reading Learning the basics education, abc's, colors, etc. Preschool More prek Preschool preschool developmental milestones for children who may have special needs particularly those without a diagnosis and are unable to receive other services Tiny Tots reading classes in the evening Yes, story time, preschool	Other Performing Arts Performing Arts Performing Arts Performing Arts Performing Arts Preschool
322 144 194 490 278 346 376 226 181 167 153 386 147 394 382 287	Camps & Art classes to include Kindergarten (5 Year olds), Theatre classes Performing arts Gymnastics; Acting! yes, dance, gymnastics, acting, karate Preschool More preschool days Preschool Classes More art or abc fun arts & reading Learning the basics education, abc's, colors, etc. Preschool More prek Preschool preschool developmental milestones for children who may have special needs particularly those without a diagnosis and are unable to receive other services Tiny Tots reading classes in the evening	Other Performing Arts Performing Arts Performing Arts Performing Arts Performing Arts Perschool Preschool
322 144 194 490 278 346 376 226 181 167 153 386 147 394 382 287 103	Camps & Art classes to include Kindergarten (5 Year olds), Theatre classes Performing arts Gymnastics; Acting! yes, dance, gymnastics, acting, karate Preschool More preschool days Preschool Classes More art or abc fun arts & reading Learning the basics education, abc's, colors, etc. Preschool More prek Preschool preschool developmental milestones for children who may have special needs particularly those without a diagnosis and are unable to receive other services Tiny Tots reading classes in the evening Yes, story time, preschool	Other Performing Arts Performing Arts Performing Arts Performing Arts Performing Arts Performing Arts Preschool
322 144 194 490 278 346 376 226 181 167 153 386 147 394 382 287 103	Camps & Art classes to include Kindergarten (5 Year olds), Theatre classes Performing arts Gymnastics; Acting! yes, dance, gymnastics, acting, karate Preschool More preschool days Preschool Classes More art or abc fun arts & reading Learning the basics education, abc's, colors, etc. Preschool More prek Preschool preschool developmental milestones for children who may have special needs particularly those without a diagnosis and are unable to receive other services Tiny Tots reading classes in the evening Yes, story time, preschool yes, weekend pre-school class	Other Performing Arts Performing Arts Performing Arts Performing Arts Performing Arts Perschool Preschool
322 144 194 490 278 346 376 226 181 167 153 386 147 394 382 287 103 487 455	Camps & Art classes to include Kindergarten (5 Year olds), Theatre classes Performing arts Gymnastics; Acting! yes, dance, gymnastics, acting, karate Preschool More preschool days Preschool Classes More art or abc fun arts & reading Learning the basics education, abc's, colors, etc. Preschool More prek Preschool preschool developmental milestones for children who may have special needs particularly those without a diagnosis and are unable to receive other services Tiny Tots reading classes in the evening Yes, story time, preschool yes, weekend pre-school class weekend soccer, basket ball	Other Performing Arts Performing Arts Performing Arts Performing Arts Performing Arts Performing Arts Preschool
322 144 194 490 278 346 376 226 181 167 153 386 147 394 382 287 103 487 455	Camps & Art classes to include Kindergarten (5 Year olds), Theatre classes Performing arts Gymnastics; Acting! yes, dance, gymnastics, acting, karate Preschool More preschool days Preschool Classes More art or abc fun arts & reading Learning the basics education, abc's, colors, etc. Preschool More prek Preschool preschool developmental milestones for children who may have special needs particularly those without a diagnosis and are unable to receive other services Tiny Tots reading classes in the evening Yes, story time, preschool yes, weekend pre-school class weekend soccer, basket ball Baby Sign Language, T-ball for 4-5 year olds	Other Performing Arts Performing Arts Performing Arts Performing Arts Performing Arts Performing Arts Preschool
322 144 194 490 278 346 376 226 181 167 153 386 147 394 382 287 103 487 455	Camps & Art classes to include Kindergarten (5 Year olds), Theatre classes Performing arts Gymnastics; Acting! yes, dance, gymnastics, acting, karate Preschool More preschool days Preschool Classes More art or abc fun arts & reading Learning the basics education, abc's, colors, etc. Preschool More prek Preschool preschool developmental milestones for children who may have special needs particularly those without a diagnosis and are unable to receive other services Tiny Tots reading classes in the evening Yes, story time, preschool yes, weekend pre-school class weekend soccer, basket ball Baby Sign Language, T-ball for 4-5 year olds Music and dance, folklorico, yoga, soccer	Other Performing Arts Performing Arts Performing Arts Performing Arts Performing Arts Performing Arts Preschool
322 144 194 490 278 346 376 226 181 167 153 386 147 394 382 287 103 487 455 415 301	Camps & Art classes to include Kindergarten (5 Year olds), Theatre classes Performing arts Gymnastics; Acting! yes, dance, gymnastics, acting, karate Preschool More preschool days Preschool Classes More art or abc fun arts & reading Learning the basics education, abc's, colors, etc. Preschool More prek Preschool preschool developmental milestones for children who may have special needs particularly those without a diagnosis and are unable to receive other services Tiny Tots reading classes in the evening Yes, story time, preschool yes, weekend pre-school class weekend soccer, basket ball Baby Sign Language, T-ball for 4-5 year olds Music and dance, folklorico, yoga, soccer Soccer	Other Performing Arts Performing Arts Performing Arts Performing Arts Performing Arts Performing Arts Preschool
322 144 194 490 278 346 376 226 181 167 153 386 147 394 382 287 103 487 455 415 301	Camps & Art classes to include Kindergarten (5 Year olds), Theatre classes Performing arts Gymnastics; Acting! yes, dance, gymnastics, acting, karate Preschool More preschool days Preschool Classes More art or abc fun arts & reading Learning the basics education, abc's, colors, etc. Preschool More prek Preschool preschool developmental milestones for children who may have special needs particularly those without a diagnosis and are unable to receive other services Tiny Tots reading classes in the evening Yes, story time, preschool yes, weekend pre-school class weekend soccer, basket ball Baby Sign Language, T-ball for 4-5 year olds Music and dance, folklorico, yoga, soccer	Other Performing Arts Performing Arts Performing Arts Performing Arts Performing Arts Performing Arts Preschool

		T
407	art, music, social programs, sports intro	Sports
	Creative Play-Organized Sports	Sports
	Sports	Sports
	Indoor soccer	Sports
	Sports camp, basketball	Sports
	Soccer, golf, swimming, basketball, baseball, tennis	Sports
	Soccer, gymnastics, reading, games, etc	Sports
	sports of all sorts, golf, tennis	Sports
	tennis	Sports
313	Ballet folklorico, Basketball or other sports programs - from my understanding these start at	Oports
201		Sports
	6-12 yo.	Sports
	baseball	Sports
	Bumble Bee sports at more facilities.	Sports
	football	Sports
	Hip Hop Dance, Cheerleading, Hula Dance	Sports
	mexican dance, jazz, ballet, hip hop, sports-soccer, basketball, karate	Sports
	Soccer	Sports
	tennis	Sports
	sports and language at 5pm	Sports
263	timbling,gymnastic, tee ball soccer	Sports
	art, golf, gymnastics, more cooking and craft classes FOR KINDERGARTENERSwe	
456	cannot go until after 3 pm!	Sports
	Chess, tennis, judo	Sports
	More sports, karate,	Sports
	More sports, socializing classes,	Sports
	Yes, sports, crafts	
		Sports
	Swim Swim	Swimming
	Dance, Swim	Swimming
	swimming	Swimming
402	smaller swimming classes/	Swimming
327	Swiming	Swimming
327 406	Swimming	Swimming
327 406 389	Swimming learn to swim	Swimming Swimming
327 406 389 238	Swimming learn to swim Swimming on the EAST side	Swimming
327 406 389 238	Swimming learn to swim	Swimming Swimming
327 406 389 238	Swimming learn to swim Swimming on the EAST side	Swimming Swimming Swimming
327 406 389 238 391	Swimming learn to swim Swimming on the EAST side	Swimming Swimming Swimming
327 406 389 238 391	Swimming learn to swim Swimming on the EAST side Open Swim times expanded/more dates for learning to swim	Swimming Swimming Swimming Swimming Swimming
327 406 389 238 391 299	Swimming learn to swim Swimming on the EAST side Open Swim times expanded/more dates for learning to swim Art , swimming, gymnastics	Swimming Swimming Swimming Swimming Swimming Swimming
327 406 389 238 391 299 141 203	Swimming learn to swim Swimming on the EAST side Open Swim times expanded/more dates for learning to swim	Swimming Swimming Swimming Swimming Swimming Swimming Swimming Swimming
327 406 389 238 391 299 141 203	Swimming learn to swim Swimming on the EAST side Open Swim times expanded/more dates for learning to swim Art , swimming, gymnastics Swim lessons swim lessons w/o adult in the water	Swimming Swimming Swimming Swimming Swimming Swimming Swimming Swimming Swimming
327 406 389 238 391 299 141 203 121 366	Swimming learn to swim Swimming on the EAST side Open Swim times expanded/more dates for learning to swim Art , swimming, gymnastics Swim lessons swim lessons w/o adult in the water swimming lesson	Swimming
327 406 389 238 391 299 141 203 121 366 151	Swimming learn to swim Swimming on the EAST side Open Swim times expanded/more dates for learning to swim Art , swimming, gymnastics Swim lessons swim lessons w/o adult in the water swimming lesson More options for public swimming	Swimming
327 406 389 238 391 299 141 203 121 366 151 342	Swimming learn to swim Swimming on the EAST side Open Swim times expanded/more dates for learning to swim Art , swimming, gymnastics Swim lessons swim lessons w/o adult in the water swimming lesson More options for public swimming Open swim	Swimming
327 406 389 238 391 299 141 203 121 366 151 342	Swimming learn to swim Swimming on the EAST side Open Swim times expanded/more dates for learning to swim Art , swimming, gymnastics Swim lessons swim lessons w/o adult in the water swimming lesson More options for public swimming	Swimming
327 406 389 238 391 299 141 203 121 366 151 342 146	Swimming learn to swim Swimming on the EAST side Open Swim times expanded/more dates for learning to swim Art , swimming, gymnastics Swim lessons swim lessons w/o adult in the water swimming lesson More options for public swimming Open swim	Swimming
327 406 389 238 391 299 141 203 121 366 151 342 146 114	Swimming learn to swim Swimming on the EAST side Open Swim times expanded/more dates for learning to swim Art , swimming, gymnastics Swim lessons swim lessons w/o adult in the water swimming lesson More options for public swimming Open swim	Swimming
327 406 389 238 391 299 141 203 121 366 151 342 146 114	Swimming learn to swim Swimming on the EAST side Open Swim times expanded/more dates for learning to swim Art , swimming, gymnastics Swim lessons swim lessons w/o adult in the water swimming lesson More options for public swimming Open swim	Swimming
327 406 389 238 391 299 141 203 121 366 151 342 146 114 51 444 421	Swimming learn to swim Swimming on the EAST side Open Swim times expanded/more dates for learning to swim Art , swimming, gymnastics Swim lessons swim lessons w/o adult in the water swimming lesson More options for public swimming Open swim	Swimming
327 406 389 238 391 299 141 203 121 366 151 342 146 114 51 444 421	Swimming learn to swim Swimming on the EAST side Open Swim times expanded/more dates for learning to swim Art , swimming, gymnastics Swim lessons swim lessons w/o adult in the water swimming lesson More options for public swimming Open swim	Swimming
327 406 389 238 391 299 141 203 121 366 151 342 146 114 51 444 421 374 316	Swimming learn to swim Swimming on the EAST side Open Swim times expanded/more dates for learning to swim Art , swimming, gymnastics Swim lessons swim lessons w/o adult in the water swimming lesson More options for public swimming Open swim	Swimming
327 406 389 238 391 299 141 203 121 366 151 342 146 114 51 444 421 374 316 224	Swimming learn to swim Swimming on the EAST side Open Swim times expanded/more dates for learning to swim Art , swimming, gymnastics Swim lessons swim lessons w/o adult in the water swimming lesson More options for public swimming Open swim	Swimming
327 406 389 238 391 299 141 203 121 366 151 342 146 114 51 444 421 374 316 224 318	Swimming learn to swim Swimming on the EAST side Open Swim times expanded/more dates for learning to swim Art , swimming, gymnastics Swim lessons swim lessons w/o adult in the water swimming lesson More options for public swimming Open swim	Swimming
327 406 389 238 391 299 141 203 121 366 151 342 146 114 51 444 421 374 316 224 318 152	Swimming learn to swim Swimming on the EAST side Open Swim times expanded/more dates for learning to swim Art , swimming, gymnastics Swim lessons swim lessons w/o adult in the water swimming lesson More options for public swimming Open swim	Swimming
327 406 389 238 391 299 141 203 121 366 151 342 146 114 51 444 421 374 316 224 318 152 155	Swimming learn to swim Swimming on the EAST side Open Swim times expanded/more dates for learning to swim Art , swimming, gymnastics Swim lessons swim lessons w/o adult in the water swimming lesson More options for public swimming Open swim	Swimming
327 406 389 238 391 299 141 203 121 366 151 342 146 114 51 444 421 374 316 224 318 152	Swimming learn to swim Swimming on the EAST side Open Swim times expanded/more dates for learning to swim Art , swimming, gymnastics Swim lessons swim lessons w/o adult in the water swimming lesson More options for public swimming Open swim	Swimming
327 406 389 238 391 299 141 203 121 366 151 342 146 114 51 444 421 374 316 224 318 152 320	Swimming learn to swim Swimming on the EAST side Open Swim times expanded/more dates for learning to swim Art , swimming, gymnastics Swim lessons swim lessons w/o adult in the water swimming lesson More options for public swimming Open swim	Swimming
327 406 389 238 391 299 141 203 121 366 151 342 146 114 51 444 421 374 316 224 318 152 320 423	Swimming learn to swim Swimming on the EAST side Open Swim times expanded/more dates for learning to swim Art , swimming, gymnastics Swim lessons swim lessons w/o adult in the water swimming lesson More options for public swimming Open swim	Swimming
327 406 389 238 391 299 141 203 121 366 151 342 146 114 51 444 421 374 316 224 318 152 320 423 418	Swimming learn to swim Swimming on the EAST side Open Swim times expanded/more dates for learning to swim Art , swimming, gymnastics Swim lessons swim lessons w/o adult in the water swimming lesson More options for public swimming Open swim	Swimming
327 406 389 238 391 299 141 203 121 366 151 342 146 114 51 444 421 374 316 224 318 152 155 320 423 418 90	Swimming learn to swim Swimming on the EAST side Open Swim times expanded/more dates for learning to swim Art , swimming, gymnastics Swim lessons swim lessons w/o adult in the water swimming lesson More options for public swimming Open swim	Swimming
327 406 389 238 391 299 141 203 121 366 151 342 146 114 51 444 421 374 316 224 318 152 155 320 423 418 90 339	Swimming learn to swim Swimming on the EAST side Open Swim times expanded/more dates for learning to swim Art , swimming, gymnastics Swim lessons swim lessons w/o adult in the water swimming lesson More options for public swimming Open swim	Swimming
327 406 389 238 391 299 141 203 121 366 151 342 146 114 51 444 421 374 316 224 318 152 155 320 423 418 90	Swimming learn to swim Swimming on the EAST side Open Swim times expanded/more dates for learning to swim Art , swimming, gymnastics Swim lessons swim lessons w/o adult in the water swimming lesson More options for public swimming Open swim	Swimming

Number	Youth (6-12)	Categories
115	After school care	After School Care
177	camps	Camps
338		
48		
420	Art	Art
	Crafts	Art
165	day camps	Camps
411	Cooking	Cooking
404	children yoga	Fitness
360	Languages	Language
176	Robotic's	Other
318	Family Art, problem solving	Other
182		1
141		
264		
407		
181		
322		
226		
210		
479		
344	Martial arts	Martial Arts
441	Confidence buildinding programs	Other
	soccer, personal workout	Sports
	sports, soccer, boxing,	Sports
	•	·
291		
385		
50		
361		
375		
307		
343		
352		
464		
301		
490		
	Health and fitness	Fitness
	baseball, soccer, football (5-7)	Sports
	Lacrosse, Archery	Sports
479		'
301		
	Yoga	Fitness
	Gymnastics; Acting	Gymnastics
	Gymnastics	Gymnastics
	Parkour, gymnastics for boys	Gymnastics
	Tennis	Sports
	tee ball soccer	Sports
	Gymnastics at montevalle / new pool closer to 91914 for lessons	Swimming
332		- · · · · · · · · · · · · · · · · · · ·
141		
104		
166		
272		
442		
63		
US		

164			
456	233		
458	164		
458	310		
146			
146	456		
490			
446 Language - French, Italian, etc.			
292 Albion Soccer Sports			
340	446	Languages - French, Italian, etc.	
223 Cooking Class		Albion Soccer	Sports
357 Karate			
136 Chess, tennis, judo	223	Cooking Class	Cooking
109 Tennis/judo			Martial Arts
109 Tennis/judo	136	Chess, tennis, judo	Martial Arts
375			Sports
434 463 146 490 157 craft type programs		•	•
463 146 490			
146			
490			
157 craft type programs			
224 Enrichment (cooking, art, dance, music) Cooking 166 mentoring programs, low cost sports, swimming, sailing water sports Other 205 Sports Sports 379 Volleyball Sports 112 Swim team Swimming 408 Swimming 231 Other 264 Robotics, golf, kick ball, Other 330 cross country Sports 276 France France 407 Art France 301 Art Art 458 Art Art 294 gymnastics Gymnastics 457 ns No Suggestion 348 none No Suggestion 496 yes No Suggestion 496 yes No Suggestion 212 Yes No Suggestion 40 No No Suggestion 40 No No Suggestion 40 No No Suggestion <tr< th=""><th></th><th>araft huna programa</th><th>At</th></tr<>		araft huna programa	At
166 mentoring programs, low cost sports, swimming, sailing water sports	157	crait type programs	Art
166 mentoring programs, low cost sports, swimming, sailing water sports		-	_
205 Sports Sports Sports 379 volleyball Sports Spo	224	Enrichment (cooking, art, dance, music)	Cooking
205 Sports Sports Sports 379 volleyball Sports Spo			
379 volleyball Sports			Other
112 Swim team	205	Sports	Sports
112 Swim team	379	volleyball	Sports
408 231	112	Swim team	
231 264 Robotics, golf, kick ball, Other 330 cross country Sports 276 407 407 Art 301 Art 458 art Art 294 gymnastics Gymnastics 457 ns No Suggestion 348 none No Suggestion 32 Yes No Suggestion 496 yes No Suggestion 211 Yes No Suggestion 317 Ni/A No Suggestion 218 n/a No Suggestion 40 No No Suggestion 201 Yes, all necessary No Suggestion 201 Yes, all necessary No Suggestion 254 yes No Suggestion 255 yes No Suggestion 17 Yes No Suggestion 17 Yes No Suggestion 102 Yes No Suggestion 102 Yes No Suggestion 17 Yes No Suggestion 17 Yes No Suggestion 17 Yes No Suggestion 102 Yes No Suggestion <			
264 Robotics, golf, kick ball, Other 330 cross country Sports 276 Feed of the country 407 Aut 301 Gymnastics 458 art Art 294 gymnastics Gymnastics 457 ns No Suggestion 348 none No Suggestion 496 yes No Suggestion 496 yes No Suggestion 212 Yes No Suggestion 317 N/A No Suggestion 40 No No Suggestion 40 No No Suggestion 212 Yes No Suggestion 40 No No Suggestion 201 Yes, all necessary No Suggestion 201 Yes, all necessary No Suggestion 254 yes No Suggestion 470 yes No Suggestion 17 Yes No Suggestion 102 Yes No Suggestion 102 Yes No Suggestion 102 Yes No Suggestion 102 Yes No Suggestion 105 Yes No Suggestion			
330 cross country Sports			
330 cross country Sports	264	Robotics golf kick hall	Othor
276 407 301			
407 301 458 art		cross country	Sports
301 458 art			
458 art Art 294 gymnastics Gymnastics 457 ns No Suggestion 348 none No Suggestion 496 yes No Suggestion 212 Yes No Suggestion 317 N/A No Suggestion 218 n/a No Suggestion 40 No No Suggestion 201 Yes, all necessary No Suggestion 368 Any No Suggestion 254 yes No Suggestion 470 yes No Suggestion 470 yes No Suggestion 17 Yes No Suggestion 102 Yes No Suggestion 131 Yes No Suggestion 145 Yes No Suggestion 207 Yes No Suggestion 466 yes No Suggestion 498 yes No Suggestion 491 yes, any No Suggestion			
294 gymnastics Gymnastics 457 ns No Suggestion 348 none No Suggestion 32 Yes No Suggestion 496 yes No Suggestion 212 Yes No Suggestion 317 N/A No Suggestion 218 n/a No Suggestion 40 No No Suggestion 130 Yes No Suggestion 201 Yes, all necessary No Suggestion 368 Any No Suggestion 254 yes No Suggestion 470 yes No Suggestion 17 Yes No Suggestion 17 Yes No Suggestion 102 Yes No Suggestion 131 Yes No Suggestion 145 Yes No Suggestion 207 Yes No Suggestion 466 yes No Suggestion 498 yes No Suggestion <t< th=""><th></th><th></th><th>-</th></t<>			-
457 ns			
348 none No Suggestion 32 Yes No Suggestion 496 yes No Suggestion 212 Yes No Suggestion 317 N/A No Suggestion 218 n/a No Suggestion 40 No No Suggestion 40 No No Suggestion 201 Yes, all necessary No Suggestion 368 Any No Suggestion 254 yes No Suggestion 470 yes No Suggestion 17 Yes No Suggestion 55 Yes No Suggestion 102 Yes No Suggestion 131 Yes No Suggestion 145 Yes No Suggestion 207 Yes No Suggestion 466 yes No Suggestion 498 yes No Suggestion 491 yes, any No Suggestion			
32 Yes			
496 yes No Suggestion 212 Yes No Suggestion 317 N/A No Suggestion 218 n/a No Suggestion 40 No No Suggestion 130 Yes No Suggestion 201 Yes, all necessary No Suggestion 368 Any No suggestion 254 yes No Suggestion 470 yes No Suggestion 17 Yes No Suggestion 55 Yes No Suggestion 102 Yes No Suggestion 131 Yes No Suggestion 145 Yes No Suggestion 207 Yes No Suggestion 466 yes No Suggestion 498 yes No Suggestion 491 yes, any No Suggestion	348	none	No Suggestion
496 yes No Suggestion 212 Yes No Suggestion 317 N/A No Suggestion 218 n/a No Suggestion 40 No No Suggestion 130 Yes No Suggestion 201 Yes, all necessary No Suggestion 368 Any No suggestion 254 yes No Suggestion 470 yes No Suggestion 17 Yes No Suggestion 55 Yes No Suggestion 102 Yes No Suggestion 131 Yes No Suggestion 145 Yes No Suggestion 207 Yes No Suggestion 466 yes No Suggestion 498 yes No Suggestion 491 yes, any No Suggestion	32	Yes	No Suggestion
212 Yes No Suggestion 317 N/A No Suggestion 218 n/a No Suggestion 40 No No Suggestion 130 Yes No Suggestion 201 Yes, all necessary No Suggestion 368 Any No suggestion 254 yes No Suggestion 470 yes No Suggestion 17 Yes No Suggestion 55 Yes No Suggestion 102 Yes No Suggestion 131 Yes No Suggestion 145 Yes No Suggestion 207 Yes No Suggestion 466 yes No Suggestion 498 yes No Suggestion 491 yes, any No Suggestion			
317 N/A 218 n/a No Suggestion 40 No No Suggestion 130 Yes No Suggestion 201 Yes, all necessary No Suggestion 368 Any No Suggestion 254 yes No Suggestion 470 yes No Suggestion 17 Yes No Suggestion 17 Yes No Suggestion 18 No Suggestion No Suggestion 19 Yes No Suggestion 102 Yes No Suggestion 11 Yes No Suggestion 11 Yes No Suggestion 12 Yes No Suggestion 131 Yes No Suggestion 145 Yes No Suggestion 466 yes No Suggestion 498 yes No Suggestion			
218 n/a No Suggestion 40 No No Suggestion 130 Yes No Suggestion 201 Yes, all necessary No Suggestion 368 Any No suggestion 254 yes No Suggestion 470 yes No Suggestion 17 Yes No Suggestion 55 Yes No Suggestion 102 Yes No Suggestion 131 Yes No Suggestion 207 Yes No Suggestion 466 yes No Suggestion 498 yes No Suggestion 491 yes, any No Suggestion			No Suggestion
40 No No Suggestion 130 Yes No Suggestion 201 Yes, all necessary No Suggestion 368 Any No suggestion 254 yes No Suggestion 470 yes No Suggestion 17 Yes No Suggestion 55 Yes No Suggestion 102 Yes No Suggestion 131 Yes No Suggestion 145 Yes No Suggestion 207 Yes No Suggestion 466 yes No Suggestion 498 yes No Suggestion 491 yes, any No Suggestion			
130 Yes No Suggestion 201 Yes, all necessary No Suggestion 368 Any No suggestion 254 yes No Suggestion 470 yes No Suggestion 17 Yes No Suggestion 55 Yes No Suggestion 102 Yes No Suggestion 131 Yes No Suggestion 145 Yes No Suggestion 207 Yes No Suggestion 466 yes No Suggestion 498 yes No Suggestion 202 Yes, 10 No Suggestion No Suggestion No Suggestion No Suggestion No Suggestion			
201 Yes, all necessary No Suggestion 368 Any No suggestion 254 yes No Suggestion 470 yes No Suggestion 17 Yes No Suggestion 55 Yes No Suggestion 102 Yes No Suggestion 131 Yes No Suggestion 145 Yes No Suggestion 207 Yes No Suggestion 466 yes No Suggestion 498 yes No Suggestion 491 yes, any No Suggestion			
368 Any No suggestion 254 yes No Suggestion 470 yes No Suggestion 17 Yes No Suggestion 55 Yes No Suggestion 102 Yes No Suggestion 131 Yes No Suggestion 145 Yes No Suggestion 207 Yes No Suggestion 466 yes No Suggestion 498 yes No Suggestion 491 yes, any No Suggestion			
254 yes No Suggestion 470 yes No Suggestion 17 Yes No Suggestion 55 Yes No Suggestion 102 Yes No Suggestion 131 Yes No Suggestion 145 Yes No Suggestion 207 Yes No Suggestion 466 yes No Suggestion 498 yes No Suggestion 491 yes, any No Suggestion			
470 yes No Suggestion 17 Yes No Suggestion 55 Yes No Suggestion 102 Yes No Suggestion 131 Yes No Suggestion 145 Yes No Suggestion 207 Yes No Suggestion 466 yes No Suggestion 498 yes No Suggestion 202 Yes, 10 No Suggestion 491 yes, any No Suggestion			
17 Yes No Suggestion 55 Yes No Suggestion 102 Yes No Suggestion 131 Yes No Suggestion 145 Yes No Suggestion 207 Yes No Suggestion 466 yes No Suggestion 498 yes No Suggestion 202 Yes, 10 No Suggestion 491 yes, any No Suggestion			
55 Yes No Suggestion 102 Yes No Suggestion 131 Yes No Suggestion 145 Yes No Suggestion 207 Yes No Suggestion 466 yes No Suggestion 498 yes No Suggestion 202 Yes, 10 No Suggestion 491 yes, any No Suggestion			
102 Yes No Suggestion 131 Yes No Suggestion 145 Yes No Suggestion 207 Yes No Suggestion 466 yes No Suggestion 498 yes No Suggestion 202 Yes, 10 No Suggestion 491 yes, any No Suggestion			
131 Yes No Suggestion 145 Yes No Suggestion 207 Yes No Suggestion 466 yes No Suggestion 498 yes No Suggestion 202 Yes, 10 No Suggestion 491 yes, any No Suggestion	55	Yes	No Suggestion
131 Yes No Suggestion 145 Yes No Suggestion 207 Yes No Suggestion 466 yes No Suggestion 498 yes No Suggestion 202 Yes, 10 No Suggestion 491 yes, any No Suggestion	102	Yes	
145 Yes No Suggestion 207 Yes No Suggestion 466 yes No Suggestion 498 yes No Suggestion 202 Yes, 10 No Suggestion 491 yes, any No Suggestion			
207 Yes No Suggestion 466 yes No Suggestion 498 yes No Suggestion 202 Yes, 10 No Suggestion 491 yes, any No Suggestion			
466 yes No Suggestion 498 yes No Suggestion 202 Yes, 10 No Suggestion 491 yes, any No Suggestion			
498 yesNo Suggestion202 Yes, 10No Suggestion491 yes, anyNo Suggestion			
202 Yes, 10 No Suggestion 491 yes, any No Suggestion			
491 yes, any No Suggestion			
235 Tall me what is presently offered then ask this question	491	yes, any	ino Suggestion
I 335 Ligit ma what is presently attered then ask this guestion IOthor		- 1	0.1
233 Tell file what is presently offered their ask this question Other	235	Tell me what is presently offered then ask this question	Other

200	Abia aumoni instructura lang	Other
	this survey just got too long	Other
	Kids team work	Other
356	youth or girls softball	Sports
215		
140		
143		
488		
24		
64		
95		
135		
137		
148		
214		
220		
221		
250		
	Camps	Camps
	Cooking	Cooking
	Sports, karate	Martial Arts
	Musical instruments	Music
	more music options	
162	more music options	Music
	deportes para niños especiales	Special Needs
350	better pool	Swimming
	Youth Rec Water Polo, Spring Board Diving and Swim Teams	Water Sports
290		
456		
63		
407		
415		
136		
324		
103	Advantation and all acceptations had a Community of the above all acceptances	
103 322	Art/enrichment classes to include 6 year olds, theatre classes	Art
103 322 144		Art
103 322 144 194		Art
103 322 144 194 490		
103 322 144 194 490		Art After School Care
103 322 144 194 490	After school program	
103 322 144 194 490 278 346	After school program Art	After School Care
103 322 144 194 490 278 346 376	After school program	After School Care Art Cooking
103 322 144 194 490 278 346 376	After school program Art Cooking Classes	After School Care
103 322 144 194 490 278 346 376	After school program Art Cooking Classes Music	After School Care Art Cooking Music
103 322 144 194 490 278 346 376 226	After school program Art Cooking Classes Music a form of self defense	After School Care Art Cooking Music Other
103 322 144 194 490 278 346 376 226	After school program Art Cooking Classes Music a form of self defense working in groups	After School Care Art Cooking Music Other Other
103 322 144 194 490 278 346 376 226 181 167	After school program Art Cooking Classes Music a form of self defense working in groups Sports	After School Care Art Cooking Music Other Other Sports
103 322 144 194 490 278 346 376 226 181 167 153 386	After school program Art Cooking Classes Music a form of self defense working in groups	After School Care Art Cooking Music Other Other
103 322 144 194 490 278 346 376 226 181 167	After school program Art Cooking Classes Music a form of self defense working in groups Sports	After School Care Art Cooking Music Other Other Sports
103 322 144 194 490 278 346 376 226 181 167 153 386 147	After school program Art Cooking Classes Music a form of self defense working in groups Sports	After School Care Art Cooking Music Other Other Sports
103 322 144 194 490 278 346 376 226 181 167 153 386 147	After school program Art Cooking Classes Music a form of self defense working in groups Sports	After School Care Art Cooking Music Other Other Sports
103 322 144 194 490 278 346 376 226 181 167 153 386 147	After school program Art Cooking Classes Music a form of self defense working in groups Sports	After School Care Art Cooking Music Other Other Sports
103 322 144 194 490 278 346 376 226 181 167 153 386 147 394 382	After school program Art Cooking Classes Music a form of self defense working in groups Sports Sports	After School Care Art Cooking Music Other Other Sports
103 322 144 194 490 278 346 376 226 181 167 153 386 147	After school program Art Cooking Classes Music a form of self defense working in groups Sports Sports	After School Care Art Cooking Music Other Other Sports
103 322 144 194 490 278 346 376 226 181 167 153 386 147 394 382	After school program Art Cooking Classes Music a form of self defense working in groups Sports Sports	After School Care Art Cooking Music Other Other Sports
103 322 144 194 490 278 346 376 226 181 167 153 386 147 394 382 287 103	After school program Art Cooking Classes Music a form of self defense working in groups Sports Sports Sports	After School Care Art Cooking Music Other Other Sports Sports
103 322 144 194 490 278 346 376 226 181 167 153 386 147 394 382 287 103	After school program Art Cooking Classes Music a form of self defense working in groups Sports Sports Sports weekend crafts	After School Care Art Cooking Music Other Other Sports
103 322 144 194 490 278 346 376 226 181 167 153 386 147 394 382 287 103 487 455	After school program Art Cooking Classes Music a form of self defense working in groups Sports Sports Sports Sports Running Club, T-ball/Softball, American Sign Language, Anti-Bullying,	After School Care Art Cooking Music Other Other Sports Sports Art
103 322 144 194 490 278 346 376 226 181 167 153 386 147 394 382 287 103 487 455	After school program Art Cooking Classes Music a form of self defense working in groups Sports Sports Sports Running Club, T-ball/Softball, American Sign Language, Anti-Bullying, Increase Self-Esteem	After School Care Art Cooking Music Other Other Sports Sports Art Art Fitness
103 322 144 194 490 278 346 376 226 181 167 153 386 147 394 382 287 103 487 455	After school program Art Cooking Classes Music a form of self defense working in groups Sports Sports Sports Running Club, T-ball/Softball, American Sign Language, Anti-Bullying, Increase Self-Esteem Yoga, girls basketball	After School Care Art Cooking Music Other Other Sports Sports Art Art Fitness Fitness
103 322 144 194 490 278 346 376 226 181 167 153 386 147 394 382 287 103 487 455	After school program Art Cooking Classes Music a form of self defense working in groups Sports Sports Sports Running Club, T-ball/Softball, American Sign Language, Anti-Bullying, Increase Self-Esteem Yoga, girls basketball Gymnastics	After School Care Art Cooking Music Other Other Sports Sports Sports Art Fitness Fitness Gymnastics
103 322 144 194 490 278 346 376 226 181 167 153 386 147 394 382 287 103 487 455 415 301 16	After school program Art Cooking Classes Music a form of self defense working in groups Sports Sports Sports Running Club, T-ball/Softball, American Sign Language, Anti-Bullying, Increase Self-Esteem Yoga, girls basketball	After School Care Art Cooking Music Other Other Sports Sports Art Art Fitness Fitness

		_
	Sports, art, music	Sports
	Organized Sports	Sports
306	Sports	Sports
430	Indoor soccer	Sports
335	Lacrosse	Sports
442		- 1
63		
345		+
315		
291		
362		
1		
297		
361		
463		
399		
367		
340		
263		
456		
136		
434		
198		
210		
	Art, swim, sports	Art
	Dance, Swim, Sports	Dance
	martial arts, mixed martial arts, boxing	Martial Arts
	it would be nice to be able to combine a private lesson with 3 sibilings.	Other
	Basketball	Sports
	Sports	Sports
	learn to swim	Swimming
	Swimming - water polo on the EAST side	Swimming
391	Open Swim times	Swimming
299		
141		
203		
121		
366		
151		
342		
146		
114		Art
	Art and crafts	Art
444	Sewing and journalism	Art
	art, music,	Art
	Arts for youth, soccer	Art
374	Arts for yourn, soccer	
316	cooking and crafts	Art
316 224	cooking and crafts Enrichment (cooking, art, dance, music)	Art Art
316 224 318	cooking and crafts Enrichment (cooking, art, dance, music) Family Art, problem solving	Art Art Art
316 224 318 152	cooking and crafts Enrichment (cooking, art, dance, music) Family Art, problem solving Gymnastics / Tumbling, Tennis, Arts / Crafts	Art Art Art Art
316 224 318 152 155	cooking and crafts Enrichment (cooking, art, dance, music) Family Art, problem solving Gymnastics / Tumbling, Tennis, Arts / Crafts gymnastics, art classes	Art Art Art Art Art Art
316 224 318 152 155 320	cooking and crafts Enrichment (cooking, art, dance, music) Family Art, problem solving Gymnastics / Tumbling, Tennis, Arts / Crafts gymnastics, art classes lego classes, art, singing, robotics,	Art Art Art Art Art Art Art Art
316 224 318 152 155 320 423	cooking and crafts Enrichment (cooking, art, dance, music) Family Art, problem solving Gymnastics / Tumbling, Tennis, Arts / Crafts gymnastics, art classes lego classes, art, singing, robotics, Modern dance, jazz dance, art	Art Art Art Art Art Art Art Art Art
316 224 318 152 155 320 423 418	cooking and crafts Enrichment (cooking, art, dance, music) Family Art, problem solving Gymnastics / Tumbling, Tennis, Arts / Crafts gymnastics, art classes lego classes, art, singing, robotics, Modern dance, jazz dance, art Sewing, knitting	Art Art Art Art Art Art Art Art
316 224 318 152 155 320 423 418	cooking and crafts Enrichment (cooking, art, dance, music) Family Art, problem solving Gymnastics / Tumbling, Tennis, Arts / Crafts gymnastics, art classes lego classes, art, singing, robotics, Modern dance, jazz dance, art Sewing, knitting Soccer, art	Art Art Art Art Art Art Art Art Art
316 224 318 152 155 320 423 418	cooking and crafts Enrichment (cooking, art, dance, music) Family Art, problem solving Gymnastics / Tumbling, Tennis, Arts / Crafts gymnastics, art classes lego classes, art, singing, robotics, Modern dance, jazz dance, art Sewing, knitting Soccer, art	Art
316 224 318 152 155 320 423 418 90	cooking and crafts Enrichment (cooking, art, dance, music) Family Art, problem solving Gymnastics / Tumbling, Tennis, Arts / Crafts gymnastics, art classes lego classes, art, singing, robotics, Modern dance, jazz dance, art Sewing, knitting Soccer, art Sports m-Friday, arts	Art
316 224 318 152 155 320 423 418 90 339 407	cooking and crafts Enrichment (cooking, art, dance, music) Family Art, problem solving Gymnastics / Tumbling, Tennis, Arts / Crafts gymnastics, art classes lego classes, art, singing, robotics, Modern dance, jazz dance, art Sewing, knitting Soccer, art	Art

4		
	Girls camps during school breaks: soccer, volleyball, basketball	Camps
	Full day camps during school breaks	Camps
	Cooking classes, etiquette class	Cooking
	advanced cooking/baking	Cooking
	Cooking	Cooking
	cooking and crafts	Cooking
184	Volleyball, cooking	Cooking
333	bolley ball, musica, dansa, gimnasia, base ball	Dance
53	Dance	Dance
255	dance on weekends	Dance
52	Dance, home making	Dance
	Enrichment (cooking, art, dance, music)	Dance
	Gymnastics, soccer, dance	Dance
	Hip hop dance and playing musical instruments	Dance
	Modern dance, jazz dance, art	Dance
	More folklorico classes	Dance
	Swim team/more gymnastics & dance	Dance
	Pilates	Fitness
	run club	Fitness
154	Yoga	Fitness
	Mariada l'Aira a francisca (n. a. file al. a.	E
	Weight lifting, fun exercise/get fit class	Fitness
4	Zumba for kids	Fitness
	begining sport skills, skate park class, running classes, homework help,	
	music	Fitness
	Code, piano, yoga	Fitness
105	instrument teaching, cross-fit for kids	Fitness
353	Soccer , golf , yoga	Fitness
168	soccer, personal workout	Fitness
172	yoga for kids/mindfulness strategies	Fitness
334	Zumba	Fitness
14	Gymnastics, soccer, dance	Gymnastics
	Gymnastics, soccer, dance Gymnastics	Gymnastics Gymnastics
15	Gymnastics	Gymnastics
15 380	Gymnastics Gymnastics	Gymnastics Gymnastics
15 380 158	Gymnastics Gymnastics gymnastics/ tumbling	Gymnastics Gymnastics Gymnastics
15 380 158 171	Gymnastics Gymnastics/ tumbling Gymnastics	Gymnastics Gymnastics Gymnastics Gymnastics
15 380 158 171 152	Gymnastics Gymnastics gymnastics/ tumbling Gymnastics Gymnastics Gymnastics / Tumbling, Tennis, Arts / Crafts	Gymnastics Gymnastics Gymnastics Gymnastics Gymnastics
15 380 158 171 152 228	Gymnastics Gymnastics gymnastics/ tumbling Gymnastics Gymnastics Gymnastics / Tumbling, Tennis, Arts / Crafts basketball.gimnasia	Gymnastics Gymnastics Gymnastics Gymnastics Gymnastics Gymnastics Gymnastics
15 380 158 171 152 228	Gymnastics Gymnastics gymnastics/ tumbling Gymnastics Gymnastics Gymnastics / Tumbling, Tennis, Arts / Crafts	Gymnastics Gymnastics Gymnastics Gymnastics Gymnastics
15 380 158 171 152 228 333	Gymnastics Gymnastics gymnastics/ tumbling Gymnastics Gymnastics / Tumbling, Tennis, Arts / Crafts basketball.gimnasia bolley ball, musica, dansa, gimnasia, base ball	Gymnastics Gymnastics Gymnastics Gymnastics Gymnastics Gymnastics Gymnastics Gymnastics
15 380 158 171 152 228 333 352	Gymnastics Gymnastics gymnastics/ tumbling Gymnastics Gymnastics Gymnastics / Tumbling, Tennis, Arts / Crafts basketball.gimnasia bolley ball, musica, dansa, gimnasia, base ball Field hockey, track, volley ball, cheer, tumblingzumba, glee club, karate	Gymnastics Gymnastics Gymnastics Gymnastics Gymnastics Gymnastics Gymnastics Gymnastics
15 380 158 171 152 228 333 352 378	Gymnastics Gymnastics gymnastics/ tumbling Gymnastics Gymnastics Gymnastics / Tumbling, Tennis, Arts / Crafts basketball.gimnasia bolley ball, musica, dansa, gimnasia, base ball Field hockey, track, volley ball, cheer, tumblingzumba, glee club, karate Gimnasia	Gymnastics
15 380 158 171 152 228 333 352 378 436	Gymnastics Gymnastics gymnastics/ tumbling Gymnastics Gymnastics / Tumbling, Tennis, Arts / Crafts basketball.gimnasia bolley ball, musica, dansa, gimnasia, base ball Field hockey, track, volley ball, cheer, tumblingzumba, glee club, karate Gimnasia Gymnastic classes for girls	Gymnastics
15 380 158 171 152 228 333 352 378 436 258	Gymnastics Gymnastics gymnastics/ tumbling Gymnastics Gymnastics Gymnastics / Tumbling, Tennis, Arts / Crafts basketball.gimnasia bolley ball, musica, dansa, gimnasia, base ball Field hockey, track, volley ball, cheer, tumblingzumba, glee club, karate Gimnasia Gymnastic classes for girls Gymnastics	Gymnastics
15 380 158 171 152 228 333 352 378 436 258 108	Gymnastics Gymnastics gymnastics/ tumbling Gymnastics / Tumbling, Tennis, Arts / Crafts basketball.gimnasia bolley ball, musica, dansa, gimnasia, base ball Field hockey, track, volley ball, cheer, tumblingzumba, glee club, karate Gimnasia Gymnastic classes for girls Gymnastics Gymnastics	Gymnastics
15 380 158 171 152 228 333 352 378 436 258 108	Gymnastics Gymnastics gymnastics/ tumbling Gymnastics Gymnastics / Tumbling, Tennis, Arts / Crafts basketball.gimnasia bolley ball, musica, dansa, gimnasia, base ball Field hockey, track, volley ball, cheer, tumblingzumba, glee club, karate Gimnasia Gymnastic classes for girls Gymnastics Gymnastics Gymnastics Gymnastics Gymnastics at montevalle / new pool closer to 91914 for lessons	Gymnastics
15 380 158 171 152 228 333 352 378 436 258 108 341 363	Gymnastics Gymnastics gymnastics/ tumbling Gymnastics Gymnastics Gymnastics / Tumbling, Tennis, Arts / Crafts basketball.gimnasia bolley ball, musica, dansa, gimnasia, base ball Field hockey, track, volley ball, cheer, tumblingzumba, glee club, karate Gimnasia Gymnastic classes for girls Gymnastics Gymnastics Gymnastics Gymnastics at montevalle / new pool closer to 91914 for lessons gymnastics on saturdays	Gymnastics
15 380 158 171 152 228 333 352 378 436 258 108 341 363 155	Gymnastics Gymnastics gymnastics/ tumbling Gymnastics Gymnastics Gymnastics / Tumbling, Tennis, Arts / Crafts basketball.gimnasia bolley ball, musica, dansa, gimnasia, base ball Field hockey, track, volley ball, cheer, tumblingzumba, glee club, karate Gimnasia Gymnastic classes for girls Gymnastics Gymnastics Gymnastics Gymnastics at montevalle / new pool closer to 91914 for lessons gymnastics, art classes	Gymnastics
15 380 158 171 152 228 333 352 378 436 258 108 341 363 155 401	Gymnastics Gymnastics/ tumbling Gymnastics/ Gymnastics/ Tumbling, Tennis, Arts / Crafts basketball.gimnasia bolley ball, musica, dansa, gimnasia, base ball Field hockey, track, volley ball, cheer, tumblingzumba, glee club, karate Gimnasia Gymnastic classes for girls Gymnastics Gymnastics Gymnastics Gymnastics at montevalle / new pool closer to 91914 for lessons gymnastics, art classes gymnastics, art classes gymnastics, swimming,martial arts	Gymnastics
15 380 158 171 152 228 333 352 378 436 258 108 341 363 155 401	Gymnastics Gymnastics/ tumbling Gymnastics/ tumbling Gymnastics Gymnastics / Tumbling, Tennis, Arts / Crafts basketball.gimnasia bolley ball, musica, dansa, gimnasia, base ball Field hockey, track, volley ball, cheer, tumblingzumba, glee club, karate Gimnasia Gymnastic classes for girls Gymnastics Gymnastics Gymnastics Gymnastics at montevalle / new pool closer to 91914 for lessons gymnastics, art classes gymnastics, art classes gymnastics, swimming,martial arts Swim team/more gymnastics & dance	Gymnastics
15 380 158 171 152 228 333 352 378 436 258 108 341 363 155 401 319	Gymnastics Gymnastics/ tumbling Gymnastics/ tumbling Gymnastics / Tumbling, Tennis, Arts / Crafts basketball.gimnasia bolley ball, musica, dansa, gimnasia, base ball Field hockey, track, volley ball, cheer, tumblingzumba, glee club, karate Gimnasia Gymnastic classes for girls Gymnastics Gymnastics Gymnastics Gymnastics at montevalle / new pool closer to 91914 for lessons gymnastics, art classes gymnastics, art classes gymnastics, swimming,martial arts Swim team/more gymnastics & dance language	Gymnastics
15 380 158 171 152 228 333 352 378 436 258 108 341 363 155 401 319	Gymnastics Gymnastics/ tumbling Gymnastics/ tumbling Gymnastics Gymnastics / Tumbling, Tennis, Arts / Crafts basketball.gimnasia bolley ball, musica, dansa, gimnasia, base ball Field hockey, track, volley ball, cheer, tumblingzumba, glee club, karate Gimnasia Gymnastic classes for girls Gymnastics Gymnastics Gymnastics Gymnastics at montevalle / new pool closer to 91914 for lessons gymnastics, art classes gymnastics, art classes gymnastics, swimming,martial arts Swim team/more gymnastics & dance language Language Classes	Gymnastics
15 380 158 171 152 228 333 352 378 436 258 108 341 363 155 401 319 384 431	Gymnastics Gymnastics/ tumbling Gymnastics/ tumbling Gymnastics / Tumbling, Tennis, Arts / Crafts basketball.gimnasia bolley ball, musica, dansa, gimnasia, base ball Field hockey, track, volley ball, cheer, tumblingzumba, glee club, karate Gimnasia Gymnastic classes for girls Gymnastics Gymnastics Gymnastics Gymnastics at montevalle / new pool closer to 91914 for lessons gymnastics, art classes gymnastics, art classes gymnastics, wimming,martial arts Swim team/more gymnastics & dance language Language Classes Interactive spanish classes, classes for emotional well-being during their	Gymnastics
15 380 158 171 152 228 333 352 378 436 258 108 341 363 155 401 319 384 431	Gymnastics Gymnastics/ tumbling Gymnastics/ tumbling Gymnastics Gymnastics / Tumbling, Tennis, Arts / Crafts basketball.gimnasia bolley ball, musica, dansa, gimnasia, base ball Field hockey, track, volley ball, cheer, tumblingzumba, glee club, karate Gimnasia Gymnastic classes for girls Gymnastics Gymnastics Gymnastics Gymnastics at montevalle / new pool closer to 91914 for lessons gymnastics, art classes gymnastics, art classes gymnastics, wimming,martial arts Swim team/more gymnastics & dance language Language Classes Interactive spanish classes, classes for emotional well-being during their transition to teens.	Gymnastics
15 380 158 171 152 228 333 352 378 436 258 108 341 363 155 401 319 384 431	Gymnastics Gymnastics/ tumbling Gymnastics Gymnastics/ Tumbling, Tennis, Arts / Crafts basketball.gimnasia bolley ball, musica, dansa, gimnasia, base ball Field hockey, track, volley ball, cheer, tumblingzumba, glee club, karate Gimnasia Gymnastic classes for girls Gymnastics Gymnastics Gymnastics Gymnastics at montevalle / new pool closer to 91914 for lessons gymnastics, art classes gymnastics, art classes gymnastics, wimming,martial arts Swim team/more gymnastics & dance language Language Classes Interactive spanish classes, classes for emotional well-being during their transition to teens. Music and language	Gymnastics Language Language
15 380 158 171 152 228 333 352 378 436 258 108 341 363 155 401 319 384 431	Gymnastics Gymnastics/ tumbling Gymnastics/ tumbling Gymnastics Gymnastics / Tumbling, Tennis, Arts / Crafts basketball.gimnasia bolley ball, musica, dansa, gimnasia, base ball Field hockey, track, volley ball, cheer, tumblingzumba, glee club, karate Gimnasia Gymnastic classes for girls Gymnastics Gymnastics Gymnastics Gymnastics at montevalle / new pool closer to 91914 for lessons gymnastics, art classes gymnastics, art classes gymnastics, wimming,martial arts Swim team/more gymnastics & dance language Language Classes Interactive spanish classes, classes for emotional well-being during their transition to teens.	Gymnastics Language Language Language
15 380 158 171 152 228 333 352 378 436 258 108 341 363 155 401 319 384 431	Gymnastics Gymnastics/ tumbling Gymnastics Gymnastics/ Tumbling, Tennis, Arts / Crafts basketball.gimnasia bolley ball, musica, dansa, gimnasia, base ball Field hockey, track, volley ball, cheer, tumblingzumba, glee club, karate Gimnasia Gymnastic classes for girls Gymnastics Gymnastics Gymnastics Gymnastics at montevalle / new pool closer to 91914 for lessons gymnastics, art classes gymnastics, art classes gymnastics, wimming,martial arts Swim team/more gymnastics & dance language Language Classes Interactive spanish classes, classes for emotional well-being during their transition to teens. Music and language	Gymnastics Language Language Language
15 380 158 171 152 228 333 352 378 436 258 108 341 363 155 401 319 384 431 392 174	Gymnastics Gymnastics/ tumbling Gymnastics Gymnastics / Tumbling, Tennis, Arts / Crafts basketball.gimnasia bolley ball, musica, dansa, gimnasia, base ball Field hockey, track, volley ball, cheer, tumblingzumba, glee club, karate Gimnasia Gymnastic classes for girls Gymnastics Gymnastics Gymnastics Gymnastics Gymnastics at montevalle / new pool closer to 91914 for lessons gymnastics, art classes gymnastics, art classes gymnastics, swimming,martial arts Swim team/more gymnastics & dance language Language Classes Interactive spanish classes, classes for emotional well-being during their transition to teens. Music and language Running Club, T-ball/Softball, American Sign Language, Anti-Bullying,	Gymnastics Language Language Language Language
15 380 158 171 152 228 333 352 378 436 258 108 341 363 155 401 319 384 431 392 174 415 460	Gymnastics Gymnastics/ tumbling Gymnastics Gymnastics / Tumbling, Tennis, Arts / Crafts basketball.gimnasia bolley ball, musica, dansa, gimnasia, base ball Field hockey, track, volley ball, cheer, tumblingzumba, glee club, karate Gimnasia Gymnastic classes for girls Gymnastics Gymnastics Gymnastics Gymnastics Gymnastics at montevalle / new pool closer to 91914 for lessons gymnastics, art classes gymnastics, art classes gymnastics, wimming,martial arts Swim team/more gymnastics & dance language Language Classes Interactive spanish classes, classes for emotional well-being during their transition to teens. Music and language Running Club, T-ball/Softball, American Sign Language, Anti-Bullying, Increase Self-Esteem Basketball, Kung fu	Gymnastics Language
15 380 158 171 152 228 333 352 378 436 258 108 341 363 155 401 319 384 431 392 174 415 460	Gymnastics Gymnastics/ tumbling Gymnastics Gymnastics / Tumbling, Tennis, Arts / Crafts basketball.gimnasia bolley ball, musica, dansa, gimnasia, base ball Field hockey, track, volley ball, cheer, tumblingzumba, glee club, karate Gimnasia Gymnastic classes for girls Gymnastics Gymnastics Gymnastics Gymnastics Gymnastics at montevalle / new pool closer to 91914 for lessons gymnastics, art classes gymnastics, art classes gymnastics, swimming,martial arts Swim team/more gymnastics & dance language Language Classes Interactive spanish classes, classes for emotional well-being during their transition to teens. Music and language Running Club, T-ball/Softball, American Sign Language, Anti-Bullying, Increase Self-Esteem	Gymnastics Language Language Language Language Language Language
15 380 158 171 152 228 333 352 378 436 258 108 341 363 155 401 319 384 431 392 174 415 460 308	Gymnastics Gymnastics Gymnastics Gymnastics Gymnastics Gymnastics Gymnastics Gymnastics Gymnastics / Tumbling, Tennis, Arts / Crafts basketball.gimnasia bolley ball, musica, dansa, gimnasia, base ball Field hockey, track, volley ball, cheer, tumblingzumba, glee club, karate Gimnasia Gymnastic classes for girls Gymnastics Gymnastics Gymnastics Gymnastics Gymnastics at montevalle / new pool closer to 91914 for lessons gymnastics, art classes gymnastics, art classes gymnastics, swimming, martial arts Swim team/more gymnastics & dance language Language Classes Interactive spanish classes, classes for emotional well-being during their transition to teens. Music and language Running Club, T-ball/Softball, American Sign Language, Anti-Bullying, Increase Self-Esteem Basketball, Kung fu Capoeira	Gymnastics Language Language Language Language Language Language Martial Arts Martial Arts
15 380 158 171 152 228 333 352 378 436 258 108 341 363 155 401 319 384 431 392 174 415 460 308	Gymnastics Gymnastics/ tumbling Gymnastics Gymnastics / Tumbling, Tennis, Arts / Crafts basketball.gimnasia bolley ball, musica, dansa, gimnasia, base ball Field hockey, track, volley ball, cheer, tumblingzumba, glee club, karate Gimnasia Gymnastic classes for girls Gymnastics Gymnastics Gymnastics Gymnastics Gymnastics at montevalle / new pool closer to 91914 for lessons gymnastics, art classes gymnastics, art classes gymnastics, wimming,martial arts Swim team/more gymnastics & dance language Language Classes Interactive spanish classes, classes for emotional well-being during their transition to teens. Music and language Running Club, T-ball/Softball, American Sign Language, Anti-Bullying, Increase Self-Esteem Basketball, Kung fu	Gymnastics Language

256	martial arts	Martial Arta
		Martial Arts
	martial arts	Martial Arts
	Tennis/judo	Martial Arts
	Music instruments	Music
421	art, music,	Music
	begining sport skills, skate park class, running classes, homework help,	
	music	Music
333	bolley ball, musica, dansa, gimnasia, base ball	Music
49	Code, piano, yoga	Music
224	Enrichment (cooking, art, dance, music)	Music
405	Guitar, Water Polo classes	Music
305	Hip hop dance and playing musical instruments	Music
105	instrument teaching, cross-fit for kids	Music
293	music	Music
174	Music and language	Music
	music: voice, guitar, etc.	Music
	Piano lessons, Recreation Swimming 4pm to 7pm	Music
	Sports, art, music	Music
471	·	No Suggestion
	Yes	No Suggestion
	Yes	No Suggestion
209		No Suggestion
	Yes	No Suggestion
	Yes	
		No Suggestion
486		No Suggestion
	Yes	No Suggestion
128		No Suggestion
138		No Suggestion
251		No Suggestion
252		No Suggestion
261	,	No Suggestion
	yes, scheduling	No Suggestion
419	Hiking	Other
	Chess	Other
	Code, piano, yoga	Other
285	repurposing recyclables and trash	Other
427	Kid and adult programs so we can do it at same time, yoga, Zumba, etc	Other
	begining sport skills, skate park class, running classes, homework help,	
	music	Other
	Chess, tennis, judo	Other
	Cooking classes, etiquette class	Other
52	Dance, home making	Other
383	Entry level activity courses	Other
	Interactive spanish classes, classes for emotional well-being during their	
392	transition to teens.	Other
	lego classes, art, singing, robotics,	Other
	more activities/ supplys equipments	Other
	Robotics	Other
	Running Club, T-ball/Softball, American Sign Language, Anti-Bullying,	
415	Increase Self-Esteem	Other
	Sewing and journalism	Other
	Tennis for beginners under 8 years and more classes after 4:30pm	Other
	tutoring	Other
<u> </u>	begining sport skills, skate park class, running classes, homework help,	
350	music	Other
		5 4101
237	performing arts and arts martials	Performing Arts
	Art/enrichment classes to include 6 year olds, theatre classes	Performing Arts
UZZ	, and and ordered to morado o your olde, alledad oldebook	. onorning Arto

		T
252	Field hockey, track, volley ball, cheer, tumblingzumba, glee club, karate	Performing Arts
	Gymnastics; Acting	Performing Arts
	lego classes, art, singing, robotics,	Performing Arts
	Games for pre schoolers	Preschool
	any class that will help kids with disabilities @Parkway center	_
	adaptive softball	Special Needs
	Activities for kids with ASD	Special Needs
		Special Needs
107	Opportunities for Special needs community	Special Needs
	begining sport skills, skate park class, running classes, homework help,	
	music The state of	Sports
	Tennis for beginners under 8 years and more classes after 4:30pm	Sports
	Basketball, Kung fu	Sports
	Table Tennis	Sports
	soccer	Sports
195	Indoor soccer field	Sports
	more locations and dates for open gym for volleyball	Sports
	Baseball	Sports
	Football, Soccer	Sports
	mas deportes	Sports
	Volleyball, cooking	Sports
	Volleyball	Sports
	Sports events	Sports
	bolley ball, musica, dansa, gimnasia, base ball	Sports
410	Art, swim, sports	Sports
374	Arts for youth, soccer	Sports
409	Baseball, swim facility closer to home	Sports
211	Basketball / soccer	Sports
228	basketball.gimnasia	Sports
159	Boxing, kickboxing, football	Sports
136	Chess, tennis, judo	Sports
385	Dance, Swim, Sports	Sports
352	Field hockey, track, volley ball, cheer, tumblingzumba, glee club, karate	Sports
437	Flag football	Sports
175	Girls camps during school breaks: soccer, volleyball, basketball	Sports
435	Golf	Sports
152	Gymnastics / Tumbling, Tennis, Arts / Crafts	Sports
14	Gymnastics, soccer, dance	Sports
234	Indoor Soccer	Sports
428	La cross	Sports
	Lacrosse	Sports
	Lacrosse, Field Hockey	Sports
	mentoring programs, low cost sports, swimming, sailing water sports	Sports
	More soccer, basketball, golf, tennis and archery	Sports
	more volleyball for 10-13 year olds	Sports
	Mountain Bike	Sports
	Parkour, gymnastics for boys	Sports
	Robotics, golf, kick ball,	Sports
	Running Club, T-ball/Softball, American Sign Language, Anti-Bullying,	F
415	Increase Self-Esteem	Sports
	Soccer , golf , yoga	Sports
	Soccer, art	Sports
	Softball, baseball	Sports
	Sports	Sports
	Sports m-Friday, arts	Sports
	Sports, karate	Sports
	Summer volleyball league, red swim team	Sports
	Swim lessons at one of the Eastlake or Rolling Hills Ranch pools. Golf	орога
2	lessons.	Sports
	t-ball, gymnastics, tumbling	Sports
233	r-ban, gynniasucs, turnbing	Ιομοιιο

398	Track/running, digital media arts	Sports
200	Yes, boxing	Sports
260	yes, weekend sports	Sports
	Yoga, girls basketball	Sports
	recreation swim year round	Swimming
	- Constitution Chiling State County	Ownining
247	Swim Facilities open all day and on weekends	Swimming
	Swim team/more gymnastics & dance	Swimming
	Weekend swiming	Swimming
	Swimming lessons through the schools	Swimming
	Art, swim, sports	Swimming
	Baseball, swim facility closer to home	Swimming
	Dance, Swim, Sports	Swimming
	gymnastics,swimming,martial arts	Swimming
	mentoring programs, low cost sports, swimming, sailing water sports	Swimming
417	Piano lessons, Recreation Swimming 4pm to 7pm	Swimming
222	Summer volleyball league, red swim team	Swimming
	Swim lessons at one of the Eastlake or Rolling Hills Ranch pools. Golf	
2	lessons.	Swimming
	Guitar, Water Polo classes	Water Sports
	mentoring programs, low cost sports, swimming, sailing water sports	Water Sports
414	Water polo	Water Sports Water Sports
230		Water oports
249		
348		
14		
312		
452		
306		
479		
175		
457		
447		
426		
348		
277		
49		
91		
177		
395		
460		
285		+
239		+
239		+
44-		
415		
281		
49		
14		
285		
312		
289		
407		
12		
33		
139		
473		
476		
142		
9		
100		
484		
495		

268		
461		
65		
192		
229		
299		
321		
193		
302	2	
359	1	
336	06/12/2015 06/08/2015	
443	06/08/2015	

Number	Teens (13-17)	Categories
Nullibel	16613 (13-17)	Categories
115	You need to divide this category middle school/highschool	No Suggestion
177	organized sports and fitness	Sports
338	organized operio and nations	Орогіз
48		
	Tutoring	Other
178		
165		
411 404		
	Languages	Language
	Computers	Other
318		
182	0	
141		
264		
407 181		
322		
226		
210		
479		
344		
441		
	soccer	Sports
463		
291		
385		
50		
361		
375		
307 343		
352		
464		
301		
490		
397	Team sports/ training	Sports
	volunteer and leadership opportunities (8-17	Other
304 479	yes. arts, fitness	Fitness
301		1 101033
449		
	Gymnastics; Acting	Gymnastics
	Soccer	Sports
274		
445 263		
341		
	yoga, tai chi	Fitness
141		
104		
166		
272 442		
63		

	_	
233		
164		
310		
456		
456		
146		
490		
446		
	Albion Soccer	Sports
340		Орогьз
		_
223		
357	Cooking classes	Cooking
136		
109	Judo	Martial Arts
375		
434		_
		_
463		
146		
490		
157		
		1
1 004	Hamowark again loadarchin northarchin with middle/high aghan	Other
224	Homework, social, leadership, partnership with middle/ high school	Otner
1	same as above [mentoring programs, low cost sports, swimming,	
166	sailing water sports] plus safe hang out environment	Sports
205	Camps	Categories
379		- caregories
112		
		_
408		
231		
264		
	contemporary dance, jazz	Dance
		Dance
276		
407		
301		
	N/A	No Suggestion
294		No Suggestion
	ART, COOKING	Art
	cooking art and dance	Cooking
32	Yes	No Suggestion
496	yes	No Suggestion
	Yes	No Suggestion
	Don't know	No Suggestion
218		No Suggestion
40	No	No Suggestion
130	Yes	No Suggestion
	Yes, all necessary	No Suggestion
	ANY (Really needed especially near Feaster Elementary)	Other
		Oute
254		
470		
17		
55		
102		1
		+
131		+
145		
207		
466		
498		
202		
		_
491		
1		
235	Tell me what is presently offered then ask this question	No Suggestion

000	Ishia ayungay iyas massaa lama	IN - Our ti
	this survey just got too long	No Suggestion
275		
356		
215	ves	No Suggestion
140		in caggeries
143		
488		
24		
64		
95		
135		
137		
148		
214		
220		
221		
250		
180	Sporting Activities	Sports
170		
198		
		Danie
	Dance	Dance
162		
324		
	better pool	Swimming
	Middle School and High School Rec Water Polo, Spring Board Diving,	Ownining
	and Swim Teams	Water Sports
290		
456		
63		
407		
415		
136		
324		
103		
322		
144		
194		
490		
	Dances at locate high schools	Othor
		Other
346		
	N/A	No Suggestion
226	Music	Music
101	community service programs	Other
	leadership roles	Other
	Sports	Sports
386	Sports	Sports
147	Performing arts	Performing Arts
	-	J
394		
382		
287		
103		
487		
455		
455		
	Running Club, Softball, American Sign Language, Anti-Bullying,	
	Increase Self-Esteem	Sports
301	Girls basketball	Sports
	Volleyball	Sports
233		-
		Compo
7X 4	Engineering/science camps	Camps

407	and the second control of the second control	
407	sports, art, music, social programs, clubs v	Art
	Organized Sports	Sports
	Sports, art	Sports
430		
335		
442		
63		
345		
315		
291		
362		
1		
297		
361		
463		
399		
367		
340		
263		
456		
136		
434		
198		
210		
	art, swim, sports	Art
385	Sports	Sports
303	boxing, roller hockey	Sports
402	Voleyhall	Sports
402 327	Voleyball	Sports
402 327 406	Voleyball Sport	Sports
402 327 406 389	Voleyball Sport golf	Sports Sports
402 327 406 389 238	Voleyball Sport	Sports
402 327 406 389	Voleyball Sport golf	Sports Sports
402 327 406 389 238	Voleyball Sport golf	Sports Sports
402 327 406 389 238	Voleyball Sport golf	Sports Sports
402 327 406 389 238 391	Voleyball Sport golf	Sports Sports
402 327 406 389 238 391 299 141	Voleyball Sport golf Swimming - water polo on the EAST side	Sports Sports
402 327 406 389 238 391 299 141 203	Voleyball Sport golf Swimming - water polo on the EAST side	Sports Sports
402 327 406 389 238 391 299 141 203 121	Voleyball Sport golf Swimming - water polo on the EAST side	Sports Sports
402 327 406 389 238 391 299 141 203 121 366	Voleyball Sport golf Swimming - water polo on the EAST side	Sports Sports
402 327 406 389 238 391 299 141 203 121 366 151	Voleyball Sport golf Swimming - water polo on the EAST side	Sports Sports
402 327 406 389 238 391 299 141 203 121 366 151 342	Voleyball Sport golf Swimming - water polo on the EAST side	Sports Sports
402 327 406 389 238 391 299 141 203 121 366 151 342 146	Voleyball Sport golf Swimming - water polo on the EAST side	Sports Sports Water Sports
402 327 406 389 238 391 299 141 203 121 366 151 342 146 114	Voleyball Sport golf Swimming - water polo on the EAST side	Sports Sports Water Sports Art
402 327 406 389 238 391 299 141 203 121 366 151 342 146 114	Voleyball Sport golf Swimming - water polo on the EAST side	Sports Sports Water Sports
402 327 406 389 238 391 299 141 203 121 366 151 342 146 114 51	Voleyball Sport golf Swimming - water polo on the EAST side	Sports Sports Water Sports Art
402 327 406 389 238 391 299 141 203 121 366 151 342 146 114 51 444	Voleyball Sport golf Swimming - water polo on the EAST side	Sports Sports Water Sports Art
402 327 406 389 238 391 299 141 203 121 366 151 342 146 114 51 444 421	Voleyball Sport golf Swimming - water polo on the EAST side	Sports Sports Water Sports Art
402 327 406 389 238 391 299 141 203 121 366 151 342 146 114 51 444 421 374	Voleyball Sport golf Swimming - water polo on the EAST side Art Art (painting)	Sports Sports Water Sports Art
402 327 406 389 238 391 299 141 203 121 366 151 342 146 114 51 444 421 374 316	Voleyball Sport golf Swimming - water polo on the EAST side Art Art (painting)	Sports Sports Water Sports Art
402 327 406 389 238 391 299 141 203 121 366 151 342 146 114 51 444 421 374 316 224	Voleyball Sport golf Swimming - water polo on the EAST side Art Art (painting)	Sports Sports Water Sports Art
402 327 406 389 238 391 299 141 203 121 366 151 342 146 114 51 444 421 374 316 224 318	Voleyball Sport golf Swimming - water polo on the EAST side Art Art (painting)	Sports Sports Water Sports Art
402 327 406 389 238 391 299 141 203 121 366 151 342 146 114 51 444 421 374 316 224 318 152	Voleyball Sport golf Swimming - water polo on the EAST side Art Art (painting)	Sports Sports Water Sports Art
402 327 406 389 238 391 299 141 203 121 366 151 342 146 114 51 444 421 374 316 224 318 152 155	Voleyball Sport golf Swimming - water polo on the EAST side Art Art (painting)	Sports Sports Water Sports Art
402 327 406 389 238 391 299 141 203 121 366 151 342 146 114 51 444 421 374 316 224 318 152 155	Voleyball Sport golf Swimming - water polo on the EAST side Art Art (painting)	Sports Sports Water Sports Art
402 327 406 389 238 391 299 141 203 121 366 151 342 146 114 51 444 421 374 316 224 318 152 155 320	Voleyball Sport golf Swimming - water polo on the EAST side Art Art (painting)	Sports Sports Water Sports Art
402 327 406 389 238 391 299 141 203 121 366 151 342 146 114 421 374 421 374 316 224 318 152 155 320 423	Voleyball Sport golf Swimming - water polo on the EAST side Art Art (painting)	Sports Sports Water Sports Art
402 327 406 389 238 391 299 141 203 121 366 151 342 146 114 51 444 421 374 316 224 318 152 155 320 423 418	Voleyball Sport golf Swimming - water polo on the EAST side Art Art (painting)	Sports Sports Water Sports Art
402 327 406 389 238 391 299 141 203 121 366 151 342 146 114 51 444 421 374 316 224 318 152 155 320 423 418 90	Voleyball Sport golf Swimming - water polo on the EAST side Art Art (painting)	Sports Sports Water Sports Art
402 327 406 389 238 391 299 141 203 121 366 151 342 146 114 51 444 421 374 316 224 318 152 155 320 423 418 90 339	Voleyball Sport golf Swimming - water polo on the EAST side Art Art (painting)	Sports Sports Water Sports Art
402 327 406 389 238 391 299 141 203 121 366 151 342 146 114 51 444 421 374 316 224 318 152 155 320 423 418 90	Voleyball Sport golf Swimming - water polo on the EAST side Art Art (painting)	Sports Sports Water Sports Art

175	Girls camps during school breaks: volleyball, lacrosse, basketball	Sports
116	and sampe daring content product. Folloyban, lacrosco, backetban	Ороно
452	Learning to cook, sew, knit, etiquette class	Cooking
314	3 , . ,	- coming
94		
316		
184		
333		
53		
255		
52		
224		
14		
305		
423		
329		
319		
424	Pilates	Fitness
	run club	Fitness
154		
286		
4		
_		
289		
49		
105		
353		
168		
172		
334		
. 554		
		Dance
14	Dance, music, art	Dance Gymnastics
14 15	Dance, music, art Gymnastics	Gymnastics
14 15 380	Dance, music, art Gymnastics Gymnastics	Gymnastics Gymnastics
14 15 380 158	Dance, music, art Gymnastics	Gymnastics
14 15 380 158 171	Dance, music, art Gymnastics Gymnastics bmx riding	Gymnastics Gymnastics
14 15 380 158	Dance, music, art Gymnastics Gymnastics bmx riding	Gymnastics Gymnastics
14 15 380 158 171 152	Dance, music, art Gymnastics Gymnastics bmx riding	Gymnastics Gymnastics
14 15 380 158 171 152 228 333	Dance, music, art Gymnastics Gymnastics bmx riding	Gymnastics Gymnastics
14 15 380 158 171 152 228 333	Dance, music, art Gymnastics Gymnastics bmx riding	Gymnastics Gymnastics
14 15 380 158 171 152 228 333 352 378	Dance, music, art Gymnastics Gymnastics bmx riding	Gymnastics Gymnastics
14 15 380 158 171 152 228 333 352 378 436	Dance, music, art Gymnastics Gymnastics bmx riding	Gymnastics Gymnastics
14 15 380 158 171 152 228 333 352 378 436 258	Dance, music, art Gymnastics Gymnastics bmx riding	Gymnastics Gymnastics
14 15 380 158 171 152 228 333 352 378 436 258 108	Dance, music, art Gymnastics Gymnastics bmx riding	Gymnastics Gymnastics
14 15 380 158 171 152 228 333 352 378 436 258 108	Dance, music, art Gymnastics Gymnastics bmx riding	Gymnastics Gymnastics
14 15 380 158 171 152 228 333 352 378 436 258 108 341 363	Dance, music, art Gymnastics Gymnastics bmx riding	Gymnastics Gymnastics
14 15 380 158 171 152 228 333 352 378 436 258 108 341 363 155	Dance, music, art Gymnastics Gymnastics bmx riding	Gymnastics Gymnastics
14 15 380 158 171 152 228 333 352 378 436 258 108 341 363 155 401	Dance, music, art Gymnastics Gymnastics bmx riding	Gymnastics Gymnastics
14 15 380 158 171 152 228 333 352 378 436 258 108 341 363 155 401	Dance, music, art Gymnastics Gymnastics bmx riding	Gymnastics Gymnastics Sports
14 15 380 158 171 152 228 333 352 378 436 258 108 341 363 155 401 319	Dance, music, art Gymnastics Gymnastics bmx riding	Gymnastics Gymnastics
14 15 380 158 171 152 228 333 352 378 436 258 108 341 363 155 401	Dance, music, art Gymnastics Gymnastics bmx riding	Gymnastics Gymnastics Sports
14 15 380 158 171 152 228 333 352 378 436 258 108 341 363 155 401 319 384 431	Dance, music, art Gymnastics Gymnastics bmx riding	Gymnastics Gymnastics Sports
14 15 380 158 171 152 228 333 352 378 436 258 108 341 363 155 401 319 384 431	Dance, music, art Gymnastics Gymnastics bmx riding	Gymnastics Gymnastics Sports
14 15 380 158 171 152 228 333 352 378 436 258 108 341 363 155 401 319 384 431	Dance, music, art Gymnastics Gymnastics bmx riding	Gymnastics Gymnastics Sports
14 15 380 158 171 152 228 333 352 378 436 258 108 341 363 155 401 319 384 431	Dance, music, art Gymnastics Gymnastics bmx riding	Gymnastics Gymnastics Sports
14 15 380 158 171 152 228 333 352 378 436 258 108 341 363 155 401 319 384 431	Dance, music, art Gymnastics Gymnastics bmx riding	Gymnastics Gymnastics Sports
14 15 380 158 171 152 228 333 352 378 436 258 108 341 363 155 401 319 384 431	Dance, music, art Gymnastics Gymnastics bmx riding	Gymnastics Gymnastics Sports
14 15 380 158 171 152 228 333 352 378 436 258 108 341 363 155 401 319 384 431	Dance, music, art Gymnastics Gymnastics bmx riding	Gymnastics Gymnastics Sports
14 15 380 158 171 152 228 333 352 378 436 258 108 341 363 155 401 319 384 431 392 174	Dance, music, art Gymnastics Gymnastics bmx riding	Gymnastics Gymnastics Sports
14 15 380 158 171 152 228 333 352 378 436 258 108 341 363 155 401 319 384 431	Dance, music, art Gymnastics Gymnastics bmx riding	Gymnastics Gymnastics Sports

256		
262		
109		
89		
421		
289		
333		
49		
224		
405		
305		
105		
202		
293		
174		
393		
417		
407		
471	VAS	No Suggestion
4/1	ycs	No Suggestion
93	Yes	No Suggestion
97	Yes	No Suggestion
209	Yes	No Suggestion
11		00
88		
486		
58		
59		
96		
101		
128		
138		
251		
252		
261		
481		
410	Hiking	Fitness
225	Chess	
325	Ciless	Other
49	Code, piano, yoga	Other
285	foosball, guitar lessons, Japanese language lessons	Other
427		
289		
400		
136		
452		
52		
383		
392		
392		
320		
365		
454		
415		
444		
444		
298		
370		
350		
237		
237		
322		

		_
352		
194		
320		
110		
	more dance classes but dayli or exercise kind classes	Fitness
269		
280		
107		
	running classes, boot camps, driving prep, music/instrument play	Fitness
298	Hands on building	Other
460	Volleyball, Modeling, Gymnastics	Sports
	Table Tennis	Sports
189	golf Indoor soccer field	Sports
195	indoor soccer field	Sports
459	more locations and dates for open gym for volleyball	Sports
371	Baseball for females and Males	Sports
422	Football, Soccer, Basketball for 14+	Sports
	mas deportes	Sports
	volleyball, soccer	Sports
396		
6		
333		
410		
374		
409		
211 228		
159		
136		
385		
352 437		
175		
435		
152		
14		
234		
428		
331		
169		
166 453		+
245		
425		
274		
264		
415		
353		
90		
57		
372		
339		
198		
222		
2		
233		

398		
200		
260		
301		
246	recreation swim year round	Swimming
	•	
247	Swim Facilities open all day and on weekends	Swimming
319	emin r delinade open an day and on weekende	Ownning
413		
127		
410		
409		
385		
401		
166		
417		
222		
2		
405		
166		
414		
	After school program	After School
	sewing classes cooking art and dance	Art
	· ·	Art
	Dance, music, art	Art
	I notice that teens activities guitar playing,painting classes	Art
	Learning to cook, sew, knit, etiquette class	Art
	Sports, art	Art
	yes. arts, fitness	Art
	Girls camps during school breaks: volleyball, lacrosse, basketball	Camps
457	ART, COOKING	Cooking
447	Cooking for kids	Cooking
426	dance	Dance
348	cooking art and dance	Dance
277	carreras de velocidad y de obstaculos	Fitness
	Code, piano, yoga	Fitness
	Fitness classes	Fitness
	organized sports and fitness	Fitness
	Zumba, body works, yoga,	Fitness
	Volleyball, Modeling, Gymnastics	Gymnastics
	foosball, guitar lessons, Japanese language lessons	1.
		Language
∠39	foreign language, homework help	Language
	Running Club, Softball, American Sign Language, Anti-Bullying,	Lancon
	Increase Self-Esteem	Language
	Teen groups. And world languages	Language
	Code, piano, yoga	Music
	Dance, music, art	Music
	foosball, guitar lessons, Japanese language lessons	Music
	I notice that teens activities guitar playing,painting classes	Music
	running classes, boot camps, driving prep, music/instrument play	Music
	sports, art, music, social programs, clubs v	Music
	Yes	No Suggestion
33	Yes	No Suggestion
	Yes	No Suggestion
473	yes	No Suggestion
476		No Suggestion
142	Yes	No Suggestion
	Yes Yes	
9	Yes	No Suggestion
9 100	Yes Yes	No Suggestion No Suggestion
9	Yes Yes yes	No Suggestion

281	Teen groups. And world languages	Other
201	Teen groups. 7 tha world languages	Otrici
400	Outdoor Music Events	Other
400	Catagor Masic Events	Otrici
120	Rec center near Olympian HS area	Other
	foreign language, homework help	Other
	Learning to cook, sew, knit, etiquette class	Other
	mentoring or ebtrepreneurship	Other
	Public speaking, volunteering	Other
	running classes, boot camps, driving prep, music/instrument play	Other
	Running Club, Softball, American Sign Language, Anti-Bullying,	00.
415	Increase Self-Esteem	Other
	same as above [mentoring programs, low cost sports, swimming,	
166	sailing water sports] plus safe hang out environment	Other
	Social activities	Other
407	sports, art, music, social programs, clubs v	Other
	study skills	Other
	Volleyball, Modeling, Gymnastics	Other
194	Gymnastics; Acting	Performing Arts
	ADAPTED SPORTS FOR VISION IMPAIRED	Special Needs
448	tennis,	Sports
217	yes, volleyball night	Sports
179	Xgames competition	Sports
	Field hockey	Sports
163	night futsal, open futsal - not organized programming	Sports
	3 on 3 tournament	Sports
410	art, swim, sports	Sports
85	Basketball	Sports
	basketball league year round	Sports
56	Dodgeball	Sports
451	Football	Sports
	running classes, boot camps, driving prep, music/instrument play	Sports
	Sports	Sports
	sports, art, music, social programs, clubs v	Sports
410	art, swim, sports	Swimming
	same as above [mentoring programs, low cost sports, swimming,	
	sailing water sports] plus safe hang out environment	Swimming
429	more pools for access of public school athletic programs	Water Sports
400	same as above [mentoring programs, low cost sports, swimming,	
	sailing water sports] plus safe hang out environment	Water Sports
	Swim and dive	Water Sports
474 242		
309		
240		
240		
407		
707		
286		
193		
5		
98		
349		
377		
273		

NI	A J. J.	0-4
Number	Adult	Categories
	Devent shild estimates	Other
115	Parent-child activities	Other
l		
177		
338		
48		
	Yoga	Fitness
	Financing	Other
165		
411		
404		
360	Languages	Language
	Dance	Dance
318		
182	3	
141	-	
264		
407		
181		
322		
226		
210		
479		
344		_
	Couples dance lessons	Dance
	soccer, gym workout	Sports
463	aerobics, zumba, yoga	Fitness
291		
385		
50		
361		
375		
307		
343		
352		
464		
301		
490		
	More coed softball and soccer teams	Sports
	book club, yoga classes	Other
304		
479		
301		
	Yoga	Fitness
	Gymnastics; Singing Classes	
		Gymnastics
	Crossfit	Fitness
274		C:4::
	Zumba	Fitness
263		
341		
332	yoga, tai chi	Fitness
141		
104		
166		
272		
442		
63		

233		
164		
310		
456		
146		
490		
446		
292		
340		
223	Dance Class (Salsa, Swing)	Dance
357	Boot camps	Fitness
136		
109		
	Yoga	Fitness
	Volleyball, softball, women's teams	
	volleyball, sollball, women's teams	Sports
463		
146		
490		
157	aerobics type classes with weight training	Fitness
	Woman's Indoor soccer league, fitness classes	
224	(yoga, Pilates)	Sports
	(y - g , · · · · · · · · · · · · · · · · ·	- CPC/10
400	nool open year round and adult anothe leagues	Curimmin -
	pool open year round and adult sports leagues	Swimming
	Neighborhood fair/picnics	Other
	yoga before/after work hours	Fitness
112		
408	Yoga	Fitness
	tennis/ball skills	Sports
	Late evening classes after 7pm, all ages family	
264	classes	Other
	none	
		No Suggestion
	music lessons	Music
407		
301		
458	Golf	Sports
294	not sure	No Suggestion
457	NA	No Suggestion
348	none	No Suggestion
	Yes	No Suggestion
496		No Suggestion
	Yes	
		No Suggestion
	Don't know	No Suggestion
	nutritition classes	Other
	Classes	Other
130		
201		
	Any	No Suggestion
254		No Suggestion
470		No Suggestion
17		140 Gaggestion
55		
102		
131		
145		
207		
466		
498		
202		
491		
	Tell me what is presently offered then ask this	
235	question	No Suggestion

000	Ishia ayunyay iyas massaa lama	Na Oceana attan
	this survey just got too long	No Suggestion
	Tennis	Sports
356		
215		
140	Yes	No Suggestion
	Yes	No Suggestion
	yes	No Suggestion
24		
64		
95		
135		
		+
137		
148		
214		
220		
221		
250		
180		
170	Childcare during classes	Other
198		
	Craft such as knitting crochet sewing	Art
		,
162		0.1
	clases de computación	Other
350	better pool	Swimming
	Masters Swim Team. Lap Swim open when pool is	
296	open and on weekends	Swimming
200	Kickboxing, workouts at parks, nutrition classes	Other
290	Nickboxing, workouts at parks, nutrition classes	Other
456		
63		
407		
415		
136		
324		
103		
322	Language classesSpanish, Mandarin	Language
	Sewing class	Art
		/\l
194		
490		
278	Ceramics yoga	Art
346		
376	N/A	No Suggestion
226		
		+
	On all Analysis and Library Hall	
181	·	Dance
<u> </u>	leadership roles	Other
153	Sports	Sports
386		T i
147		No Suggestion
H-147	, iii adairiiidd	140 Ouggestion
394		
382		
287		
103		
487		1
		Consumbs
455	soccer	Sports
415	American Sign Language, Running Club	Language
301		
16		Fitness
233		. 101000
283		1

	Sports, art, music, social programs/volunteer	
407	activities	Sports
	Excercise Programs	Fitness
		Filliess
306		
430		
335		
442	Working out	Fitness
63	Exercise, gym, tennis classes	Sports
345	golf, tennis	Sports
315	volleyball	Sports
291		
362		
1		
297		
361		
463		
399		
367		
340		+
263		
4-0		
456		
136		
434		
198		
210		
410		Art
385	Water Exercise, Tai Chi	Fitness
303	over the line	Sports
402		
	Boot camp	Litnaca
		IFIIIIess
		Fitness
406	Exercise classes	Fitness
406 389	Exercise classes golf	Fitness Sports
406 389 238	Exercise classes golf Swimming - water polo on the EAST side	Fitness Sports Water Sports
406 389 238	Exercise classes golf	Fitness Sports
406 389 238 391	Exercise classes golf Swimming - water polo on the EAST side	Fitness Sports Water Sports
406 389 238 391 299	Exercise classes golf Swimming - water polo on the EAST side More open basketball	Fitness Sports Water Sports
406 389 238 391 299	Exercise classes golf Swimming - water polo on the EAST side More open basketball	Fitness Sports Water Sports
406 389 238 391 299 141 203	Exercise classes golf Swimming - water polo on the EAST side More open basketball	Fitness Sports Water Sports
406 389 238 391 299 141 203 121	Exercise classes golf Swimming - water polo on the EAST side More open basketball	Fitness Sports Water Sports
406 389 238 391 299 141 203 121 366	Exercise classes golf Swimming - water polo on the EAST side More open basketball	Fitness Sports Water Sports
406 389 238 391 299 141 203 121 366 151	Exercise classes golf Swimming - water polo on the EAST side More open basketball	Fitness Sports Water Sports
406 389 238 391 299 141 203 121 366 151 342	Exercise classes golf Swimming - water polo on the EAST side More open basketball	Fitness Sports Water Sports
406 389 238 391 299 141 203 121 366 151 342	Exercise classes golf Swimming - water polo on the EAST side More open basketball	Fitness Sports Water Sports Sports
406 389 238 391 299 141 203 121 366 151 342 146	Exercise classes golf Swimming - water polo on the EAST side More open basketball Cooking classes	Fitness Sports Water Sports
406 389 238 391 299 141 203 121 366 151 342 146 114	Exercise classes golf Swimming - water polo on the EAST side More open basketball Cooking classes	Fitness Sports Water Sports Sports
406 389 238 391 299 141 203 121 366 151 342 146 114	Exercise classes golf Swimming - water polo on the EAST side More open basketball Cooking classes	Fitness Sports Water Sports Sports
406 389 238 391 299 141 203 121 366 151 342 146 114	Exercise classes golf Swimming - water polo on the EAST side More open basketball Cooking classes	Fitness Sports Water Sports Sports Cooking
406 389 238 391 299 141 203 121 366 151 342 146 114 51 444 421	Exercise classes golf Swimming - water polo on the EAST side More open basketball Cooking classes Sewing	Fitness Sports Water Sports Sports Cooking
406 389 238 391 299 141 203 121 366 151 342 146 114 51 444 421	Exercise classes golf Swimming - water polo on the EAST side More open basketball Cooking classes Sewing	Fitness Sports Water Sports Sports Cooking
406 389 238 391 299 141 203 121 366 151 342 146 114 51 444 421 374 316	Exercise classes golf Swimming - water polo on the EAST side More open basketball Cooking classes Sewing	Fitness Sports Water Sports Sports Cooking
406 389 238 391 299 141 203 121 366 151 342 146 114 51 444 421 374 316 224	Exercise classes golf Swimming - water polo on the EAST side More open basketball Cooking classes Sewing	Fitness Sports Water Sports Sports Cooking
406 389 238 391 299 141 203 121 366 151 342 146 114 51 444 421 374 316 224 318	Exercise classes golf Swimming - water polo on the EAST side More open basketball Cooking classes Sewing	Fitness Sports Water Sports Sports Cooking
406 389 238 391 299 141 203 121 366 151 342 146 114 51 444 421 374 316 224 318	Exercise classes golf Swimming - water polo on the EAST side More open basketball Cooking classes Sewing	Fitness Sports Water Sports Sports Cooking
406 389 238 391 299 141 203 121 366 151 342 146 114 51 444 421 374 316 224 318 152	Exercise classes golf Swimming - water polo on the EAST side More open basketball Cooking classes Sewing	Fitness Sports Water Sports Sports Cooking
406 389 238 391 299 141 203 121 366 151 342 146 114 51 444 421 374 316 224 318 152 155 320	Exercise classes golf Swimming - water polo on the EAST side More open basketball Cooking classes Sewing	Fitness Sports Water Sports Sports Cooking
406 389 238 391 299 141 203 121 366 151 342 146 114 51 444 421 374 316 224 318 152 155 320 423	Exercise classes golf Swimming - water polo on the EAST side More open basketball Cooking classes Sewing	Fitness Sports Water Sports Sports Cooking
406 389 238 391 299 141 203 121 366 151 342 146 114 51 444 421 374 316 224 318 152 155 320 423 418	Exercise classes golf Swimming - water polo on the EAST side More open basketball Cooking classes Sewing	Fitness Sports Water Sports Sports Cooking
406 389 238 391 299 141 203 121 366 151 342 146 114 51 444 421 374 316 224 318 152 155 320 423 418 90	Exercise classes golf Swimming - water polo on the EAST side More open basketball Cooking classes Sewing	Fitness Sports Water Sports Sports Cooking
406 389 238 391 299 141 203 121 366 151 342 146 114 51 444 421 374 316 224 318 152 155 320 423 418 90 339	Exercise classes golf Swimming - water polo on the EAST side More open basketball Cooking classes Sewing	Fitness Sports Water Sports Sports Cooking
406 389 238 391 299 141 203 121 366 151 342 146 114 51 444 421 374 316 224 318 152 155 320 423 418 90	Exercise classes golf Swimming - water polo on the EAST side More open basketball Cooking classes Sewing	Fitness Sports Water Sports Sports Cooking
406 389 238 391 299 141 203 121 366 151 342 146 114 51 444 421 374 316 224 318 152 155 320 423 418 90 339	Exercise classes golf Swimming - water polo on the EAST side More open basketball Cooking classes Sewing	Fitness Sports Water Sports Sports Cooking

475	Т	
175		
	Boot camp	Fitness
452		
314		
94		
316		
184		
333		
53		
255		
52		
224		
14		
305		
423		
329		
319		
		Γ:t
424	Pilates	Fitness
412	classes for both adult/child at same time	Other
154	Yoga	Fitness
	V 10.00 & 1.00 1.00 1.00	<u> </u>
	Yoga, meditation, crafts, knitting, crocheting quilting	Fitness
4	Yes	No Suggestion
289		
49		
105		
353		
168		
172		
334		
	Volleyball, zumba	Sports
15		
380		
158		
	weight training for woman	Fitness
152	volleyball league	Sports
228		Орогіз
333		
333		
050		
352		
378		
436		
258		
108		
341		
363		
155		
401		
319		
384	language	Language
431	Language Classes	Language
392		
174		
· · · ·		
415		
460		
308		
308		
1		I
050		
352 401		

256		
262		
109		
		Fitness
99	Early exercise classes	Fitness
421		
289		
333		
49		
224		
405		
305		
105		
293		
174		
393		
417		
407		
471		No Suggestion
		No Suggestion
93		
97		
209		
	Yes	No Suggestion
	Yes	No Suggestion
		No Suggestion
486		No Suggestion
58		
59		
96		
101		
128		
138		
251		
252		
261		
481		
		F*.
	Hiking	Fitness
	Yoga	Fitness
49	Piano, yoga, cose	Music
285	dog training, sign language lessons	Other
427	Combo programs w/older kids yoga Zumba etc	Fitness
	2520 programo moidor nido yoga Zamba ete	. 101000
l		
289		
136		
452		
52		
383		
- 303		
l		
392		
320		
365		
454		
		
415		
444		
298		
370		
 		
050		
350		1
	performing arts and arts martials, learning	
237	swimming.	Performing Arts
322		

252		
352		
194		
320		
110		
160		
	Pottery	Art
280		
107		
	gymnastics for adults, volleyball for adults, open	
289	gym hours	Gymnastics
298	Tennis for beginners after 5pm	Sports
	Gourmet cooking classes, ballroom dance	Cooking
	Table Tennis	Sports
189		Sports
195	Indoor soccer field	Sports
		Ороно
450	more locations and dates for open gym for volleyball	Sports
371	more recurred and dates for open gym for volleyball	Орого
422		
326		
184	Variant la attau tima a	F14
	Yoga at better times	Fitness
	Yes	No Suggestion
	bolley ball	Sports
410		
374		
409		
211		
228		
159		
136		
385		
- 555		
352		
437		
175		
435		
152		
14		
234		
428		
331		
169		
166		
453		
245		
425		
274		
264		
415		
353		
90		
57		
372		
339		
198		
222		
2		
233		

000	Τ	
398		
200		
260		
301		
246	recreation swim year round	Swimming
	Swim Facilities open all day and on weekends	Swimming
319	Cross training classes	Fitness
413	weekend swiming	Swimming
127	kayaking and other water sports at J st	Water Sports
410		
409		
385		
401		
166		
417		
222		
1 ^		
2		
405		
166		
414		
230		
	sewing classes	Art
348		
14		
312		
452		
306		
479		
175		
457		
447		
	basketball	Sports
348		
	clases de clay	Art
49		7.1.2
91		
177		
395		
460 285		
239		
415		
281		
49		
14		
285		
312		
289		
407		
	Yes	No Suggestion
	Cardio swimming (workouts)	Swimming
9		
100		
484		
495		

004	Onland and Latin depoins	ln.
281	Salsa and Latin dancing.	Dance
	Community Events with vendors from the	
	neighborhood, More bike lanes & biking, more	
400	hiking opportunities	Other
120		
239		
452		
241		
351		
289		
415		
166		
328		
407		
440		
460		
194		
354		
	pilates, trx	Fitness
217		
		No Suggestion
	bikes /walk & run competition	Sports
	Field hockey	Sports
	same as above	Sports
403		
410		
85		
337		
56		
451		
289		
132		
407		
410		
166		
429		
166		
119		
	Evening art/crafts/music/ classes	Art
	any type of art or music class for adults	Art
	Crotchet or scrapbook	Art
	languages, sewing classes and more cardio	Art
<u> </u>	Sports, art, music, social programs/volunteer	
407	activities	Art
		7 4 4
286	Yoga, meditation, crafts, knitting, crocheting quilting	Art
200	roga, meditation, crans, kintang, crocheting quitting	Ait
	adula danaa ayah aa lina danatoo balloo soo t	
	adult dance such as line dancing, ballroom etc,	<u> </u>
	more swimming pools for recreation swim	Dance
	Belly dance	Dance
	Dance	Dance
	dance	Dance
	Dance (Social and Ballroom)	Dance
273	Dance and yoga	Dance

236	Dance class for adults	Dance
	Dancing - maybe ballroom dancing and dancing for	
92	adults	Dance
28	Golf, martial arts, dance	Dance
460	Gourmet cooking classes, ballroom dance	Dance
	Tai Chi	
		Fitness
	CLASE DE PESAS	Fitness
	Adult swim team, adult exercise classes	Fitness
	Aerobics	Fitness
42	Beginning yoga and health	Fitness
279	book club, yoga classes	Fitness
	boot camps, masters swim	Fitness
	cardio kickboxing	Fitness
	Ceramics yoga	Fitness
278	cross fit, cardio kick boxing, more zumba better	1 101033
		F:4
	intructors	Fitness
	crossfit, bootcamp	Fitness
273	Dance and yoga	Fitness
	Dog Training with interactive play time. hiking trails	
227	and areas of Chula Vista.	Fitness
	Exercise classes	Fitness
	Exercise, gym, tennis classes	Fitness
	Fitness	Fitness
300	gymnastics for adults, volleyball for adults, open	FIUIESS
289	gym hours	Fitness
	Judo, Yoga, Fitness Center at Veterans Recreation	
	Center	Fitness
290	Kickboxing, workouts at parks, nutrition classes	Fitness
240	languages, sewing classes and more cardio	Fitness
	more fitness programs after 5pm; kayaking class @	
313	otay lakes	Fitness
- 0.0	outdoor yoga, Zumba, walking clubs, circuit fitness	1 101000
107	training/bootcamp	Eitness
	u i	Fitness
		F:4
	Piano, yoga, cose	Fitness
347	Pilates	Fitness
347 373	Pilates pilates, weight training, exercise classes	Fitness Fitness
347 373 243	Pilates pilates, weight training, exercise classes Senior work out, plates mild stretch, yoga	Fitness
347 373 243	Pilates pilates, weight training, exercise classes	Fitness Fitness
347 373 243 168	Pilates pilates, weight training, exercise classes Senior work out, plates mild stretch, yoga soccer, gym workout	Fitness Fitness Fitness Fitness
347 373 243 168 219	Pilates pilates, weight training, exercise classes Senior work out, plates mild stretch, yoga soccer, gym workout spinning	Fitness Fitness Fitness Fitness Fitness
347 373 243 168 219 81	Pilates pilates, weight training, exercise classes Senior work out, plates mild stretch, yoga soccer, gym workout spinning Tai chi	Fitness Fitness Fitness Fitness Fitness Fitness
347 373 243 168 219 81 270	Pilates pilates, weight training, exercise classes Senior work out, plates mild stretch, yoga soccer, gym workout spinning Tai chi Tennis, Tai chi	Fitness Fitness Fitness Fitness Fitness Fitness Fitness Fitness Fitness
347 373 243 168 219 81 270	Pilates pilates, weight training, exercise classes Senior work out, plates mild stretch, yoga soccer, gym workout spinning Tai chi Tennis, Tai chi Volleyball, zumba	Fitness Fitness Fitness Fitness Fitness Fitness
347 373 243 168 219 81 270	Pilates pilates, weight training, exercise classes Senior work out, plates mild stretch, yoga soccer, gym workout spinning Tai chi Tennis, Tai chi Volleyball, zumba Woman's Indoor soccer league, fitness classes	Fitness Fitness Fitness Fitness Fitness Fitness Fitness Fitness Fitness
347 373 243 168 219 81 270 14	Pilates pilates, weight training, exercise classes Senior work out, plates mild stretch, yoga soccer, gym workout spinning Tai chi Tennis, Tai chi Volleyball, zumba Woman's Indoor soccer league, fitness classes (yoga, Pilates)	Fitness
347 373 243 168 219 81 270 14	Pilates pilates, weight training, exercise classes Senior work out, plates mild stretch, yoga soccer, gym workout spinning Tai chi Tennis, Tai chi Volleyball, zumba Woman's Indoor soccer league, fitness classes (yoga, Pilates) Yes, health and fitness	Fitness
347 373 243 168 219 81 270 14 224 208 485	Pilates pilates, weight training, exercise classes Senior work out, plates mild stretch, yoga soccer, gym workout spinning Tai chi Tennis, Tai chi Volleyball, zumba Woman's Indoor soccer league, fitness classes (yoga, Pilates) Yes, health and fitness yes, walking tours, gardening	Fitness
347 373 243 168 219 81 270 14 224 208 485	Pilates pilates, weight training, exercise classes Senior work out, plates mild stretch, yoga soccer, gym workout spinning Tai chi Tennis, Tai chi Volleyball, zumba Woman's Indoor soccer league, fitness classes (yoga, Pilates) Yes, health and fitness yes, walking tours, gardening Yoga at Heritage Rec Center	Fitness
347 373 243 168 219 81 270 14 224 208 485	Pilates pilates, weight training, exercise classes Senior work out, plates mild stretch, yoga soccer, gym workout spinning Tai chi Tennis, Tai chi Volleyball, zumba Woman's Indoor soccer league, fitness classes (yoga, Pilates) Yes, health and fitness yes, walking tours, gardening	Fitness
347 373 243 168 219 81 270 14 224 208 485	Pilates pilates, weight training, exercise classes Senior work out, plates mild stretch, yoga soccer, gym workout spinning Tai chi Tennis, Tai chi Volleyball, zumba Woman's Indoor soccer league, fitness classes (yoga, Pilates) Yes, health and fitness yes, walking tours, gardening Yoga at Heritage Rec Center	Fitness
347 373 243 168 219 81 270 14 224 208 485 271	Pilates pilates, weight training, exercise classes Senior work out, plates mild stretch, yoga soccer, gym workout spinning Tai chi Tennis, Tai chi Volleyball, zumba Woman's Indoor soccer league, fitness classes (yoga, Pilates) Yes, health and fitness yes, walking tours, gardening Yoga at Heritage Rec Center Yoga. After dropping off kids at school at 8:45 there	Fitness
347 373 243 168 219 81 270 14 224 208 485 271	Pilates pilates, weight training, exercise classes Senior work out, plates mild stretch, yoga soccer, gym workout spinning Tai chi Tennis, Tai chi Volleyball, zumba Woman's Indoor soccer league, fitness classes (yoga, Pilates) Yes, health and fitness yes, walking tours, gardening Yoga at Heritage Rec Center Yoga. After dropping off kids at school at 8:45 there is not enough time to get to the closest rec center for a 9:00 am class.	Fitness
347 373 243 168 219 81 270 14 224 208 485 271	Pilates pilates, weight training, exercise classes Senior work out, plates mild stretch, yoga soccer, gym workout spinning Tai chi Tennis, Tai chi Volleyball, zumba Woman's Indoor soccer league, fitness classes (yoga, Pilates) Yes, health and fitness yes, walking tours, gardening Yoga at Heritage Rec Center Yoga. After dropping off kids at school at 8:45 there is not enough time to get to the closest rec center for a 9:00 am class. dog training, sign language lessons	Fitness Language
347 373 243 168 219 81 270 14 224 208 485 271	Pilates pilates, weight training, exercise classes Senior work out, plates mild stretch, yoga soccer, gym workout spinning Tai chi Tennis, Tai chi Volleyball, zumba Woman's Indoor soccer league, fitness classes (yoga, Pilates) Yes, health and fitness yes, walking tours, gardening Yoga at Heritage Rec Center Yoga. After dropping off kids at school at 8:45 there is not enough time to get to the closest rec center for a 9:00 am class. dog training, sign language lessons Hspanish beginner	Fitness Language Language
347 373 243 168 219 81 270 14 224 208 485 271 99 285 54	Pilates pilates, weight training, exercise classes Senior work out, plates mild stretch, yoga soccer, gym workout spinning Tai chi Tennis, Tai chi Volleyball, zumba Woman's Indoor soccer league, fitness classes (yoga, Pilates) Yes, health and fitness yes, walking tours, gardening Yoga at Heritage Rec Center Yoga. After dropping off kids at school at 8:45 there is not enough time to get to the closest rec center for a 9:00 am class. dog training, sign language lessons Hspanish beginner languages, sewing classes and more cardio	Fitness Language Language Language
347 373 243 168 219 81 270 14 224 208 485 271 99 285 54 240	Pilates pilates, weight training, exercise classes Senior work out, plates mild stretch, yoga soccer, gym workout spinning Tai chi Tennis, Tai chi Volleyball, zumba Woman's Indoor soccer league, fitness classes (yoga, Pilates) Yes, health and fitness yes, walking tours, gardening Yoga at Heritage Rec Center Yoga. After dropping off kids at school at 8:45 there is not enough time to get to the closest rec center for a 9:00 am class. dog training, sign language lessons Hspanish beginner languages, sewing classes and more cardio Aikido	Fitness Language Language Language Martial Arts
347 373 243 168 219 81 270 14 224 208 485 271 99 285 54 240 191	Pilates pilates, weight training, exercise classes Senior work out, plates mild stretch, yoga soccer, gym workout spinning Tai chi Tennis, Tai chi Volleyball, zumba Woman's Indoor soccer league, fitness classes (yoga, Pilates) Yes, health and fitness yes, walking tours, gardening Yoga at Heritage Rec Center Yoga. After dropping off kids at school at 8:45 there is not enough time to get to the closest rec center for a 9:00 am class. dog training, sign language lessons Hspanish beginner languages, sewing classes and more cardio Aikido Golf, martial arts, dance	Fitness Language Language Language Martial Arts Martial Arts
347 373 243 168 219 81 270 14 224 208 485 271 99 285 54 240 191	Pilates pilates, weight training, exercise classes Senior work out, plates mild stretch, yoga soccer, gym workout spinning Tai chi Tennis, Tai chi Volleyball, zumba Woman's Indoor soccer league, fitness classes (yoga, Pilates) Yes, health and fitness yes, walking tours, gardening Yoga at Heritage Rec Center Yoga. After dropping off kids at school at 8:45 there is not enough time to get to the closest rec center for a 9:00 am class. dog training, sign language lessons Hspanish beginner languages, sewing classes and more cardio Aikido Golf, martial arts, dance Jiu Jitsu, adult soccer	Fitness Language Language Language Martial Arts
347 373 243 168 219 81 270 14 224 208 485 271 99 285 54 240 191 28	Pilates pilates, weight training, exercise classes Senior work out, plates mild stretch, yoga soccer, gym workout spinning Tai chi Tennis, Tai chi Volleyball, zumba Woman's Indoor soccer league, fitness classes (yoga, Pilates) Yes, health and fitness yes, walking tours, gardening Yoga at Heritage Rec Center Yoga. After dropping off kids at school at 8:45 there is not enough time to get to the closest rec center for a 9:00 am class. dog training, sign language lessons Hspanish beginner languages, sewing classes and more cardio Aikido Golf, martial arts, dance Jiu Jitsu, adult soccer Judo, Yoga, Fitness Center at Veterans Recreation	Fitness Language Language Language Martial Arts Martial Arts
347 373 243 168 219 81 270 14 224 208 485 271 99 285 54 240 191 28	Pilates pilates, weight training, exercise classes Senior work out, plates mild stretch, yoga soccer, gym workout spinning Tai chi Tennis, Tai chi Volleyball, zumba Woman's Indoor soccer league, fitness classes (yoga, Pilates) Yes, health and fitness yes, walking tours, gardening Yoga at Heritage Rec Center Yoga. After dropping off kids at school at 8:45 there is not enough time to get to the closest rec center for a 9:00 am class. dog training, sign language lessons Hspanish beginner languages, sewing classes and more cardio Aikido Golf, martial arts, dance Jiu Jitsu, adult soccer	Fitness Language Language Language Martial Arts Martial Arts
347 373 243 168 219 81 270 14 224 208 485 271 99 285 54 240 191 28 199	Pilates pilates, weight training, exercise classes Senior work out, plates mild stretch, yoga soccer, gym workout spinning Tai chi Tennis, Tai chi Volleyball, zumba Woman's Indoor soccer league, fitness classes (yoga, Pilates) Yes, health and fitness yes, walking tours, gardening Yoga at Heritage Rec Center Yoga. After dropping off kids at school at 8:45 there is not enough time to get to the closest rec center for a 9:00 am class. dog training, sign language lessons Hspanish beginner languages, sewing classes and more cardio Aikido Golf, martial arts, dance Jiu Jitsu, adult soccer Judo, Yoga, Fitness Center at Veterans Recreation	Fitness Language Language Language Martial Arts Martial Arts Martial Arts
347 373 243 168 219 81 270 14 224 208 485 271 99 285 54 240 191 28	Pilates pilates, weight training, exercise classes Senior work out, plates mild stretch, yoga soccer, gym workout spinning Tai chi Tennis, Tai chi Volleyball, zumba Woman's Indoor soccer league, fitness classes (yoga, Pilates) Yes, health and fitness yes, walking tours, gardening Yoga at Heritage Rec Center Yoga. After dropping off kids at school at 8:45 there is not enough time to get to the closest rec center for a 9:00 am class. dog training, sign language lessons Hspanish beginner languages, sewing classes and more cardio Aikido Golf, martial arts, dance Jiu Jitsu, adult soccer Judo, Yoga, Fitness Center at Veterans Recreation Center Martial arts	Fitness Language Language Language Martial Arts Martial Arts Martial Arts
347 373 243 168 219 81 270 14 224 208 485 271 99 285 54 240 191 28 199	Pilates pilates, weight training, exercise classes Senior work out, plates mild stretch, yoga soccer, gym workout spinning Tai chi Tennis, Tai chi Volleyball, zumba Woman's Indoor soccer league, fitness classes (yoga, Pilates) Yes, health and fitness yes, walking tours, gardening Yoga at Heritage Rec Center Yoga. After dropping off kids at school at 8:45 there is not enough time to get to the closest rec center for a 9:00 am class. dog training, sign language lessons Hspanish beginner languages, sewing classes and more cardio Aikido Golf, martial arts, dance Jiu Jitsu, adult soccer Judo, Yoga, Fitness Center at Veterans Recreation Center Martial arts performing arts and arts martials, learning	Fitness Martial Arts
347 373 243 168 219 81 270 14 224 208 485 271 99 285 54 240 191 28 199	Pilates pilates, weight training, exercise classes Senior work out, plates mild stretch, yoga soccer, gym workout spinning Tai chi Tennis, Tai chi Volleyball, zumba Woman's Indoor soccer league, fitness classes (yoga, Pilates) Yes, health and fitness yes, walking tours, gardening Yoga at Heritage Rec Center Yoga. After dropping off kids at school at 8:45 there is not enough time to get to the closest rec center for a 9:00 am class. dog training, sign language lessons Hspanish beginner languages, sewing classes and more cardio Aikido Golf, martial arts, dance Jiu Jitsu, adult soccer Judo, Yoga, Fitness Center at Veterans Recreation Center Martial arts	Fitness Language Language Language Martial Arts Martial Arts Martial Arts

474	Evening art/crafts/music/ classes	Music
	Gymnastics; Singing Classes	Music
134	Sports, art, music, social programs/volunteer	iviusic
407	activities	Music
	No motivation	Music
		No Suggestion
	Yes Yes	No Suggestion
		No Suggestion
	Yes	No Suggestion
	All is good	No Suggestion
	Good to go/ none	No Suggestion
	Yes	No Suggestion
76	Yes	No Suggestion
84		No Suggestion
	Yes	No Suggestion
206	Yes	No Suggestion
	yes	No Suggestion
259	yes	No Suggestion
465	yes	No Suggestion
467	yes	No Suggestion
472	yes	No Suggestion
478	yes	No Suggestion
492	yes	No Suggestion
493	yes	No Suggestion
494	yes	No Suggestion
	yes	No Suggestion
	Dog Training with interactive play time. hiking trails	
227	and areas of Chula Vista.	Other
248	gardening	Other
	Bowling, reading	Other
	Organized geocaching events, organized biking	
244	event, organized kayaking	Other
	Piano, yoga, cose	Other
	Sports, art, music, social programs/volunteer	
407	activities	Other
	yes, runs (5k's)	Other
	yes, walking tours, gardening	Other
286	Yoga, meditation, crafts, knitting, crocheting quilting	Other
	Yoga for people with disabilities	Special Needs
	social skills classes for developmentally disabled	
111	adults	Special Needs
	Socializing/ dances/ chances for special needs to	
117	meet	Special Needs
358	Tennis	Sports
	badminton	Sports
	basketball	Sports
	Table tennis	Sports
	table tennis, badminton	Sports
	Soccer league	Sports
	Adult tennis leagues to encourage play in NW CV	Sports
	American Sign Language, Running Club	Sports
	Badminton	Sports
	Beginning Biking; Learn to Swim	Sports

204	Rowling roading	Cnorto
	Bowling, reading	Sports
	Coed volleyball	Sports
28	Golf, martial arts, dance	Sports
000	gymnastics for adults, volleyball for adults, open	0
		Sports
	Indoor soccer league	Sports
199	Jiu Jitsu, adult soccer	Sports
	Mentor programs for kids in sports, school tutoring	
	and cultural development	Sports
	More Ping Pong for all ages, especially seniors	Sports
	More sports leagues	Sports
	over 60 basketball	Sports
	pool open year round and adult sports leagues	Sports
	Tabletennis	Sports
	Tennis, Tai chi	Sports
	triathlon training	Sports
	Adult swim team, adult exercise classes	Swimming
62	Swimming on weekends	Swimming
	adult dance such as line dancing, ballroom etc,	
	more swimming pools for recreation swim	Swimming
	Beginning Biking; Learn to Swim	Swimming
266	boot camps, masters swim	Swimming
	performing arts and arts martials, learning	L .
237		Swimming
	more fitness programs after 5pm; kayaking class @	
313	otay lakes	Water Sports
	Organized geocaching events, organized biking	
244	event, organized kayaking	Water Sports
295		
35		
118		
44		
407		
390		
79		
156		
118		ļ
106		
82		
415		
410		
265		
122		
295		ļ
21		ļ
284		ļ
268		-
480		
161		
387		ļ
80		ļ
432		
407		

115 Older adults young adult mentoring	Number	Older Adult	Cotogorios
Clean, safe parks, walking and bike paths, bayfront recreation	MULLIDEL	Older Adult	Categories
Clean, safe parks, walking and bike paths, bayfront recreation			
Clean, safe parks, walking and bike paths, bayfront recreation			
Clean, safe parks, walking and bike paths, bayfront recreation	115	Older adults voung adult mentoring	Other
177 bayfront recreation	<u></u>	clean, safe parks, walking and bike paths.	
338 48 420 Yoga Fitness 178 Art, crafts Art 165 4111 404 380 Games, bingo Other 176 Dance Dance 318 182 0 1411 264 407 181 322 226 210 479 344 441 168 463 291 3385 50 361 375 307 343 352 464 301 490 397 279 dance classes Dance 304 479 301 449 499 311 274 445 263 341 332 yoga, tai chi Fitness	177		Fitness
48		,	
420 Yoga			
178 Art, crafts Art 165 411 404 360 Games, bingo Other 176 Dance Dance 318 0 1411 0 0 <td< th=""><th></th><th></th><th>Fitness</th></td<>			Fitness
165 411 404 3860 Games, bingo Other 176 Dance Dance 318 182 0 141 264 407 181 322 226 210 479 344 441 168 463 291 385 50 361 375 307 343 343 343 352 464 301 490 397 279 dance classes Dance 304 479 301 449 194 311 274 445 263 341 332 yoga, tai chi Fitness	178	Art, crafts	
411 404 360 Games, bingo Other 176 Dance Dance 318 182 0 141 264 407 181 322 226 210 479 344 441 168 463 291 385 50 361 375 307 343 343 352 464 301 490 397 279 dance classes Dance 304 479 301 449 194 311 274 445 263 341 332 yoga, tai chi Fitness		·	
360 Games, bingo Other 176 Dance Dance 318 182 0 141 264 407 181 322 226 210 479 385 50 361 375 307 343 352 464 301 490 397 279 dance classes 304 449 194 311 274 445 263 332 yoga, tai chi Fitness			
176 Dance Dance Dance 318 182 0 141			
176 Dance Dance Dance 318 182 0 141	360	Games, bingo	Other
318 182 0 141 264 407 181 322 226 210 479 344 441 168 463 291 385 50 361 375 307 343 352 464 3001 490 397 279 dance classes 304 479 301 449 194 311 274 445 263 341 332 yoga, tai chi Fitness			
182 0 141 264 407 181 322 226 210 479 344 441 168 463 291 385 50 361 375 307 343 352 464 301 490 397 279 dance classes Dance 304 479 301 449 194 311 274 445 263 341 332 yoga, tai chi Fitness			
141 264 407 181 322 226 210 479 344 441 168 463 291 385 50 361 375 307 343 352 464 301 490 397 279 dance classes Dance 304 449 194 311 274 445 263 332 yoga, tai chi Fitness Fitness Fitness 141	182		0
264 407 181 322 226 210 479 344 441 168 463 291 385 50 361 375 307 343 352 464 301 490 397 279 dance classes Dance 304 479 301 449 194 311 274 445 263 341 332 yoga, tai chi Fitness	141		
407 181 322 226 210 479 344 441 168 463 291 385 50 361 375 307 343 352 464 301 490 397 279 dance classes 304 479 301 449 194 311 274 445 263 341 332 yoga, tai chi Fitness	264		
181 322 226 210 479 344 441 168 463 291 385 50 361 375 307 343 352 464 301 490 397 279 dance classes 304 479 301 449 194 311 274 445 263 341 332 yoga, tai chi Fitness			
322 226 210 479 344 441 168 463 291 385 50 361 375 307 343 352 464 301 490 397 279 dance classes Dance 304 479 301 449 194 311 274 445 263 341 332 yoga, tai chi Fitness			
226 210 479 344 441 168 463 291 385 50 361 375 307 343 352 464 301 490 397 279 dance classes 304 479 301 449 194 311 274 445 263 341 332 yoga, tai chi Fitness			
210 479 344 441 168 463 291 385 50 361 375 307 343 352 464 301 490 397 279 dance classes 304 479 301 449 194 311 274 445 263 341 332 yoga, tai chi Fitness	226		
344 441 168 463 291 385 50 361 375 307 343 352 464 301 490 397 279 dance classes 304 479 301 449 194 311 274 445 263 341 332 yoga, tai chi Fitness			
344 441 168 463 291 385 50 361 375 307 343 352 464 301 490 397 279 dance classes 304 479 301 449 194 311 274 445 263 341 332 yoga, tai chi Fitness			
441 168 463 291 385 50 361 375 307 343 352 464 301 490 397 279 dance classes 304 479 301 449 194 311 274 445 263 341 332 yoga, tai chi Fitness			
168 463 291 385 50 361 375 307 343 352 464 301 490 397 279 dance classes 304 479 301 449 194 311 274 445 263 341 332 yoga, tai chi Fitness			
291 385 50 361 375 307 343 352 464 301 490 397 279 dance classes Dance 304 479 301 449 194 311 274 445 263 341 332 yoga, tai chi Fitness			
291 385 50 361 375 307 343 352 464 301 490 397 279 dance classes Dance 304 479 301 449 194 311 274 445 263 341 332 yoga, tai chi Fitness			
385 50 361 375 307 343 352 464 301 490 397 279 dance classes Dance 304 479 301 449 194 311 274 445 263 341 332 yoga, tai chi Fitness			
385 50 361 375 307 343 352 464 301 490 397 279 dance classes Dance 304 479 301 449 194 311 274 445 263 341 332 yoga, tai chi Fitness	291		
50 361 375 307 343 352 464 301 490 397 279 dance classes Dance 304 479 301 449 194 311 274 445 263 341 332 yoga, tai chi Fitness			
361 375 307 343 352 464 301 490 397 279 dance classes Dance 304 479 301 449 194 311 274 445 263 341 332 yoga, tai chi Fitness			
375 307 343 352 464 301 490 397 279 dance classes Dance 304 479 301 449 194 311 274 445 263 341 332 yoga, tai chi Fitness			
343 352 464 301 490 397 279 dance classes Dance 304 479 301 449 194 311 274 445 263 341 332 yoga, tai chi Fitness			
343 352 464 301 490 397 279 dance classes Dance 304 479 301 449 194 311 274 445 263 341 332 yoga, tai chi Fitness	307		
464 301 490 397 279 dance classes Dance 304 479 301 449 194 311 274 445 263 341 332 yoga, tai chi Fitness			
301 490 397 279 dance classes Dance 304 479 301 449 194 311 274 445 263 341 332 yoga, tai chi Fitness	352		
490 397 279 dance classes Dance 304 479 301 449 194 311 274 445 263 341 332 yoga, tai chi Fitness	464		
490 397 279 dance classes Dance 304 479 301 449 194 311 274 445 263 341 332 yoga, tai chi Fitness			
397 279 dance classes Dance 304 479 301 449 194 311 274 445 263 341 332 yoga, tai chi Fitness	490		
279 dance classes 304 479 301 449 194 311 274 445 263 341 332 yoga, tai chi Fitness	397		
304 479 301 449 194 311 274 445 263 341 332 yoga, tai chi Fitness	279	dance classes	Dance
479 301 449 194 311 274 445 263 341 332 yoga, tai chi Fitness			
301 449 194 311 274 445 263 341 332 yoga, tai chi Fitness			
449 194 311 274 445 263 341 332 yoga, tai chi Fitness			
194 311 274 445 263 341 332 yoga, tai chi Fitness	449		
311 274 445 263 341 332 yoga, tai chi Fitness	194		
274 445 263 341 332 yoga, tai chi Fitness	311		
445 263 341 332 yoga, tai chi Fitness			
263 341 332 yoga, tai chi Fitness			
341 332 yoga, tai chi Fitness			
332 yoga, tai chi Fitness			
141			Fitness
	104		
166			
272			
442			
63			

233		
164		
310		
310		
456		
146		
490		
446		
292		
340		
223		
	Crafts	Art
		AIT
136		
109		
375		
434		
463		
146		
490		
157	aerobics type classes with weight training	Fitness
	- J	
224		
224		1
166	chances to interact with youngsters	Other
205	Senior activities. Knitting.	Art
379		7410
112		
408	Yoga	Fitness
231	tennis/ball skills	Sports
004		
264		
330	none	No Suggestion
276		
407		
301		
301	A I / A	
	N/A	No Suggestion
294	not sure	No Suggestion
457	NA	No Suggestion
	none	Swimming
32	Yes	No Suggestion
496		No Suggestion
212	Yes, senior	No Suggestion
317		
218		No Suggestion
	Classes	Other
130		
201		
	Any	No Suggestion
254	· ···· ·	caggoodon
470		
17	Yes	No Suggestion
55		
102		
131		
145		
145		
145 207		
145 207 466		
145 207 466 498		
145 207 466 498 202		
145 207 466 498		
145 207 466 498 202		
145 207 466 498 202 491		No Suggestion

	T	
369	this survey just got too long	No Suggestion
275		
356		
215		
140	Yes	No Suggestion
		No Suggestion
143		
488		
24		
64		
95		
135		
137		
148		
214		
220		
221		
250		<u> </u>
180		
170		
198		
	Body mind exercises or open talk sessions	Fitness
100	computer elected	
	computer classes	Other
324		
	better pool	Swimming
— 330	20.00 pool	Swiining
296	Senior Swim Lessons	Swimming
290		- 3
290		
456		
63		
407		
415		
136		
324		
103		
322		
144		
194		
		1
490		
278	Tai chi	Fitness
346		
		Na Own
	N/A	No Suggestion
226		
		0.1
181	Clean comedy shows, sing a longs, Laughter	Other
167	fun activities	Other
	IANV	No Suggestion
	Any	No Suggestion
386		
386		No Suggestion No Suggestion
386 147	All activities	
386 147 394	All activities	
386 147	All activities	
386 147 394 382	All activities	
386 147 394 382 287	All activities	
386 147 394 382 287 103	All activities	
386 147 394 382 287 103	All activities	
386 147 394 382 287 103 487	All activities	
386 147 394 382 287 103	All activities	
386 147 394 382 287 103 487	All activities	
386 147 394 382 287 103 487 455	All activities	No Suggestion
386 147 394 382 287 103 487 455	All activities American Sign Language, Running Club	
386 147 394 382 287 103 487 455 415	All activities American Sign Language, Running Club	No Suggestion
386 147 394 382 287 103 487 455 415 301	All activities American Sign Language, Running Club	No Suggestion
386 147 394 382 287 103 487 455 415 301	All activities American Sign Language, Running Club	No Suggestion
386 147 394 382 287 103 487 455 415	All activities American Sign Language, Running Club	No Suggestion

	Sports, art, music, social programs/volunteer	
407		
407		Sports
173		
306		
430		
335		
442		
63		
345		
315		
291		
362		
1		
297		
361		
463		
399		
367		1
		1
340		
263		
456		
136		
434		
198		
210		
410	art, excerise	Art
385		
	bowling	Charte
		Sports
402		
	None	No Suggestion
327	None Socialization classes	No Suggestion
327 406	Socialization classes	Other
327 406 389	Socialization classes golf	Other Sports
327 406 389 238	Socialization classes golf Water Therapy on the EAST side	Other
327 406 389 238	Socialization classes golf Water Therapy on the EAST side	Other Sports
327 406 389	Socialization classes golf Water Therapy on the EAST side	Other Sports
327 406 389 238 391	Socialization classes golf Water Therapy on the EAST side Social activities, day trips, maybe a bowling	Other Sports Fitness
327 406 389 238 391	Socialization classes golf Water Therapy on the EAST side Social activities, day trips, maybe a bowling league	Other Sports
327 406 389 238 391	Socialization classes golf Water Therapy on the EAST side Social activities, day trips, maybe a bowling league	Other Sports Fitness
327 406 389 238 391 299	Socialization classes golf Water Therapy on the EAST side Social activities, day trips, maybe a bowling league	Other Sports Fitness
327 406 389 238 391 299 141 203	Socialization classes golf Water Therapy on the EAST side Social activities, day trips, maybe a bowling league	Other Sports Fitness
327 406 389 238 391 299 141 203	Socialization classes golf Water Therapy on the EAST side Social activities, day trips, maybe a bowling league	Other Sports Fitness
327 406 389 238 391 299 141 203 121 366	Socialization classes golf Water Therapy on the EAST side Social activities, day trips, maybe a bowling league	Other Sports Fitness
327 406 389 238 391 299 141 203 121 366 151	Socialization classes golf Water Therapy on the EAST side Social activities, day trips, maybe a bowling league	Other Sports Fitness
327 406 389 238 391 299 141 203 121 366 151	Socialization classes golf Water Therapy on the EAST side Social activities, day trips, maybe a bowling league	Other Sports Fitness
327 406 389 238 391 299 141 203 121 366 151 342	Socialization classes golf Water Therapy on the EAST side Social activities, day trips, maybe a bowling league	Other Sports Fitness
327 406 389 238 391 299 141 203 121 366 151 342	Socialization classes golf Water Therapy on the EAST side Social activities, day trips, maybe a bowling league	Other Sports Fitness
327 406 389 238 391 299 141 203 121 366 151 342 146	Socialization classes golf Water Therapy on the EAST side Social activities, day trips, maybe a bowling league	Other Sports Fitness
327 406 389 238 391 299 141 203 121 366 151 342 146 114	Socialization classes golf Water Therapy on the EAST side Social activities, day trips, maybe a bowling league	Other Sports Fitness
327 406 389 238 391 299 141 203 121 366 151 342 146 114	Socialization classes golf Water Therapy on the EAST side Social activities, day trips, maybe a bowling league	Other Sports Fitness
327 406 389 238 391 299 141 203 121 366 151 342 146 114 51	Socialization classes golf Water Therapy on the EAST side Social activities, day trips, maybe a bowling league	Other Sports Fitness
327 406 389 238 391 299 141 203 121 366 151 342 146 114 51 444 421	Socialization classes golf Water Therapy on the EAST side Social activities, day trips, maybe a bowling league	Other Sports Fitness
327 406 389 238 391 299 141 203 121 366 151 342 146 114 51 444 421 374	Socialization classes golf Water Therapy on the EAST side Social activities, day trips, maybe a bowling league	Other Sports Fitness
327 406 389 238 391 299 141 203 121 366 151 342 146 114 51 444 421	Socialization classes golf Water Therapy on the EAST side Social activities, day trips, maybe a bowling league	Other Sports Fitness
327 406 389 238 391 299 141 203 121 366 151 342 146 114 51 444 421 374 316	Socialization classes golf Water Therapy on the EAST side Social activities, day trips, maybe a bowling league	Other Sports Fitness
327 406 389 238 391 299 141 203 121 366 151 342 146 114 51 444 421 374 316 224	Socialization classes golf Water Therapy on the EAST side Social activities, day trips, maybe a bowling league	Other Sports Fitness
327 406 389 238 391 299 141 203 121 366 151 342 146 114 51 444 421 374 316 224 318	Socialization classes golf Water Therapy on the EAST side Social activities, day trips, maybe a bowling league	Other Sports Fitness
327 406 389 238 391 299 141 203 121 366 151 342 146 114 51 444 421 374 316 224 318	Socialization classes golf Water Therapy on the EAST side Social activities, day trips, maybe a bowling league	Other Sports Fitness
327 406 389 238 391 299 141 203 121 366 151 342 146 114 51 444 421 374 316 224 318	Socialization classes golf Water Therapy on the EAST side Social activities, day trips, maybe a bowling league	Other Sports Fitness
327 406 389 238 391 299 141 203 121 366 151 342 146 114 51 444 421 374 316 224 318 152	Socialization classes golf Water Therapy on the EAST side Social activities, day trips, maybe a bowling league	Other Sports Fitness
327 406 389 238 391 299 141 203 121 366 151 342 146 114 51 444 421 374 316 224 318 152 320	Socialization classes golf Water Therapy on the EAST side Social activities, day trips, maybe a bowling league	Other Sports Fitness
327 406 389 238 391 299 141 203 121 366 151 342 146 114 51 444 421 374 316 224 318 152 320 423	Socialization classes golf Water Therapy on the EAST side Social activities, day trips, maybe a bowling league	Other Sports Fitness
327 406 389 238 391 299 141 203 121 366 151 342 146 114 51 444 421 374 316 224 318 152 320	Socialization classes golf Water Therapy on the EAST side Social activities, day trips, maybe a bowling league	Other Sports Fitness
327 406 389 238 391 299 141 203 121 366 151 342 146 114 51 444 421 374 316 224 318 152 155 320 423 418	Socialization classes golf Water Therapy on the EAST side Social activities, day trips, maybe a bowling league	Other Sports Fitness
327 406 389 238 391 299 141 203 121 366 151 342 146 114 51 444 421 374 316 224 318 152 155 320 423 418	Socialization classes golf Water Therapy on the EAST side Social activities, day trips, maybe a bowling league	Other Sports Fitness
327 406 389 238 391 299 141 203 121 366 151 342 146 114 51 444 421 374 316 224 318 152 155 320 423 418 90 339	Socialization classes golf Water Therapy on the EAST side Social activities, day trips, maybe a bowling league	Other Sports Fitness
327 406 389 238 391 299 141 203 121 366 151 342 146 114 51 444 421 374 316 224 318 152 155 320 423 418 90 339 407	Socialization classes golf Water Therapy on the EAST side Social activities, day trips, maybe a bowling league	Other Sports Fitness
327 406 389 238 391 299 141 203 121 366 151 342 146 114 51 444 421 374 316 224 318 152 155 320 423 418 90 339	Socialization classes golf Water Therapy on the EAST side Social activities, day trips, maybe a bowling league	Other Sports Fitness

175		
116		
450		
452		
452 314		
94		
316		
184		
333		
53		
255		
200		
52		
224		
14		
305		
423		
329		
329		
319		
424		
412		
154		
104		
286		
4		
289		
40		
49		
105		
353		
168		
172		
172		
334		
14		
15		
1 10		
380		
380		
380 158		
380 158 171		
380 158 171 152	Low-impact aerobics	Fitness
380 158 171 152	Low-impact aerobics	Fitness
380 158 171 152 228	Low-impact aerobics	Fitness
380 158 171 152	Low-impact aerobics	Fitness
380 158 171 152 228 333	Low-impact aerobics	Fitness
380 158 171 152 228 333 352	Low-impact aerobics	Fitness
380 158 171 152 228 333 352 378		Fitness
380 158 171 152 228 333 352		Fitness
380 158 171 152 228 333 352 378 436		Fitness
380 158 171 152 228 333 352 378 436 258		Fitness
380 158 171 152 228 333 352 378 436 258 108		Fitness
380 158 171 152 228 333 352 378 436 258 108		Fitness
380 158 171 152 228 333 352 378 436 258 108		Fitness
380 158 171 152 228 333 352 378 436 258 108 341 363		Fitness
380 158 171 152 228 333 352 378 436 258 108 341 363 155		Fitness
380 158 171 152 228 333 352 378 436 258 108 341 363 155 401		Fitness
380 158 171 152 228 333 352 378 436 258 108 341 363 155 401		Fitness
380 158 171 152 228 333 352 378 436 258 108 341 363 155 401 319		Fitness
380 158 171 152 228 333 352 378 436 258 108 341 363 155 401		Fitness
380 158 171 152 228 333 352 378 436 258 108 341 363 155 401 319		Fitness
380 158 171 152 228 333 352 378 436 258 108 341 363 155 401 319 384 431		Fitness
380 158 171 152 228 333 352 378 436 258 108 341 363 155 401 319 384 431 431		Fitness
380 158 171 152 228 333 352 378 436 258 108 341 363 155 401 319 384 431		Fitness
380 158 171 152 228 333 352 378 436 258 108 341 363 155 401 319 384 431 392 174 415 460 308		Fitness
380 158 171 152 228 333 352 378 436 258 108 341 363 155 401 319 384 431 392 174 415 460 308		Fitness
380 158 171 152 228 333 352 378 436 258 108 341 363 155 401 319 384 431 392 174 415 460 308		Fitness

256		
262		
100		
109		
89		
421		
200		
289		
333		
49		
224		
405		
405		
305		
105		
293		
174		
393		
393		
417		
407		
471		
93		
97		
9/		
209		
11		
88		
486		
700		
58		
59		
96		
101		
128		
120		
138		
251		
252		
261		
401		
461	Hiking	
419	Hiking	Fitness
325		
49		
285		
427		
421		
289		
136		
452		
52		
32		
383		
392		
320		
265		
365 454		
454		
415		
444		
298		
298		
370		
350		
000		
237		
322		

050		
352		
194 320		
110		
160		
269		
280		
107		
107		
289	sailing, boating classes	Water Sports
298	eaming, seaming encodes	Trator opone
460		
126	Table Tennis	Sports
189		ор от то
195		
459		
371		
422		
326		
184		
396		
6		
333		
410		
374		
409		
211		
228		
159		
136		
385		
352		
437		
175		
435		
152 14		
234		
428 331		
169		
166		
453		
245		
425		
274		
264		
415		
353		
90		
57		
372		
339		
198		
222		
233		
233		

398		
200		
260		
301		
246	recreation swim year round	Swimming
240	recreation swim year round	Ownining
0.47	Outing Foreithing and an area decorate	
247	Swim Facilities open all day and on weekends	Swimming
319		
413		
127		
410		
409		
385		
401		
166		
417		
222		
2		
405		
166		
414		
230		
249		
348		
14		
312		
452		
402		
306		
479		
175		
457		
447		
426		
348		
277		
49		
91		
177		
395		
460		
285		
239		
209		
44-		
415		
281		
49		
14		
285		
312		
289		
407		
12		
33		
139		
473		
476		
142		
9		
100		
484		
495		

		ı
281		
400		
120	There no ball fields near Montecito Ridge area	Other
239		
452		
241		
351		
289		
209		
415		
413		
400		
166		
328		
407		
440		
460		
194		
	TIA CHI	Fitness
448		
217		
179		
47		
163		
403		
410		
85		
337		
56		
451		
289		
132		
407		
410		
- 110		
166		
429		
429		
100		
166		
119	[
	Senior fitness and yoga classes	Fitness
242		
309		
240		
407		
286		
1	same as above, [adult dance such as line	
	dancing, ballroom etc, more swimming pools	
1	for recreation swim] plus parks such as are	
	available west of 805 that have walk, run paths	
1		
100	with placed exercise stoips, most of our parks	D
	are very small mini parks with limited use.	Dance
5		
98		
349		
377		
273		

236		
92		
28		
460		
460	Dances	Donos
462	Dances	Dance
433	MAS CLASES DE YOGA	Fitness
185		
10		
42		
279		
266		
225		
278		
288		
416		
273		
- 2/3		
007		
227		
186		
63		
388		
1		
289		
439		
290		
240		
313		
- 010		
197		
49		
347		
373		
243		
168		
219		
81		
270		
14		
224		
208		
485		
271		
		
99		
99		
285		
54		
240		
191		
28		
199		
439		
23		
237		
237 242		
		1

474		
194		
407		
	Yes	No Suggestion
	Yes	No Suggestion
		No Suggestion
	Yes	No Suggestion
134	Yes	No Suggestion
86		
87		
13		
25		
26		
43		
46		
60		
61		
67		
75		
76		
84		
133		
206		
213		
259		
465		
467		
472		
478		
492		
493		
494		
497		
	Yoga Pilates classes. outdoor hiking and	
227	walking classes.	Fitness
248	gardening	Other
204		
244		
49		
407		
468		
485		
286		
200	Vogo for noonlo with disabilities	On a sightle set
282	Yoga for people with disabilities	Special Needs
111		
117		
	More and varied adult arts like Painting for	
350	adults	Art
	yoga	Fitness
	softball	Sports
	Table tennis	Sports
125	table tennis, badminton	Sports
	You guessed it - OPEN PARKWAY POOL	Swimming
187		Jamining
415		1
149		
267		

204		
438		
28		
289		
450		
199		
133		
129		
150		
113		
323		
166		
123		
270		
196		
	Spin classes, pilates, low impact exercise	Fitness
62	Swimming on weekends	Swimming
193		
267		
266		
237		
313		
244		
	more fitness, creative arts, enrichment classes	Art
35	More hand sewing projects	Art
	More programs to meet seniors needs:	
	cooking, advanced computer services,	
118	photography, taking care of pets	
	p. 10 10 g. 2 p. 1.); 121 11. 1 g 121 1 1 1 p 12	Art
	Painting classes with instructor	Art Art
44	Painting classes with instructor Sports, art, music, social programs/volunteer	
44	Painting classes with instructor	
44	Painting classes with instructor Sports, art, music, social programs/volunteer	Art
44 407 390	Painting classes with instructor Sports, art, music, social programs/volunteer activities watercolor lessons with quality instruction	Art Art
44 407 390 79	Painting classes with instructor Sports, art, music, social programs/volunteer activities	Art Art Art
44 407 390 79	Painting classes with instructor Sports, art, music, social programs/volunteer activities watercolor lessons with quality instruction You used to have a sewing group here	Art Art Art Art
44 407 390 79	Painting classes with instructor Sports, art, music, social programs/volunteer activities watercolor lessons with quality instruction You used to have a sewing group here cooking	Art Art Art Art
447 407 390 79 156	Painting classes with instructor Sports, art, music, social programs/volunteer activities watercolor lessons with quality instruction You used to have a sewing group here cooking More programs to meet seniors needs: cooking, advanced computer services,	Art Art Art Art Cooking
447 407 390 79 156	Painting classes with instructor Sports, art, music, social programs/volunteer activities watercolor lessons with quality instruction You used to have a sewing group here cooking More programs to meet seniors needs:	Art Art Art Art
44 407 390 79 156	Painting classes with instructor Sports, art, music, social programs/volunteer activities watercolor lessons with quality instruction You used to have a sewing group here cooking More programs to meet seniors needs: cooking, advanced computer services, photography, taking care of pets continue ballroom dances and ballroom	Art Art Art Art Cooking
44 407 390 79 156 118	Painting classes with instructor Sports, art, music, social programs/volunteer activities watercolor lessons with quality instruction You used to have a sewing group here cooking More programs to meet seniors needs: cooking, advanced computer services, photography, taking care of pets	Art Art Art Cooking Cooking Dance
44 407 390 79 156 118 106 82	Painting classes with instructor Sports, art, music, social programs/volunteer activities watercolor lessons with quality instruction You used to have a sewing group here cooking More programs to meet seniors needs: cooking, advanced computer services, photography, taking care of pets continue ballroom dances and ballroom classes Dances	Art Art Art Cooking Cooking Dance
44 407 390 79 156 118 106 82 415	Painting classes with instructor Sports, art, music, social programs/volunteer activities watercolor lessons with quality instruction You used to have a sewing group here cooking More programs to meet seniors needs: cooking, advanced computer services, photography, taking care of pets continue ballroom dances and ballroom classes Dances American Sign Language, Running Club	Art Art Art Cooking Cooking Dance Dance Fitness
44 407 390 79 156 118 106 82 415 410	Painting classes with instructor Sports, art, music, social programs/volunteer activities watercolor lessons with quality instruction You used to have a sewing group here cooking More programs to meet seniors needs: cooking, advanced computer services, photography, taking care of pets continue ballroom dances and ballroom classes Dances American Sign Language, Running Club art, excerise	Art Art Art Cooking Cooking Dance Dance Fitness Fitness
44 407 390 79 156 118 106 82 415 410 265	Painting classes with instructor Sports, art, music, social programs/volunteer activities watercolor lessons with quality instruction You used to have a sewing group here cooking More programs to meet seniors needs: cooking, advanced computer services, photography, taking care of pets continue ballroom dances and ballroom classes Dances American Sign Language, Running Club art, excerise easy impact for knee and back problems	Art Art Art Cooking Cooking Dance Dance Fitness Fitness Fitness
44 407 390 79 156 118 106 82 415 410 265	Painting classes with instructor Sports, art, music, social programs/volunteer activities watercolor lessons with quality instruction You used to have a sewing group here cooking More programs to meet seniors needs: cooking, advanced computer services, photography, taking care of pets continue ballroom dances and ballroom classes Dances American Sign Language, Running Club art, excerise	Art Art Art Cooking Cooking Dance Dance Fitness Fitness
44 407 390 79 156 118 106 82 415 410 265 122	Painting classes with instructor Sports, art, music, social programs/volunteer activities watercolor lessons with quality instruction You used to have a sewing group here cooking More programs to meet seniors needs: cooking, advanced computer services, photography, taking care of pets continue ballroom dances and ballroom classes Dances American Sign Language, Running Club art, excerise easy impact for knee and back problems Gentle Yoga continued at Senior Center	Art Art Art Cooking Cooking Dance Dance Fitness Fitness Fitness Fitness
44 407 390 79 156 118 106 82 415 410 265 122	Painting classes with instructor Sports, art, music, social programs/volunteer activities watercolor lessons with quality instruction You used to have a sewing group here cooking More programs to meet seniors needs: cooking, advanced computer services, photography, taking care of pets continue ballroom dances and ballroom classes Dances American Sign Language, Running Club art, excerise easy impact for knee and back problems Gentle Yoga continued at Senior Center more fitness, creative arts, enrichment classes	Art Art Art Cooking Cooking Dance Dance Fitness Fitness Fitness Fitness Fitness
44 407 390 79 156 118 106 82 415 410 265 122 295 21	Painting classes with instructor Sports, art, music, social programs/volunteer activities watercolor lessons with quality instruction You used to have a sewing group here cooking More programs to meet seniors needs: cooking, advanced computer services, photography, taking care of pets continue ballroom dances and ballroom classes Dances American Sign Language, Running Club art, excerise easy impact for knee and back problems Gentle Yoga continued at Senior Center more fitness, creative arts, enrichment classes Senior exercise and yoga	Art Art Art Cooking Cooking Dance Dance Fitness Fitness Fitness Fitness Fitness Fitness
44 407 390 79 156 118 106 82 415 410 265 122 295 21 284	Painting classes with instructor Sports, art, music, social programs/volunteer activities watercolor lessons with quality instruction You used to have a sewing group here cooking More programs to meet seniors needs: cooking, advanced computer services, photography, taking care of pets continue ballroom dances and ballroom classes Dances American Sign Language, Running Club art, excerise easy impact for knee and back problems Gentle Yoga continued at Senior Center more fitness, creative arts, enrichment classes Senior exercise and yoga Tai chi	Art Art Art Art Cooking Cooking Dance Dance Fitness
44 407 390 79 156 118 106 82 415 410 265 122 295 21 284 268	Painting classes with instructor Sports, art, music, social programs/volunteer activities watercolor lessons with quality instruction You used to have a sewing group here cooking More programs to meet seniors needs: cooking, advanced computer services, photography, taking care of pets continue ballroom dances and ballroom classes Dances American Sign Language, Running Club art, excerise easy impact for knee and back problems Gentle Yoga continued at Senior Center more fitness, creative arts, enrichment classes Senior exercise and yoga Tai chi tai chi classes, book club, nutrition classes	Art Art Art Art Cooking Cooking Dance Dance Fitness
44 407 390 79 156 118 106 82 415 410 265 122 295 21 284 268 480	Painting classes with instructor Sports, art, music, social programs/volunteer activities watercolor lessons with quality instruction You used to have a sewing group here cooking More programs to meet seniors needs: cooking, advanced computer services, photography, taking care of pets continue ballroom dances and ballroom classes Dances American Sign Language, Running Club art, excerise easy impact for knee and back problems Gentle Yoga continued at Senior Center more fitness, creative arts, enrichment classes Senior exercise and yoga Tai chi tai chi classes, book club, nutrition classes yes, walking club	Art Art Art Art Cooking Cooking Dance Dance Fitness
44 407 390 79 156 118 106 82 415 410 265 122 295 21 284 268 480 161	Painting classes with instructor Sports, art, music, social programs/volunteer activities watercolor lessons with quality instruction You used to have a sewing group here cooking More programs to meet seniors needs: cooking, advanced computer services, photography, taking care of pets continue ballroom dances and ballroom classes Dances American Sign Language, Running Club art, excerise easy impact for knee and back problems Gentle Yoga continued at Senior Center more fitness, creative arts, enrichment classes Senior exercise and yoga Tai chi tai chi classes, book club, nutrition classes yes, walking club	Art Art Art Art Cooking Cooking Dance Dance Fitness
44 407 390 79 156 118 106 82 415 410 265 122 295 21 284 268 480 161 387	Painting classes with instructor Sports, art, music, social programs/volunteer activities watercolor lessons with quality instruction You used to have a sewing group here cooking More programs to meet seniors needs: cooking, advanced computer services, photography, taking care of pets continue ballroom dances and ballroom classes Dances American Sign Language, Running Club art, excerise easy impact for knee and back problems Gentle Yoga continued at Senior Center more fitness, creative arts, enrichment classes Senior exercise and yoga Tai chi tai chi classes, book club, nutrition classes yes, walking club yoga Yoga, senior exercises	Art Art Art Art Cooking Cooking Dance Dance Fitness
44 407 390 79 156 118 106 82 415 410 265 122 295 21 284 268 480 161 387	Painting classes with instructor Sports, art, music, social programs/volunteer activities watercolor lessons with quality instruction You used to have a sewing group here cooking More programs to meet seniors needs: cooking, advanced computer services, photography, taking care of pets continue ballroom dances and ballroom classes Dances American Sign Language, Running Club art, excerise easy impact for knee and back problems Gentle Yoga continued at Senior Center more fitness, creative arts, enrichment classes Senior exercise and yoga Tai chi tai chi classes, book club, nutrition classes yes, walking club yoga Yoga, senior exercises Spanish	Art Art Art Art Cooking Cooking Dance Dance Fitness
44 407 390 79 156 118 106 82 415 410 265 122 295 21 284 268 480 161 387	Painting classes with instructor Sports, art, music, social programs/volunteer activities watercolor lessons with quality instruction You used to have a sewing group here cooking More programs to meet seniors needs: cooking, advanced computer services, photography, taking care of pets continue ballroom dances and ballroom classes Dances American Sign Language, Running Club art, excerise easy impact for knee and back problems Gentle Yoga continued at Senior Center more fitness, creative arts, enrichment classes Senior exercise and yoga Tai chi tai chi classes, book club, nutrition classes yes, walking club yoga Yoga, senior exercises Spanish Learn guitar	Art Art Art Art Cooking Cooking Dance Dance Fitness
44 407 390 79 156 118 106 82 415 410 265 122 295 21 284 268 480 161 387 80 432	Painting classes with instructor Sports, art, music, social programs/volunteer activities watercolor lessons with quality instruction You used to have a sewing group here cooking More programs to meet seniors needs: cooking, advanced computer services, photography, taking care of pets continue ballroom dances and ballroom classes Dances American Sign Language, Running Club art, excerise easy impact for knee and back problems Gentle Yoga continued at Senior Center more fitness, creative arts, enrichment classes Senior exercise and yoga Tai chi tai chi classes, book club, nutrition classes yes, walking club yoga Yoga, senior exercises Spanish	Art Art Art Art Cooking Cooking Dance Dance Fitness

_	T	1
232	I'm happy with my class just hope it continues None! Take care of what you have before	No Suggestion
255		Na Commantian
	adding other profeams Yes	No Suggestion
_	Yes	No Suggestion
	Yes	No Suggestion
		No Suggestion
	Yes	No Suggestion
	Yes Yes	No Suggestion
	Yes	No Suggestion
		No Suggestion
	Yes Yes	No Suggestion
		No Suggestion
	Yes	No Suggestion
216		No Suggestion
253		No Suggestion
257		No Suggestion
469		No Suggestion
475		No Suggestion
477	-	No Suggestion
482	•	No Suggestion
483		No Suggestion
489	•	No Suggestion
	Canasta	Other
36	Cribbage tournaments	Other
66	Day trips, several levels of computer learning	Other
177	Educational programs for seniors	Other
183	include young adults and teens with Autism	Other
000	Lawn /bowling, Pickleball, Bocce Ball, Day	Other
229	Trips, Concerts	Other
205	more fitness, greative arts, anrichment deser-	Othor
∠95	more fitness, creative arts, enrichment classes More programs to meet seniors needs:	Other
110	cooking, advanced computer services,	Othor
	photography, taking care of pets More trips for the elderly	Other
- 3/	INIOTE HIPS TOT THE EIGETTY	Other
	Programs to keep seniors involved in life. Help	
	care givers in finding services for loved ones.	
300	_	Other
300	in ornaps like a clearing house for services.	Calei
	same as above, [adult dance such as line	
	dancing, ballroom etc, more swimming pools	
	for recreation swim] plus parks such as are	
	available west of 805 that have walk, run paths	
	with placed exercise stoips, most of our parks	
102	are very small mini parks with limited use.	Othor
1 193	iaie veiv siliali lillili paiks Willi lillilleu use.	Other
	Senior activities. Knitting.	Other
	Senior activities. Knitting. Sports, art, music, social programs/volunteer	

268	tai chi classes, book club, nutrition classes	Other
	Developmentally disabled: jazzercise,	
461	aerobics, bowling, yoga,etc.	Special Needs
65	Bowling with plastic pins and balls	Sports
	http://abcnews.go.com/Technology/brain-ping-	
	pong/story?id=12721610 A permanent Table	
192	Tennis Facility with evening hours	Sports
	Lawn /bowling, Pickleball, Bocce Ball, Day	
229	Trips, Concerts	Sports
	Social activities, day trips, maybe a bowling	
299	league	Sports
321	Table Tennis	Sports
193	same as above, [adult dance such as line dancing, ballroom etc, more swimming pools for recreation swim] plus parks such as are available west of 805 that have walk, run paths with placed exercise stoips, most of our parks are very small mini parks with limited use.	Swimming
302		
359		
336		
443		

Question 24: Are there any other facilities outside the City of Chula Vista Recreation Centers, Facilities and Parks that you use for recreation on a regular basis? If yes, which ones? Why?

answered question skipped question

682 458

Are there any other facilities outside the City of Chula Vista Recreation			
Answer Options Response Percent Response Count		Response Count	
Yes	37%	252	
No	63%	430	

If yes, which ones?			
Categories	Count	Percent	
Other	104	36.4%	
YMCA	55	19.2%	
Chula Vista Park	32	11.2%	
Other park	28	9.8%	
Balboa Park	22	7.7%	
Beach	15	5.2%	
Other gym	13	4.5%	
Community pool	7	2.4%	
Golf Course	7	2.4%	
Boys and Girls Club	3	1.0%	
TOTAL	286		

Number	If yes, which ones? Why?	Categories
	1)Coronado City beach, 2) Balboa Park - 1)beach on ocean, 2) # of museums,	Balboa Park
	zoo, beauty, theaters	Daiboa i aik
138	Balboa Park	Balboa Park
	Balboa park	Balboa Park
	Balboa Park	Balboa Park
	Balboa Park Activity Center	Balboa Park
	balboa park activity center	Balboa Park
59	balboa park center, their schedule is great but too far from chula vista	Balboa Park
11	Balboa Park Club	Balboa Park
12	Balboa Park Club	Balboa Park
	Balboa Park, for many reasons some of which are certain events that take	Polhoo Dork
	place and the overall look of the environment	Balboa Park
262	Balboa Park, fun to look	Balboa Park
195	Balboa Park, La Jolla Cove	Balboa Park
92	Balboa park, Zoo, Coronado, Del Mar Fair grounds, Bonita	Balboa Park
76	Balboa Recreation Center - For badminton	Balboa Park
77	Balboa Table Tennis, and Badmitan 1/2 and 1/2 as gym is divided	Balboa Park
100	Balboa Tennis Center can play with other adults	Balboa Park
6	Balboa zoo, beaches	Balboa Park
	Ballroom senior dances in Balboa Park because we like to dance for exercise	Dallaga David
51	and to socialize	Balboa Park
93	Coronado, Balboa Park. Better bike paths in other areas.	Balboa Park
	Parks & rec - therapeutic in Balboa Park	Balboa Park
	San Diego (Balboa Park, The Prado) Dance	Balboa Park
189	YMCA and Balboa Park	Balboa Park
	1)Coronado City beach, 2) Balboa Park - 1)beach on ocean, 2) # of museums,	D I
150	zoo, beauty, theaters	Beach
6	Balboa zoo, beaches	Beach
80	Beach	Beach
64	Beaches by the bay in Coronado, better beaches and wind.	Beach
261	Imperial Beach Park. Beach, duh.	Beach
108	Imperial Beach Parks,. They have restrooms.	Beach
86	just city of san diego parks at the beaches and bay	Beach
103	Mission Bay and La Jolla Beaches	Beach
	Mission Bay Park because it's near the beach and the water is a bit cleaner	
1	than Chula Vista Marina.	Beach
102	South mission beach permanent sand volleyball courts	Beach
	The Beach	Beach
55	The beach and trails of Chula Vista	Beach
50	the beach, survey too long	Beach
	Those world-class San Diego beaches!	Beach
	We use dog beach, mission beach, fiesta Island areas for our dogs and	
121	meeting friends. hiking and exercising.	Beach
167	Boys and girl club	Boys and Girls Club
166	Boys and girls club. YMCA	Boys and Girls Club
	Boys and girls cub, armed services ymca, navy base, and ymca times and cost	Boys and Girls Club
	Heritage	Chula Vista Park

105	havitaga	Oboda Vista David
	heritage	Chula Vista Park
	Horizon, Heritage, salt Creek, Otay, Veterans. For youth basketball, park for	Chula Vista Park
	dogs. Wish there were more dog parks.	01 1 1 7 1 5 1
145	Is Rohr Park considered a Chula Vista Rec Park??	Chula Vista Park
	J St marina for kayaking and various golf courses because I don't know of	Chula Vista Park
	these activities offered by the city.	01 1 1 7 1 5 1
	J. Street Marina, convenience	Chula Vista Park
	Loma Verde	Chula Vista Park
	loma verde	Chula Vista Park
	loma verde	Chula Vista Park
	Mackenzie Park because of the basketball courts	Chula Vista Park
	McKenzie Creek	Chula Vista Park
	Montevalle	Chula Vista Park
	Montevalle, Salt Creek	Chula Vista Park
	Parkway. It's close to me.	Chula Vista Park
	Rhor Park for walking, J Street Marina for walking & reading	Chula Vista Park
	Roar Park. Boy Scout functions are held there	Chula Vista Park
	Rohr Park	Chula Vista Park
	Rohr Park - walking trail - its the best Don't know if this falls within Chula	Chula Vista Park
	Vista or San Diego	
	Rohr Park, running track	Chula Vista Park
	Rohr parkover 3 mile track not having to repeat laps to get distance	Chula Vista Park
	Rohr Park; hiking trails	Chula Vista Park
	Rohr Parkto run	Chula Vista Park
	Salt Creek	Chula Vista Park
156	salt creek gym	Chula Vista Park
	Salt Creek Recreation Center because they have a Fitness Center. It would be	
	much more convenient for me to have a fitness center at Veterans Recreation	Chula Vista Park
	Center.	
	Silver Wing	Chula Vista Park
	Clubhouse pool because I already pay with HOA dues.	Community pool
	Coronado Aquatic Center. It's real nice.	Community pool
	Coronado pool	Community pool
128	I swim at pool in our housing development;	Community pool
	Rolling Hills Ranch swim club because it is close to home. YMCA South Bay for	
	swim lessons because it is close to home but expensive! YMCA day camps	Community pool
_	because their hours are long enough to accommodate people who work a full	
2	day.	
	We use the pool facilities in our community, The Summit at Eastlake. For	Community pool
	convenience and that we pay HOA to use the facilities.	
	Woods Community Pool because it is clean and convenient.	Community pool
	Bonita Golf course, walking	Golf Course
	golf courses	Golf Course
	Golf courses	Golf Course
	Golf Courses	Golf Course
	golf courses - others are better than city muni courses	Golf Course
	Golf Courses and Paradise Village Wellness Center	Golf Course
232	parks, school, golf course,	Golf Course
150	1)Coronado City beach, 2) Balboa Park - 1)beach on ocean, 2) # of museums, zoo, beauty, theaters	Other
	3rd & (?)	Othor
109	ગાં હ (: <i>)</i>	Other

007	adult ach act we were appticular advantion. It would for my achadula	Tou
	adult school program, continuing education. It works for my schedule.	Other
	Balboa park, Zoo, Coronado, Del Mar Fair grounds, Bonita	Other
	Ball fields. Chula Vista has none.	Other
	Because they are accessible both time and distance and affordable	Other
	Buena Vista pool, weekend swim classes	Other
	But a third aquatic facility in east Chula Vista would be nice!	Other
	charter school on K street for evening exercise class	Other
	Chula Vista American Little League	Other
199	chula vista ayso soccer	Other
254	city of el cajon swimming. classes offered at reasonable prices and I was able to enroll my children during the summer for the classes	Other
	City of San Diego - pools and tennis facilities	Other
	city of san diego, san diego continuing education program	Other
	Claremont	Other
	Cleanliness of facility	Other
	•	
	Close parks got competitive soccer Closer to home for us	Other
		Other
	club team swim competition	Other
	Club volleyball in Rancho Bernardo.	Other
	Coronado, Balboa Park. Better bike paths in other areas.	Other
	CVN: Baseball	Other
270	Decan View	Other
224	east san diego, customer service is excellent, they work around sibilings being put in at the same time	Other
61	Egger Highlands Rec Center. Convenient location.	Other
	Encinitas Rec, indoor league for youth, YMCA San Ysidro youth indoor league	Other
253	Feel free to contact me (Mrs. Santamaria) for more details about the TERRIBLE service Carmel Wilson offers the community. 619-300-6042	Other
	Floaties, swim lessons	Other
	grandchildren	Other
	Gymnastics	Other
	Horse lesson for my son	Other
	How do I find out what activities are in other centers?	Other
	I do horseback riding regularly.	Other
	I love the cooking classes.	Other
	Indoor play centers in the summer heat.	Other
	jazzercise	Other
	Joan Kroc, YMCA	
		Other
	Joan Kroc. Ice hockey league	Other
	La Mesa indoor soccer league (many resident from CV use the facility)	Other
	La Mesa pool for Special Olympics swimming / AYSO VIP soccer	Other
1/9	libreria	Other
62	Local film festivals for kids and adults. It generates community revenue, and social development for young and old.	Other
185	MCRD SOCCER	Other
	Migato Judo in CV is a great community resource ph. 619-470-7100 Roland	Other
	The state of the s	lou.
	Imilitary base. Free.	IOther
	military base. Free. national city, las palmas t-ball and preschool tiny tots. process are	Other Other

212	Naval air statione north island, because it's free to military	Othor
	New Hope Church - Affordable classes, good variety, smaller facility (classes	Other
	not as full)	Other
177		Other
	No additional fee for Norman Park Center	
	No additional fee for Norman Park Senior Center	Other
		Other
	No additional fee for Norman Park Senior Center	Other
	No additional fee for Norman Park Senior Center	Other
	No additional fees at Norman Park Senior Center	Other
	No additional fees for Norman Park	Other
	No additional fees for Norman Park activities!	Other
	No additional fees for Norman Park Center	Other
	No additional fees for Norman Park Center	Other
	No additional fees for Norman Park Senior Center	Other
	No additional fees for Norman Park Senior Center	Other
	No additional fees for Norman Park Senior Center	Other
	No additional fees for NPC	Other
	No additional fees for seniors at or an Ctr.	Other
	No fees!	Other
	No mo fee for Norma Park Senior Center	Other
	Norman Park Ctr. Open to senior services	Other
	Norman Park. Close and convenient	Chula Vista Park
	Norman Park. It's close, convenient	Chula Vista Park
	Norman. Open for seniors	Chula Vista Park
	Now that I know, I'd like to know more.	Other
217	OMBAC	Other
	open gym for volleyball	Other
41	Point Loma, City of San Diego. Friends invite us	Other
246	Price for gazebo rentals is less expensive	Other
	Private dance class and basketball with Del Sol league at Alliant International	Othor
152	University Miramar Road	Other
68	Recreation Center of Nevada. We used to live there and it was awesome.	Other
82	Rockstar Gymnastics	Other
122	San Carlos Rec. Center in S. D. the rec. denter very close to my house	Other
	San Diego adult programs. They offer senior dances two times a month that	
265	we always attend.	Other
	san diego state aztec recreation center	Other
	san ysidro	Other
	Santee Sportsplex. Family lives near here and it's a great place for the entire	
190	family to hangout. San Miguel is our next favorite.	Other
	Santee, I live there.	Other
	Schools, won't tell you which ones, but the value is better, and the fields are	
	better!	Other
	Senior center is not a recreation center. Miss separate on the budget. No	0.1
19	additional fees at Norman Park Senior Center	Other
	Senior Citizen in National City. Close to where I live.	Other
	Sportsplex, Santee	Other
	Spreckles Park in Coronado (Bigger trees providing more shade for the play	
162	structures), City of La Mesa Pool (Quality of instructor/classes),	Other
102	The Grossmont School District has pools at all of their High Schools and	1
126	Middle Schools	Other
120		<u> </u>

		1
196	the ymca- they have year round basketball with less time between sessions, footbal factory- convienient location and times; pools throughout east county and la jolla- no water polo pools available in the east side of chula vista or west, tried renting out pools and not one hour was available twice a week to try and form a team. Soo sad. Please build more public pools on the eastside.	Other
10	There are plenty of classes for children and young people, not enough for only older/senior people. There needs to be more info about activities offered at other locations, posted at Norman.	Other
83	They are closer to our home	Other
198	this survey just got too long	Other
	This was a useless survey. Build a soccer only complex. Repair the salt creek arena and rent it online.	Other
42	Too far away	Other
225	Travel basketball	Other
7	Veterans	Chula Vista Park
201	Veterans Center for Tai Chi class	Chula Vista Park
228	Veterans, Heritage, Hawk Park	Chula Vista Park
125	vista terrace swimming pool, san diego therapeutic recreation	Other
245	walk the dog in my neighborhood	Other
153	Water park and playground in little italy	Other
73	Water park by airport. Because it's free.	Other
182	We go to other pools. We participate in soccer out of Chula Vista.	Other
13	We need free parking, larger at Norman Park Center.	Other
	We spend most of our time at home or at school/ work	Other
266	Yes, Heritage. It is clean.	Other
112	Yes, trails. Bike.	Other
151	YMCA and Joan Kroc Center. Open longer hours, has all in one facilities, has more aquatic programs, very Family and community oriented.	Other
	YSO. Convenience.	Other
	Paradise Hills Rec Center- basketball facilities are expensive to rent in Chula Vista	Other
	Where is Norman Park Senior Center? Left out again!	Other
	24 fitness due to hours available	Other gym
	24 hour Fitness. Times are convenient.	Other gym
	Challenge Center because they have the right equipment and staff trained to prescribe and assist disabled to exercise and stay healthy	Other gym
	Curves. It's where exercise machines are and I go 3 times a week and it's open 6 days a week	Other gym
	Golf Courses and Paradise Village Wellness Center	Other gym
	gym-Chuze Fitness, MLK Rec Center, Penn Field	Other gym
	HOA Eastlake III Gym	Other gym
	LA Fitness / A lot of work out equipment, pool, close to my house	Other gym
	La Jolla Rec Center. It offers programs with parents.	Other gym
	Military Gyms and HOA Gym	Other gym
	Not outside City of Chula Vista, pay for private gym in CV	Other gym
	vista terrace swimming pool, san diego therapeutic recreation	Other gym
	Women's Fitness World - Mom's workout	Other gym
	Balboa Park, La Jolla Cove	Other park
	Bay Yerrace Community Park. It's right by our house.	Other park
	Bonita Long Canyon Trail, been running this canyon for 20 years	Other park
	· · · · · · · · · · · · · · · · · · ·	<u> </u>

119	Border Field State Park, County Parks, hiking	Other park
	City of San Diego Lucky Waller Montgomery Park	Other park
114	CV Marina, walking, boating. Because it's beautiful but sometimes the bad	Other park
ا م	odor keeps us away.	Other park
94	el parque de bonita porque tiene juegos de agua y mis hijos lo disfrutan mucho	
160	en tiempo de calor	Other park
		Otherward
	El parque Marina en la calle J porque hay buen clima y no hay homeless.	Other park
	Grape Street Dog Park, Chollas Lake Park. Convenient	Other park
	gym-Chuze Fitness, MLK Rec Center, Penn Field	Other park
	Kimball Park Center in National City	Other park
	Kimball Senior. Because it's fun!!	Other park
	Kimball, Pepper Park. Close to home.	Other park
	Mission trails, hiking	Other park
216	Montegomery Lucky Waller facilities. They are close to home.	Other park
	National City Library, they have a park right next to the library therefore is	
	convenient to visit right after reading. They also offer free Yoga classes for	Other park
	adults	
	national city parks and rec./	Other park
	Otay Lakes County Park	Other park
	Parks and schools that offer softball & soccer fields	Other park
	Parks in S.D. Convenient to meet others.	Other park
87	Parks to walk, run and play with kids.	Other park
	San Diego Montgomery Waller Park	Other park
237	San Dlego Parks and Recreation, Grossmont Swim Program	Other park
	Spreckles Park in Coronado (Bigger trees providing more shade for the play	Other park
162	structures), City of La Mesa Pool (Quality of instructor/classes),	Other park
85	Sweetwater regional park, water functions	Other park
89	Sweetwater reservoir	Other park
	Montgomery Waller Park and Rec center, it is a more convenient location	Othermonic
234	closer to our home	Other park
232	parks, school, golf course,	Other park
3	Parks. We like to walk with the kids.	Other park
15	Boader View YMCA. Their gym and childcare provided while I work out.	YMCA
	Border View-YMCA I enjoy attending the activies such as:Hiking Club, Nature	
91	Club, Excercise Programs	YMCA
166	Boys and girls club. YMCA	YMCA
	Boys and girls cub, armed services ymca, navy base, and ymca times and	
184	cost	YMCA
		V/A/O A
257	Encinitas Rec, indoor league for youth, YMCA San Ysidro youth indoor league	YMCA
	Joan Kroc, YMCA	YMCA
	Rolling Hills Ranch swim club because it is close to home. YMCA South Bay for	
	swim lessons because it is close to home but expensive! YMCA day camps	\
	because their hours are long enough to accommodate people who work a full	YMCA
2	day.	
	South Bay YMCA	YMCA
		1

		
196	the ymca- they have year round basketball with less time between sessions, footbal factory- convienient location and times; pools throughout east county and la jolla- no water polo pools available in the east side of chula vista or west, tried renting out pools and not one hour was available twice a week to try and form a team. Soo sad. Please build more public pools on the eastside.	YMCA
	Use to go to National City pool and the YMCA because they had better hours	YMCA
	YMCA	YMCA
141	YMCA	YMCA
157	Ymca	YMCA
158	ymca	YMCA
160	YMCA	YMCA
	YMCA	YMCA
183	Ymca	YMCA
187	Ymca	YMCA
197	YMCA	YMCA
	YMCA	YMCA
219	YMCA	YMCA
229	Ymca	YMCA
243	YMCA	YMCA
247	Ymca	YMCA
248	YMCA	YMCA
250	YMCA	YMCA
252	YMCA	YMCA
54	YMCA because it is only a few blocks from our home	YMCA
209	YMCA all inclusive fee for many children programs included in monthly fee	YMCA
189	YMCA and Balboa Park	YMCA
454	YMCA and Joan Kroc Center. Open longer hours, has all in one facilities, has	YMCA
	more aquatic programs, very Family and community oriented.	\(\alpha \)
	YMCA shilders good facilities recognible prices	YMCA
	YMCA convenience	YMCA
	YMCA due to close times for my childe age	YMCA
	YMCA due to class times for my childs age YMCA due to variety	YMCA
	YMCA due to variety YMCA for pool, county parks for splash pads	YMCA YMCA
	YMCA for spinning and weight lifting.	
115	YMCA for spiriting and weight litting. YMCA for swimming lessons. CV Rec Center classes fill up quickly. Also	YMCA
	YMCA offers late evening and weekend classes which are helpful for working	YMCA
117	parents.	INIOA
	YMCA in Eastlake and Rancho Del Rey	YMCA
	YMCA is not a city facility	YMCA
	YMCA Mission Valley. Better high quality facilities with great pool.	YMCA
	ymca pool by costco. Nice pool, nice showers.	YMCA
	YMCA, all activities under one roof for all my family members	YMCA
	YMCA, 24 hur fitness	YMCA
-		*

123	YMCA, Chula Vista	YMCA
84	YMCA, more free swim time, more quality adult programming	YMCA
44	YMCA. Better schedules.	YMCA
	YMCA. Because membership guarantees a spot.	YMCA
188	ymca. because they offer better programs and they dont fill the classes in a week! better instructors	YMCA
139	YMCAoffers a yoga class that I like but it's expensive and that's the only thing I do there!	YMCA