# Millenia Metro Park

Park Number: P-3 | W/O Number: OR-850P3 | 2.286 Acres



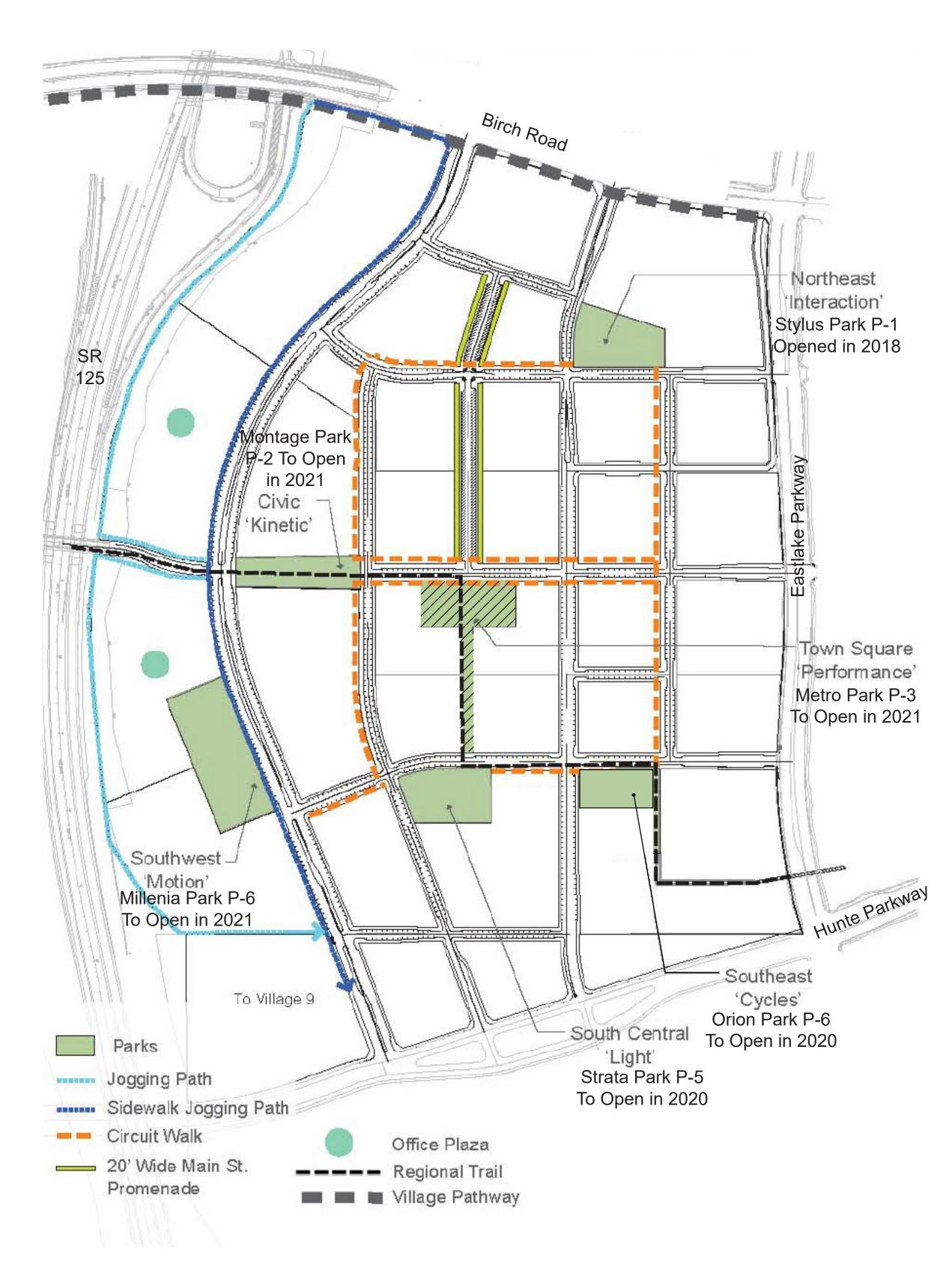
Private Park maintained by the community association covered by a public access easement allowing use by the public.

Guy Asaro Todd Galarneau
President/CEO Vice President
619-794-1311 619-787-6802
9988 Hibert St, Suite 210
San Diego, CA 92131

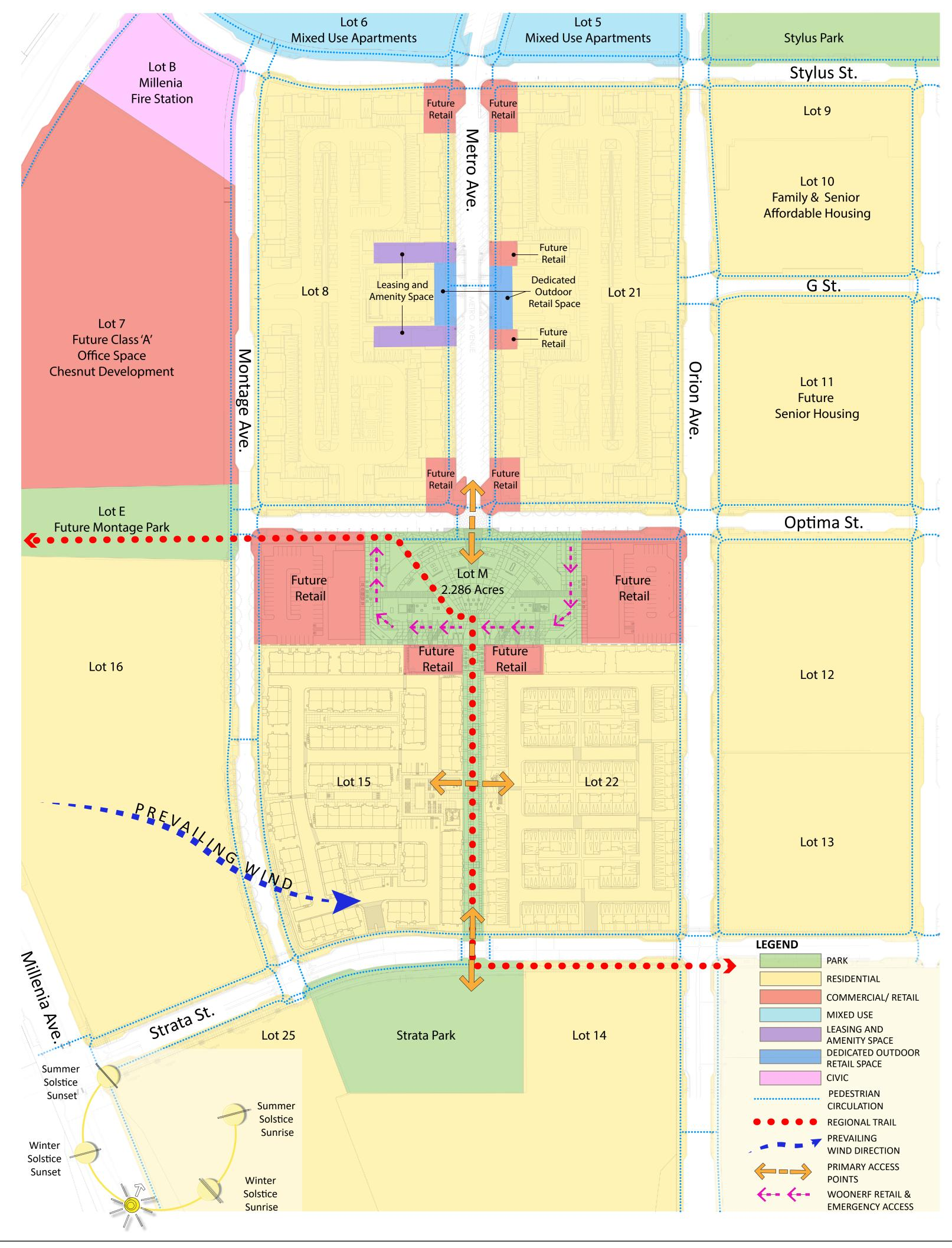
JT Barr Todd Schechinger
Principal Sr. Project Manager
619-236-1462
1310 Rosecrans St, Suite G
San Diego, CA 92106







Parks Context Map



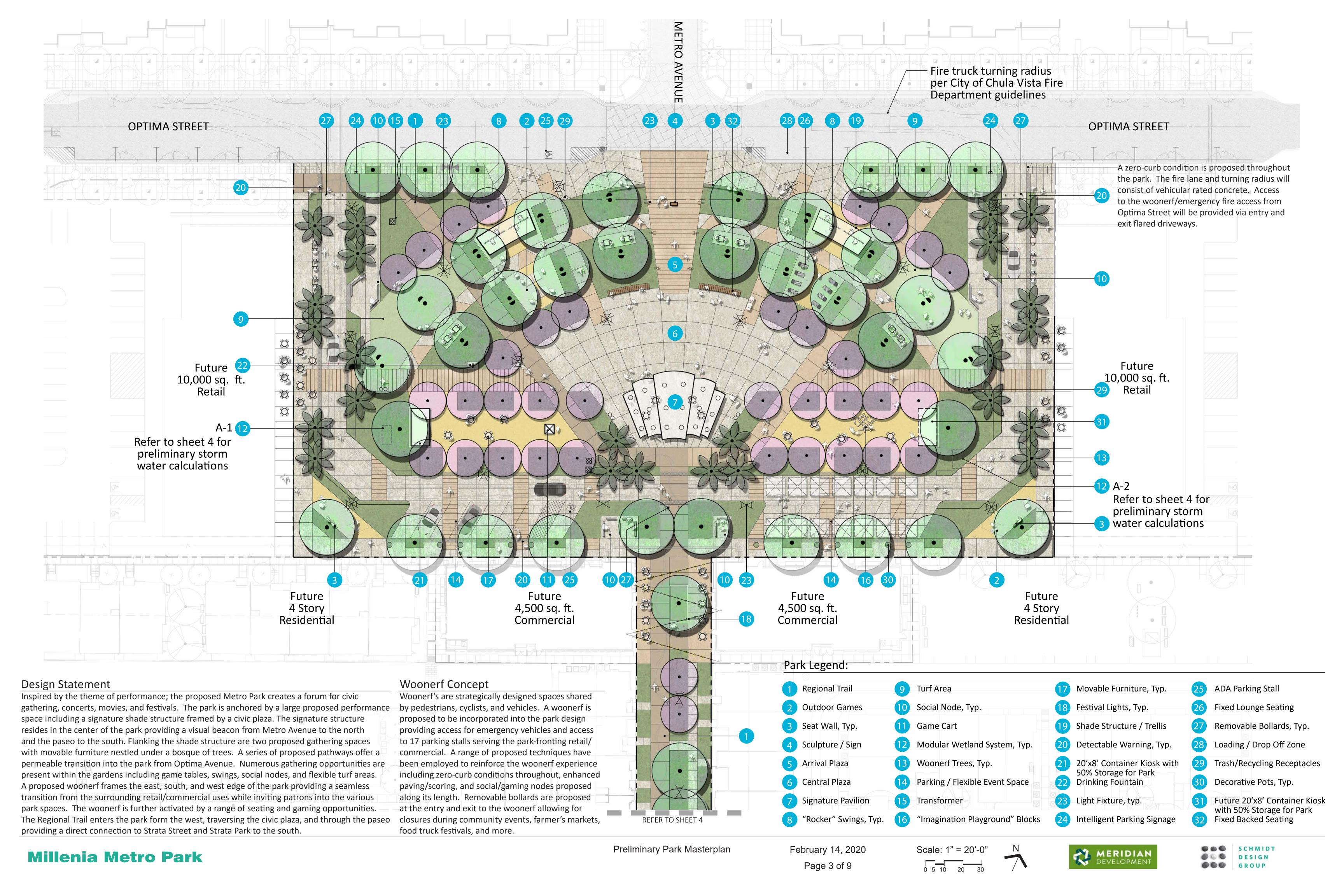
N

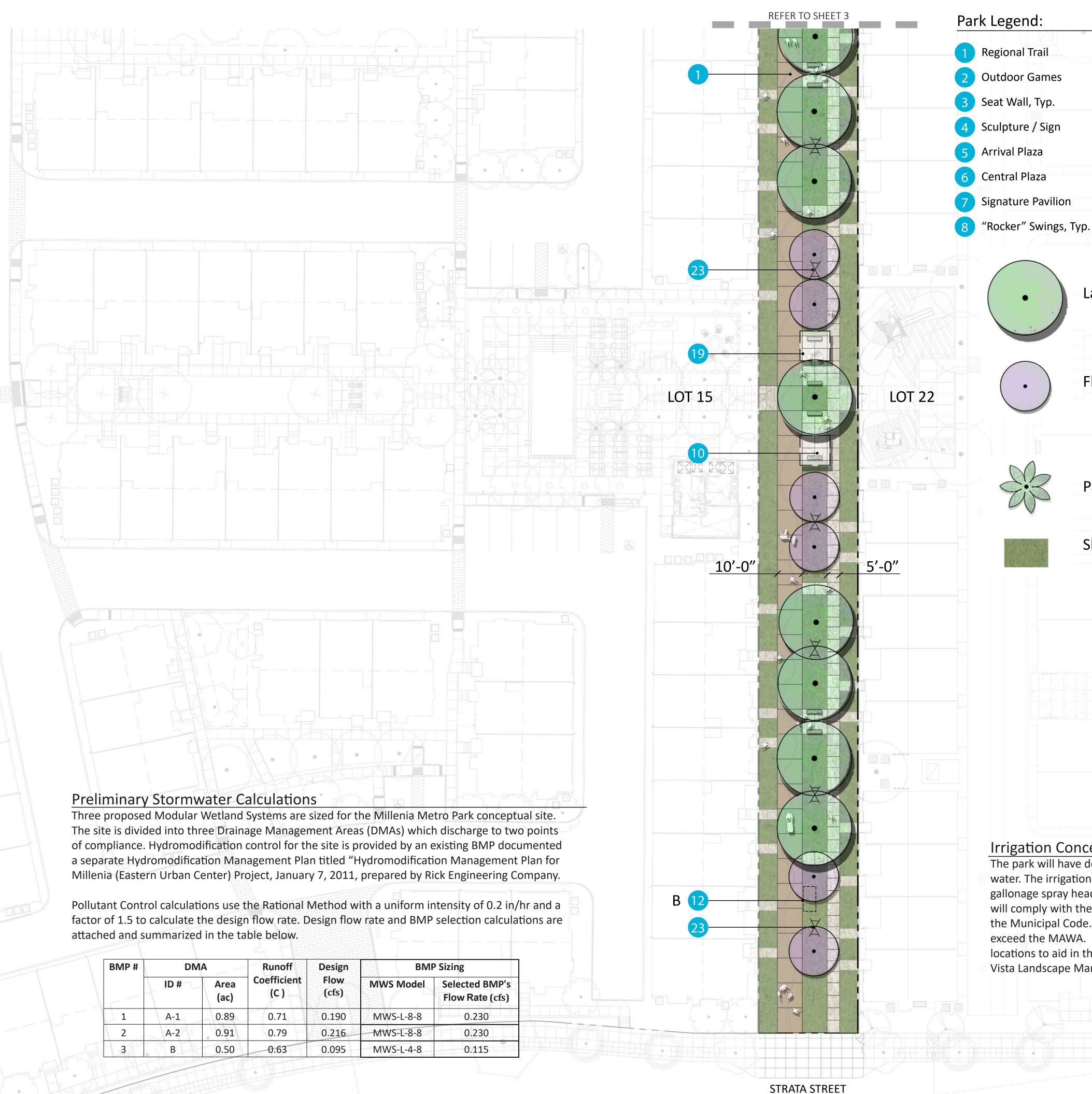




February 14, 2020

Page 2 of 9





**Millenia Metro Park** 

Park Legend:

1 Regional Trail 9 Turf Area







25 ADA Parking Stall

26 Fixed Lounge Seating

27 Removable Bollards, Typ.

28 Loading / Drop Off Zone

30 Decorative Pots, Typ.

32 Fixed Backed Seating

29 Trash/Recycling Receptacles

Future 20'x8' Container Kiosk with 50% Storage for Park

17 Movable Furniture, Typ.

19 Shade Structure / Trellis

20 Detectable Warning, Typ.

21 20'x8' Container Kiosk with

50% Storage for Park

24 Intelligent Parking Signage

18 Festival Lights, Typ.

Drinking Fountain

23 Light Fixture, typ.

**Irrigation Concept** 

The park will have dedicated water meters for the site, one for recycled water and one for potable water. The irrigation for the park will utilize an automatically controlled irrigation system using low gallonage spray heads for most planting areas. A "smart" controller will be utilized and the irrigation will comply with the City of Chula Vista Landscape Water Conservation Ordinance, Chapter 20.12 of the Municipal Code. Water use calculations will be prepared to demonstrate how the ETWA will not exceed the MAWA. The design will also include lockable hose bibs with potable water near picnic locations to aid in the wash down of tables. The irrigation design will conform to the City of Chula Vista Landscape Manual and equipment will conform to City Park standards.

Ulmus parvifolia - Chinese Elm

Large Shade Trees (36" Box) Such As:

Prosopis glandulosa - Honey Mesquite

Cassia leptophylla - Gold Medallion Tree Cercis'Forest Pansy' - Forest Pansy Redbud Tabebuia impetiginosa - Pink Trumpet Tree Metrosideros excelsa- New Zealand Christmas Tree

Flowering Accent Trees (24" Box) Such As:

Palm trees (12' BTH) Such As: Archontophoenix alexandrae- King Palm

Shrubs Such As: Agave 'Blue Glow'- Blue Glow Agave

Aloe 'Medusa' - Medusa Aloe

10 Social Node, Typ.

Woonerf Trees, Typ.

Transformer

*Tipuana tipu -* Tipu Tree

Modular Wetland System, Typ.

4 Parking / Flexible Event Space

"Imagination Playground" Blocks

Game Cart

*Aloe vera -* Aloe Vera Boutelia 'Blonde Ambition' - Blonde Ambition Grama Calliandra californica - Baja Fairy Duster

Callistemon 'Little John' - Dwarf Bottlebrush Carissa 'Green Carpet' - Green Carept Natal Plum

Cistus purpureus - Rockrose Dianella 'Baby Bliss' - Baby Bliss Dianella

Metrosideros 'Tahiti' - Dwarf Pohutukawa Muhlenbergia rigens - Deer Grass

Rhamnus 'Little Sur' - Little Sur Coffeeberry Salvia 'Wendy's Wish' - Wendy's Wish Sage Senecio mandraliscae - Blue Chalk Sticks

Sesleria autumnalis - Autumn Moor Grass

Westringia 'Wynyabbie Gem' - Wynyabbie Coast Rosemary

Preliminary Park Masterplan

# **Lighting Concept**

The lighting design for the park will feature modern, elegant fixtures to complement the performance concept. Simple, straight pole and bollard fixtures are simple and sleek, creating a rhythm of lighting along main pathways. Multiple fixtures are housed on a single pole reflecting the theatrical lighting often found in performance venues. At the central plaza, an array of pedestrian poles creates a beautiful gathering space for evening guests in the park. Walks flanking the central plaza will have an integral glow to enhance the experience of entering the plaza at night. Up lights shine upon two rows of trees radiating around the plaza. The Regional Trail will have pedestrian pole fixtures providing safe passage after dusk. The signature shade structure will serve as a nighttime beacon for the community with color-changing lighting located within its canopy.

Light Bollard





# Fixture Legend

- A 20' Tall Pedestrian Cluster Column Light (4 Light)
- 20' Tall Pedestrian Cluster Column Light (2 Light)
- **Light Bollard**
- Flush Mounted LED Uplights at Trees
- Overhead Festoon Lights
- Color Changing LED Modules Recessed in **Pavilion Structure**






Page 5 of 9








## SITE FURNISHINGS











'Cafe' Tables and Chairs by Thomas Steele

'Rivage Lounger' by Mmcite

Container Kiosk by BMarko Structures


Shade Structure by Icon

# SITE FURNISHINGS










WOONERF





"Rocker" Swing by Icon

Imagination Playground

Concrete with Acid Etch Finish

Woonerf - Farmers Market

Woonerf - Pedestrian Use


# TREES












Prosopis glandulosa - Honey Mesquite



Tipuana tipu - *Tipu Tree* 

Cercis canadensis 'Forest Pansy' - Forest Pansy Redbud

Ulmus parvifolia - Evergreen Elm

Tabebuoia impetiginosa - Tabebuoia

February 14, 2020





**Millenia Metro Park** 

Materials Image Board


Page 6 of 9

### **WOONERF SIGNAGE**



Intelligent Parking System Signage

IPS sign would be installed at the entry to the Woonerf / Optima Street intersection. The IPS sign should be visible from vehicles traveling westbound or eastbound on Optima Street and free of any sight obstructions such as parked vehicles or landscaping.



Traffic Warning Signage



No Drop-Off Signage





Woonerf Traffic Calming Signage

The proposed woonerf in the park provides access for emergency vehicles and access to 17 parking stalls serving the adjacent retail/commercial structures. A traffic management strategy has been developed for the woonerf. It includes the following components:

## Woonerf Traffic Management

- Traffic Calming / Woonerf Design
  - Intelligent Parking System displaying available parking supply
  - Warning signs
  - Removal of continuous curbs
  - One-way roadway
  - Time restricted parking
  - Street trees and furniture
- Decorative pedestrian paving
- Traffic Control During Events Removable Bollard
  - o Intelligent Parking System displaying "Closed"

### PARK SIGNAGE









Signage within the park will be consistent with the signage implemented throughout the Millenia parks. Above are examples of the anticipated signage design.















View 3 - Garden Promenade



